1914. (SECOND SESSION.)

LEGISLATIVE ASSEMBLY. NEW SOUTH WALES.

# PUBLIC ACCOUNTS

PREPARED BY THE

### TREASURER,

FOR THE

#### FINANCIAL YEAR ENDED 30TH JUNE, 1914.

ACCOMPANIED BY THE

FORTY-FOURTH REPORT OF THE AUDITOR-GENERAL

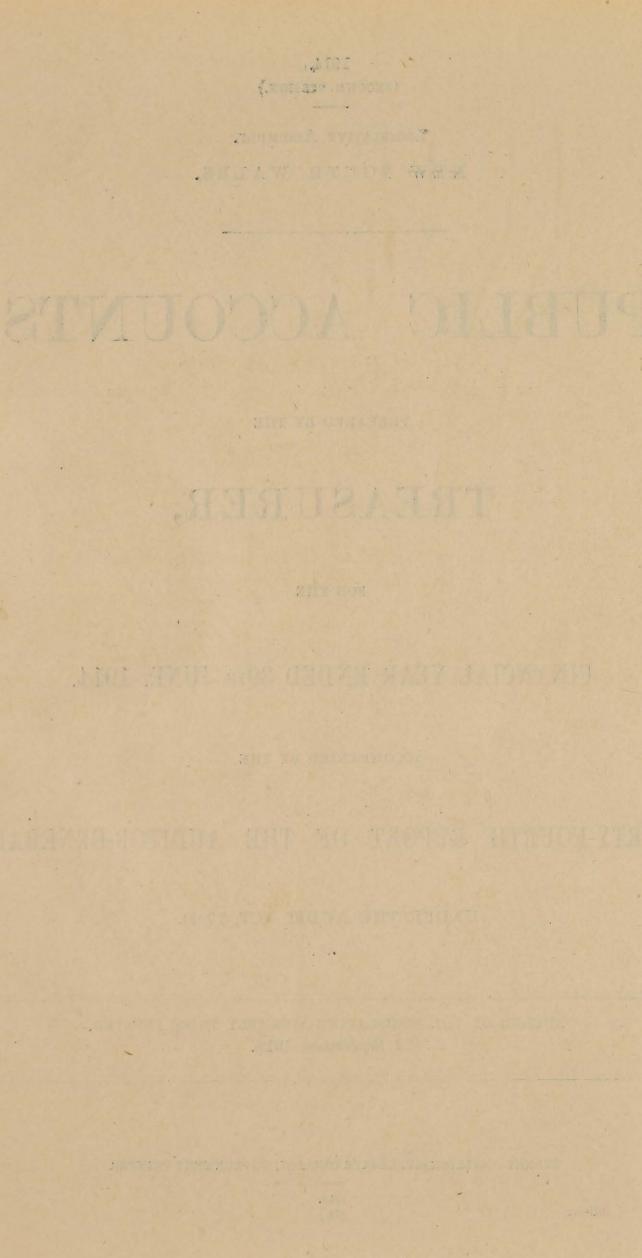
(UNDER THE AUDIT ACT, 1902).

ORDERED BY THE LEGISLATIVE ASSEMBLY TO BE PRINTED, 22 September, 1914.

SYDNEY: WILLIAM APPLEGATE GULLICK, GOVERNMENT PRINTER.

1914. [5s.]

5793 168-a



#### PUBLIC ACCOUNTS.

(FOR THE YEAR ENDED 30TH JUNE, 1914, WITH 44TH REPORT OF THE AUDITOR-GENERAL.)

#### The Deputy Auditor-General to The Honorable the Speaker of the Legislative Assembly

Sir,

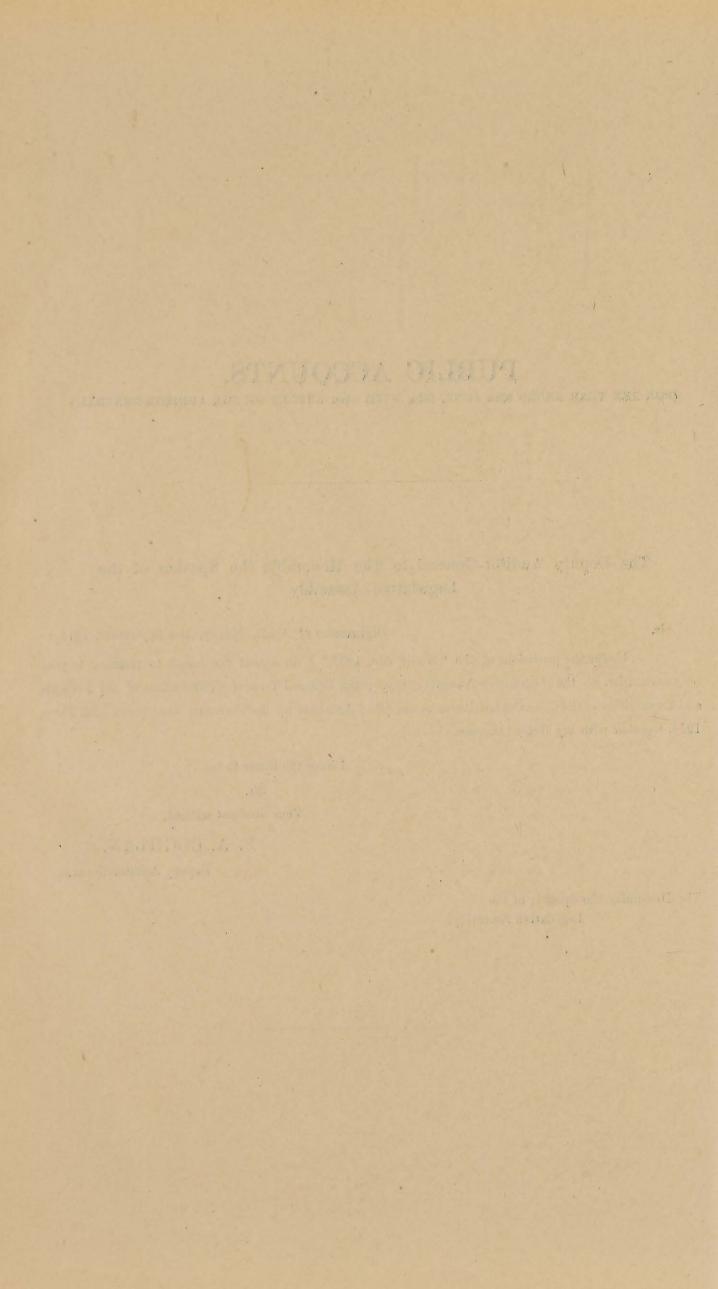
Department of Audit, Sydney, 21st September, 1914.

Under the provisions of the "Audit Act, 1902," I do myself the honor to transmit to you, for presentation to the Legislative Assembly, copy of the Colonial Treasurer's Statement of the Receipts and Expenditure of the Consolidated Revenue and other Accounts for the Financial Year ended 30th June, 1914, together with my Report thereon.

> I have the honor to be, Sir, Your obedient servant,

> > F. A. COGHLAN, Deputy Auditor-General.


The Honorable the Speaker of the Legislative Assembly.



### TABLE OF CONTENTS.

	PAGE.
Consolidated Revenue Fund—Account Current (No. 1)	1
Consolidated Revenue Fund-Detailed Statement of Revenue and Receipts, marked A	6
Consolidated Revenue Fund-Repayments to Credit of Votes previous years, marked B	15
Consolidated Revenue Fund—Detail Statement of Expenditure, marked C	10
Detail Statement of Other Payments marked D	30
Detail Statement of Payments from Vote Advance to Treasurer, 1913-1914 Consolidated	00
Revenue Account, marked E	31
Detail Statement of Receipts Returned, marked F	42
Statement of unpaid Accounts, Consolidated Revenue Fund, at close of year, marked G	43
Statement of Revenue, &c., Consolidated Revenue Fund, which had not reached Treasury at close of year, marked H	43
Special Deposits Account (No. 2)	44
Trust Moneys (Insolvent Estates) Deposit Account, marked I	46
Special Accounts (No. 3)	47
Closer Settlement Account—Account Current (No. 4)	49
Public Works Account — Account Current (No. 5)	53
Public Works Account-Schedules	60-66
Railways Loan Account (Act No. 4, 1910)—Account Current (No. 6)	67
Railways Loan Account, 1913 (Act No. 20, 1913)—Account Current (No. 7)	71
The General Loan Account—Account Current (No. 8)	75
Abstract of Expenditure-Services provided for by Loans	100
General Loan Account—Schedules	101–109
General Loan Account-Works, Buildings and Services-Repayments to Credit of Votes	110
Loans Expenditure Suspense Account (No. 9)	111
Railway Store Suspense Account (No. 10)	112
Railways Loan Account (Act No. 4, 1910)-General Account of Receipts and	
Expenditure to 30th June 1914, marked J	113
Railways Loan Account, 1913 (Act No. 20. 1913)—General Account of Receipts and Expenditure to 30th June, 1914, marked K	117
Old Loans and General Loan Account—General Account of Receipts and Expenditure to	
30th June, 1914, marked L	121
Appendix to the Public Debt Statement, marked M	124
Public Debt of the State on 30th June, 1914—Statement of the particulars of the	125
Public Debt Statement. Notes	134
Statement of Due Dates of outstanding Debentures, Funded and Inscribed Stock, and Treasury Bills, on 30th June, 1914	135 •
Distribution and dates of Payment of Interest, Public Debt, 30th June, 1914	137
Balance Statement, showing the Ledger Balances on the Public Accounts of New South Wales, and the distribution of the same on 30th June, 1914	139

5793—6



No. 1.

13

### CASH ACCOUNT.

CONSOLIDATED REVENUE FUND.

#### ACCOUNT CURRENT

## REVENUE, RECEIPTS, AND EXPENDITURE

OF

FOR THE

YEAR ENDED 30TH JUNE, 1914.

	2 THE TREASUR Account Curre		<b>Nc.</b> CASH COUNT WITH e, Receipts, and	THE CONSOLIDATED REVENUE FUND.					
Refer- ence Page.	PARTICULARS.	AMOUNT.	Total.	Refer- ence Page.	PARTICULARS. Payments under Parliamentary authority. Payments, Treasurer's Advance Vote, to be appropriated.	Total.			
6	GOVERNMENTAL. To REVENUE and RECEIPTS (1st July, 1913, to 30th June, 1914) : Returns (per capita) to the State by the Commonwealth Government Taxation	£ s. d.  2,330,004 15 11	2,248,241 0 0	$\begin{array}{c c} & 29 \\ 17-31 \\ 17-31 \\ 18-33 \\ 20-34 \\ 22-37 \\ 24-38 \\ 25-38 \\ 25-39 \\ 26-39 \\ 26-39 \\ 26-40 \\ 25-40 \\ 26-40 \\ 25-40 \\ 26-40 \\ 25-40 \\ 26-40 \\ 25-40 \\ 26-40 \\ 25-40 \\ 26-40 \\ 25-40 \\ 26-40 \\ 25-40 \\ 26-40 \\ 25-40 \\ 26-40 \\ 25-40 \\ 26-40 \\ 25-40 \\ 26-40 \\ 25-40 \\ 26-40 \\ 25-40 \\ 26-40 \\ 25-40 \\ 26-40 \\ 25-40 \\ 26-40 \\ 25-40 \\ 26-40 \\ 26-40 \\ 26-40 \\ 26-40 \\ 26-40 \\ 26-40 \\ 26-40 \\ 26-40 \\ 26-40 \\ 26-40 \\ 26-40 \\ 26-40 \\ 26-40 \\ 26-40 \\ 26-40 \\ 26-40 \\ 26-40 \\ 25-40 \\ 26-40 $	$\mathcal{E}$ s.       d. $\mathcal{E}$ s.       d.         By Expendent of Departments—       Special Appropriations	$\pounds$ s. d. 408,388 2 3 35,925 6 6 32,949 14 9 85,924 14 10 1,306,783 13 2 625,745 3 10 417,103 10 8 376,978 0 0 678,223 1 0 1,689,083 19 2 54,049 3 7			
78	Land Revenue       £ s. d.         Alienations           922,228 5 0         Annual Revenue           805,870 19 11	1,728,099 4 11		27-40 28-41 29 29	Secretary for Mines $67,332$ $61$ $501$ $18$ $0$ Department of Agriculture $294,558$ $310$ $1,384$ $11$ $5$ By INTEREST on PUBLIC DEBT— On Debentures and Funded Stock $£3,756,040$ $0$ $0$ On Debentures and Funded Stock $124,971$ $510$ $£3,881,011$ $5$ $1$ Less chargeable on Business Under- takings $£3,063,467$ $18$ $9$ $817,543$ $7$ $1$ Interest on— $£3,063,467$ $18$ $9$ $817,543$ $7$ $1$	67,834 4 1 295,942 15 3 817,543 7 1			
9 12	Receipts for Services rendered (exclusive of Business Undertakings of the State) General Miscellaneous Receipts Total	454,974 9 4 587,653 19 0	5,100,732 9 2	21 21	Uninvested Funds and Cash Balances in temporary possession of the Government       201,044 5 6         Advances by Banks in London       201,044 17 6         Tetal <b>f</b> 7,029,953 0 11         67,710 18 3	205,189 3 0 7,097,663 19 2			
14	To Advances Repaid on account of 1912–13, and previous years— State Children Relief Act, No. 61, 1901, 1911–12, and previous year Do do 1912–13	1 8 122 18	6	29	By Payment in Reduction of Public Debt— Repayment to State Debt Commissioners under Act 59 Vic. No. 6, Bogan Scrub Clearing, &c 5,631 10 10	5,631 10 10			
	Total, Governmental		124 6 6 £ 7,349,097 15 8	29 30	Total         £       7,035,584 11 9       67,710 18 3         By Public Works Fund—Two-thirds of the net proceeds of the Sale of Crown Lands (to 25th June, 1914), exclusive of interest—less 20 per cent., under Act No. 9, 1906           ,, STATE CHILDREN RELIEF Act, No. 61, 1901, 1913–14              Total, Governmental	336,540 19 2 9,122 2 7			
				-		7,448,958 11 9			

[CASH ACCOUNT-continued.

#### CASH THE TREASURER IN ACCOUNT WITH

No.

Reference Page.

Account Current of Rovonus Ressint

	Dr.	Account Cu	rrent of Revenue	e, Receipts, and
Refer- ence Page.	PARTICULARS.		AMOUNT.	TOTAL.
13	BUSINESS UNDERTAKINGS OF THE STAT To RECEIPTS from Business Undertakings of the State— Chief Commissioner for Railways and Tramways— Railways	£ s.	d. £ s. d.	£ s. d.
113	Tramways	1,944,528 2	0 9,684,876 10 4	A Chemony 1
13	Sydney Harbour Trust Commissioners	···· ···	470,773 1 2	The state of the s
13	Metropolitan Board of Water Supply and Sewerage		*713,056 8 10	
13	Hunter District Water Supply and Sewerage Board	••••	80,945 4 11	10,949,651 5 3
	alle the state of the			
	Total, Business Undertakings		£	10,949,651 5 3
	GOVERNMENTAL AND BUSINESS UNDERTA	KINGS.		
	To Combined Receipts	··· ···	£	18,298,749 0 11
ſ	OTHER RECEIPTS- To State Children Relief Act, No. 61, 1901, 1912-	-13—		
14	Adjustment by Appropriation , REPAYMENT TO VOTE, ADVANCE TO TREASURER, 1912 priation taken in 1913-14 , REPAYMENT of balance of ADVANCE made during 1912 Loan Account under Section 7, Sub-section 2, of Loan No. 4, 1910	 2–13, by Appr 		
	,, REPAYMENT OF CONTRIBUTION to General Sinking Fund, ,, ADVANCES REPAID ON ACCOUNT OF VOTE, ADVANCE TO TR ,, Do do do do ,, Do do do do	Act No. 11, 191 BASURER, 1910-1 1911-1 1912-1	$\begin{array}{cccccccccccccccccccccccccccccccccccc$	in white the
	Total Other Receipts		£	589,907 11 10
142	,, BALANCE on 30th June, 1914—Carried forward		£	18,888,656 12 9 793,978 1 6
-	Grand Total	···. ··· ···	£	9,682,634 14 3
	*Includes £6,293 13s. 0d. Richmond and Wollongong Systems, and £ The Treasury, New South Wales, Sydney, 11th August, 1914.	2,241 85, 7d. Botany L	A. P. PEARS	

4

Dr.

1. ACCOUNT-continued. THE CONSOLIDATED REVENUE FI Expenditure in the year ended 30th June, 1914-continued.

PARTICULARS.

#### **BUSINESS UNDERTAKINGS O** BY EXPENDITURE ON BUSINESS UNDERTAKING By Expenditure on Business Undertakings Chief Commissioner for Railways and Tram Railway Working Expenses Interest on Loan Capital Tramway Working Expenses Interest on Loan Capital Sydney Harbour Trust Commissioners— Working Expenses Interest on Loan Capital Sydney Harbour Trust Commissioners— Working Expenses Interest on Loan Capital Metropolitan Board of Water Supply and Se Working Expenses 23,29,37 29 23 29 21,29,36 29 25,29,39 29 Hunter District Water Supply and Sewera Working Expenses 25,39 ... 29 Interest on Loan Capital ... Total, Business GOVERNMENTAL AND BUSI By Combined Pa OTHER PAYMENTS-30 BY STATE CHILDREN RELIEF ACT, No. 61, 1 29 " APPROPRIATION in adjustment of VOTE, A 30 " PAYMENTS FROM VOTE, ADVANCE TO TRE 29 " CONTRIBUTION TO GENERAL SINKING FUN Total Other Payme " BALANCE on 30th June, 1913-Brought for Grand Total \*A further amount of £13,407 13s. 2d. for interest is to be added, b

I HEREBY CERTIFY that the above account represents the actual receipts and expenditure of the Treasurer on account of the Consolidated Revenue Fund during the year ended 30th June, 1914, and is in accordance with the requirements of the Audit Act, 1902, Section 58. Given under my hand, this 21st day of September, 1914.

JN	D-	-continued.	
	Viel and		

ne, 1914—continue	ed.		Cr."
Dote C Station	Payments under Parliamentary authority.	Payments, Treasurer's Advance Vote, to be appropriated.	
		North Star	
OF THE STATE.	6 1		
gs of the State—	£ s. d.	£ s. d.	£ s. d.
mways—	5 499 459 10 0	100 0	1
	5,422,458 16 0 2,119,403 2 4	182 3 9	0 505 000 10 5
•• ••• ••• •••	1,700,928 7 5		9,505,926 12 5
•• ••• ••• •••	262,954 2 11	••••••	)
	131,689 1 11	$328 \ 2 \ 6$	} 366,697 12 9
Sewerage	*234,680 8 4		) ,
•• ••• ••• •••	+239,939 10 3	9,874 9 6	665,758 4 9
 age Board—	415,944 5 0	•••••	)
• ••• ••• •••	29,611 5 7	75 0 0	} coming a
• ••• ••• •••	30,486 0 2	••••••	\$ 60,172 5 9
£	10,588,094 19 11	10,459 15 9	10,598,554 15 8
s Undertakings		£	10,598,554 15 8
		2	10,000,004 10 0
INESS UNDERTAKIN	igs.		
yments			
······································	••• ••• •••	£	18,047,513 7 5
901 1912 13 (Passure	Ver eve ere	£ s. d.	The second se
901, 1912-13 (Recoup		8,552 8 8	
ADVANCE TO THUS		1.050	
ADVANCE TO TREASUREI	e, 1912–13 9	1,876 2 9	The state of the s
EASTINE 1012 14 /	1		
EASURER, 1913-14To	be recovered 1	7,675 15 0	Real Providence
N 10 1001		ALTERNAL VIEW	
пр, Аст No. 19, 1904	35	0,000 0 0	
	and the second	The same of the same of the	
ients		£	468,104 6 5
17		£1	8,515,617 13 10
orward			and Martin State
		••• •••	1,167,017 0 5
		-	
***	••• ••• •••	£ 1	9,682,634 14 3
· · · · · · · · · · · · · · · · · · ·		-	
being the interest on difference b	etween the Capital of the	Trust and the Loan H	Expenditure

an =

n the Capital of the Trust and the Loan Expenditure. † Includes £2,847 12s. 8d. Richmond and Wollongong Systems, and £854 11s. 10d. Botany Leases not vested in the Board.

W. A. HOLMAN, Treasurer.

5

F. A. COGHLAN, Deputy Auditor-General.

#### A.

6

#### CONSOLIDATED REVENUE FUND.

#### **Detail Statement**

#### OF GROSS AND NET REVENUE AND RECEIPTS IN THE YEAR ENDED 30TH JUNE, 1914, ON ACCOUNT OF THE CONSOLIDATED REVENUE FUND.

HEAD OF REVENUE.	Amount.	TOTAL.
and the second se		
GOVERNMENTAL.		the second se
	£ s. d.	£ s. d.
RETURNS (per capita) TO THE STATE BY THE COMMONWEALTH		a a 4 a 9 4 1 0 0
GOVERNMENT (see page 2)		2,248,241 0 0
	and the second sec	transf. of the state of the
TAXATION.		
	893,085 1 9	
STAMP DUTIES	000,000 1 0	A REAL TRACTOR
The second s		in the second
Less Refunds	2,848 15 7	890.236 6 2
and the second se	NE CORES (CL. MA	890,236 6 2
LAND TAX	5,364 3 11	
The printing of the other states of the stat		
Less Refunds	672 11 6	4,691 12 5
	The second se	4,051 12 5
	1 909 940 16 9	DRY NA BENTER
INCOME TAX	1,393,840 16 8	Cardena, South and
	103,471 5 1	
<i>Less</i> Refunds		1,290,369 11 7
LICENSES :		
To Wholesale Spirit Dealers	5,520 0 0	and the second second
To Auctioneers	7,590 5 3	
Cider, and Perry	30,000 1 1	and the second second
Billiard and Bagatelle	9,387 0 0 3,052 15 10	
Hawkers, Pedlars, and Pawnbrokers Tobacco, Cigars, and Cigarettes	3,753 6 0	
Metropolitan Traffic Act, No. 8, 1900	3,816 12 0	A TANK ANT OF THE
Motor Traffic Act, No. 5, 1909		
Gaming and Betting Act, 1906	3141 0 0	
Theatres and Public Halls Act, No. 13, 1908	1 354 10 0	
Explosives Act of 1905	1 075 18 0	
	145,239 8 8	
Less Refunds f		
		- 144,707 5 9
and the second		
TOTAL, TAXATION (see page 2) &	3	2,330,004 15 11
and the providence and stated and and the second	The second provide and	
and a state of the second with state which which and the state		4 570 945 15 11
Carried forward		4,578,245 15 11
MANUAL AND A COMPANY AND A		

HEAD OF REVENU	Е.			AMOUNT.	TOTAL.
GOVERNMENTAL-a	ontinued			£ s. d.	£ s. d.
Brough	t forward .		£		4,578,245 15 11
LAND REVENUE	Ε.				
ALIENATIONS.			The first		
				weinen in hieren	
AUCTIONS AND SPECIAL SALES :		· · · ·		43,761 12 9	
Auction Sales Newcastle Pasturage Reserve Sales				619 8 0	grands, have a series
				2,426 15 10	
Miscellaneous Purchases				18,233 7 11	
Conditional Purchases—Deposits and	1 Improven	ients		$\begin{array}{rrrrrrrrrrrrrrrrrrrrrrrrrrrrrrrrrrrr$	
Do Instalments Do Balances		y interest	)	101,210 8 1	
Do Danaleco			-	and the second	
			4	929,790 3 2	
Less Refunds	•••	and parameters		7,561 18 2	
TOTAL, ALIENATIONS (see 7	page 2)		£		922,228 5 0
TOTAL, ALIENATIONS (See ]			~		1
ANNUAL LAND REV	ENUE.				
INTEREST (only) ON LAND CONDITIONAL	LY PURCHA	SED		17,279 6 5	
Less Refunds				$29 \ 15 \ 6$	17 940 10 11
PASTORAL OCCUPATION :				FOU 17 0	17,249 10 11
Pastoral Leases (Runs)	••••	••••		$\begin{array}{rrrrrrrrrrrrrrrrrrrrrrrrrrrrrrrrrrrr$	
Conditional Leases Annual Leases	••••			27,491 19 0	
Annual Leases Occupation Licenses				23,060 2 1	
Homestead Leases				674 2 10	
Homestead Selections		•		43,408 11 0	Section and the
Homestead Farms		•= ••••	• • •*	$ \begin{array}{rrrrrrrrrrrrrrrrrrrrrrrrrrrrrrrrrrrr$	
Suburban Holdings Crown Leases	••••	•	••••	7,268 2 2	A second second second
Settlement Leases				72,237 18 2	
Improvement Leases				40,946 12 2	
Snow, Inferior, and Scrub Leases	••••	• • • • • • • •		9,913 7 3 143 12 0	
Artesian Well Leases Conditional Purchase Leases	••• ••			20,703 14 7	1 and remainder -
Leases under the 18th Section of La				9,934 9 11	
				150 500 0 1	
T D Colo				$\begin{array}{rrrrrrrrrrrrrrrrrrrrrrrrrrrrrrrrrrrr$	British Strategine
Less Refunds		• Aug . • • • •		12,000 5 5	457,611 16 10
Western Lands Div				83,086 10 2	
Western Leases             Other Receipts		• • • • • •		1,575 6 2	
				84,661 16 4	
Less Refunds	••• ••		•••	661 17 10	83,999 18 6
MISCELLANEOUS LAND RECEIPTS :				0.HU0 5 0	00,000 10. 0
Fees on Transfer of Runs and Lease			•••	2,742 5 6 4,608 15 3	
Fees on Preparation and Enrolment Survey Fees		eds	•••	23,991 19 2	
				47,174 5 3	
Residential Leases		•••••		1,610 15 8	
Quit Rents				$1,650  0  9 \\ 405  15  9$	
Church and School Lands Act, 189' All other receipts		·····	••••	36,829 14 1	
				119,013 11 5	
Less Refunds	••••			11,052 12 4	
					- 107,960 19 1
ANNUAL LAND REVENUE car	ried forwar	d	£		666,822 5 4
				S. Contraction of the second	
ALIENATIONS CAIRIE	d forward		£		922,228 5 0
	Carried f	orward	£		4,578,245 15 11
the second	Carrieu I	or mard	2		1,0,0,0,0 10 11

HEAD OF REVENUE.				AMOUNT.	TOTAL.
GOVERNMENTAL—continu	ed.			£ s. d.	£ s d.
	cu.		-	T. COMP. HIMAN	
Brought forwar	d	•••	£	1	4,578,245 15 11'
LAND REVENUE—continued.				The basis say	
ALIENATIONS brought forward			£	····	922,228 5 0
ANNUAL LAND REVENUE brought forward	ard		£	**	666,822 5 4
MINING OCCUPATION-					,000,022 0 1
Mineral Leases		••• •		19,681 10 6	et.
Leases of Auriferous Lands Gold and Mineral Dredging Leases			••••	1,754 11 9 833 14 2	A States
Miners' Rights	•••		• • •	2,779 18 6	
Business Licenses Royalty on Minerals			•••	$ \begin{array}{rrrrrrrrrrrrrrrrrrrrrrrrrrrrrrrrrrrr$	most
Other receipts (including Survey and Appra				5,032 2 2	
				141,631 1 10	
Less Refunds	***	***1	•••	2,582 7 3	- 139,048 14 /
TOTAL, ANNUAL LAND REVENUE (see	page 2)		£		805,870 19 11
TOTAL LAND REVENUE (see			£	· · · · · · · · · · · · · · · · · · ·	
TOTAL LIAND TUBVENUM (SEE )	puge 2)		a		1,728,099 4 11
RECEIPTS FOR SERVICES RENDE	ERED.				
SYDNEY BRANCH OF ROYAL MINT :					all dimensions
Mint Receipts			•••	10,159 7 0	A CONTRACTOR OF A
Fees for Escort and Conveyance of Gold	•••	•••	•••	208 15 4	10,368 2 4
PILOTAGE, HARBOUR DUES, AND FEES: Pilotage				55,816 9 1	
Harbour and Light Rates		•••		53,315 11 8	By Type and it.
Harbour Dues	•••		•••	9,315 6 6 5.249 15 6	
Navigation Department Fees, &c		•••	•••		
Less Refunds				123,697 2 9 529 <b>3</b> 10	
			-		- 123,167 18 11
AGRICULTURAL COLLEGES AND FARMS ACCOUNT				7,793 19 7	
Less Refunds			••••	159 15 7	
FEES:-			,		- 7,634 4 0
Public Instruction Department		•••		838 14 8	
Registration of Brands Act Registrar-General		•••	• • • •	$1,415 \ 15 \ 10 \\93,868 \ 5 \ 9$	a interior
Registrar-General       District Courts		•••	•••	1,867 19 2	- Barris anna
Courts of Petty Sessions (including Small De	bt Cour	t Fees,	dec.)	27,825 5 9	
Supreme Court— Master in Equity	3,2		d.		A REAL PROPERTY OF
Master in Equity Master in Lunacy	1,1		4	Ball shink a second shink	With the state of the
Public Trustee	4,7	90 11	8		
Prothonotary and Registrar in Divorce	8,7	$\begin{array}{c}18&14\\83&18\end{array}$	35		1
Registrar of Probates Registrar in Bankruptcy	4,3	84 6	<u>v</u>	and the second second	
-				27,467 8 3	
FEES carried for	rward			153,283 9 5	ASSA
RECEIPTS FOR SERVICES RENDERED carried forv	vard		£		141,170 5 3
Carried forward			£		6,306,345 0 10
Carrieu for wart			2		,,

HEAD OF REVENUE.	AMOUNT.	TOTAL.
GOVERNMENTAL—continued.	£ s. d.	£, s. d.
Brought forward	£/	6,306,345 0 10
RECEIPTS FOR SERVICES RENDERED—continued.	/	
Brought forward	£	141,170 5 3
FEES :continued. Brought forward	£ 153,283 9 5	
Sheriff	$\begin{array}{cccccccccccccccccccccccccccccccccccc$	
Department of Mines	1,958 10 7	The second second
	100 0 0	Strain Strains
For Registration, &c., of Dogs	$\begin{array}{cccccccccccccccccccccccccccccccccccc$	and the stands of the
Cattle Export Act	93 6 0	
Crown Solicitor	$\begin{array}{cccccccccccccccccccccccccccccccccccc$	
Industrial Arbitration Court	$\dots$ 1,615 1 8	
Gas Act Inspector of Weights and Measures	896 1 7	A Providence of
Fees for Inscription of Stock in Sydney Stock Registers Friendly Societies	$\begin{array}{cccccccccccccccccccccccccccccccccccc$	
Other Fees,	234 10 6	
	191,796 2 1	
Less Refunds	560 5 10	- 191,235 16 3
Miscellaneous Services Rendered :		
For the support of Patients in the Lunatic Asylums	42,760 17 3	
Collections by the Government Printer Store Rent and Carriage of Explosives	$\begin{array}{cccccccccccccccccccccccccccccccccccc$	
For Work performed by Prisoners in Gaol	479 14 0	
Dock Receipts Rent of Public Watering Places, Water Rights Receipts, &	rc. 7,414 11 3	P. T. S. S. S. Marth
Commission on Imperial Pensions Commission on purchase of goods for Papuan Government	$\begin{array}{cccccccccccccccccccccccccccccccccccc$	
Electricity supplied to Government Offices, &c	] 31 2 6	
Public Works Department—Cost of supervision of wor surveys, inspection of timber, hire of tools, &c., &c.	4,977 7 6	
Haulage, &c., at Port Kembla For use of Diamond Drills and Water Augers	$\begin{array}{cccccccccccccccccccccccccccccccccccc$	
For the support of Children in the Industrial Schools, a	nd	A CALL STREET
Inmates of Benevolent Asylums, Hospitala, &c Testing Cement	1,239 11 0	
Fumigation and Inspection Fees Fees for Dipping Stock	$\begin{array}{cccccccccccccccccccccccccccccccccccc$	
Allowance for keeping records of Premiers' Conferences	27 0 0	
Municipal Council of Sydney—Cost of collection and co pilation of Citizens' Roll by Police for 1912, Act 27, 19	08. 424 17 11	
Commonwealth Government—Bureau of Microbiology Commonwealth Government—Services rendered by St	275 0 0	
within the Federal Capital territory for period 1st Ju	ily,	
1910, to 30th June, 1913 Commonwealth Government—Expenses of Magistrates, &c.	, in	
connection with Old-age Pension Claims Other Receipts	$\begin{array}{c ccccccccccccccccccccccccccccccccccc$	
	123,120 2 6	
Less Refunds	551 14 8	
TOTAL RECEIPTS FOR SERVICES RENDERED (see page 2)	£	454,974 9
Carried forward	£	6,761,319 10

HEAD OF REVENUE.			-	AMOUNT.	TOTAL.
GOVERNMENTAL-contin	ued.			£ s. d.	£ s. d.
Brought forwa	rd		£		6,761,319 10 2
GENERAL MISCELLANEOUS REC	CEIPTS.		1. 11		
RENTS-EXCLUSIVE OF LAND :					
Wharfage, Tonnage Rates, &c. (out ports) Rent and Way-leave, Port Kembla Jetty Government Buildings and Premises	··· ···		••••	$\begin{array}{rrrrrrrrrrrrrrrrrrrrrrrrrrrrrrrrrrrr$	
Government bundings and Fremises	•••			23,233 13 8	
Less Refunds				$\begin{array}{rrrrrrrrrrrrrrrrrrrrrrrrrrrrrrrrrrrr$	22,861 15 2
FINES AND FORFEITURES :				1,743 4 4	anters and a
Courts of Petty Sessions				30,180 1 0	in the second
Confiscated and Unclaimed Property Industrial Arbitration Court	•••			$\begin{array}{rrrrrrrrrrrrrrrrrrrrrrrrrrrrrrrrrrrr$	The second second
Other Fines and Forfeitures		•••	•••	667 9 11	e indistante
Less Refunds			<b>.</b>	$\begin{array}{cccccccccccccccccccccccccccccccccccc$	25.022 5 4
FORESTRY :				98,971 14 11	35,938 5 4
Less Refunds	• • • •		•••	142 15 4	98,828 19 7
COUNTRY TOWNS WATER SUPPLY WORKS-In Less Refunds		 	 	$\begin{array}{cccccccccccccccccccccccccccccccccccc$	
COUNTRY TOWNS SEWERAGE WORKS-Interest	5				$\begin{array}{cccccccccccccccccccccccccccccccccccc$
WATER CONSERVATION AND IRRIGATION COMMI 1912-Murrumbidgee Irrigation Scheme	SSION, A	ст, No	o. 73,	33,337 11 9	
Other Miscellaneous Receipts		•••	•••	173 6 5	and the states
Less Refunds				$\begin{array}{rrrrrrrrrrrrrrrrrrrrrrrrrrrrrrrrrrrr$	
PUBLIC SERVICE SUPERANNUATION ACT, No.	8 of 19	03		12,212 16 7	33,454 19 0
<i>Less</i> Refunds			•••	4 0 2	12,208 16 5
DARLING HARBOUR RESUMED AREA Less Refunds	···· ···	 	··· ···	$\begin{array}{cccccccccccccccccccccccccccccccccccc$	- 55,222 13 10
CENTENARY PARK LAND SALES (Act No. 23	of 1904)				5,500 0 0
Commonwealth Government-Interest on Ferred Properties	VALUE	ог Т 	RANS-		144,452 10 8
UNCLASSIFIED RECEIPTS :					A Shares
Pastures Protection Act—(3 per cent.) Co	 ontributi	 ons to	 wards	5	
cost of administering Costs recovered in various actions	•••		•••		
Wentworth Irrigation Area-Rent, Wate	r Rates,	&c.			Salar minister (1)
Metropolitan Traffic Act—Proceeds of Sal David Berry Estate—Rent of Land, &c.				473 12 0	C. A.
Exchange on Cheques Sydney Abattoirs—Surplus Revenue			•••	5 500 0 0	In the second second second
Flemington Sale Yards-Surplus Revenue	e		•••	10,500 0 0	Nillound and so
Dental Board Fees under Section 6, Act I King's School Council—Rent, &c., of old	Governi	nent ]	House		
UNCLASSIFIED RECEIPTS carried forwar		••	£		
GENERAL MISCELLANEOUS RECEIPTS	carried	forwa	rd £		440,243 4 2
Carrie	d forwa	rd	£	3	6,761,319 10 2

HEAD OF REVENUE.	AMOUNT.	TOTAL.
	intrana an	en
GOVERNMENTAL—continued.	£ s. d.	£ s. d.
Brought forward $\pounds$	J 8. U.	6,761,319 10 2
GENERAL MISCELLANEOUS RECEIPTS brought forward £		440,243 4 2
UNCLASSIFIED RECEIPTS—continued.	10 220 10 1	
$\begin{array}{cccccccccccccccccccccccccccccccccccc$	40,339 19 4	×0
Bank Deposits and other Temporary In- £ s. d.		DAY CONTRACT
vestments of Public Moneys $36,566$ 1         7           Sale of Wire-netting $2,855$ 0         8		And the state of the
Sale of surplus Lands 92 7 9		-
Securities, late Wollongong Harbour Trust 211 10 0 Cost of Forest-road Sewerage Scheme, 83 19 0	÷ 1	+05
Special Advance to Parkes Municipal		and a state of the
Council of £250 for Drainage Works, &c. 15 0 0	in the second in	and the second second
Works constructed under Water and Drainage Act, 1902 10,276 16 8		1 AND A
Cost of Works in connection with Portland		.269
Water Supply to June, 1914 12 11 3 Cost of Clay Cliff Creek Stormwater Drain,		-time -
Granville 13 7 6		- 57
Cost of Hurstville Stormwater Channel 142 10 6 Cost of Purchase of Land by Marrickville		
Council for Park, Cook's River 25 0 0		
Advance of £500 to Coonamble Municipal Council for purchase of Coonamble No. 2		
Bore 17 2 5	ALCO STRATING	an young to
Advance £500, Newcastle District Abattoirs 15 10 2		
Value of Land acquired for Establishing Iron and Steel Works, at Newcastle,		
Clause 7 of Agreement, Act 55, 1912 69 0 0		
Loans to Board of Fire Commissioners 450 14 10 Advances to Settlers Wentworth Irrigation		
Area 26 9 8		
<ul> <li>Investment in Funded Stock on account of Bankruptcy Estates Account 507 18 11</li> </ul>		
Housing Fund Capital Account, Section 14,		
Housing Act, No. 27, 1912, to 30th June, 1913		
Overdue Instalments, Loan of £3,000,000.		
floated in London, March, 1913 28 7 5 Overdue Instalments, Loan of £3,000,000		
floated in London, January, 1914 4 17 9		
Overdue Instalments, Loan of £1,500,000, floated in London, August, 1913 2 18 1		
Accrued Interest on Instalments on account		Laura Martin
of Loan of £3,000,000, floated in London,		
Accrued Interest on Instalments on account		A THE THE STATE
of Loan of £3,000,000, floated in London,		per la la serie de
January, 1914 7,501 4 11 Accrued Interest on Instalments on account		
of Loan £1,500,000, floated in London		
August, 1913            9,538         5         4           Fractions of Interest            94         8         4		
	73,755 19 2	Lines in the
Industrial Undertakings— Contributions in terms of Section 4, Act 22, 1912	330 18 4	
Interest on Capital, Section 3, Act 22, 1912	330 18 4 2,671 2 9	in the second of the
Interest on Expenditure Account—Construction of State Brick and Lime Works	1.1.1	
Interest on Daily Debit Balances	$\begin{array}{cccc}172&8&10\\484&1&3\end{array}$	
State Brickworks, Homebush Bay-Sale of Bricks prior to		a Vision of
UNG AGAINED Deserves 1.14	$\frac{2,641\ 15\ 3}{120,396\ 4\ 11}$	
GENERAL MISCELLANEOUS RECEIPTS carried forward £	120,596 4 11	110.949 1 2
Carried forward £	••••	$\begin{array}{rrrrrrrrrrrrrrrrrrrrrrrrrrrrrrrrrrrr$
	- Die Contract	0,101,010 10 2

HEAD OF REVENUE.	AMOUNT.	TOTAL.
GOVERNMENTAL—continued.	£ s. d.	£ s. d. 6,761,319 10 2
Brought forward £		
GENERAL MISCELLANEOUS RECEIPTS brought forward £	,	440,243 4 2
UNCLASSIFIED RECEIPTS—continued.	120,396 4 11	( Caralle a state )
Brought forward £		and summer
Fees under 65th Regulation, Pastures Protection Act	$\begin{array}{cccccccccccccccccccccccccccccccccccc$	
Trespass and Driving Charges, Travelling Stock Reserves	1 16 0	
Conscience Money		
Deficiencies in Inventory, Federal Government House	start dealers h	
Allowances not drawn by Members of Legislative Assembly, (Section 2 (c), Act 19, 1912)	871 2 3	
Repayments :	A STATE STATE	
Value of materials issued by the Government Stores Department	1,782 15 2	
Seed wheat (previous years)	425 14 11	- Allacenter and
Annandale Garbage Destructor—Repayment	238 0 0	
Repayments to credit of Votes, previous years (see $p. 16$ )	17,711 12 9	Le rest a la
Transfers under Section 31 of Audit Act, 1902 :	345 3 10	
Deposits under Mining Act, 1911-12	92 8 0	
Unclaimed Moneys, 1911-12	1,332 7 10	The second second
Revenue Suspense Account, 1911-12	187 5 4	
Public Works Suspense Account, 1911-12	52 5 10	Contraction of the second
Compensation for Surface Damage, 1907-8	67 16 10	
Evening Continuation School Fees (Part balance not required)	1,000 0 0	
Technical Education Fees Account ( do do	7,000 0 0	
Advertising Real Property Act ( do do )	800 0 0	
Unclaimed Suitors' Money	50 4 0	
Unclaimed Money under Section 137 (2), Lunacy Act, 1898	3 25 10 5	and the state
Unclaimed Poundages, 1908	. 068	
Other Unclassified Receipts	. 1,098 1 11	
Less Refunds	$\begin{array}{c ccccccccccccccccccccccccccccccccccc$	- 147,410 14 10
TOTAL, GENERAL MISCELLANEOUS RECEIPTS (see page 2)	d	
Total Net (Governmental) Revenue and dated Revenue Account—carried forwa		7,348,973 9 2

HEAD OF REVENUE.	TOTAL.
TOTAL NET (Governmental) REVENUE AND RECEIPTS—CONSOLIDATED REVENUE FUND—brought forward	£ s. d. 7,348,973 9 2
BUSINESS UNDERTAKINGS OF THE STATE.	90't-
£ s. d. £ s. d. Chief Commissioner for Railways and Tramways :— Railway Tolls 7,754,316 14 7 Do Miscellaneous 37,638 18 9	
<i>Less</i> Refunds 7,791,955 13 4 61,547 12 8	
7,730,408 0 8 Repayments to Credit of Votes previous years(See p. 16) 9,940 7 8 7,740,348 8 4	and ground back
Tramway Tolls          1,930,123         17         11           Do         Miscellaneous          12,137         12         1	
<i>Less</i> Refunds $1,942,261 \ 10 \ 0 \ 31 \ 7 \ 3 \ 1,942,230 \ 2 \ 9$	(cg.(co.cl.))(co.co. (cg.(co.cl.))
Repayments to Credit of Votes previous years (See p. 16) 2,297 19 3 1,944,528 2 0	*9,684,876 10 4
Sydney Harbour Trust Commissioners :       Wharfage and Tonnage Rates, &c. (Sydney)        £280,589       5       4         Wharfage and Tonnage Rates, &c. (Sydney)        156,465       9       4         Rent of Houses, Shops, Wharfs, &c.         156,465       9       4         Miscellaneous and Bond Charges          33,582       8       11	
Less Refunds 470,637 3 7 1,108 6 0	
Repayments to Credit of Votes previous years (See page 16)469,528 17 7 1,244 3 7	* *470,773 1 2
Metropolitan Board of Water Supply and Sewerage :           Water Rates, &c          £415,565         13         4           Less Refunds          594         15         3	
Sewerage Rates, &c £298,373 2 0 Less Refunds 292 3 3 	
713,051 16 10 Repayments to Credit of Votes previous years (See page 16) 4 12 0	
Hunter District Water Supply and Sewerage Board :         Water Rates, &c          £66,294       3         Less Refunds          25       8         66,268       14	
Sewerage Rates, &c. $\pounds 14,635$ 7       9         Less Refunds        13       9       6         14,621       18       3	
£80,890 13 2Repayments to Credit of Votes previous years (See page 16) 54 11 9	
	*80,945 4 11
	£ 10,949,651 5 3
Total Net Revenue and Receipts—Consolidated Revenue Account- carried forward	£ 18,298,624 14 5

STATEMENT OF GROSS AND NET REVENUE AND RECEIPTS-continued.

	H	EAD	OF R	EVENUE	:		-			Тота	<b>b</b> .	
TOTAL N	et Revent brought f			celpts—(	Consoi 	IDATED 	Řev 	ENUE FU	nd— €	£ 18,298,624	s. 14	
	OT	HER	R	CEIPT	rs.					Ĩ		
Advances Repaid-												
Advance to Treasu	ırer, 1910	-1911			•••					†1,869	15	1
Do	1911-	-1912								+15,570		
Do	1912-	-1913	<u></u>	411			1.91			+47,038		
State Children Rel	ief Act N	o. 61 d	of 19	<b>JI, 19</b> 08-	-1909			£ s. *0 [				
Do		do		1911-	-1912			*1 5	3 0			
Do		do		1912-	-1913-	-	-					
Adjustment by	7 Appropr	iation	111		<del>†</del> 8	£ s. ,552 8	d. 8					
Repayment					*	122 18	6	0.000	- 43	in the		
					-		-	8,675 7	2	8,676	15	
				Total					£	73,155	15	
In adjustment of $V$	sta Adem		Tues									
On account of				surer—								
on account of	1012-101									+91,876	2	
				TOTAL		•••			£	165,031	18	
Repayment of Cont	ribution t	o Gen	eral 8	Sinking P	bad	Act No	11	1914	£	1250.000	0	
Repayment (in par				and the second second						+350,000	0	
subsection 3 o	f Loan (R.	ailway	vs) A	et, No. 4,	1910			•••	£	†75,000	ò	
			Gran	d Total		.1.		•••• •	£	18,888,656	12	
										if.	1	
										4		
	nye a											

The Treasury, New South Wales, Sydney, 11th August, 1914. \* See page 2. † See page 4. A. P. PEARSON, Comptroller of Accounts.

W. A. HOLMAN, Treasurer.

#### Statement B.

#### CONSOLIDATED REVENUE FUND.

SCHEDULE of REPAYMENTS to CREDIT of VOTES of 1912-13, and Previous Years :---

		rears	1000	- 1- 1- 1 - 1 line		THE R. L.	-		-	-
HEAD OF A	PPRO	PRIATI	OŊ.	in the				AMOUN	VT.	
GOVER	NME	INTAL.		E	14.9			N		
		120					100	£	s. d	
EXECUTIVE A Parliamentary Reporting Staff—Salarie		EGISLAT	IVE.					25	0	0
Premier's	DEP	ARTMEN					24	00	G	1
Premier's—Contingencies Agent-General—Contingencies	••••	·::	••••		•••	•••		80 10	6 14 10	8
Immigration and Tourist Bureau-Sala	ries			· ···		•••	•••	$\begin{array}{c} 12 \\ 303 \end{array}$	10 18	$\frac{0}{2}$
Do do Tow Hunter, Percy—Expenses of Visit to A		Promotin ca and F			n, &c.			505 60	18	4 9
Purchase of Motor Lorry in connection	n with	traffic l	betwee	en Coom	a Raily	way Sta	tion	0.20	0	0
and Mount Kosciusko region Salary, Travelling, and Incidental Expe	 enses	of Mr. A	 A. B. S	Spence to	o Lond	on		920 0	05	0 9
Colonial Secri	TARY	's DEPAI	RTMEN	T.		SADA			17	3
Aborigines Protection Board—Conting Master in Lunacy—Contingencies	encies		***	:::	111		5.000	2 13	9 1	1
Lunacy-Salaries						:::		7		0
Do Contingencies Police—Salaries	•••	<u></u>	***			***	- 1	143	6	$\frac{2}{3}$
Do Contingencies					101	111		136		34
Public Health—Salaries ' Do Contingencies	•	131	:1:				•••	30 118	1	5
Bureau of Statistics—Contingencies	•••			:::	•••	111			16	3
Maintenance of Destitute Persons, &c. Burial of Destitute Persons				• •••	•••		•••			8
To meet Payments to Railway Commission	oners	for Tran	smissi	on of De	stitute				. 6	8
Incidental, unforescen and petty expens	ses, de	c				42.4	-	1		86
Hospitals and other Charitable Services Royal Commission on Uniform Standar	ds for	r Food a	and D	rugs		101 ····	:::	300	0	7
Board of International Exchanges						•••	•••	$\begin{array}{c}2\\10\end{array}$		8
Cabmen's Shelter at Paddington Woolloomooloo Ambulance Depôt—Sta	ble A	 ccommo	datior				••••	5		3
TREASURY	T DEI	PARTMEN	т.		) iea			18	3 1	1
Treasury—Contingencies Government Printer—Salaries	•••		••••	•••				1,111	10 1	0
Do Contingencies			•••		•••	10-1 • • • •, • • •	1.11	535 872	9 4 1	50
Navigation—Contingencies Lifeboats, &c	••••	•••	••••	•••	***			4	9	8
Stores Supply—Contingencies				•••	:::	1000 ····		2,599		20
Repatriation of Australians from South Passage Money to Sydney of Distressed	n Afr I Aus	tralians			100			9		0
Resumed Properties—Contingencies					•••	111		128 81		1
Sewerage and Water Rates, &c., Sydne Explosives—Contingencies	y and	Countr	y Tow	ns	****			1	8	7
Explosives— Contingencies Adjustment of Salaries of Officers und	er Pu	blic Ser	vice A	ct Regu	lations			0	4	0
Steam Launch for Conveyance of Priso 1889)	ners	to and f	rom 1	Siloela (J	Police 1	Departn	nent,	225	0	Q
ATTORNEY-GENERAL	AND .	JUSTICE	DEPA	RTMENT.	1994	10	345	05	14	C
Attorney-General and Justice—Conting Master-in-Equity—Contingencies				:::	411 		•••	0	14 18	60
Probates and Intestate Estates-Conti								. 3	14 1	1
Registrar-General—Salaries Sheriff—Salaries			1.1.14		1.4	•••		2	$\frac{3}{16}$	7 8
Do Contingencies				:::				. 64	3	8
District Courts—Contingencies Coroner's—Contingencies	••••	•••	• • •	•••	••••	•••	•••	40		06
Prisons—Salaries	•••				•••	••••		. 8	10	8
Do Contingencies		•••		•••	•••	•••		0	15 1	02
Petty Sessions—Salaries Do Contingencies		•••		:::		505	••••		16	4
Legal Expenses	 DEP	DUMENT			••••		•••	10	5	0
Lands—Salaries	 	ARTMENT	•				1		16	5
Do Contingencies		•••	1 310			•••	•••	1,943	0 14	67
Western Land Board—Contingencies Public Parks, Recreation Reserves, and	d Cen	neteries		•••				. 55	0	7
General Improvements-National Par	k	•••	• • •	•••				1	6	9
Carried forward	-		- 120	•••			£	10,114	10	9
						and the second	ton treat little	the to the spice case		ain

#### SCHEDULE OF REPAYMENTS to Credit of Votes 1912-13 and Previous Years-continued.

miner in P	HEAD O	F APPRO	OPRIAT	ION.		241.8		- 15	AMOU	NT.	
	GOVERNI	MENTA	L-cont	inued.					£	s.	d
A TRUE IN	Bi	rought fo	orward		•••			£	10,114	10	9
	PUBLIC V	VORKS I	DEPART	MENT							
Public Works-Es	tablishment-Sala	ries							181	12	1
	scellaneous								676		4
Bridges		•••			•••				193		1
Harbours and Rive Equipment, Travel		•••	•••	•••	• • •	•;•	•••	•••	463	$\frac{3}{19}$	06
Public Buildings .						•••			594	19	8
Public Watering P	laces, &c									16	7
Dredge Service .		/							1,044		1
Rents, Cleaning, &	C	•••				•••			246		4
Punts, Ferries, and Murrumbidgee Irri	Launches	•••	•••	•••	•••	•••	•••	••	$88 \\ 961$	10	4
Sewerage Construct			•••	•••	•••	•••			107	10 2	8
Government Docky	ard, Biloela								62	1	3
Glen Innes Court 1	House Site (1885)								67	.15	C
Royal Commission	on Greater Sydne	ey-Pett	y Expe	nses					11	13	5
	Pupuna Tara	DECORTO	Dar	0.000							
Public Instruction	PUBLIC INST			RTMENT.				- International	597	3	8
State Children Rel									597	13	0
Do do	Contingenci	ies							53	1	
University of Sydn	ey-Additions, R	epairs, a	and Fur	niture					2	- 7	8
In Aid of Educatio	onal Institutions,	for Main		e Purpo	oses				3	9	(
Brush Farm Home	for Boys-Contin	ngencies	•••		•••	•••	•••	•••	3	2	11
and the set of the	LABOUR AND	TNDUGMI	DED	ADDINEN							
Court of Industrial				ARIMEN					0	1	10
Labour and Indust	ry-Contingencie	s							0	7	8
Labour Bureau—C	ontingencies								22	2	4
Royal Commission	of Inquiry on Inc	lustrial .	Arbitra	tion A	et—Exp	enses			0	9	5
	36	Dest									
Mines Department		ES DEPAI						-	767	15	2
To promote prospec		other N	Ainerals	s. &c.					160	0	ć
ALL ALL ALL				,				11917			
z (t seda	AGRICULT	TURE DE	PARTME	ENT.							
Agriculture-Salar		•••	•••		•••	•••	•••		199		10
Do Conti Commercial Agents	ngencies	•••	•••	•••	•••		***	•••	$\frac{178}{400}$	$     \begin{array}{c}       16 \\       0     \end{array} $	10
Exports and Cold S								***	140	2	1
Do do	Continge								39	õ	(
Stock and Brands-									4	0	(
Do	Contingencies								70	6	2
Forestry_Conting			•••	•••	•••		•••		6	10	E. E
Wentworth Irrigat Do		enance ices to S	ettlers			****	•••	•••	$\begin{array}{c} 66\\ 20 \end{array}$	$\frac{2}{0}$	7
Water Conservation									20 45	9	11
To meet cost of Sul						al Soc		and the second s	0	15	(
DP		APPRO		NS.						~	2
Parliamentary Elec	ctorates and Elect	ions Act	• • • •	•••		.9.			0	2	(
	STATE	UNDER	TAKING	8.							
State Metal Quarri									19	11	(
Current Curren					1. 19 1. 1		-	-			
	Totals (Govern	imental-	-see pa	ge 12)				£	17,711	12	0
10 . 10 . 1	ICINECO UNDES				CTATC			-		-	
BI	USINESS UNDER	RIAKIN	IGS OF	THE	STATE.						
Chief Commissione	r for Bailways an	d Trama	vavs-					7.20			
Railway Work	ing Expenses								9,940	7	8
Tramway	do						***		2,297	19	
Sydney Harbour T									1,244	3	7
Metropolitan Board								•		12	(
Hunter District W	ater Supply and S	Sewerage	Board	-Cont	ingencies	5	•••	•••	54	11	(
	Totals (Busin	ess Unda	rtaking	18-800	age 13)		in the second	£	13,541	14	
	10tais (Dusin	cas o nue	runing	a ace I	ayo 10)			-	10,041	IT	e
and the second se	GRAND TOTAL							£	31,253	7	0
	and the second sec					1.00					

The Treasury, New South Wales, Sydney, 11th August, 1914. A. P. PEARSON, Comptroller of Accounts.

W. A. HOLMAN, Treasurer.

#### 17

#### **Detail Statement**

OF EXPENDITURE, IN THE YEAR ENDED 30TH JUNE, 1914, OUT OF THE CONSOLIDATED REVENUE FUND, as shown in Account Current, pages 3 and 5.

No. of		Establis	SHMENTS.	/ Other	Total
Appro- priation.	HEAD OF SERVICE.	Salaries.	Contingencies.	SERVICES.	PAYMENTS.
	SERVICES OF THE YEAR ENDED 30th JUNE, 1914. P.o. K.—Schedules.	£s.d.	£s.d.	£ s, d.	£ s. d.
	THIRD SCHEDULE	11,622 4 5			11,622 4 5
	FOURTH SCHEDULE : Pensions to Judges Do Superannuated Officers			$2,012 \ 10 \ 0 \\ 2,734 \ 11 \ 0 \}$	4,747 1 0
	Schedule C—Stipends or Allowances— Church of England Roman Catholic Church			$\begin{array}{ccc} 200 & 0 & 0 \\ 150 & 0 & 0 \end{array}$	350 0 0
	Total, Schedules£			5,097 1 0	16,719 5 5
	SUPPLEMENT TO SCHEDULES.				
	THIRD SCHEDULE—Supplement : Chief Justice Puisne Judges FOURTH SCHEDULE—Supplement :				1,500 0 0 15,200 0 0
1 2 3	Pensions to Judges, 46 Vic. No. 19 Pensions to Widows of Pilots Military Pensions Other Pensions and Allowances	······	······	$\begin{array}{cccccccccccccccccccccccccccccccccccc$	2,489 7 9
	Total, Supplement to Schedules $\pounds$	16,700 0 0		2,489 7 9	19,189 7 9
	Ao. XX.—Executive and Cegislative.				
4	VICE-PRESIDENT OF THE EXECUTIVE COUNCIL AND REPRE- SENTATIVE OF THE GOVERNMENT IN THE LEGISLA-	850 0 0	150 0 0		400 0 0
5 6 7 8 9 10	TIVE COUNCIL LEGISLATIVE COUNCIL LEGISLATIVE ASSEMBLY LEGISLATIVE COUNCIL AND ASSEMBLY PARLIAMENTARY LIBRARY PARLIAMENTARY REPORTING STAFF PARLIAMENTARY STANDING COMMITTEE ON PUBLIC WORKS	$\begin{array}{cccccccccccccccccccccccccccccccccccc$	$\begin{array}{cccccccccccccccccccccccccccccccccccc$	······	$\begin{array}{c} 100 $
	Total, Executive and Legislative£	28,959 2 3	3,742 12 1		32,701 14 4
	No. XXX.—Premier.				
$     \begin{array}{c}       11 \\       12 \\       13 \\       14     \end{array} $	PREMIER'S OFFICE AGENT-GENERAL FOR NEW SOUTH WALES IMMIGRATION AND TOURIST BUREAU IMMIGRATION DEPARTMENT, NEW SOUTH WALES AND	3,390 9 0 6,920 0 0 5,495 10 5	<b>3,316</b> 0 0 4,229 0 0 3,441 14 10	•••••••	6,706 9 0 11,149 0 0 8,937 5 3
15	VICTOBIA (LONDON) MISCELLANEOUS SERVICES— Towards promoting Immigration and Advertising the	3,007 19 6	2,542 14 6		5,550 14 0
16	State Norfolk Island—Expenses in connection with Adminis-	***********		33,153 6 1	
17	tration of, and for General Improvements, &c Rent of Premises for the Secretary to His Excellency the Admiral and Staff			400 0 0 148 17 1	
18 19	Ground-rent of "Tresco," the residence of the Officer in Charge of Naval Establishments, Sydney	******		32 10 0	
20	Royal Commission on Food Supply—Expenses in connec- tion with Salary, travelling and incidental Expenses of Mr. A. B.			1,141 13 2	38,362 9 9
21 22	Spence, despatched to London in connection with the selection of immigrant artisans Reception of Australian Fleet—Expenses of Bathurst Centenary Celebration—Contribution towards			182 4 4 2,800 0 0	
23	Expenses of erecting permanent memorial in connec- tion with Reception of State Governor—Expenses			$ \begin{array}{cccccccccccccccccccccccccccccccccccc$	
1	Carried forward		13,529 9 4	38,362 9 9	70,705 18 0
	Carried forwardt	57,281 6 8	3,742 12 1	7,586 8 9	68,610 7 8

No. of Appro-	HEAD OF SERVICE.	ESTABLI	ISHMENTS.	OTHER	TOTAL
priation.	INAD OF SERVICE.	Salaries.	Contingencies.	SERVICES.	PAYMENTS.
	SERVICES OF THE YEAR ENDED 30th JUNE, 1914-continued.	£ s. d.	£ s. d.	£ s. d.	£ s. d.
	Brought forward	57,281 6 8	3,742 12 1	7,586 8 9	68,610 7 6
	No. XXX.—Premier—continued.	ARTHRE A	יד שעדי אר	AUDIANA.	
	Brought forwardf	18,813 18 11	13,529 9 4	38,362 9 9	70,705 18 0
24	MISCELLANEOUS SERVICES — continued. Rental of offices for accommodation of H.M. Trade Com- missioner in Australia			130 0 0	
25	Visit of British Association for the Advancement of Science—Towards Expenses of			150 0 0	
26 27	Visit of British Parliamentary Delegation—Towards Ex- penses of			678 8 2	
	Motor Cars—Expenses of upkeep, and Salaries, Allow- ances, &c., of Drivers other than those who are Members of the Police Force			350 4 11	
28 29	Purchase of two new Motor Cars Gratuities to Police Drivers of official Motor Cars in lieu			1,619 15 0	
30	of overtime Grant in aid of the Widow and Family of the late Sir Henry Parkes			80 0 0 130 11 11	
31	Grant in aid of the Widow and Family of the late Mr. J. R. Dacey			91 13 4	
32	Representation of Government of New South Wales on the West Coast of the United States of America and Canada—Expenses of		1	1,002 0 0	6,924 18 3
33	Rose Bay			678 6 0	
34 35	Repairs and Maintenance of Vice-Regal Residence, "Hill View"			600 0 0	
36	Repairs and Maintenance of Government House, Inner Domain, Sydney Repairs and Maintenance of Premier's Office, and			744 19 1	
37	Admiralty House Bonus to Mr. H. A. Smith, for special services rendered			148 1 4	
28	while Acting Government Statistician Bonus to Mr. H. Strachan, Caretaker, Government House, Inner Domain, Sydney, for additional duties dis-	A DECISION AL		100 0 0	
39	charged To pay Claim of LieutCol. Lee for Moneys due in connec- tion with his Military Service in South Africa			$\begin{array}{cccccccccccccccccccccccccccccccccccc$	
40 - 41	Purchase of Cottage within Jenolan Caves Reserve To recoup Department of Justice for amount expended in			95 15 0	j
42	salaries of Messrs. E. E. Chittick and S. J. Stevenson, assisting in Premier's Office To cost of repatriating McNair family to Calcutta	227 10 3			$\begin{array}{cccccccccccccccccccccccccccccccccccc$
	TOTAL, PREMIER£	19,041 9 2	13,529 9 4	45,441 8 0	78,012 6 6
	No. XD.—Colonial Secretary.			and the second	
43 44	COLONIAL SECRETARY AUDITOR-GENERAL	$\begin{array}{cccccccccccccccccccccccccccccccccccc$	2,833 8 2	······	$\begin{array}{cccccccccccccccccccccccccccccccccccc$
45 46		$\begin{array}{rrrrrrrrrrrrrrrrrrrrrrrrrrrrrrrrrrrr$	$\begin{array}{cccccccccccccccccccccccccccccccccccc$	*************	$\begin{array}{cccccccccccccccccccccccccccccccccccc$
47 48	MASTER IN LUNACY	$\begin{array}{c ccccccccccccccccccccccccccccccccccc$	95,010 <b>2</b> 4 471 <b>5</b> 10		235,729 18 8 7,619 2 6
49 50	MEDICAL BOARD DEPARTMENT OF PUBLIC HEALTH	$\begin{array}{c ccccccccccccccccccccccccccccccccccc$	$\begin{array}{c ccccccccccccccccccccccccccccccccccc$		<b>182</b> 9 9 174,325 19 9
51	BUREAU OF STATISTICS AND REGISTRY OF FRIENDLY SOCIETIES AND TRADE UNIONS	8,680 15 9	1,498 18 9		10,179 14 6
52 53	DENTAL BOARD BOARD OF OFFICIAL VISITORS-HOSPITALS FOR THE INSANE	$\begin{array}{cccccccccccccccccccccccccccccccccccc$	308 1 10 18 0 0	**********	618 1 10 818 0 0
	ENDOWMENT TO HOSPITALS, &c., AND OTHER CHARITABLE SERVICES:-	1 27 -	ne same	Survey and	-
54	Sydney Hospital— Aid, on condition that an equal amount be raised by private annual contributions, and also that the				a line
	Government, through Police Magistrates or other approved Officers, have the right of recommending the admission of Patients			1750 0 0	4,750 0 0
a the	Carried forward£		320,080 1 0	$\begin{array}{c ccccccccccccccccccccccccccccccccccc$	$\frac{4,750}{1,052,146} \frac{0}{16} \frac{0}{4}$
1.7	Carried forward£	A REAL PROPERTY OF	$\frac{17,272}{17,272}$ 1 5		146,622 14 0
	Contraction of the second s	Commence of the second		-	

No. of		ESTABLI	SHMENTS.	OTHER	TOTAL
Appro- priation.	HEAD OF SERVICE.	Salaries.	Contingencies.	SERVICES.	PAYMENTS.
т. 44 11 4 т. ()	SERVICES OF THE YEAR ENDED 30th JUNE, 1914—continued.	£∙s.d.	£ s. d.	£ s. d.	£ s. d.
	Brought forward£	76,322 15 10	17,272 1 5	53,027 16 9	146,622 14 0
	No. XO.—Colonial Secretary—continued.				
	Brought forward£	727,316 15 4	320,080 1 0	4,750 0 0	1,052,146 16 4
181	ENDOWMENT TO HOSPITALS, &C., AND OTHER CHARITABLE SERVICES-continued		ale los	inder "Accession	e e
55	Sydney Hospital— Rad Subside		and the second second	trum of m	and a second
56 57	Bed Subsidy	·····		$\begin{array}{cccccccccccccccccccccccccccccccccccc$	
58	Special Grant Rent of "Moorcliff" Eye Hospital Royal Primes Alfred Homital	•••••••		14,000 0 0 370 0 0	
59	Royal Prince Alfred Hospital— Aid, on condition that an equal amount be raised by		States and	partie and shirts and	
	private annual contributions, and also that the Government, through Police Magistrates or other	Substitute and	AS INCLUSION IN	and and a state of	100 1 20
-	approved officers, have the right of recommending the admission of Patients			4,750 0 0	
60 61	Bed Subsidy		******	11,700 0 0 15,000 0 0	Torre in
62	Carrington Centennial Hospital, Home for Convalescents— Aid, on condition that an equal amount be raised by		1		68,718 10 (
	private annual contributions, and also that the Government, through Police Magistrates or other			growing and and	
	approved Officers, have the right of recommending the admission of Patients			1,000 0 0	in the second
63 64	Bed Subsidy Benevolent Society of New South Wales, Sydney-Aid, on	••••		1,487 10 0	
	condition of an equal amount being raised by private contributions	· Saryatta	Allertania	4,000 0 0	
65	Towards maintenance Royal Hospital for Women, Renwick Hospital, and Asylum for Women and		*********	4,000 0 0	C 1 70
	Children			4,011 0 0	}
	HOSPITALS AND OTHER CHARITABLE SERVICES-			Superior and	611 J. 1.
	hadred in therein a man have been been and			Street as want	
66	Subsidies-Hospitals and other Benevolent Institutions-			na an an tapathén i	
00	Aid, on condition that an equal amount be raised by private annual contributions, and also that the Government, through Police Magistrates or other approved Officers, have the right of recommending				
67	the admission of Patients			50,000 0 0	)
68	Royal Alexandra Hospital for Children—Aid on the usual conditions			4,500 0 0	R. A.
69	Infants' Home, Ashfield—Aid, on the usual conditions Queen Victoria Home for Consumptives—Aid, on the	*****		750 0 0	1
70	usual conditions Deaf and Dumb and Blind Institution—Aid, on condition	••••••		1,000 0 0	
71	of an equal amount being raised by private con- tributions			450 0 0	12 1 1.5
72	Sydney Homœopathic Hospital—Aid, on condition of an equal amount being raised by private contributions	17110.010 1.011		400 0 0	
72	District Nursing Association—Aid, on condition of an equal amount being raised by private contributions.			250 0 0	61,181 9 10
74	Bydney Day Nursery Association—Aid, on condition of an equal amount being raised by private contributions		•	250 0 0	
	Sydney Industrial Blind Institution—Aid, on condition of an equal amount being raised by private contributions		1	2,406 9 10	
75	Broken Hill and District Nursing Association-Aid, on condition of an equal amount being raised by private				
76	contributions			200 0 0	
	hospital's share to be appertioned according to a certain allowance for so many free beds, to be disposed of		the second		
	without regard to religious denomination by the Hospital Management			075 0 0	1
				975 0 0	
1 1	Carried forward &	727,316 15 4	320,050 1 0	134,649 19 10	1.132,046 16
	Carried forward£	F0 000 15 10	17.070 1 5	53,027 16 9	146,622 14

No. of Appro-	HEAD OF SERVICE	Establi	SHMENTS.	OTHER	TOTAL
priation.	HEAD OF SERVICE.	Salaries.	Contingencies.	SERVICES.	PAYMENTS.
	SERVICES OF THE YEAR ENDED 30th JUNE, 1914—continued.	£ s. d.	£ s. d.	£s.d.	£ s. d.
	Brought forward£	76,322 15 10	17,272 1 5	53,027 16 9	146,622 14
	No. XO.—Colonial Secretary—continued.				S. Stanger
	Brought forward£	727,316 15 4	320,080 1 0	134,649 19 10	1,182,046 16
	HOSPITALS AND OTHER CHARITABLE SERVICES-continued.				
78	Special Grants- Newcastle and Northumberland Benevolent Society-				
79	Special Grant			1,000 0 0	
80	of Inspector			<b>25</b> 0 0 <b>2</b> ,830 0 0	
81 82	Special Grants to Hospitals, &c. Surgical Appliance Aid Society			50 0 0	5,729 17
	Newcastle Hospital-Grant on account of seafaring and other claims		*********	300 0 0	0,729 17
83 84	Alice Rawson Schools for Mothers—Special Grant Special Grants—Ambulances			$ \begin{array}{cccccccccccccccccccccccccccccccccccc$	
85 86	Lady Edeline Hospital for Babies			1,224 17 4 100 0 0	
	After Care Association—Special Grant Other Services—		• • • • • • • • • • • • • • • • • • • •		
87 88	Towards support of Women and Children in Institutions Burial of Destitute Persons in cases where Inquests are			939 0 8	
89	not held			442 9 0	
	Maintenance, and Transmission of Destitute Persons within and beyond the State Charitable Relief, &c			4,805 18 9	} 7,671 19 1
90 91	Towards expenses of a scheme of District and Bush Nursing Grants to Benevolent Societies to provide Christmas Cheer	••••		500 0 0	
	for deserving cases of distress		••••	984 11 5	
92	MISCELLANEOUS SERVICES :		- 18-		
92	Rewards for apprehension of Offenders Animals' Protection Society—Aid, on condition of an equal			636 10 0	1
94	amount being raised by private contributions	*************		142 4 0	
	Lord Howe Island—Expenses in connection with adminis- tration of, and for general improvements, &c			300 0 0	
95	Incidental, unforeseen, and petty expenses, freight, insurance, extra clerical assistance, fuel, light, post-			and the second second	
	ages, travelling expenses, telephones, hire of boats,	A STREET		5,728 2 5	9,603 17 1
96	To meet payments to the Chief Commissioner for Rail-	N AN AVALUATION		0,120 2 0	
	ways for Railway Claims for Transmission of Desti- tute Persons and others			1,608 2 5	
97	Additional sum for religious attendance on inmates of Asylums and other Government Institutions			720 0 0	
98	Royal Naval House-Special Grant in aid of, including				
99	rates and taxes Royal Life-saving Society—Grant			$\begin{array}{cccccccccccccccccccccccccccccccccccc$	]
100	To pay Officers of the Department of Colonial Secretary who may be granted extended leave of absence prior				
101	to retirement	1,442 0 5			1,442 0
	Amount required to provide for subventions to Friendly Societies (Act No. 6 of 1908)			18,000 0 0	
102 103	Board of Fire Commissioners—Subsidy Allowance to Board of Fire Commissioners for care of			40,000 0 0	
	Fire Extinguishing Appliances in Government Build-			500 0 0	
105	ings To meet cost of establishing and maintaining Throat and	••••••		500 0 0	
106	Chest Dispensories. Tuberculosis Advisory Board—Temporary Clerical Assis-	**********		900 0 0	
107	tance and other expenses			55 0 0 500 0 0	61,782 10
108	Zoological Society of New South Wales-Grant Friendly Societies' Dispensaries, &cGrants			1,000 0 0	
109 110	Royal Commission—Mental Hospital, Darlinghurst Band Association of New South Wales			$ \begin{array}{cccccccccccccccccccccccccccccccccccc$	
111	Municipal and Shires Representative on Fire Brigades			9 19 8	
113	Board—Half cost of railway fare Annual allowance to Clerk, Chief Secretary's Office, for	***********			
114	services as Secretary, Lord Howe Island Board Monetary value of extended leave due to the late Mr.			50 0 0	
	Alfred Webb, Chief Officer of Fire Brigades-	1		500 0 0	
1	Payable to dependent relatives				1.000.077 1
	TOTAL, COLONIAL SECRETARY	728,758 15 9	320,080 1 0	219,438 5 0	1,268,277 1
	Convict forward	805 091 11 7	337 359 9 5	272,466 1 9	1 414 899 15
	Carried forward £	805,081 11 7	337,352 2 5	272,400 1 9	1,414,000 10

No. of	ETAIL STATEMENT OF EXPENDITURE, CON	Establis		OTHER	TOTAL
Appro- priation.	HEAD OF SERVICE.	Salaries.	Contingencies.	SERVICES.	PAYMENTS.
6	SERVICES OF THE YEAR ENDED 30th JUNE, 1914—continued.	£ s. d.	£s.d.	£ s. d.	£ 8. d.
3	Brought forward£	805,081 11 7	337, <b>3</b> 52 <b>2</b> 5	272,466 1 9	1,414,899 15 9
		<u>.</u>		antarti - V	
	Ao. O.—Treasurer and Secretary for Finance and Trade.				
115	TREASURY	27,119 7 6	2,276 18 4		29,396 5 10
116	STAMP DUTIES	4,855 11 8	659 7 7		5,514 19 3
117	LAND AND INCOME TAX	19,436 19 3	1,435 16 11		20,872 16 2
118	GOLD RECEIVERS			32 7 9	32 7 9
119	GOLD AND ESCORT			122 2 11	122 2 11
120	GOVERNMENT PRINTER	83,197 1 9	22,947 13 8		106,144 15 5
121	Explosives	7,512 8 7	2,959 1 3		10,471 9 10
122	SHIPPING MASTERS	3,171 0 0	183 17 7		3,354 17. 7
123	NAVIGATION	58,110 14 7	34,487 19 7		92,598 14 2
124	AUSTRALIAN COAST LIGHT-HOUSES			635 9 9	635 9 9
125	LIFE-BOATS, &C			1,745 12 8	1,745 12 8
126	RESUMED PROPERTIES	4,034 19 10	6,719 15 10		10,754 15 8
127	SYDNEY HARBOUR TRUST	32,645 12 7	95,743 9 4	····	128,389 1 11
128	STORES SUPPLY DEPARTMENT	8,962 5 8	175,252 13 10		184,214 19 6
129	MISCELLANEOUS SERVICES :			1,968 1 2 26,278 13 7	]
130 131	Exchange on Remittances within and beyond the State Commission on Payments in England by the Government Financial Agents			230 3 - 7	
132	Commission on Payments in Sydney by the Government Banking Institutions			808 13 1	1 1 2 2 2 2 2 2
133	Relief and conveyance of distressed Seamen belonging to the State from Foreign Ports, or from Wrecked		a (asser)	87 13 10	
134	Vessels, &c Sailors' Home, Sydney—In aid of		************	350 0 0	015 500 0 0
135	Sailors' Home, Newcastle-In aid of			350 0 0	317,762 8 3
136	Railway Department—For conveyance, without charge, of Members of Parliament, Distinguished Visitors, School Children, and others			17,500 0 0	
137	Sewerage and Water Rates, &c., City, Municipal, and Shire Rates, &c., on Government Properties, and Costs in connection with Appeals			65,000 0 0	
138	Interest on uninvested funds and cash balances at the credit of various Accounts in the temporary possession of the Government			201,044 5 6	
139 141	Interest on Advances by Banks in London	•••••		4,144 17 6	-
	Ministerial Visits and Functions Railway Passes—Distinguished Visitors			$\begin{array}{rrrrrrrrrrrrrrrrrrrrrrrrrrrrrrrrrrrr$	
	Entertaining Delegates to the Conference of the Shires Association of New South Wales Bush Book Club			40 4 9 38 8 2	
	Refund of cost of Cables sent by His Excellency the Governor, period 1st November, 1912, to 11th Echanory, 1913			95 8 5	101
	February, 1913 Expenses of visit of His Excellency the Governor				2,545 13 6
	and party to Gilgandra, &c Refreshments to Local Government Outing Expenses of Visit of Parliamentary Reporting Staff			48 9 6	
	to Kosciusko			35 18 0	
1 Carlos	Expenses in connection with visit of Journalists to Kosciusko			64 16 9	1
0	Luncheon to American Baseballers			37 0 0 20 1 1	
	Laying foundation store, Walsh Island Workshop				
1 2 4	Carried forward	249,046 1 5	342,666 13 11	322,843 14.10	
12-1	Carried forward	805,081 11 7	337,352 2 5	272,466 1 5	1,414,899 15 9

No. of	HEAD OF SERVICE	ESTABL	ISHMENTS.	OTHER	TOTAL
Appro- priation.	HEAD OF SERVICE.	Salaries.	Contingencies.	SERVICES.	PAYMENTS.
Бт.,	SERVICES OF THE YEAR ENDED 30th JUNE, 1914—continued.	£ s. d.	£ s. d.	£ s. d.	£ s. d.
2.2	Brought forward	£ 805,081 11 7	337,352 2 5	272,466 1 9	1,414,899 15 9
	Ao. D.—Treasurer and Secretary for Finance and Trade—continued.				
	Brought forward	£ 249,046 1 5	342,666 13 11	322,843 14 10	914,556 10 2
	MISCELLANEOUS SERVICES—continued. To meet Unforeseen Expenses—continued— Cost of Entertaining Delegates to Teachers' Confe	e-	2001 C		
	Expenses of Visits of Southern Rhodesian Immigration Commissioner to Peel River Farms, &c Expenses of Visit of His Excellency the Government and Party, including Sir Hartmann Just, to Carfton	or O		$\begin{array}{cccccccccccccccccccccccccccccccccccc$	450 6 8
11.1	Grafton Passes in connection with Journalists' Visit to Bu rinjuck			$\begin{array}{cccccccccccccccccccccccccccccccccccc$	
142	Miscellaneous—Sums under £20 Refund of Pilotage, Harbour and Light Rates, in certai cases			128 6 3	2 600 0. 1
144 145 145	Rental of House for Lady Parkes Bubonic Plague—Expenses Adjustment of Salaries of Officers, as approved by th Public Service Board and Departmental Boards; t meet Increments granted under the Public Service Ad	e o t		$\begin{array}{cccc} 75 & 0 & 0 \\ 330 & 2 & 9 \end{array}$	<pre>533 9 0</pre>
147 148	Regulations, including Minimum Wage to male an female employees in the Service Gratuities to Officers on retirement	. 9,064 15 9	······	17,186 4 3	9,064 15 9
- fut	Gratuities and Provisional Allowances to Members, an Relatives of Members, of Imperial and State Contin gents to South Africa, and Naval Contingent to Chir Provide State Stat	a		676 8 7	THE CHE
149 150	Postage Stamps for the use of Members of the Legislative Assembly Cab Fares to Members of the Legislative Assembly on the occasion of late sittings of the House when Tran	e		1,500 0 0	24,670 18 8
151 152	Sydney Branch of the Royal Mint—Further Grant Subsidy for Monthly Steamship Service between Sydney			$\begin{array}{rrrr} 4 & 7 & 6 \\ 603 & 18 & 4 \end{array}$	-
153	Java ports, and Singapore Subsidy for Monthly Steamship Service between the port	s		2,000 0 0	
- 154	of Sydney and Shanghai To pay Officers of the Treasury Department who may b granted extended leave of absence prior to retiremen	e 1881 8 4	and and an and a	2,700 0 0	1,251 2 4
155	Parramatta Municipal Council—Contribution by the Government equal to one-third of the annual cost of maintaining the Sewerage Works, in lieu of paymer of Sewerage Rates on Government Institutions within	e f t			19
156	the Municipal Area of Parramatta Pharmacy Board of New South Wales—Grant toward expenses of administration of the Pharmacy an			1,102 0 0	
157	Poisons Act Maintenance and Repairs—Buildings Treasury and Sub	-		250 0 0	
159	departments C. N. J. Oliver, late Chief Commissioner for Railways- Reimbursement of expenses incurred in connectio with Royal Commission of Inquiry, 1905-1906, int Coal Contracts and Supply of Locomotives			$170 \ 13 \ 11$ $600 \ 0 \ 0$	, las
160	W. J. Ellis, late Fitter, Department of Railways—Allow ance in connection with Report of Select Committe	e		10 8 a	> 2,627 1 6
161	to reimburse him for loss of wages owing to disratal Mrs. McRitchie, widow of late Pilot Boatman L McRitchie—Compassionate allowance			150 0 0 100 0 0	
162	The legal representatives of late Sydney E. Tomling formerly Assistant, Computing Branch, Governmen Printing Office—Payment, as an act of grace, o gratuity to which deceased would have been entitled	t f 1		254 7 7	
163	<ul> <li>upon retirement (£254 7s. 7d.)</li> <li>G. E. J. Place—Arrears of εalary (increment) as Pilot Department of Navigation, accrued under Marin Board Regulations, for years 1897 to 1900</li> </ul>	8	1 - 10- 10- 10-10-10-10-10-10-10-10-10-10-10-10-10-1	204 7 7	80 0 0
The .	TOTAL, TREASURER AND SECRETARY FOR FINANC AND TRADE	R	342,666 13 11	and the second second	
1.22.03	Carried forward	and the second sec	and the second sec	and the second se	
				and an incide	

DI	ETAIL STATEMENT OF EXPENDITURE, CO	NSOLIDATE	D REVENU	E FUND-co	
No. of	HEAD OF SERVICE.	ESTABLI	SHMENTS.	OTHER	TOTAL
Appro- priation.	HEAD OF SERVICE.	Salaries.	Contingencies.	SERVICES.	PAYMENTS.
	SERVICES OF THE YEAR ENDED 30th JUNE, 1914—continued.	£ s. d.	£s.d.	£ s. d.	£ s. d.
	Brought forward£	1,064,523 11 1	680,018 16 4	623,591 12 5	2,368,133 19 10
	Ao. OX.—Kailways.	-	1 min		
	RAILWAYS AND TRAMWAYS :				
165	Existing Lines—Railways, Working Expenses Do. Tramways, Working Expenses		4,785,501 16 11 1,593,827 8 3		5,417,958 16 0 1,699,428 7 5
	TOTAL, RAILWAYS£	738,057 18 3	6,379,329 5 2 		7,117,387 3 5
	Ao. OXX.—Department of The Attorney- General and of Justice.				1.1
$\begin{array}{c} 166\\ 167\end{array}$	DEPARTMENT OF THE ATTORNEY-GENERAL AND OF JUSTICE COURT REPORTERS		$8,850 \ 10 \ 11$ $2,927 \ 12 \ 2$		43,071 0 11 5,821 17 4
168 169 170 171	THE JUDGES PROTHONOTARY AND REGISTRAR IN DIVORCE MASTER IN EQUITY REGISTRAR IN BANKRUPTCY	$\begin{array}{cccccccccccccccccccccccccccccccccccc$	$\begin{array}{cccccccccccccccccccccccccccccccccccc$		$\begin{array}{cccccccccccccccccccccccccccccccccccc$
$\begin{array}{c c}172\\173\\174\end{array}$	PUBLIC TRUSTEE PROBATE OFFICE Sheriff	1,999 2 9 2.781 7 7	$\begin{array}{rrrrrrrrrrrrrrrrrrrrrrrrrrrrrrrrrrrr$		3,006 7 6 4,014 9 2 26,866 9 9
175 176 177	DISTRICT COURTS	$3,269  0  10 \\ 1,327  17  9$	$\begin{array}{rrrrrrrrrrrrrrrrrrrrrrrrrrrrrrrrrrrr$	·····	4,207 9 10 4,359 6 10
178 179 180	PETTY SESSIONS PRISONS REGISTRAR-GENERAL PUBLIC SERVICE BOARD	83,597 8 8 68,445 13 7 60,922 19 3 6,768 1 11	$\begin{array}{rrrrrrrrrrrrrrrrrrrrrrrrrrrrrrrrrrrr$		$\begin{array}{cccccccccccccccccccccccccccccccccccc$
	MISCELLANEOUS SERVICES :				
181	Allowances to Inspectors and Sub-Inspectors under "Liquor (Amendment) Act, 1905"			744 3 10	7
182 184	For purchase of samples of liquor by Licensing Inspectors for purpose of analysis Refund of fees paid for licenses issued on certificates			193 6 3	2 028 16 9
185	granted by Magistrates Purchase of Law Books, &c., for Courts of Petty Sessions and		Servey average	723 13 5	<pre>3,038 16 2</pre>
186	Department of the Attorney-General and of Justice To pay Officers of the Department of the Attorney- General and of Justice who may be granted extended		Anno allevite	1,377 12 8	J
187	leave of absence prior to retirement To provide for new positions which may be created after	508 6 8	un de teleçte		508 6 8
188	Estimates have been passed by Parliament To provide for the payment to dependent relatives of gratuities equal to the monetary value of extended		the Assessment of the		185 8 11
189	leave due to Officers of the Department of the Attorney-General and of Justice at date of their death To meet the Legal Expenses (with the exception of verdicts			163 0 3	1
	in cases against the Crown, and costs in connection therewith) of all Departments of the State in matters placed in the hands of the Crown Solicitor, or				1.11
192	authorised by the Attorney-General or Minister of Justice Insurances on Law Libraries and Buildings under the control of the Department of the Attorney-General	***********		8,188 7 1	14,379 6 7
193 194	and of Justice. Additions, Repairs, &c., to existing buildings			$\begin{array}{rrrrrrrrrrrrrrrrrrrrrrrrrrrrrrrrrrrr$	u ett i
195	Maintenance of electric lights, bells, telephonettes, &c Payment of two months' salary approved by the Public Service Board to be paid to Miss M. E. Mullhall, late Court Cleaner, Darlinghurst, in lieu of extended		11	284 1 0	
196	leave (£12 10s.) Being the amount recommended by the Select Committee to be paid to Mr. Robert Roberts, for value of work	12 10 0	······································	·····	12 10 0
	done by him while employed, prior to 1889, as a bookbinder in the Registrar-General's Department	41201 212122)		409 2 0	409 2 0
tan an	Carried forward£		98,380 5 6	17,827 4 9	416,091 18 5
-	Carried forward £	1,802,581 9 4	7,059,348 1 6	623,59 <b>1</b> 12 <b>5</b>	9,485,521 33

No. of		ESTABLISHMENTS. OTHER		OTHER	TOTAL PAYMENTS.	
Appro- priation.	HEAD OF SERVICE.	Salaries.	Contingencies.			
	SERVICES OF THE YEAR ENDED 30th JUNE, 1914—continued.	£ s. d.	£ s. a.	£ s. d.		
1. 19. xm	Brought forward£	1,802,581 9 4	7,059,348 1 6	623,591 12 5	9,485,521 3 3	
	Ao. OFE.—Department of The Attorney-General and of Justice—continued.		98,380 5 6	17,827 4 9	416,091 18 5	
	Brought forward£ MISCELLANEOUS SERVICES—continued.	299,884 8 2	90,000 0 0	11,027 ± 0	10,001 10 0	
197 198	Additional remuneration approved by the Public Service Board to be paid to Mr. H. J. Forster, Clerk, Sheriff's Department, for performing higher duties. Additional remuneration approved by the Public Service Board to be paid to Mr. T. A. Fryirs, Record Attendant, Registrar-General's Department, for	25 0 0			40 0 0	
199 200	performing higher duties Gratuity approved to be paid to Mrs. Mary Chapman, widow of the late Warder Chapman, in respect of his services in the Prisons Department Gratuity equivalent to six months' salary approved to be			52 0 0	<b>95 0</b> 0	
	paid to Mrs. Grace A. Barnes, widow of the late Mr. C. J. Barnes, Sheriff's Officer, Orange TOTAL, DEPARTMENT OF THE ATTORNEY-GENERAL AND OF			_ 43 0 0	]	
	JUSTICE£	299,921 8 2	98,380 5 6	17,922 4 9	416,226 18 5	
	Ao, OXXX.—Secretary for Lands.					
201 202	DEPARTMENT OF LANDS		$\frac{151,657}{5,722} \frac{16}{13} \frac{0}{11}$	••• ••• •••	<b>334,206</b> 13 9 9,556 13 5	
<b>2</b> 03	MISCELLANEOUS SERVICES : Towards the maintenance, improvement, or compensation for improvements, fencing, clearing, inspection, and other expenses of Public Parks, Recreation Grounds,	· · · · · · · · · · · · · · · · · · ·		9.794 14 4		
204 2)5 206 207 208	Reserves, Bathing-places, and Cemeteries, &c         Maintenance and Improvement of Kuring gai Chase         Do       Victoria Park, Newtown-road         Do       Captain Cook's Landing Place, Kurnell         Do       Ashton Park, Bradley's Head         Do       Lund at Vaucluse for Public Recreation	······		$\begin{array}{c} 5,754 \ 4 \ 4 \ 5 \\ 1,500 \ 0 \ 0 \\ 250 \ 0 \ 0 \\ 500 \ 0 \ 0 \\ 500 \ 0 \ 0 \\ 500 \ 0 \ 0 \end{array}$		
209 210 211	Do Nielsen Park General Improvements, National Park To meet cost of postage and railway freight stamps; trans- mission of telegraphic messages; and also for private		******	$\begin{array}{cccccccccccccccccccccccccccccccccccc$	23,271 6 5	
212	To meet remission of rents, survey fees, &c., to conditional, settlement, and other lessees and selectors who through conflicting applications, or other causes, &c.,			20 18 5		
213	cannot be given possession from date of application For payment of officers who may be granted extended leave of absence prior to retirement	991 17 10			991 17 10	
214	To meet payment to legal representatives of deceased officers of the money value of extended leave accrued to such officers, but not taken up to time of decease	1. 1. 1. 1. 1. 1.		262 10 0	7	
215	Contribution for Services rendered by the New South Wales Police for the Department	No. of Concession, Name		604 17 6		
216	Trustees Guyra Racecourse—Compensation for improve ments on the old racecourse (re-vote)			110 0 0		
218	Thomas C. Suttor-Compensation in respect of improve ments on Improvement Lease 982, Land District of Wellington			44 8 5	1,587 18	
219 220	Matthew Ingle Brown—Compensation for improvement on land withdrawn from Improvement Lease 1,066 Gunnedah, for purposes of settlement Moruya Agricultural and Pastoral Society—To mee			216 2 6		
220	necessary expenses (removal and re-crection or structures, &c.) in connection with change of site of Show Ground to Moruya Park—the Show Ground site to be resumed for settlement purposes			350 0 0	)	
20-2	Carried forward	187,374 15 1	the second		369,614 9 1	
-	Carried forward	2,102,505 17	57,157,728 7 (	641,513 17 2	9,901,748 1	

5 . -

DETAIL STATEMENT OF	EXPENDITURE	CONSOLIDATED	<b>REVENUE FUND</b> —continued.
		(() NO() III DALLD	Tell I LI C L L C L C

No. of		ESTABLISHMENTS.		OTHER			TOTAL	
Appro- priation.	HEAD OF SERVICE.	Salaries.	Contingencies.	SERVICES.	PAYMENTS.			
-	SERVICES OF THE YEAR ENDED 30th JUNE, 1914-continued. Brought forward£	£ s. d. 2.102.505 17 6	<b>£</b> s. d. 7,157,728 7 0	£ s. d. 641,513 17 2	£ s. d. 9,901,743 1 8			
	Ao. OEEE.—Secretary for Lands—continued.							
	Brought forward£	187,374 15 1	157,380 9 11	24,859 4 10	369,614 9 10			
	MISCELLANEOUS SERVICES-continued.							
221	The Mutual Life Association of Australasia—Compensa- tion for improvements on area withdrawn from Thomas Jones, lease No. 150, under section 18 of Crown Lands Amendment Act of 1903 for settle- ment purposes			46 10 0				
223	Mrs. Annie Munro-Compensation for improvements on land withdrawn from her Improvement Lease No. 1,067, Land District of Coonamble, for settlement							
224	purposes Gundagai Municipal Council (Trustees of late Permanent Common, North Gundagai)—Compensation in full for value of improvements on late Permanent Com- mon resumed for homestead farms, less value of such as appraised by the Laod Board, and to be paid by			347 16 0	<pre>519 12 0</pre>			
225	incoming tenarits			68 1 0				
226	allotted as Homestead Farm, 1912-13 D. D. Window-Refund of deposit lodged with appli- cation for Conditional Purchase 10-16 and Con- ditional Lease 10-19, Casino, which has been			38 10 0				
	withdrawn	••• · · · · · · · · · · · · · · · · · ·	••••	18 15 0	j			
	TOTAL, SECRETARY FOR LANDS£	187,374 15 1	157,380 9 11	25,378 16 10	370,134 1 10			
	Ao. EX.—Minister for Public Works.		and the logarity of					
227	DEPARTMENT OF PUBLIC WORKS-Establishment	115,062 14 3		•••••••••••	115,062 14 3			
228	PUBLIC WORKS AND SERVICES :			11,484 10 0				
229	Maintenance :			20,983 17 9				
230 231	Punts, Ferries, and Launches Public Watering Places, Drainage, and similar services			27,035 18 3 3,679 16 11				
232 233	Harbours and Rivers Dredge Service			13,489 10 8 117,420 10 11				
234 235	Public Buildings			$\begin{array}{rrrrrrrrrrrrrrrrrrrrrrrrrrrrrrrrrrrr$	1.1.1.1.1			
236 237	Miscellaneous Compensations and Gratuities to Officers, Employees, and		••••	20,335 16 4				
	others; for accident pay and payments under the Workmen's Compensation Act; for loss or injury to stock or materials; for refund of Deposits; for settle-				292,251 3 8			
238	ment of Claims; payment as "Acts of Grace"; fee for special services, and Contingencies generally			5,795 10 0				
239	Equipment, travelling, transfer, removal, and other allowances and pay for Temporary Services			47,291 3 5				
	Rents, Cleaning, Caretaking, Insurance, and Shipping Charges, Letter-boxes, Postage, Telegrams, Fares, Freights, Stamps, and Departmental Contingencies generally, including minor services for other Depart-							
240	ments Royal Commission—Stoneware pipes			13,578 15 5 426 3 3				
241	Local Government Expenditure on Main Roads Endowment of Shires	••••	3,087 6 1	112,759 0 0 142,506 1 2	259,998 9 7			
242	Do. Municipalities Newcastle Workshops	2,687 12 0	6,904 14 1	1,646 2 4	) 9,592 6 1			
243 244 245	Government Dockyard, Biloela METBOPOLITAN BOARD OF WATER SUPPLY AND SEWERAGE HUNTER DISTRICT WATER SUPPLY AND SEWERAGE BOARD	49.936 19 0	1,230 12 5 189,970 0 0 19,077 4 5	••••••	1,230 12 5 239,906 19 0 29,611 5 7			
	TOTAL, MINISTER FOR PUBLIC WORKS	178,221 6 5	220,269 17 0	549,162 7 2	947,653 10 7			
1	Carried forward£	2 468 101 19 0	7 595 378 19 11	1 916 055 1 9	11,219,535 14 1			

.

No. of Appro-	ESTABLISHMENTS.		OTHER		TOTAL	
priation.	HEAD OF SERVICE.	Salaries.	Contingencies.	SERVICES.	PAYMENTS.	
	SERVICES OF THE YEAR ENDED 30th JUNE, 1914—continued.	£s.d.	£s. d.	£ s. d.	£s.d.	
	Brought forward£	2,468,101 19 -0	7,535,378 13 11	1,216,055 1 2	11,219,535 14 1	
	No. X.—Public Enstruction.	line - water here water	4 porta			
246 217	PUBLIC INSTRUCTION	1,265,399 1 0 17,686 3 3	$\begin{array}{rrrrrrrrrrrrrrrrrrrrrrrrrrrrrrrrrrrr$	· ······	1,493,885 16 11 114,427 0 0	
249 250 251 252	INDUSTRIAL SCHOOLS : Industrial School for Girls, Parramatta Gosford Farm Home for Boys OBSERVATORY AUSTRALIAN MUSEUM	2,115 5 11	$\begin{array}{rrrrrrrrrrrrrrrrrrrrrrrrrrrrrrrrrrrr$	1	$\left. \begin{array}{c} & & & \\ $	
253 254	NATIONAL ART GALLERY PUBLIC LIBRARY OF NEW SOUTH WALES GRANTS IN AID OF PUBLIC INSTITUTIONS :	1.779 16 8	$\begin{array}{cccccccccccccccccccccccccccccccccccc$		4,825 17 9 9,294 7 7	
255 256 257	Sydney University — For Additions, Repairs, and Furniture Scientific Apparatus To provide for the establishment of Evening Lectures (including University Extension Lectures and			1,503 19 6 2,500 0 0		
258 259	Lectures in Law) To provide for establishment of Chair of Agriculture To provide for establishment of Chair of Veterinary			<b>2,5</b> 00 0 0 <b>1,5</b> 00 0 0		
260 261 262 263	Science Extension of Existing Departments Chair of Botany Chair of Economics and Commerce Library	······		$\begin{array}{cccccccccccccccccccccccccccccccccccc$	1 2	
264 265 266 267 268	Scientific Research Scholarships Astronomy Retiring Allowances Organic and Applied Chemistry Apparatus for Department of Engineering	***********		$\begin{array}{cccccccccccccccccccccccccccccccccccc$	35,155 0 11	
269 270 271 272	To provide for Tutorial Classes Linnean Society Australian Historical Society Royal Society—Amount in proportion of £1 to every £1 raised by private contributions	······		$ \begin{array}{cccccccccccccccccccccccccccccccccccc$		
273 275	Special Grant in aid of Kindergarten Classes In aid of Educational Institutions, for maintenance purposes	***************		1,200 0 0 8,929 <b>3</b> 7		
276	In aid of the "Women's Branch of the Royal Society for the Prevention of Cruelty to Animals," to assist it in its work in connection with Public Schools			50 0 0		
277 278 279	Royal Art Society of New South Wales—Special Grant For encouragement of Art and Music Schools of Arts- Building subsidies	······		$500  0  0 \\ 1,938  16  5 \\ 483  1  5 $		
230 281	MISCELLANEOUS SERVICES : For Survey of Sites for Schools and Schools of Arts, &c Postal and Telegraphic Services for the Departments and Services under the control of the Minister of Public Instruction and the Public Schools' Amateur Athletic			282 11 5	} } 7,331 8 5	
282 284	Association and Teachers' Associations Bursary Endowment Board—Fees to Members Bonus to Chief Messenger, Ministerial Office	·····	·····	$\begin{array}{rrrrrrrrrrrrrrrrrrrrrrrrrrrrrrrrrrrr$	j	
	TOTAL, PUBLIC INSTRUCTION£	1,305,478 5 3	338,297 14 9	42,486 9 4	1,686.262 9 4	
	No. XX.—Labour and Xudustry.			A Correction		
285	DEPARTMENT OF LABOUR AND INDUSTRY	5,298 17 10	21,961 4 3		27,260 2 1	
286 287 288	CHIEF INSPECTOR OF FACTORIES AND INVESTIGATION OFFICER OFFICE OF THE EXAMINER UNDER THE GAS ACT, 1912. STATE LABOUE BRANCH	$\begin{array}{rrrrrrrrrrrrrrrrrrrrrrrrrrrrrrrrrrrr$	$\begin{array}{rrrrrrrrrrrrrrrrrrrrrrrrrrrrrrrrrrrr$		$\begin{array}{cccccccccccccccccccccccccccccccccccc$	
	Total, Labour and Industry £		33,434 12 5		51,627 8. 2	
1. AL	Carried forward	3,791,773 0 0	7,907,111 1 1	1,258,541 10 6	12,957,425 11 7	

No. of	TIPAD OF CODVICE	Establi	SHMENTS.	OTHER	TOTAL	
Appro- priation.	HEAD OF SERVICE.	Salaries.	Contingencies.	SERVICES.	PAYMENTS.	
	SERVICES OF THE YEAR ENDED 30th JUNE, 1914—continued.	£ s. d.	£ s. d.	£ s. d.	£ s. d.	
	Brought forward£	3,791,773 0 0	7,907,111 1 1	1,258,541 10 6	12,957,425 11 7	
	No. XXX.—Secretary for Mines.					
289 290	DEPARTMENT OF MINES GEOLOGICAL SURVEY LABORATORY		13,769 15 0	122 1 9	53,516 3 11	
291	MINERS' ACCIDENT RELIEF BOARD	1,092 11 0	99 17 0		$\begin{array}{cccccccccccccccccccccccccccccccccccc$	
292	Administration of the Act for the Regulation of Coal Mines and Collierics			567 5 3		
29 <b>3</b> 29 <b>4</b>	Ambulance Classes To promote Prospecting for Gold and other Minerals,	*****		61 1 9		
	and to encourage the opening of New Fields. The amounts advanced in aid to be refunded to the Consolidated Revenue Fund if, in the opinion of the Prospecting Board, Minerals are won in payable quantities, or the Mine otherwise prove profitable to the Prospectors			10,083 9 0		
295	For the purpose of acquiring, erecting, working, main- taining, and of assisting in the erection of Crushing Batteries on Gold and Mineral Fields, and matters incidental thereto. Where assistance is granted the amount in each case to be advanced on the recom- mendation of the Prospecting Board, and to be repaid to the Consolidated Revenue Fund in accordance				► 12,501 12 5	
	with the terms of any agreement made between the applicant for advance and the Secretary for Mines			1,520 2 2		
296	Towards establishing, equipping, and maintaining Rescue Stations in Colliery Districts			3 3 0	TI	
297	Bonus to Mr. O. U. Nickless for extra du'ies while acting as Warden's Clerk at Ardlethan			25 0 0		
298	For the purpose of meeting expenses in connection with the Committee appointed to report on the best means of dealing with Coal Dust in the Collieries of this					
	State	40.000.10.11		241 11 3		
	TOTAL, SECRETARY FOR MINES£	40,838 19 11	13,869 12 0		67,332 6 1	
	Ao. XXXX.—Department of Agriculture.					
299 300	Agriculture	38,676 11 10 14,988 8 5	55,288 11 5 25,000 7 7		93,965 3 3	
301 302	STOCK, BRANDS, AND PASTURES PROTECTION	13,968 10 10 3,505 2 10	26,748 10 3		39,988 16 0 40,717 1 1	
303 304	NURSERY GARDEN, CAMPBELLTOWN GARDEN PALACE GROUND AND INNER DOMAIN	200 0 0	1,314 4 3	••••	$\begin{array}{cccccccccccccccccccccccccccccccccccc$	
305 306	GOVERNMENT DOMAIN (OUTER)	$ \begin{array}{cccccccccccccccccccccccccccccccccccc$	8,137 7 8	•••••••••••••	3,897 9 9 3,630 13 11	
307	STATE GOVERNOR'S RESIDENCES ("Cranbrook" and "Hill	222 15 0	6,832 6 6		7,055 1 6	
308 309	View") Commercial Agents Water Conservation and Irrigation Commission :	$\begin{array}{cccccccccccccccccccccccccccccccccccc$	$     \begin{array}{rrrrrrrrrrrrrrrrrrrrrrrrrrrrrrrrr$		$\begin{array}{cccccccccccccccccccccccccccccccccccc$	
	Establishment Murrumbidgee Irrigation Scheme MISCELLANEOUS SERVICES :	9,565 7 7 4,258 18 3	$\begin{array}{cccccccccccccccccccccccccccccccccccc$		61,834 2 3	
310	Water Conservation and Irrigation Commission- Hay Irrigation Area-Renewals to Plant - Check				State !!	
311	Outlets, &c.—Gas Producer and Installation (in- cluding expenditure to 30th June, 1913, £950) Hay Irrigation Area—To provide Charcoal Retorts,			J,129 16 1	]	
313	Manager's Residence, &c			$\begin{array}{ccc}2&0&11\\384&13&6\end{array}$		
$\frac{314}{316}$	Do do Advances to Settlers Do do Earthwork to Canals—Con-			1,000 0 0		
	creting channels, &c. Char- coal shed and repairing				3,261 7 6	
318	tools, Dethridge meters, &c Bonus to Mr. W. F. Burrow, Assistant Engineer, Depart-			622 17 0	0,201 7 0	
319	ment of Public Works, for services in preparing and compiling General Instructions for Irrigation Areas Moiety of Allowance to Mr. W. J. Allen, Fruit Expert	····••	*********	<b>25 0</b> 0		
	and Irrigationist, for services while on a visit to Europe and America	***		100 0 0		
	Carried forward£			3,264 7 6	272,914 13 9	
	Carried forward£					
	793— E		Alter and an and the		othered there are and	

28

No. of		ESTABLISHMENTS.		OTHER		
iation.	HEAD OF SERVICE.	Salaries.	es. Contingencies. SERVICE			
	SERVICES OF THE YEAR ENDED 30th JUNE, 1914—continued.	£ s. d.	£ s. d.	£ s. d.	£ s.	
0.181	Brought forward£	3,832,611 19 11	7,920,980 13 1	1,271,165 4 8	13.024.757 17	
	No. XEEE.—Department of Agriculture—					
	Brought forward£	88,227 18 11	181,422 7 4	3,264 7 6	272,914 13	
	MISCELLANEOUS SERVICES-continued.					
320	Agriculture, &c.— To meet cost of subsidising Agricultural, Horticultural and Pastoral Societies receiving annual subscriptions (from not less than 50 members) amounting to not less than £50, the subsidy not to exceed 10s. on every £1 awarded in prizes for Agriculture or other			17,484 6 9		
321	approved objects			376 4 10	{ 17,860 11	
322	Branches, also Herd Testing Association Salary of Officer of Public Works Department temporarily				107 10	
323	employed Allowance to Officer for extra services as Secretary to the		***********	35 0 0	187 16	
324	Honourable the Minister for Agriculture			39 0 0		
	absence of Mr. S. T. D. Symons, M.R.C.V.S., on extended leave			50 0 0 344 5 1	1312	
325 326	Examination of Stallions for soundness To reimburse certain Pastures Protection Boards part		********	850 10 9		
327	salaries of Inspectors for State Services To meet travelling expenses of Pastures Protection Inspectors when employed on special work for the			160 12 1		
329	Department of Agriculture To meet Incidental Expenses in connection with Experi-			440 17 3		
330	mental Investigations in Animal Diseases, &c Control, Marking, Fencing, and improving Water, Travel- ling Stock and Camping Reserves, removal of obstruc-			15 17 6		
331	tions, and suppression of trespass To meet cost of experiments with Prickly Pear			64 18 3		
332	Honorarium to the Rev. W. W. Watts as Custodian of the Mosses in Herbarium, Botanic Gardens			50 0 0		
333	Honorarium to Mr. A. H. S. Lucas for services in Herbarium, Botanic Gardens			25 0 0	2,685 16	
335	To provide a Scholarship in memory of the late Mr. W Farrer			50 0 0	1 Participation	
336	Farrer To provide for "Farrer" Scholarship, Hawkesbury Agri cultural College			10 12 2		
337 338	To provide Grants for the Extermination of Flying Foxe Toward erection of a new Pavilion on the Newcestle Show Ground for Public School exhibits on a f	a		7 16 3		
339	for $\pounds$ basis To meet claims of Pastures Protection Inspectors trans			200 0 0		
840	ferred from one district to another Gratuity to the widow of the late John Campbell, Tem porary Assistant Inspector of Stock, Tweed Heads	,		29 11 6		
341	being value of accrued ordinary leave at time of hi decease Gratuity to Mr. A. G. White, clerk, for special service during the absence of the Librarian and Statistica			21 4 3		
342	Clerk		******	10 0 0		
	Blunno, Viticulturist (£319 11s. 6d.) To pay officers of the Department of Agriculture on ex			319 11 8		
343	tended leave prior to retirement (£756 15s. 6d.) Fee to Mr. A. Dunnicliff, junior, for preparation of	. 756 15 6			756 18	
344	bulletin on results of egg-laying competitions at th Hawkesbury Agricultural College	e		25 0 0	, ]	
345	Services of C. D. Sampson, American Fruit Packing Expert, in connection with Fruit Packing Demon strations (£15 0s. 6d.)	-		15 0 (	3 152 10	
346	Moiety of allowance to Mr. W. J. Allen, Fruit Expert and Irrigationist, for carrying out certain work for th Department while visiting America and Europe Robata to Messre Thompson & Co. Moree of freigh	e		100 0 0	17	
347	Rebate to Messrs. Thompson & Co. Moree, of freigh on timber seized and confiscated to the Crown (£12 10s.)	n		12 10 (		
	TOTAL, DEPARTMENT OF AGRICULTURE		-	_		
Tate	Carried forward			_		
	Carried forward	0,021,78410 4	0,102,200 0 1	1,200,120 10 1		

29

DETAIL STATEMENT OF EXPENDITURE, CONSOLIDATED REVENUE FUND-continued.

No. of	HEAD OF SERVICE	Establi	SHMENTS.	OTHER	TOTAL
Appro- priation,	HEAD OF SERVICE.	Salaries.	Contingencies.	SERVICES.	PAYMENTS.
	SERVICES OF THE YEAR ENDED 30th JUNE, 1914—continued.	£ s. d.	£ s. d.	£ s. d.	£ s. d.
	Brought forward£	3,921,784 10 4	8,102,403 0 5	1,295,128 10 9	13,319,316 1 6
	Special Appropriations. INTEREST ON DEBENTURES AND FUNDED STOCK, VARIOUS ACTS INTEREST ON TREASURY BILLS, ACTS No. 43 OF 1910 AND No. 57 of 1912		······	<b>3,756,040 0 0</b> 124,971 5 10	3,881,011 5 10
	REDUCTION OF PUBLIC DEBT : Repayment to State Debt Commissioners under Act 59 Vic. No. 6, Bogan Scrub Clearing, &c		*	5,631 10 10	5,631 10 10
	CORPOBATIONS :	3,300 0 0 *6,000 0 0	*** **********		
	<ul> <li>43 Vic. No. 32, and 51 Vic. No. 28</li> <li>Sydney Corporation Act, Moiety of Salaries of Inspector of Nuisances and Sanitary Inspectors, Act No. 35</li> </ul>			32 11 3	>11,539 4 11
	of 1902 President, Board of Fire Commissioners of New South Wales, Act No. 9 of 1909	1,644 3 8 562 10 0			
	PENSIONS :			116 11 0	] .
	Pensions			154,109 14 4	184,256 15 0
	Parkes Family Grant, Act 60 Vic. No. 3 Police Regulation (Superannuation), Act No. 28 of 1906 EXECUTIVE AND LEGISLATIVE : Ministers of the Crown Salaries, Act No. 2 of 1908			30 9 8 30,000 0 0	j
	Aide-de-Camp to the Governor, Act No. 2 of 1908 Expenses, Parliamentary Witnesses, Act No. 43 of 1901 Remuneration to Parliamentary Public Works Committee,	$\begin{array}{cccccccccccccccccccccccccccccccccccc$	*****	32 16 8	
	Act No, 45 of 1912			3,050 2 0 38,595 12 1	▶ 106,523 13 4
	Parliamentary Electorates and Elections Act, Act No. 41 of 1912 COLONIAL SECRETARY :			53,455 2 7	j
	Endowment, Municipalities, Act No. 56 of 1906 David Berry Hospital, Act No. 53 of 1906 TREASUREE AND SECRETARY FOR FINANCE AND TRADE :-	······		$\begin{array}{rrrrrrrrrrrrrrrrrrrrrrrrrrrrrrrrrrrr$	} 5,475 13 4
	Sydney Branch, Royal Mint, Act No. 41 of 1902 Inscribed Stock-Management and Expenses, Act No. 79 of 1902		******	15,000 0 0 21,171 2 10	<b>36,171 2 10</b>
	ATTORNEY-GENERAL AND JUSTICE : Public Service Board, Act No. 31 of 1902 District Court Judges, Salaries, Act No. 23 of 1912 LANDS :	3,000 0 0 13,500 0 0		·····	} 16,500 0 0
	Land Appeal Court, President and Members, Act No. 55 Vic. No. 26 Western Land Board, New South Wales, Act No. 70 of	4,000 0 0		•••••	8,229 10 10
	1901 Pastures Protection Act, No. 35 of 1912 PUBLIC INSTRUCTION : Endowment, Sydney University, Acts No. 22 of 1900,	3,500 0 0	······	729 10 10	)
	No. 92 of 1902, and No. 52 of 1912 Endowment, Australian Museum, Act No. 61 of 1902 Endowment, Sydney Grammar School, Private Act, 2nd			24,166 13 4 1,000 0 0	
	December, 1854 Endowment, Affiliated Colleges, Act No. 22 of 1900 Endowment, Women's College, Act No. 71 of 1902 Endowment, Public Library, Act No. 54 of 1899 Endowment, National Art Gallery, Act No. 54 of 1899	······	······	$\begin{array}{cccccccccccccccccccccccccccccccccccc$	<b>32,666 13 4</b>
	MINES : Endowment, Miners' Accident Relief Act, Acts No. 42 of 1900, and No. 71 of 1901			15,107 19 11	15,107 19 11
	AGRICULTURE :	1,250 0 0			1,250 0 0
	Total, Special Appropriations $\dots \pounds$	48,146 13 8		4,256,216 16 6	4,304,363 10 2
	TOTAL PAYMENTS CHARGEABLE TO REVENUE, 1913-1914 £ 3,969,931 4 0 8,102,403 0 5 5,551,345 7 3				
	In Adjustment of Votc, Advance to Treasurer, 1912-13 Public Works Fund—Two-thirds of the Net Proceeds of the Sale of Crown Lands (to 25th June, 1914 —exclusive of Interest—less 20 per cent., under Act No. 9 of 1906				
	Contribution to General Sinking Fund, Act No. 19, 1904				336,540 19 2 350,000 0 0
The Tre	The Treasury, New South Wales, Sydney, 11th August 1014 A. D. D. D. D. D. Tramways, £1,500. W. A. HOLMAN,				
Sydney, 11th August, 1914. A. P. PEARSON, Comptroller of Accounts					

#### Detail Statement of Other Payments.

D.

ABSTRACT of OTHER PAYMENTS or ADVANCES from the Consolidated REVENUE FUND during the Financial Year ended 30th June, 1914, recoverable, included in Account Current, pages 3 and 5.

No. of Appro- priation.	HEAD OF EXPENDITURE.	Amount.	Total.
164	Advance to Treasurer, 1913–1914— Net Total payments Less to be voted	£ s. d. 95,846 9 0 78,170 14 0	£ s. d.
	Total to be recovered $\dots$ $\mathcal{L}$		17,675 15 0
248	State Children Relief Act, No. 61 of 1901, 1913–1914 Do do do (Recoup to Con- solidated Revenue Account 1912–1913)	a suggest a transmission of	9,122 2 7 8,552 8 8
	TOTAL OTHER PAYMENTS	£	35,350 6

The Treasury, New South Wales, Sydney, 11th August, 1914.

A. P. PEARSON, Comptroller of Accounts. W. A. HOLMAN, Treasurer.

STATEMENT OF PAYMENTS made during the Year ended 30th June, 1914, from the Vote "Advance to Treasurer, 1913–14," Consolidated Revenue Fund, on Account of Services of the Year 1913–14. (See pages 3 and 5.)

1913–14. (See pages 3 and 5.)		
	То ве	Voted.
HEAD OF SERVICE.	Amount.	TOTAL.
		1
No. I.—SCHEDULES.	and and	
SUPPLEMENT TO SCHEDULES.	£ s. d.	£ s. d.
MILITARY PENSIONS		
Pension of Mrs. E. Hammond, widow of Lieut. T. Hammond, for June, 1913		16 13 4
Total, Supplement to Schedules		16 13 4
No. IIEXECUTIVE AND LEGISLATIVE.		
LEGISLATIVE COUNCIL. Contingencies—Allowance to widow of the late J. M. Macdonald, Third Clerk, of a sun	e 1	
equivalent to value of extended leave o absence due at time of death	f	175 0 0
LEGISLATIVE ASSEMBLY. Contingencies—Gratuity to Mr. Job Sheldon for services whilst acting as Sergeant-at-Arms	r	44 1 9
PARLIAMENTARY REPORTING STAFF. Salaries—Mr. A. M. Kay, of Hansard Staff amount deducted from salary for May, 1913 whilst absent on libel case in Western Aus	5,	
tralia		28 18 8
Total, Executive and Legislative	£	248 0 5
No. III.—PREMIER. PREMIER. Salaries—Confidential Clerk, at £190 per annum	).	
from 1st July, 1913, to 12th January, 1914 Secretary, difference between £550 an £750 per annum, 1st March to 30th Apri	- j ā 1,	
1914, and salary at £750 per annum, from 1st May to 30th June, 1914; Chief Me senger, £200 per annum, 14th April to 30t	m s- .hr	300 1 2
Contingencies— Allowance to E. B. Harkness, Chief Cler		
Bonus to S. Redshaw, for services	$\begin{array}{c ccccccccccccccccccccccccccccccccccc$	
Bonus to S. J. Stevenson, Messenge Premier's Office, for overtime services	10 0 0	
Cost of cables, gas, electric light, travellin expenses, &c., &c	689 3 11	_ 849 3 11
Carried forward	£	1,149 5 1
Carried forward	£	264 13 9

STATEMENT OF PAYMENTS from the Vote "Advance to Treasurer," 1913-14, on Account of Services of the Year 1913-14—continued.

in the second	To be Voted.	
HEAD OF SERVICE.	AMOUNT.	Total
Brought forward £	£ s. d.	£ s. d. 264 13 9
No. III.—PREMIER—continued.		
Brought forward £	••••••	1,149 5 1
AGENT-GENERAL. Salaries— Shortage in Salaries Vote		944 12 5
Contingencies		222 12 1
New South Wales Government representation i America	$\begin{array}{c} & & & & & & \\ & & & & & & \\ & & & & & $	483 7 8
Turning congress of restrict	£ 1,784 8 10	3,012 7 3
Carried for ward	£	264 13 9

STATEMENT OF PAYMENTS from the Vote "Advance to Treasurer," 1913–14, on Account of Services of the Year 1913–14—continued.

on Account of Services of the Year 1	Тове	
HEAD OF SERVICE.	Amount.	TOTAL.
Brought forward £	£ s. d.	£ s. d. 264 13 9
No. III.—PREMIER—continued.		
Brought forward £	1,784 8 10	3,012 7 3
MISCELLANEOUS SERVICES—continued. Percy Hunter, passage money, London to Sydney Purchase of motor cars Interstate migration by rail, expenses of check Welcome to Australian fleet, expenses of New South Wales' share of expenses of prosecu- tion for fraudulent practices in connection with assisted passages to emigrants from	$\begin{array}{cccccccccccccccccccccccccccccccccccc$	
Great Britain Government House, Rose Bay—purchase of piano Memorial to Sir Thomas Mitchell, Australian		
explorer, grant towards		4,900 1 1
Total, Premier		7,912 8 4
No. IVCOLONIAL SECRETARY.		
COLONIAL SECRETARY. Salaries—Messenger at £160 per annum, 1st to 31st July, 1913. Government Press Com-	-	
missioner, at £600 per annum, from 18th March to 30th June, 1914 Contingencies—Bonus to H. G. Short, Clerk, Colonial Secretary's Department, for report-	,	183 6 7
ing enquiry on Electoral Matters at Dubbo Bonus to T. W. Hanmer, Assisting Superin- tendent, Rookwood Asylum, for additional duties		
AUDITOR-GENERAL.		103 0 0
Salaries—Deputy Auditor-General at £1,000 per annum, from 1st May, 1914; Senior Inspector of Public Accounts and Supervisor of Accounts of Industrial Undertakings difference between £600 and £700 per annum from 1st January, 1914		216 6 8
Aborigines Protection Board. Contingencies		$352 \ 16 \ 0$
POLICE. Constabulary—Senior Constables at 10s. 4d. per diem, from 1st April to 30th September 1913	2	94 11 0
LUNACY. Salaries—Acting Medical Superintendent, Rydal- mere; difference between £500 and £600 per annum, from 12th January, 1914 Acting Senior Assistant Medical Officer, Rydalmere; half difference between £350 and £450 per annum, from 12th January 1914		70 11 3
Carried forward		$\frac{10011}{1,02011}$
0.110.11		
Carried forward 4	······	0,117 - 1

.

STATEMENT OF PAYMENTS from the Vote "Advance to Treasurer," 1913-14, on Account of Services of the Year 1913-14—continued.

The second second second second second	То ве	Voted.
HEAD OF SERVICE.	Amount.	Total.
Brought forward £	£ s. d.	£ s. d. 8,177 2 1
No. IV COLONIAL SECRETARY continued.		
Brought forward £		1,020 11 6
DEPARTMENT OF PUBLIC HEALTH. Contingencies		4,489 14 5
BUREAU OF STATISTICS AND REGISTRY OF FRIENDLY Societies and Trades Unions. Tally Clerk, at £200 per annum, from 1st January to 6th March, 1914, and from 12th March to 30th June, 1914		97 6 3
HOSPITALS AND OTHER CHARITABLE SERVICES. Subsidies—Hospitals, and Other Benevolent Institutions— Aid, on condition that an equal amount be raised by private annual contributions, and also that the Government, through Police Magistrates or other approved officers, have the right of recommending the admission of Patients		28,471 12 0
MISCELLANEOUS SERVICES— Lunacy—Accommodation for extra staff atRabbit Island Woolloomooloo Ambulance Depôt—Stable Ac- commodation, &c Amount required to provide for subventions to Friendly Societies (Act No. 6 of 1908) Lord Howe Island—Salary of Cierk Granville Electorate—Expenses of re-taking	$\begin{array}{cccccccccccccccccccccccccccccccccccc$	
Local Option Vote Zoological Gardens, Taronga Park—To meet current expenses Dental Board—Taxed costs in action against Thos. Lockett D. G. Stead, Fisheries Department—Towards Expenses of Visit to Europe and America Coast Hospital—Temporary Accommodation for Small-pox Patients Tuberculosis Advisory Board—Expenses Thos. McCulloch—Compensation for loss of	$\begin{array}{cccccccc} 1,000 & 0 & 0 \\ 85 & 5 & 10 \\ 25 & 0 & 0 \\ 500 & 0 & 0 \\ 30 & 0 & 0 \end{array}$	
wages, through being quarantined as a Small- pox contact at Cootamundra	7 0 0	4,427 7 3
TOTAL, COLONIAL SECRETARY		38,506 11 5
No. V.—TREASURER AND SECRETARY FOR FINANCE AND TRADE.		
STAMP DUTIES.Salaries—Junior Clerk, at £50 per annum, from March1914Contingencies—Wages of Temporary Stampers, TemporaryClerk, and overtime to Officers		$15 11 10 \\504 17 2$
Carried forward 4		520 9 0
Carried forward 4		46,683 13 6

STATEMENT OF PAYMENTS from the Vote "Advance to Treasurer," 1913-14, on Account of Services of the Year 1913-14—continued.

on Account of Services of the Year 1913-14—continued.						
The second second second second second	То ве	VOTED.				
HEAD OF SERVICE.	Amount.	TOTAL.				
	£ s. d.	£ s. d.				
Brought forward £	Control of the second	46,683 13 6				
No. V.—TREASURER AND SECRETARY FOR FINANCE AND TRADE—continued.						
Brought forward £		520 9 0				
Government Printer. Contingencies—						
Extra remuneration to A. A. Rosebray, for acting as Clerk in Charge of Records and Correspondence						
G. F. Trenbath, temporary compositor, gratuity on retirement		95 0 0				
Explosives Department. Salaries-		55 0 0				
R. A. Crockett, Clerk, half difference between his salary and that of First Clerk, from 10th March to 31st December, 1913		24 5 6				
Contingencies— Allowance to C. J. McCarthy, Clerk, for extra		in the second				
duties Hire of tug boats, wages, repairs, &c Compassionate allowance to Mrs. E. A. Delany	$\begin{array}{cccccccccccccccccccccccccccccccccccc$	150 14 1				
NAVIGATION DEPARTMENT. Salaries-		156 14 1				
<ul> <li>Acting Principal Light Keeper at Smoky Cape, difference between £192 and £220 per annum, from 20th to 30th June, 1912; dif- ference between £200 and £220 per annum, from 1st July, 1912, to 19th June, 1913; difference between £200 and £230 per annum, from 20th June, 1913, to 31st December, 1913; difference between £200 and £230 per annum, from 1st to 15th January, 1914. Pilot, Newcastle—dif- ference between £375 and £450 per annum, from 1st December, 1913, to 31st January, 1914. Acting Pilot at Newcastle at £475 per annum, from 1st to 21st February, 1914. Shipping Inspector at Newcastle, at £475 per annum, from 22nd February, 1914. Sea Pilot, Port Jackson, at £450 per annum, from 1st March, 1914. Sea Pilot, Port Jackson, at £450 per annum, from 1st April, 1914. 2 Extra Pilots at £375 per annum, from 1st June, 1914</li> <li>Contingencies—</li> </ul>		413 18 7				
Medical expenses in connection with illness of the late Miss Gow           Captain Jno. Storey, Shipwright Surveyor—       Surveys and travelling expenses, 1903 to 1913          Installation of electric light and other alterations on launches "Premier" and " Nea"	$60 \ 0 \ 0$ $402 \ 4 \ 0$					
tions on laurenes " i remier and " ivea		539 3 0				
Carried forward £		1,749 10 2				
Carried forward £	**********	46,683 13 6				

.

STATEMENT OF PAYMENTS from the Vote "Advance to Treasurer," 1913-14, on Account of Services of the Year 1913-14—continued.

	TO BE VOTED.							
HEAD OF SERVICE.	Amount.	TOTAL.						
Brought forward £	£ s. d.	£ s. d. 46,683 13 6						
No. V.—TREASURER AND SECRETARY FOR FINANCE AND TRADE—continued.								
Brought forward £		1,749 10 2						
RESUMED PROPERTIES. Salaries— W. M. White, clerk, half difference between his salary and that of Cashier £20 per annum, from 7th April to 8th December, 1913		13 6 8						
Contingencies— Allowances to Tenants vacating premises in York-street North Allowances to Tenants vacating premises,	95 0 0							
Playfair-street Compensation to G. P. Dwyer for damage through flooding of premises	22 0 0	and the map of						
Compensation to G. Atkins for damages caused through break of sewer pipe Compensation to A. E. Gilroy for damages by	500							
flood waters at Tempe Sydney Harbour Trust.	10 0 0	152 0 0						
Silaries— Commissioner and Engineer-in-Chief—differ- ence between £1,000 and £1,200 per annum, from 1st July, 1913		200 0 0						
Contingencies— Compassionate allowance to Mrs. A. E. Forsyth		128 2 6						
Contingencies— Bonuses to Temporary Typist and Clerk for extra work during absence of Officer-in- Charge of Bonds and Contracts MISCELLANEOUS SERVICES—	ىتىتىتىت	$48 \ 16 \ 8$						
Dacey Garden Suburb—Levelling and Road- making	599 16 11	· ·						
annual cost of maintaining the Sewerage Works, in lieu of payment of Sewerage Rates on Government Institutions within the Municipal Area of Parramatta Military Contingents to South Africa—claims	174 4 0							
of Returned Soldiers Awards to Master, Officers, and Crew of the "Lord Cromer," for rescue of Crew of the Schooner "Tramp"	$\begin{array}{rrrrrrrrrrrrrrrrrrrrrrrrrrrrrrrrrrrr$							
A. W. Wood—refund of fee for Auctioneers' License	2 0 0							
Australian Fleet	40 0 0							
lants' costs Privy Council appeal Estate of the late James Stedman—costs of	$\begin{array}{rrrrrrrrrrrrrrrrrrrrrrrrrrrrrrrrrrrr$							
Expenses of running Ferry Service during the Strike	16 15 5							
Carried forward $\dots$ $\pounds$	1,323 8 9	2,291 16 0						
Carried forward £		46,683 13 6						

STATEMENT OF PAYMENTS from the Vote "Advance to Treasurer," 1913-14, on account of Services of the Year 1913-14—continued.

	)13-14—continue						
	TO BE VOTED.						
HEAD OF SERVICE.	A MOUNT.	Total.					
Brought forward £	£ s. d.	£ s. d. 46,683 13 6					
No. V.—TREASURER AND SECRETARY FOR FINANCE AND TRADE—continued.							
Brought forward £	1,323 8 9	2,291 16 0					
<ul> <li>MISCELLANEOUS SERVICES — continued.</li> <li>Thomas Curley — refund of fee for unexpired period of license of Railway Refreshment Rooms at Werris Creek</li> <li>Mrs. Norah Flood, widow of Police Pensioner amount overpaid</li> <li>Mrs. Norah Flood, S.S. "Friendship" Removal of wreck of S.S. "Ellerslie"</li> <li>Refunds of fees paid for Pilots' Licenses Refunds of fees paid for Pilots' Licenses</li> <li>Fees and Taxed Costs in case, Estate of Elizabeth Macarthur Onslow, deceased, e. Commissioner of Stamp Duties</li> <li>Wages due Miners and others—Ebbw Main and Young Wallsend Coal Mines</li> <li>Allowances to widows and dependents of Officers of the Treasury of a sum equivalent to the value of extended leave of absence due at time of death</li> <li>Total, TREASURER AND SECRETARY FOR FINANCE AND TRADE £</li> </ul>		4,125 11 2 6,417 7 2					
No. VI.—RAILWAYS. SALARIES. Chief Commissioner for Railways and Tramways —half difference between salary as Assistant Commissioner (£1,500) and that of Chief Commissioner (£3,000), from 18th January to 3rd April, 1914 Assistant Commissioner—half difference between salary as Engineer-in-Chief for Existing Lines at £1,250 and that of Acting Assistant Commissioner (£1,500), from 18th January, to 3rd April, 1914	156 <b>3 3</b> 26 0 6	182 3 9					
Total, Railways £		182 3 9					
No. VII.—ATTORNEY-GENERAL AND JUSTICE.							
PROTHONOTARY AND REGISTRAR IN DIVORCE. Contingencies—Allowance to Mr. H. W. Tarrant while engaged in sorting Historical Records		25 0 0					
PUBLIC SERVICE BOARD. Salaries—Clerical Relieving Staff	·····	478 7 1					
Carried forward £		503 7 1					
Carried forward £	•••••	53,283 4 5					

.

STATEMENT OF PAYMENTS from the Vote "Advance to Treasurer," 1913-14, on Account of Services of the Year 1913-14—continued.

on Account of Services of the Year 19	То ве Т			
HEAD OF SERVICE.	AMOUNT.	Total.		
	£ s. d.	£ s. d.		
- Brought forward £		53,283 4 5		
No. VII.—ATTORNEY-GENERAL AND JUSTICE—continued.				
Brought forward £	•••••	503 7 1		
<ul> <li>MISCELLANEOUS SERVICES.</li> <li>Refunds of fees, fines, and forfeitures remitted</li> <li>Mr. T. R. Bavin—Fees for drafting Bills</li> <li>Felix Bernard, deceased—Distribution of his estate</li> <li>Bexley Municipal Council—Towards settlement of claim by Mrs. Mary Griggs re prosecution for selling milk below standard</li> <li>A. F. Davis, Sub-Inspector of Police, Redferm—Surety paid by Jno. Allan in case of Russell Cheshire, to be applied in part satisfaction of order made for maintenance of his wife</li> <li>W. J. Ellis—Towards out-of-pocket expenses in case Police v. Clifford Ellis</li> <li>Harry Simpson—Portion of £80 recovered from J. H. Marsh, surety in case of Robt. Herriott, committed for trial, but absconded</li> <li>TOTAL, ATTORNEY-GENERAL AND JUSTICE</li> </ul>	$ \begin{array}{cccccccccccccccccccccccccccccccccccc$	<u>373 5 2</u> 876 12 3		
No. VIIISECRETARY FOR LANDS. DEPARTMENT OF LANDS.				
Salaries— Shortage on Salaries Vote Contingencies— Bonus to Joseph Green, Clerk, for acting as	s	1,731 17 6		
Clerk-in-Charge, Occupation Branch Allowance to A. A. Langley, late temporary machine-assistant Lithographic Branch, in respect of an accident by which he lost an arm		75 0 0		
MISCELLANEOUS SERVICES. Fees for Consolidation of the Crown Land Acts N. M. M'Phillamy—compensation for im provements on land withdrawn from Scrul Lease to establish a village at Minera	. 4,900 0 0 h- b 1			
Hill E. H. Farey—compensation for his interes in improvements on Mining Tenements	. 32 10 0 t . 34 12 6			
J. W. Eather—cost of removal of improve ments placed on a road through error in survey	a 5 5 0 d 64 13 2			
with book		5,037 0 8		
TOTAL, SECRETARY FOR LANDS	£	6,843 18 2		
Carried forward a	£	61,003 14 10		

STATEMENT OF PAYMENTS from the Vote "Advance to Treasurer," 1913-14, on Account of Services of the year 1913-14—continued.

on Account of Services of the year 191	То ве	
HEAD OF SERVICE.	Amount.	TOTAL.
Brought forward	£ s. d.	£ s. d. 61,003 14 10
No. IX.—MINISTER FOR PUBLIC WORKS.	a in mar	L ÌI - X
Metropolitan Board of Water Supply and Sewerage. Contingencies		9,874 9 6
HUNTER DISTRICT WATER SUPPLY AND SEWERAGE BOARD.		
Salaries—Increments to officers		75 0 0
MISCELLANEOUS SERVICES. Mrs. E. Gledhill, expenses of funeral of her late husband, E. Gledhill, Inspector, Works Department Wages of Workmen, North Coast Railway,	$37 \ 6 \ 0$	
Section 4-left unpaid by Contractor	50 9 0	87 15 0
TOTAL, MINISTER FOR PUBLIC WORKS	••••••	10,037 4 6
No. XPUBLIC INSTRUCTION.	and the second	
PUBLIC INSTRUCTION. Salaries—Half difference between salary of Deputy Chief Inspector, £700 per annum, and that of Chief Inspector, £800, from 26th March to 20th November, 1913		
Half difference between salary of Clerk in Charge, £525, and that of Chief Clerk, £600, from 12th November, 1912, to 11th May, 1913		51 10 0
Contingencies—Bonus to E. C. Wood for acting as Resident Master, Broken Hill Technical College, 7th February to 13th May, 1910, and for five weeks from 22nd August, 1912		20 0 0
MISCELLANEOUS SERVICES. Advance to L. T. Deer for Travelling Ex- penses to Europe and America, with Minister for Public Instruction Junction (Newcastle) Mechanics' Institute : Special Grant towards purchase of Site Allowances to Widow and Dependents of Officers of the Public Instruction Depart- ment of a sum equivalent to value of extended leave of absence due at time of death	$250 \ 0 \ 0$ $40 \ 0 \ 0$ $2450 \ 10 \ 10$	
Total, Public Instruction £		$\begin{array}{rrrrrrrrrrrrrrrrrrrrrrrrrrrrrrrrrrrr$
Total, Public Instruction £ Carried forward £		73,862 9 2
3 martine and a second second		

STATEMENT OF PAYMENTS from the Vote "Advance to Treasurer," 1913-14, on Account of Services of the Year 1913-14—continued.

on Account of Services of the Year		Voted.
HEAD OF SERVICE.	AMOUNT.	Total.
Brought forward £	£ s. d.	£ s. d. 73,862 9 2
No. XILABOUR AND INDUSTRY.	- inter surgits	
LABOUR AND INDUSTRY. Salaries—		
Record Clerk, difference between £200 and £225, from 1 Sept., 1913; Ministerial Mes- senger, £125 per annum, from 1st February, 1914, and Special Allowance of £15 per annum, from 1st February to 31st March, 1914. Clerk, Industrial Registrar's Office, half difference between £200 and that of Statistical Clerk, £250, from 5th August, 1913, to 30th April, 1914		98 1 3
CHIEF INSPECTOR OF FACTORIES AND INVESTIGATION OFFICER. Salaries— Inspector of Factories and Shops at Broken Hill, at £225 per annum, from 6th to 31st May, 1914 ; and half the salary, 1st to 30th June, 1914		$25 \ 1 \ 3$
Women's Employment Agency. Salaries— Manageress, at £175 per annum, from 29th April, 1914. Assistant Manageress, at £150 per annum, from 24th April, 1914. Office Cleaner, at 7s. 6d. per week, from 4th May, 1914 Contingencies		
· · · · · · · · · · · · · · · · · · ·	n e de la constante V	
MISCELLANEOUS SERVICES. Royal Commission of Inquiry on Industrial Arbitration Act, expenses Hon. E. H. Farrar, advance for expenses in making enquiries re Industrial Legislation	2,042 0 5	
and Administration	150 0 0 17 10 0	2,209 10 5
Total, Labour and Industry £		2,421 15 5
No. XIISECRETARY FOR MINES.		
MISCELLANEOUS SERVICES. Garland v. Williams—Claim re Gold Dredg ing Leases Royal Commission Mining Industry, &c., Broken Hill—Expenses	36 0 6 465 17 6	
The second s		501 18 0
TOTAL, SECRETARY FOR MINES £ Carried forward £		501 18 0     76,786 2 7

STATEMENT OF PAYMENTS from the Vote "Advance to Treasurer," 1913-14, on Account of Services of the Year 1913-14—continued.

	TO BE VOTED.		
HEAD OF SERVICE.	AMOUNT.	TOTAL.	
	£ s. d.	£ s. d.	
Brought forward £		76,786 2 7	
No.XIIIDEPARTMENT OF AGRICULTURE.			
		***	
WATER CONSERVATION AND IRRIGATION COMMISSION. Salaries-	114 214 214 114 214		
Recoup to Loan Vote—Salaries charged thereto in error		29 8 4	
Contingencies— Bonus to W. F. Burrow in connection with new system of Book-keeping at Leeton	50 0 0		
Shire Association Conference—expenses of visit of delegates to Yanco and Burrinjuck H. T. Wittwer—compensation for loss through	231 7 1		
delay in payment of compensation for land resumed for Murrumbidgee Irrigation	100 0 0	381 7 1	
MISCELLANEOUS SERVICES. Allowances to Widows and dependents of	1		
Officers of the Department of Agriculture of a sum equivalent to value of extended	195 0 0		
leave of absence due at time of death Bulk Handling of Wheat—report on	59 3 0		
Purchase of Live Stock for importation	128 2 0		
whilst carrying out a clearing contract at Condobolin Demonstration Farm	25 0 0	Constanting of the	
Imperial Bureau of Entomology—contribution by the State	111 0 0		
Interstate Conference on Artesian Water— Expenses H. W. Potts, Principal, Hawkesbury College—	100 0 0		
Towards expenses of visit to America and Europe	355 16 0	974 1 0	
TOTAL, DEPARTMENT OF AGRICULTURE £		1,384 11 5	
GRAND TOTAL £		78,170 14 0	
		Andrew and the statements	
[	ante der mer er ander song eineren		

The Treasury, New South Wales, A. P. PEARSON, W. A. HOLMAN, Sydney, 11th August, 1914.

Comptroller of Accounts.

Treasurer,

# Detail Statement of Receipts Returned.

ABSTRACT of REFUNDS of EXCESS RECEIPTS from the Consolidated REVENUE FUND during the Financial Year ended 30th June, 1914.

(See pages 6 to 13.)

1 merel a	-			(00	e pages	0 10 1	0.)							
HEAD OF RECEIPT.						Amou	int.		Tot	al.				
1 1 2 3 3									1 8 3 2					
	(	OVER	NME	NTAL.					£	s.	d.	£	s.	d.
Taxation-														
Stamp Duties Land Tax		•••	•••	• • •	***	•••		•••	$2,848 \\ 672$		$\frac{7}{6}$	1 /2 - Mary		
Income Tax								•••	103,471		1			
Licenses									532			105 501	TP	4
Land Revenue-										14		107,524	15	1
Alienation									7,561	18	2			
Annual Land	Dovon	110												
Interest			itionall	v purcl	lased				29	15	6			
Pastoral	Occupa	ition		R (P).			·,		12,888		3			
Western				•••		••••	•••		661		10 4			
Miscellar Mining C					•••	••••		•••	11,052 2,582		43			
												34,777	0	4
Receipts for Serv Pilotage, Har				s and ]	Fees				529	3	10	1.4		
Agricultural									159		7			
Fees					••••				560	5	1			
Miscellaneous	Servic	es Ren	dered	•••	•••	•••	• • •		551	14	8	1,800	19	11
General Miscellar								1				1,000	10	
Rents (exclus					•••	•••	•••	•••	$371 \\ 247$		$\frac{6}{2}$			
Fines and Fo Forestry					•••	•••		•••	142		4			
Country Tow	ns Wat	ter Sup	ply Int	erest					0	4	3			
Water Conser							•••			$   \frac{19}{0} $	$\frac{2}{2}$			
Public Servic Darling Hark					•••		•••		4 $43$		0			
Unclassified 1									6,279		3			
										111	-	7,145	6 1	10
													-	
		Т	otal Go	vernme	ental			£				151,247	17	-
												7.1		
to man and the												1.10.24		
BUSINE	SS UI	NDERI	FAKIN	IGS O	F THE	E STA	TE.							
Chief Commissio	ner for			Tramy		ff	1.547	12 8						
Railways Tramways						20		7 3				The second		
	-							-	61,578	19	11	2		
Sydney Harbour Metropolitan Boa							•••	•••	1,108	6	0			
Water Rates							£594							
Sewerage Rat					•••			3 3			14			
Hunter District	Watar	Supple	and Se	wereg	Board	-			886	18	6			
Water Rates		Suppry	and 56	····	, Doard		£25	8 10						
Sewerage Ra					•••		13	9 6			1			
									38	18	4			
10 Barrie			Total	Busine	ss Und	ertaki	ngs	£				- 63,613	3 2	ę
-														
		Total	Refun	ds of	Excess	Recei	ints	£				214,860	) 19	11
Contract of the second		Total	norun	us 01 1	AV0033	1000	.p.s.,,	d					10	

A. P. PEARSON, Comptroller of Accounts,

F.

### Statement G.

SECTION 32, SUBSECTION 3, OF AUDIT ACT, 1902.

STATEMENT of unpaid Accounts rendered during the year 1913-14, which, at the close of the year, were lying in the Treasury and the various Departments of the Service.

DEPARTMENT.		T			CLAIMS JUNE, 1914	ł.	
GOVERNMENTAL.		£	s.	d.	f.	g	d.
Premier		101		6	~	5.	ч.
Colonial Secretary		7,953	4	6			
Treasurer and Secretary for Finance and Trade		33,527		9			
Department of the Attorney-General and of Justice		763		0	1 7 10		
Minister for Public Works		0.101	0	0			-
Secretary for Lands		0 100	6	1			
Public Instruction		5,078	1	8			
Department of Labour and Industry		162	3	11			
Secretary for Mines		324	12	7			2.0
Department of Agriculture		357	15	11			2
London Payments subsequently brought to account in following ye	ar	23,411		10		1	
					80,354	1	9
BUSINESS UNDERTAKINGS OF THE STATE.							-
Chief Commissioner for Railways and Tramways		4,210	7	6			-
Sydney Harbour Trust Commissioners		426	0	0			2
Metropolitan Board of Water Supply and Sewerage		517	3	8	12074		i
Hunter District Water Supply and Sewerage Board		283		2			
				T	5,437	1	4
Total Claims unpaid on 30th June, 1914	£				85,791	3	1
							1

### Statement H.

SECTION 32, SUBSECTION 3, OF AUDIT ACT, 1902.

STATEMENT of all Revenue and Receipts payable by law to the Consolidated Revenue Fund on or before the 30th day of June, 1914, which had not reached the Treasury at the close of the year.

COLLECTING OFFICER.		IOUNT JUNE, 1914.
GOVERNMENTAL.	£ s. d.	£ s. d.
In Suspense Account at Treasury	053 0 5	
Commissioners of Taxation	110,644 11 9	
Estimated Arrears of Land Revenue	97.450 0 0	
Clerks of Petty Sessions, Crown Land Agents, and Mining Registrars, &c.	47,861 19 8	
Country Towns Water Supply Works-Outstanding Interest	00000 00 0	
Do do Sewerage do do do	- 0 0 0	
Water and Drainage Trusts Accounts, &cOutstanding Interest	0,00 0 0	
Do do Outstanding for water supplied		
by Crown to Trusts	296 17 9	1442 193
Medlow Bath Water Supply, rent	112 10 0	Set and set
London Receipts subsequently brought to account in following year	932 18 3	
	*	293,410 17 8
BUSINESS UNDERTAKINGS OF THE STATE.		
Chief Commissioner for Railways and Tramways	67,656 7 7	
Sydney Harbour Trust Commissioners	4,254 0 0	Bur Barris
Metropolitan Board of Water Supply and Sewerage	6,403 19 7	
Hunter District Water Supply and Sewerage Board	399 3 4	
		78,713 10 6
Total Revenue and Receipts £		372,124 8 2
Der St. J. J. II		
Per Statement H		372,124 8 2
Per Statement G		85,791 3 1
Net Receipts Consolidated Persona Fundanth		
Net Receipts Consolidated Revenue Fund not brought to Account on 30th June, 1914 £		000 000 5 7
on soth June, 1914 £	*******	286,333 5 1
The Mar and a second se		
The Treasury, New South Wales,	W. A.	HOLMAN,

Sydney, 11th August, 1914.

W. A. HOLMAN, Treasurer.

A. P. PEARSON, Comptroller of Accounts.

# No. 2. SPECIAL DEPOSITS ACCOUNT.

### STATEMENT of DEPOSITS and RE-ISSUES in the Year ended 30th June, 1914.

ACCOUNTS.         Darson 15 cos Born 10 str. Blockholder's Laan Fund (Act No. 69 of 1901)			The second se			
Blockhidter Lean Fund (Act No. 69 of 1901)	ACCOUNTS.	ON 30TH JUNE,	THE YEAR ENDED 30TH JUNE,	TOTAL.	THE YEAR ENDED 30TH JUNE, 1914.	on 30th June, 1914.
Blockholders Lam Fund (Act No. 69 of 1901)        2,000 7 7        2,000 7 7        2,150,000 0       2,150,000 0       2,150,000 0       0       2,150,000 0       0       2,150,000 0       0       2,150,000 0       0       2,150,000 0       0       2,150,000 0       0       2,150,000 0       0       2,150,000 0       0       2,150,000 0       0       2,250,000 0       0       3,260,222 5       4       0       0,250,000 0       0       3,260,222 5       4       0       0       3,260,222 5       4       0       0       4,260 0       0       0       3,260,222 5       4       0,00 0       0       3,260,22 5       4       0       0       4,260 15       0       1,625 0       0       0       4,260 15       0       1,625 0       0       0       3,260,22 5       4       0       1,265 19       9       1,265 19       9       1,265 19       9       1,265 19       9       1,265 19       9       1,265 10       1,36,35 5       1,18,35 35       1,36,35 15       1,107,52 4       6       1,962 52 11       1,36,35 5       1,383 35       1,383 35       1,383 35       1,383 35       1,383 35       1,383 35       1,383 35       1,383 35       1,383 35       1,38		£ s. d. ]	£ s. d.	£ s. d.	£ s. d.	£ s. d.
Coswar Lease Soundy Depsit Account         T, 455 0 0       50 0 0       1415 0 0	Plack day' Low Ford (Act No. 60 of 1901)		4			
$ \begin{array}{c} \mbox{Communicative diversentent} & - \mbox{Find} Deposit Account} & .$		1 4 25 0 0			and the second se	
The different Account $527_{229}$ 113150,261 167677,4837 10(a) 417,00002260,4837 10Government Savings Bank of New South Wales Advances Doposit Account230,0000250,0000326,02925 4326,02925 4Government Savings Bank of New South Wales Advances Doposit Account230,0000250,0000326,02925 4326,02925 4Mone-street Inprovement Lean Sinking Fund32127 05,90215 1136,0252 115,8022 111901 City Lean Sinking Fund32,6022 111,2651991,265101,2521091,2521051,2521091,2521051,2521091,2521051,2521091,2521051,2521051,2521051,2521033,016172,4271051,252103,24011,252103,24011,252103,24011,2521051,252103,24011,252103,24011,252101,252101,252101,252101,252101,252101,252101,252111,252111,252111,252111,		2150,000 0 0				
Covernment Savings Bab. of New South Wales Deposit Account       2,065,292       5       4       0,1,155,000       0       3,260,292       5       4       0,1,155,000       0       322,000       0       3260,292       5       4       0,1,155,000       0       322,000       0       3260,292       5       4       0       322,000       0       3260,292       5       4       0       322,000       0       3260,292       5       4       158,000       0       322,000       0       3260,292       5       4       168,000       0       322,000       0       3260,292       5       4       44       12       S41       8       7       1,265       19       9						
Government Savings Jank of New South Wales Advances Deposit Account230,000 002250,000 00322,000 00158,000 00Monestree Improvement Laan Sinking Fund230,000 00158,000 00322,000 00158,000 00Monestree Improvement Laan Sinking Fund30,122 f05,002 15 1136,025 2 1116,055 2 111001 City Laan Sinking Fund16,025 10 916,025 10 9 <t< td=""><td></td><td></td><td>the an account of the second</td><td></td><td></td><td></td></t<>			the an account of the second			
$ \begin{array}{c ccccccccccccccccccccccccccccccccccc$					the second s	
Moorestreet Inprovement Loan Sinking Fund		230,000 0 0	250,000 0 0	460,000 0 0	322,000 0 0	100,000 0 0
Both: Ark: the Loan Sinking Fund36,222 7 05,022 15 1136,025 2 111901 City Loan Sinking Fund		101 11 0	0.17 0 7	1 0 0 1 700 1		1 965 10 0
1900 City Loar Sinking Fund       10,752       4.6       10,752       4.6       10,752       4.6       10,752       4.6       10,752       4.6       10,752       4.6       10,752       4.62       10,752       4.62       10,752       4.6       16,225       10       9       106       Streets Loan Sinking Fund       16,225       10       9       16,225       10       9       16,225       10       9       16,225       10       9       16,225       10       9       16,225       10       9       16,225       10       9       16,225       10       9       16,225       10       9       16,225       10       9       16,225       10       9       16,225       10       9       17,383       3       5       1,383       3       5       1,383       3       5       1,383       3       1,383       3       1,384       2       16,225       10       9       17,88       14       9       17,784       14       9       17,784       14       9       17,784       14       9       17,784       14       9       17,784       14       9       17,784       14       9       17,785       10       70       13 <td></td> <td></td> <td></td> <td></td> <td></td> <td></td>						
$\begin{array}{c ccccccccccccccccccccccccccccccccccc$		30,122 7 0				
$\begin{array}{c ccccccccccccccccccccccccccccccccccc$	1901 City Loan Sinking Fund	8,276 2 6				
1905 Streets Loan Sinking Fund       2,987 310       3,949 18 7       6,037 2 5       6,037 2 5         1912 Streets Loan Sinking Fund       1,383 3 5       1,383 3 5       1,383 3 5       1,383 3 5       1,383 3 5         1912 Streets Loan Sinking Fund       1,383 3 5       1,383 3 5       1,383 3 5       1,383 3 5       1,383 3 5       1,383 3 5         1912 Streets Loan Sinking Fund       1,394 12 6       32,406 1 1       32,406 1 1       32,406 1 1       32,406 1 1       32,406 1 1       6,573 17 8       7,613 10       7,013 10       7,013 10       7,013 10       7,013 10       7,013 10       7,013 10       7,013 10       7,013 10       7,013 10       7,013 10       7,013 10       7,013 10       7,013 10       7,173 5       7,173 5       7,171 3 5       7,						
$\begin{array}{c ccccccccccccccccccccccccccccccccccc$			and the state of the state of the			
$\begin{array}{c c c c c c c c c c c c c c c c c c c $		2,987 3 10				
Electric Light Loan Sinking Fund       19,361 18 7       19,361 18 7       13,044 2 6       32,406 1 1       32,407 1 1       32,51 1 1       32,407 1 1       32,417 1 1			1,383 3 5			
Realization of Stock Sinking Fund         5,275 1 0       1,298 16 8       6,373 17 8       8        6,573 17 8       8        6,573 17 8       8        6,573 17 8       8        6,573 17 8       8        6,573 17 8       8        6,573 17 8       8        6,573 17 8       8         6,573 17 8       8        1,788 14 9       1,788 14 9       1,788 14 9       1,788 14 9       1,788 14 9        1,788 14 9       1,788 14 9        1,788 14 9        800 11 9       9       Market Site Loan Sinking Fund        800 11 9        800 11 9        87.35 0 11        87.35 0 11        87.35 0 11        87.35 0 11        70 13 10        70 13 10        70 13 10         70 13 10         7,477 3 5              7,477 3 5                    <		19,361 18 7	13,044 2 6			
Resumptions Sinking Fund18,222 617,88 14 91,788 14 91,788 14 9Markets Evans Sinking Fund1,788 1418,222 618,222 618,222 61,788 141,788 141,788 1491,788 1491,788 1491,788 1491,788 1491,788 1491,788 1491,788 1491,788 1491,788 1491,788 1491,788 1491,788 1491,788 14		5,275 1 0	1,298 16 8	6,573 17 8		6,573 17 8
Intesting forms binners binnersInterform		971 3 7	17,251 3 2			18,222 6 9
Result (but (Mard Loan Sinking Fund583 16 10306 14 11890 11 9890 11 9Market Site Loan Sinking Fund $3,762$ 0 5 $4,973$ 0 6 $8,735$ 0 11 $8,735$ 0 11Municipal Markets Loan Sinking Fund $7,013$ 10 $7013$ 10 $8,735$ 0 11Public Service Assurance Account $7,477$ 3 5 $7,477$ 3 5 $2,269$ 18 4 $91$ 8 2 $2,178$ 10 2Public Trustee-Unclaimed Balances of Intestate Estates Account $20,531$ 17 2 $363$ 6 2 $2,269$ 18 4 $91$ 8 2 $2,178$ 10 2Treasury Guarantee Fund $20,531$ 17 2 $32,358$ 12 I $23,770$ 9 9 $3,2372$ 12 5 $21,417$ 16 10Treasury Fire Insurance Fund $22,618$ 10 1 $18,945$ 3 7 $41,563$ 13 8 $2,186$ 12 5 $39,377$ 1 3Water and Drainage Loan Redemption Fund (Act No. 44 of 1912) $16,020$ 2 8 $5,852$ 14 9 $21,872$ 17 5 $21,872$ 17 5State Debt Commissioners' Trust Account (Act No. 19 of 1904) $605$ 4 1 $127$ 4 7 7 $728$ 8 8 $7300$ 0 0Municipal Council of Sydney Sinking Fund (Act No. 13) $92,785$ 13 1 $5,821$ 15 11 $98,607$ 9 0 $732$ 8 8Bankruptey Suitors Fund (Act No. 25 of 1898) $16,000$ 0 $2,000$ 0 0 $18,000$ 0 0 $732$ 8 8Bankruptey Suitors Fund (Act No. 25 of 1898)	Posumptions (Buildings) Sinking Fund			1.788 14 9		1,788 14 9
$\begin{array}{c c c c c c c c c c c c c c c c c c c $	Complete Word Lean Sinking Fund					890 11 9
Markets Bode Joan Sinking Fund <t< td=""><td></td><td>3769 0 5</td><td></td><td></td><td></td><td>8,735 0 11</td></t<>		3769 0 5				8,735 0 11
$\begin{array}{c ccccccccccccccccccccccccccccccccccc$					And the second second second second second second	
Tuble Structe Assumance Fund7,477 3 57,477 3 57,477 3 5Public Trustee—Unclaimed Balances of Intestate Estates Account7,477 3 57,477 3 5Public Trustee—Unclaimed Balances of Intestate Estates Account7,477 3 57,477 3 5Public Trustee—Unclaimed Balances of Intestate Estates Account7,477 3 57,477 3 5Public Trustee Fund7,477 3 57,477 3 5Treasury Guarantee Fund7,477 3 57,477 3 520,531 17 23,258 12 I23,790 9 32,372 12 521,417 16 10Treasury Guarantee Fund7,477 3 57,477 3 5Trust Colspan="2">20,531 17 23,258 12 I23,790 9 32,372 12 521,417 16 10Treasury Eire Insurance Fund22,618 10 118,945 3 741,653 13 82,372 12 521,417 16 10Treasury Eire Insurance Fund7,477 3 57,477 3 520,531 17 23,258 12 123,790 9 32,372 12 52,31,417 16 10Treasury Eire Insurance Fund170,410 15 321,675 14 4 1 <t< td=""><td></td><td></td><td></td><td></td><td></td><td></td></t<>						
$\begin{array}{cccccccccccccccccccccccccccccccccccc$	Public Service Assurance Account	1		and the second s	the second se	
$\begin{array}{cccccccccccccccccccccccccccccccccccc$		90 521 17 9				
Treasure of the final function functi						
Water and Dramage Loan Returns for the first of the	Treasury Fire Insurance Fund				and the second sec	
$ \begin{array}{c} \text{State Debt Commissioners' Trust Accounts (Act No. 19 of 1904)} \\ \text{Municipal Council of Sydney Sinking Fund (Act 50 Vic. No. 13) } \\ \text{Testamentary and Trust Fund (Perpetual and Permanent Trustee Companies Acts)} \\ \text{Bankruptey Estates Account (Act No. 25 of 1898) } \\ \text{Bankruptey Suitors Fund (Act No. 25 of 1898) } \\ \text{Bankruptey Unclaimed Dividend Fund (Act No. 25 of 1898) } \\ \text{Seamen's Wages } \\ \text{Trust Moneys (Act No. 25 of 1898) (see page 46) } \\ \text{Trust Moneys (Act No. 25 of 1898) (see page 46) } \\ \text{Trust Moneys (Act No. 25 of 1898) (see page 46) } \\ \text{Trust Moneys } \\ \text$	Water and Drainage Loan Redemption Fund (Act No. 44 of 1912)					
Municipal Council of Sydney Sinking Fund (Act 50 Vic. No. 13) $92,785$ $13$ $1$ $5,821$ $15$ $98,607$ $9$ $6$ $98,607$ $9$ $6$ $732$ $8$ $8$ $732$ $8$ $8$ $732$ $8$ $8$ $732$ $8$ $8$ $732$ $8$ $8$ $732$ $8$ $8$ $732$ $8$ $8$ $732$ $8$ $8$ $732$ $8$ $8$ $732$ $8$ $8$ $8$ $8$ $8$ $8$ $8$ $8$ $16,000$ $0$ $0$ $2,000$ $0$ $18,000$ $0$ $0$ $732$ $8$ $8$ $8$ $8$ $8$ $10$ $0$ $0$ $0$ $0$ $0$ $0$ $0$ Bankruptcy Suitors Fund (Act No. 25 of 1898) $1,089$ $14$ $2$ $617$ $18$ $0$ $1,707$ $12$ $2$ $48$ $9$ $9$ $1,659$ $2$ $5$ Seamen's Wages $1,089$ $14$ $2$ $617$ $18$ $0$ $1,707$ $12$ $2$ $48$ $9$ $9$ $1,659$ $2$ $5$ Seamen's Wages $1,089$ $14$ $2$ $617$ $15$ $4$ $5,596$ $0$ $11$ $1,879$ $5$ $4$ $3,716$ $5$ $742$ $2$ $10$ $3,716$ $15$ $7$ $3,285$ $12$ $9$ $2,658$ $11$ $10$ $5,944$	State Debt Commissioners' Deposit Account	170,410 10 0	21,074 4 1	191,904 19 4	101,000 9 1	30,330 10 3
Multicipal Counter of Synthy Sining Fund (Recevent for Loring Fund (Recevent for Loring Fund (Recevent for Loring Fund (Recevent for Loring Fund (Perpetual and Permanent Trustee Companies Acts) $605 \ 4 \ 1 \ 127 \ 4 \ 7 \ 732 \ 8 \ 8 \$	State Debt Commissioners' Trust Accounts (Act No. 19 of 1904)-	00 505 10 1	F 021 15 11	0.00 702.00		00 007 0 0
Testamentary and Trust Fund (Perpetual and Permanent Trustee Companies Acts) $605$ $4$ $1$ $127$ $4$ $732$ $8$ $8$ $1000$ $100$ Bankruptey Estates Account (Act No. 25 of 1898) $16,000$ $0$ $2,000$ $0$ $18,000$ $0$ $12,272$ $12$ $2$ $964$ $14$ $3$ Bankruptey Suitors Fund (Act No. 25 of 1898) $1,089$ $14$ $2$ $617$ $18$ $0$ $1,707$ $12$ $2$ $48$ $9$ $9$ $1,659$ $2$ $5$ Seamen's Wages $10,899$ $14$ $2$ $617$ $18$ $0$ $1,152$ $8$ $1$ $10$ $5,944$ $4$ $7$ $2,354$ $0$ $3,716$ $15$ $7$ $2,417$ $15$ $4$ $5,596$ $0$ $11$ $1,879$ $5$ $3,716$ $15$ $7$ $2,658$ $11$ $10$ $5,944$ $4$ $7$ $2,354$ $0$ $0$ $3,590$ $4$ $1$ Unclaimed Moneys<	Municipal Council of Sydney Sinking Fund (Act 50 Vic. No. 13)				The second se	
Bankruptey Estates Account (Act No. 25 of 1898)             16,000 $0$ $0$ $18,000$ $0$ $0$ $18,000$ $0$ $0$ $18,000$ $0$	Testamentary and Trust Fund (Perpetual and Permanent Trustee Companies Acts)	605 4 1				132 8 8
Bankruptey Suitors Fund (Act No. 25 of 1898) $158 4 5$ $1,079 2 0$ $1,237 6 5$ $272 12 2$ $964 14 5$ Bankruptey Unclaimed Dividend Fund (Act No. 25 of 1898) $1,089 14 2$ $617 18 0$ $1,707 12 2$ $48 9 9$ $1,659 2 5$ Seamen's Wages $684 19 8$ $467 8 5$ $1,152 8 1$ $410 5 3$ $742 2 10$ Trust Moneys (Act No. 25 of 1898) (see page 46) $3,178 5 7$ $2,417 15 4$ $5,596 0 11$ $1,879 5 4$ $3,716 15 7$ Unclaimed Moneys $3,285 12 9$ $2,658 11 10$ $5,944 4 7$ $2,354 0 \cdot 6$ $3,590 4 1$	Bankruptev Estates Account (Act No. 25 of 1898)	16,000 0 0				
Bankruptcy Unclaimed Dividend Fund (Act No. 25 of 1898) $1,089$ $14$ $2$ $617$ $18$ $0$ $1,707$ $12$ $2$ $48$ $9$ $9$ $1,659$ $2$ $5$ Seamen's Wages $684$ $19$ $8$ $467$ $8$ $5$ $1,152$ $8$ $1$ $410$ $5$ $742$ $2$ $10$ Trust Moneys (Act No. 25 of 1898) (see page 46) $3,178$ $5$ $2,417$ $15$ $4$ $5,596$ $0$ $11$ $1,879$ $5$ $3,716$ $15$ $7$ $2,417$ $15$ $4$ $742$ $2$ $10$ $3,716$ $15$ $7$ $2,417$ $15$ $4$ $742$ $2$ $10$ $1,879$ $5$ $4$ $3,716$ $15$ $7$ $2,658$ $11$ $10$ $5,944$ $4$ $7$ $2,354$ $0$ $6$ $3,590$ $4$ $1$ $3,590$ $4$ $1$ $3,590$ $4$ $1$	Bankruptey Suitors Fund (Act No. 25 of 1898)					
Seamen's Wages $684$ $19$ $8$ $467$ $8$ $5$ $1,152$ $8$ $140$ $5$ $742$ $210$ Trust Moneys (Act No. 25 of 1898) (see page 46) $$ $$ $$ $3,178$ $5$ $2,417$ $15$ $410$ $5$ $3,716$ $15$ $7$ Unclaimed Moneys $$ $$ $$ $3,285$ $12$ $9$ $2,658$ $11$ $0$ $1,879$ $5$ $4$ $3,716$ $15$ $7$ Unclaimed Moneys $$ $.$	Bankruptcy Unclaimed Dividend Fund (Act No. 25 of 1898)					
Trust Moneys (Act No. 25 of 1898) (see page 46) $3,178$ $5$ $2,417$ $15$ $4$ $5,596$ $0$ $11$ $1,879$ $5$ $4$ $3,716$ $15$ $7$ Unclaimed Moneys $3,285$ $12$ $9$ $2,658$ $11$ $1,879$ $5$ $4$ $3,716$ $15$ $7$ Unclaimed Moneys $3,285$ $12$ $9$ $2,658$ $11$ $10$ $5,944$ $4$ $7$ $2,354$ $0$ $6$ $3,590$ $4$ $1$ $1,879$ $5$ $4$ $3,716$ $15$ $7$ $2,658$ $11$ $10$ $5,944$ $4$ $7$ $2,354$ $0$ $6$ $3,590$ $4$ $1$ $1,879$ $5$ $4$ $3,716$ $15$ $7$ $3,285$ $12$ $9$ $2,658$ $11$ $10$ $5,944$ $4$ $7$ $2,354$ $0$ $6$ $3,590$ $4$						
Unclaimed Moneys	Trust Moneys (Act No. 25 of 1898) (see page 46)					
Carried forward $f 5412.014 8.5 1.726.077 4.6 7.138.091 12.11 3.078.001 15.1 4.060.089.17 10$		3,285 12 9	2,658 11 10	5,944 4 7	2,354 0 6	3,590 4 1
	Carried forward £	5,412,014 8 5	1,726,077 4 6	7,138,091 12 11	3,078,001 15 1	4,060,089 17 10

(a) Includes fixed deposits at credit of Savings Bank of New South Wales transferred to Government Savings Bank of New South Wales, in terms of section 4 of Savings Bank Amalgamation Act, 1914. (b) Includes £375,000 transferred from Fixed Deposits Account.

ACCOUNTS.         Channel Blackson Bill 201         Count Placeson Bill 201 <th>ACCOUNTS. ON 30TH JUNE,</th> <th>S THE YEAR</th> <th>TOTAL</th> <th></th> <th>CREDIT BALANCES</th>	ACCOUNTS. ON 30TH JUNE,	S THE YEAR	TOTAL		CREDIT BALANCES	
$\begin{array}{c c c c c c c c c c c c c c c c c c c $			TOTAL			
1014.         1016.         1016. <th< td=""><td>1913.</td><td></td><td>LUIAL.</td><td></td><td>ON 30TH JUNE,</td></th<>	1913.		LUIAL.		ON 30TH JUNE,	
$\begin{array}{c c c c c c c c c c c c c c c c c c c $		1914.			1914,	
$ \begin{array}{c} \text{Advances by Banks in London} & \dots & $						
$ \begin{array}{c} \hline Cananay Park Land Sales Account (Act No. 23 of 1904) \dots \dots \dots 1742 1 0 5,860 4 2 6,602 5 2 5,530 16 5 (612 8 5 17 1 6) (500 4 5 1,258 18 3 4,550 5 2 5,530 16 5 7 (611 8 5 17 1 6) (500 4 5 1,258 18 3 4,550 5 2 5,530 16 5 7 (611 8 5 17 1 6) (500 4 5 1,258 18 3 4,550 5 7 0 6) (517 1 6 3) ($	Brought forward £ 5,412,014 8	5 1,726,077 4 6		3,078,001 15 1		
$ \begin{array}{c} Cantenary Park Land Sales Account (Act No. 23 of 1904) \dots \dots \dots 1742 1 0 5,860 4 :2 5,602 5 :2 5,930 16 :5 671 8 :3 671 8 :5 7 651 17 1 6 0 0 0 0 0 0 0 0 0 0 0 0 0 0 0 0 0 0$	Advances by Banks in London				250,000 0 0	
	Centenary Park Land Sales Account (Act No. 23 of 1904) 742 1			5,930 16 5	671 8 9	
Hay Irrigation Area Account						
Humber District Watter Supply and Severage Board— Store Advance Account <td></td> <td></td> <td></td> <td></td> <td></td>						
Store Advance Account <td< td=""><td>Hay Irrigation Area Account 651 1</td><td>1 1,872 10 9</td><td>2,523 11 10</td><td>2,025 9 10</td><td>498 2 0</td></td<>	Hay Irrigation Area Account 651 1	1 1,872 10 9	2,523 11 10	2,025 9 10	498 2 0	
				-		
Housing Fund (Åct No. 7 of 1912)—       II,287 11 4       22,177 8 11       33,465 0 3       14,159 12 7       19,305 7 8         Revenue Account       923 2 5       3,873 13 5       47,964 15 10       12,947 7 5       35,005 8         Imporial Pensions Account       923 2 5       3,873 13 7       33,306 19 0       47,067 112 7       46,149 1 2       1,525 11 .5         Industrial Undertaking (Act No. 22 of 1912)—       8.347 13 7       33,306 19 0       47,074 12 7       46,149 1 2       1,525 11 .5         Industrial Undertaking (Act No. 22 of 1912)—       8.347 13 7       45,359 9 0       55,546 16 4       54,057 7 4       1,489 9 0         State Eineworks Working Account       201 13 9       4,673 13 1       4,575 61 0       47,378 4 11       137 1 11         State Chaing Factory Working Account       2,710 3 7       46,838 9       8,43,451 3 3       41,700 18 6       29,391 1 8         State Chaing Factory Working Account       2,710 3 7       44,013 18 8       2,277 3 1 2,392 9 7 3       2,392 9 7 3       2,392 9 7 3       2,393 9 7 3,848 11 13 8       1,367 3 4         Rozelle Joinery Working Account       1,367 11 8       1,4977 11 0       1,4,977 11 0       1,4,977 11 0       1,4,977 11 0       1,4,977 11 0       1,4,977 11 0       1,4,977 11 0       1,4,977 11 0       1,4,977 11 0       1,					2,502 14 5	
$\begin{array}{c ccccccccccccccccccccccccccccccccccc$	Deferred Payments Account 5,181 7	8 10,575 0 1	15,756 7 9	12,978 9 8	2,777 18 1	
$ \begin{array}{c c c c c c c c c c c c c c c c c c c $	Housing Fund (Act No. 7 of 1912)—					
$ \begin{array}{ c c c c c c c c c c c c c c c c c c c$						
Industrial Undertakings (Act No. 22 of 1912)	Revenue Account				3,502 8 5	
State Brickworks Working Account		7 39,306 19 0	47,674 12 7	46,149 1 2	1,525 11 .5	
State Lineworks Working Account201 l394,673 l314,8756 l04,7384 l11371 l1State Timber Yards and Building Workshops at Uhr's Point2,710 3746,8389849,5161062,9341 8State Clothing Factory Working Account7859526,4811326,5531924,88615101,9673 4State Clothing Factory Works Account7859526,48113827,2773 123,992973,23,92973,23,92973,23,92973,23,92973,23,92973,241 136'State Quarry at Maroubra77111014,273547045810,167112,280124,865101,9673114,9171114,273547045810,167112,280215,014181114<						
State Lineworks Working Account201 I394,673 I314,8756 104,7384 111371 11State Timber Yards and Building Workshops at Uhr's Point2,7103746,8389849,5141314,750874,7884 111371 11State Timber Yards and Building Workshops at Uhr's Point2,7103746,8389849,5141324,88615101,928138State Clothing Factory Working Account70595264,8113827,2773123,992973,23,912914,9275470458Rozelle Joinery Works Account1,37812818,7111014,97711014,2735470458Rozelle Joinery Works Account1,37812818,71116120,0908810,6701228,0972015,914181State Bakery Working Account1,6201791,6201791,6201791,6201791,6201791,6201791,620171197,7369655,7740935,57568851,55813117,771149965,555	State Brickworks Working Account 1,551 7			54,057 7 4	1,489 9 0	
State Timber Yards and Building Workshops at Uhr's Point14,005 0 214,005 0 214,005 0 211,070 18 62,934 1 8State Monier Pipe and Reinforced Concrete Works			4,875 6 10	4,738 4 11		
State Monier Pipe and Reinforced Concrete Works		7 46,838 9 8	49,548 13 3	44,750 8 7	4,798 4 8	
State Monier Pipe and Reinforced Concrete Works	State Timber Yards and Building Workshops at Uhr's Point	. 14,005 0 2	14,005 0 2	11,070 18 6	2,934 1 8	
"State Quarry at Maroubra	State Monier Pipe and Reinforced Concrete Works	6,853 19 2	6,853 19 2	4,886 15 10		
"State Quarry at Maroubra	State Clothing Factory Working Account 795 9	5 26,481 13 8	27,277 3 1	23,992 9 7	3,284 13 6	
Rozelle Joinery Works Account1,378 128118,711 160120,09088101,670 12418,419 164Building Construction Branch Working Account244,012 0 1244,012 0 1244,012 0 1228,097 2 015,914 18 1State Bakery Working Account1,620 17 91,620 17 91,620 17 91,620 17 9Metropolitan Board of Water Supply and Sewerage95 19 557,740 9 358,736 8 851,558 13 117,1717 14 9Store Advance Account657 11 118,158 19 18,816 11 07,910 12 6905 18 6Police Superannuation and Reward Fund (Act No. 28 of 1906)657 71 11 18,158 19 18,816 11 07,910 12 6905 18 6Public Works Departments14 5 108 8 822 14 60 6 6 822 7 10Public Works and Railway Construction Stores Advance Account<		. 14,977 11 0	14,977 11 0			
Building Construction Branch Working Account $244,012 \ 0 \ 1$ $244,012 \ 0 \ 1$ $224,097 \ 2 \ 0$ $15,914 \ 18 \ 1$ State Bakery Working Account $1,620 \ 17 \ 9$ $1,610 \ 13 \ 1,620 \ 17 \ 9$ $1,610 \ 18 \ 10 \ 10 \ 10 \ 10 \ 10 \ 10 \ $		8 118,711 16 0	120,090 8 8	101,670 12 4		
State Bakery Working Account1,620 17 91,620 17 91,620 17 9Metropolitan Board of Water Supply and Sewerage1,620 17 91,620 17 9Store Advance Account995 19 557,740 9 358,736 8 851,558 13 117,177 14 9Trust Account995 19 557,740 9 358,736 8 851,558 13 117,177 14 9Police Superannation and Reward Fund (Act No. 28 of 1906)14285 3 77,744 6 812,029 10 36,293 0 95,736 9 6Police Superannation and Reward Fund (Act No. 28 of 1906)144 5 108 822 14 60 6 822 7 10Public Works Department—11,457 10 1016,907 19 628,365 10 420,120 13 48,244 17 0Public Works and Railway Construction Stores Advance Account24,016 16 11359,019 9 238,3036 6 1221,709 10 3Revenue Suspense Account2,240 13 734,468 16 43,922,794 16 33,922,794 16 33,924,349 3 38,063 16 1113,412 16 214,2206 13 113,620 17 91,1457 10 1016,600 19 921,167 101,1457 10 1016,600	Building Construction Branch Working Account	. 244,012 0 1	244,012 0 1			
Metropolitan Board of Water Supply and Sewerage—       995 19 5       57,740 9 3       58,736 8 8       51,558 13 11       7,177 14 9         Store Advance Account          995 19 5       57,740 9 3       58,736 8 8       51,558 13 11       7,177 14 9         Trust Account            657 11 11       8,158 19 1       8,816 11 0       7,910 12 6       905 18 6         Police Superannuation and Reward Fund (Act No. 28 of 1906)          2,799 14 8       65,063 2 6       67,862 17 2       61,347 12 9       6,515 4 5       22 7 10         Public Works Department—           114 5 10       16,907 19 6       28,365 10 4       20,120 13 4       8,224 17 0         Services of Other Department—            14 5 10       16,907 19 6       28,365 10 4       20,120 13 4       8,244 17 0         Railway Store Account            14 5 10       16,3921,668 14 9       3,292,794 16 3       3,888,445 13 0       24,349 3 3         Revence Suspense Account	State Bakery Working Account	. 1,620 17 9	1,620 17 9			
Store Advance Account995 19 5 $57,740 9 3$ $58,736 8 8$ $51,558 13 11$ $7,177 14 9$ Trust Account $4,285 3 7$ $7,744 6 8$ $12,029 10 3$ $6,293 0 9$ $57,366 9 6$ Sewerage Contractors' Advance Account $657 11 11$ $8,186 19 1$ $8,816 11 0$ $7,910 12 6$ $905 18 6 6$ Police Superannuation and Reward Fund (Act No. 28 of 1906) $2,799 14 8$ $65,063 2 6$ $67,862 17 2$ $61,347 12 9$ $6,515 4 5$ Poundag $2,799 14 8$ $65,063 2 6$ $67,862 17 2$ $61,347 12 9$ $6,515 4 5$ Poundag $14 5 10$ $8 8 8$ $22 14 6$ $0 6 8$ $22 7 10$ Public Works Department— $11,457 10 10$ $16,907 19 6$ $28,365 10 4$ $20,120 13 4$ $8,244 17 0$ Railway Store Account $24,016 16 11$ $359,019 9 2$ $38,306 6 1$ $221,700 0 3$ $161,326 15 10$ Railway Store Account $24,016 16 11$ $359,019 9 2$ $383,036 6 1$ $221,700 0 3$ $161,326 15 10$ Revenue Suspense Account $2,800 3 16 11$ $134,142 16 2$ $142,206 13 1$ $132,508 16 9$ $9,697 16 4$ Sydney Harbour Trust Store Advance Account $8,702 13 9$ $15,70 5 7$ $24,442 7 6 7$ $11 6 6 78 5 6$ The Falkiner Scholarship Fund $8,702 13 9$ $15,70 5 7 24,442 16 2$ $142,206 13 1 132,508 16 9 9,697 16 4$ Sydney Harbour Trust Store Advance A						
$\begin{array}{c ccccccccccccccccccccccccccccccccccc$		5 57,740 9 3	58,736 8 8	51,558 13 11	7.177 14 9	
Severage Contractors' Advance Account $\dots$ 657 11 118,158 19 18,816 11 07,910 12 6905 18 6Police Superannuation and Reward Fund (Act No. 28 of 1906) $\dots$ $2,799 14 8$ 65,063 2 667,821 17 261,347 12 9 $6,515 4 5$ Poundage $\dots$ $14 5 10$ $8 8 8$ $22 14 6$ $0.6 8$ $22 7 10$ Public Works Department—Security Deposit Trust Account $11,457 10 10$ $16,907 19 6$ $28,365 10 4$ $20,120 13 4$ $8,244 17 0$ Security Deposit Trust Account $11,457 10 10$ $16,907 19 6$ $28,365 10 4$ $20,120 13 4$ $8,244 17 0$ Security Deposit Trust Account $11,457 10 10$ $16,907 19 6$ $28,365 10 4$ $20,120 13 4$ $8,244 17 0$ Security Deposit Trust Account $11,457 10 10$ $16,907 19 6$ $28,365 10 4$ $20,120 13 4$ $8,244 17 0$ Toth Colspan="4"> $11,457 10 10$ $16,907 19 6$ $28,366 6 1$ $221,709 10 3$ Railway Store Account $11,457 10 10$ $16,601 13 35,9019 9$ $3,922,794 16 3$	Trust Account 4,285 3	7 7,744 6 8	12,029 10 3			
Police Superannuation and Reward Fund (Act No. 28 of 1906)          2,799 14 8       65,063 2 6       67,862 17 2       61,347 12 9       6,515 4 5         Poundage           14 5 10       8 8 8       22 14 6       0 6 8       22 7 10         Public Works Department—           14 5 10       8 8 8       22 14 6       0 6 6 8       22 7 10         Security Deposit Trust Account           7,897 9 1       102 10 11       8,000 0 0       8,000 0 0       8,000 0 0       161,326 15 10         Public Works and Railway Construction Stores Advance Account          24,016 16 11       359,019 9 2       383,036 6 1       221,709 10 3       161,326 15 10         Railway Store Account            2,820 13 7       34,468 16 4       3,22,794 16 3 3       3,884,50 3 0       24,349 3 3         Revenue Suspense Account            8,063 16 11       134,142 19 4       15,632 4 10       8,315 11 1         Tender Board Deposit Trust Account	Sewerage Contractors' Advance Account 657 11	1 8,158 19 1				
Poundage $14 \ 5 \ 10$ 888 $22 \ 14 \ 6$ 068 $22 \ 7 \ 10$ Public Works Department—Security Deposit Trust Account $11,457 \ 10 \ 10$ $16,907 \ 19 \ 6$ $28,365 \ 10 \ 4$ $20,120 \ 13 \ 4$ $8,244 \ 17 \ 0$ Services of Other Departments—Advance Account $7,897 \ 9 \ 1$ $102 \ 10 \ 11$ $36,000 \ 0 \ 0$ $8,000 \ 0 \ 0$ $8,000 \ 0 \ 0$ Public Works and Railway Construction Stores Advance Account $24,016 \ 16 \ 11$ $359,019 \ 9 \ 2$ $383,036 \ 6 \ 1$ $221,709 \ 10 \ 3$ Railway Store Account $1,126 \ 1 \ 6$ $3,921,668 \ 14 \ 9$ $3,922,794 \ 16 \ 3$ $3,898,445 \ 13 \ 0$ $24,349^{\circ} \ 3 \ 3$ Revenue Suspense Account $2,820 \ 13 \ 7$ $34,468 \ 16 \ 4$ $37,289 \ 9 \ 11$ $28,973 \ 18 \ 10$ $8,315 \ 11 \ 1$ Tender Board Deposit Trust Account $8,702 \ 13 \ 9$ $15,740 \ 5 \ 7$ $24,442 \ 19 \ 4$ $15,632 \ 4 \ 10$ $8,810 \ 14 \ 6$ The Falkiner Scholarship Fund $10,000 \ 0 \ 0$ $10,000 \ 0 \ 0$ $10,000 \ 0 \ 0$ Unclaimed Salaries and Wages Account $22,671 \ 16 \ 1$ $1,535 \ 11 \ 10$ $4,207 \ 7 \ 11$ $1,766 \ 7 \ 2$ $2,441 \ 0 \ 9$	Police Superannuation and Reward Fund (Act No. 28 of 1906) 2,799 14	8 65,063 2 6				
Public Works Department—       Security Deposit Trust Account       11,457       10       16,907       19       6       28,365       10       4       20,120       13       4       8,244       17       0         Services of Other Departments—Advance Account         7,897       9       1       102       10       11       8,000       0       8,044       17       0         Public Works and Railway Construction Stores Advance Account        24,016       16       1359,019       9       2       383,036       6       1       221,709       10       3       161,326       15       10         Railway Store Account                 11,457       10       10       16,907       19       6       28,365       10       4       8,244       17       0         Railway Store Account             11,457       10       10       161,326       15       10       161,326       13       132,508       16       9       9,697       16       4       37,289       9 <t< td=""><td></td><td></td><td></td><td></td><td></td></t<>						
Security Deposit Trust Account11,457 10 1016,907 19 628,365 10 420,120 13 48,244 17 0Services of Other Departments Advance Account11,457 10 1016,907 19 628,365 10 420,120 13 48,244 17 0Services of Other Departments Advance Account11,457 10 1016,907 19 628,365 10 420,120 13 48,244 17 0Public Works and Railway Construction Stores Advance Account24,016 16 11359,019 9 2383,036 6 1221,709 10 3Railway Store Account24,016 16 11359,019 9 2383,036 6 1221,709 10 3Railway Store Account24,016 16 11359,019 9 2383,036 6 1214,2306 13 1132,508 16 99,697 16 4Sydney Harbour Trust Store Advance Account28,013 73,922,794 16 33,898,445 13 024,349 3 3Sydney Harbour Trust Store Advance Account						
Services of Other Departments Advance Account $\cdots$ $\cdots$ $\cdot$ <td>Security Deposit Trust Account 11,457 10</td> <td>10 16,907 19 6</td> <td>28,365 10 4</td> <td>20,120 13 4</td> <td>8 244 17 0</td>	Security Deposit Trust Account 11,457 10	10 16,907 19 6	28,365 10 4	20,120 13 4	8 244 17 0	
Public Works and Railway Construction Stores Advance Account $24,016\ 16\ 11$ $359,019\ 9\ 2$ $383,036\ 6\ 1$ $221,709\ 10\ 3$ $161,326\ 15\ 10$ Railway Store Account $1,126\ 1\ 6$ $3,921,668\ 14\ 9$ $3,922,794\ 16\ 3$ $3,898,445\ 13\ 0$ $24,349\ 3\ 3$ Revenue Suspense Account $8,063\ 16\ 11$ $134,142\ 16\ 2$ $142,206\ 13\ 1$ $132,508\ 16\ 9$ $9,697\ 16\ 4$ Sydney Harbour Trust Store Advance Account $2820\ 13\ 7$ $34,468\ 16\ 4$ $37,289\ 9\ 11$ $28,973\ 18\ 10$ $8,315\ 11\ 1$ Tender Board Deposit Trust Account $55\ 17\ 0$ $93\ 15,740\ 5\ 7$ $24,442\ 19\ 4$ $15,632\ 4\ 10$ $8,810\ 14\ 6$ The Falkiner Scholarship Fund $2,671\ 16\ 1$ $1,535\ 11\ 10$ $4,207\ 7\ 11$ $1,766\ 7\ 2$ $2,441\ 0\ 9$ Wentworth Irrigation Area Account $122,600\ 19\ 7$ $610,189\ 2\ 5$ $822,790\ 2\ 0$ $517,809\ 2\ 9$ $304,980\ 19\ 3$ Sundry Deposits Account $212,600\ 19\ 7$ $610,189\ 2\ 5$ $822,790\ 2\ 0$ $517,809\ 2\ 9$ $304,980\ 19\ 3$	Services of Other Departments-Advance Account 7,897 9					
Railway Store Account $1,126$ 1 $6$ $3,921,668$ $14$ $9$ $3,922,794$ $16$ $3,898,445$ $13$ $0$ $24,349$ $3$ $3$ Revenue Suspense Account $3,022,794$ $16$ $3$ $3,898,445$ $13$ $0$ $24,349$ $3$ Sydney Harbour Trust Store Advance Account $2,820$ $13$ $7$ $34,468$ $16$ $4$ $37,289$ $9$ $11$ $28,973$ $18$ $10$ Sydney Harbour Trust Account $8,702$ $13$ $9$ $15,740$ $5$ $7$ $24,442$ $19$ $4$ $15,632$ $4$ $10$ The Falkiner Scholarship Fund $55$ $17$ $0$ $93$ $15$ $0$ $149$ $12$ $0$ $71$ $6$ $8,810$ $14$ $6$ The "Sobraon "Fund $10,000$ $0$ $10,000$ $0$ $10,000$ $0$ $10,000$ $0$ $10,000$ $0$ $10,000$ $0$ $10,000$ $0$ $10,000$ $0$ $10,000$ $0$ $10,000$ $0$ $10,000$ $0$ $10,000$ $0$ $13,131$ $39$ $1,215$ $0$ $11$ $1,766$ $7$ $2$ $2,441$ $0$ $10,000$ $0$ $10,160$ $10,189$ $2$ $5$ <t< td=""><td>Public Works and Railway Construction Stores Advance Account 24,016 16</td><td></td><td>Vise E B</td><td></td><td></td></t<>	Public Works and Railway Construction Stores Advance Account 24,016 16		Vise E B			
Revenue Suspense Account $134,142$ $16$ $2$ $142,206$ $13$ $1$ $132,508$ $16$ $9$ $9,697$ $16$ $4$ Sydney Harbour Trust Store Advance Account $2,820$ $13$ $7$ $34,468$ $16$ $4$ $37,289$ $9$ $11$ $28,973$ $18$ $10$ $8,315$ $11$ $1$ Tender Board Deposit Trust Account $8,702$ $13$ $9$ $15,740$ $5$ $7$ $24,442$ $19$ $4$ $15,632$ $4$ $10$ $8,810$ $14$ $6$ The Falkiner Scholarship Fund $10,000$ $0$ $149$ $12$ $0$ $71$ $6$ $78$ $5$ $6$ The "Sobraon" Fund $12,671$ $16$ $1$ $1,535$ $11$ $10,000$ $0$ $10,000$ $0$ $10,000$ $0$ $10,000$ $0$ $10,000$ $0$ $10,000$ $0$ $10,000$ $0$ $10,000$ $0$ $10,000$ $0$ $10,000$ $0$ $10,000$ $0$ $10,000$ $0$ $10,000$ $0$ $11,766$ $7$ $2$ $2,441$ $0$ $9$ $1,215$ $0$ $11$ $176$ $2$ $2,441$ $0$ $9$ $10,000$ $0$ $10,000$ $0$ $10,000$ $0$ $10,000$ $10$ $10,000$ $10,000$ $10$ <		6 3,921,668 14 9				
Sydney Harbour Trust Store Advance Account $2,820\ 13\ 7$ $34,468\ 16\ 4$ $37,289\ 9\ 11$ $28,973\ 18\ 10$ $8,315\ 11\ 1$ Tender Board Deposit Trust Account $$ $8,702\ 13\ 9$ $15,740\ 5\ 7$ $24,442\ 19\ 4$ $15,632\ 4\ 10$ $8,315\ 11\ 1$ The Falkiner Scholarship Fund $$ $$ $$ $$ $8,702\ 13\ 9$ $93\ 15\ 0$ $149\ 12\ 0$ $71\ 6\ 6$ $78\ 5\ 6$ The "Sobraon" Fund $$ $$ $10,000\ 0\ 0$ $$ $10,000\ 0\ 0$ $$ $10,000\ 0\ 0$ Unclaimed Salaries and Wages Account $$ $$ $$ $$ $$ $$ $1,391\ 3\ 9$ $1,391\ 3\ 9$ $1,215\ 0\ 11$ $1,766\ 7\ 2$ $2,441\ 0\ 9$ Sundry Deposits Account $$ $$ $$ $$ $$ $$ $$ $$ $$ $$ $$ The Sudry Deposits Account $$ <td></td> <td></td> <td></td> <td></td> <td>9 697 16 4</td>					9 697 16 4	
Tender Board Deposit Trust Account $\dots$ <td></td> <td></td> <td></td> <td></td> <td></td>						
The Falkiner Scholarship Fund $\dots$ \dots\dots\dots\dots\dots\dots\dots\dots\dots\dots\dots\dots\dots\dots <th c<="" td=""><td></td><td></td><td></td><td></td><td></td></th>	<td></td> <td></td> <td></td> <td></td> <td></td>					
The "Sobraon" Fund          10,000       0        10,000       0        10,000       0        10,000       0       0        10,000       0       0        10,000       0       0        10,000       0       0        10,000       0       0        10,000       0       0        10,000       0       0        10,000       0       0        10,000       0       0        10,000       0       0        10,000       0       0         10,000       0        10,000       0         10,000       0         10,000       0         10,000       0         10,000       0         10,000       0        10,000       0         10,000       0         10,000       0         10,000       0         10,000       0        10,000       0 <td< td=""><td></td><td></td><td></td><td>71 6 6</td><td></td></td<>				71 6 6		
Unclaimed Salaries and Wages Account $2,671$ $1,535$ $11$ $0$ $4,207$ $7$ $11$ $1,766$ $7$ $2,441$ $0$ $9$ Wentworth Irrigation Area Account $1,391$ $3$ $9$ $1,391$ $3$ $9$ $1,215$ $0$ $176$ $2$ $2,441$ $0$ $9$ Sundry Deposits Account $1,212,600$ $19$ $7$ $610,189$ $2$ $5$ $822,790$ $2$ $0$ $517,809$ $2$ $9$ $304,980$ $19$ $3$						
Wentworth Irrigation Area Account          1,391       3       9       1,391       3       9       1,215       0       1       176       2       10         Sundry Deposits Account             212,600       19       7       610,189       2       5       822,790       2       0       517,809       2       9       304,980       19       3						
Sundry Deposits Account						
The second secon						
			-	-		
			10,110,092 0 10		*5,035,881 6 5	
The Treasury, New South Wales, *See page 140. A. P. PEARSON, W. A. HOLMAN,	The recubility rect sound it made			W. A.	HOLMAN,	
Sydney, 11th August, 1914. Comptroller of Accounts. Treasurer	Sydney, 11th August, 1914.	Comptroller of	Accounts.		Treasurer	
HEREBY certify that the above statement represents the actual deposits with, and re-issues by, the Treasurer, during the year ended 30th June, 1914, on behalf of the accounts	HEREBY certify that the above statement represents the actual deposits with, and re-issues by, the T	reasurer, during the	year ended 30th J	June, 1914, on beha	alf of the accounts	
F. A. COGHLAN,	entioned therein.		F	. A. COGHLAN,		
Given under my hand, this 21st day of September, 1914. Deputy Auditor-General,	Given under my hand, this 21st day of September, 1914.			Deputy	Auditor-General.	

# No. 2-continued. SPECIAL DEPOSITS ACCOUNT-continued.

I.

# T'RUST MONEYS (INSOLVENT ESTATES) DEPOSIT ACCOUNT.

# STATEMENTS of TRUST MONEYS (Insolvent Estates) deposited in the TREASURY, and of the RE-ISSUES in the Year ended 30th June, 1914.

OFFICER DEPOSITING.	CREDIT BALANCE ON 30TH JUNE, 1913.	DEPOSITS IN THE YEAR ENDED 30TH JUNE, 1914.	Total.	RE-ISSUES IN THE YEAR ENDED 30TH JUNE, 1914.	Credit Balance on 30th June, 1914.
Official Assignee in Insolvency—	£ s. d.	£ s. d.	£ s. d.	£ s. d.	£ s. d
W. H. Palmer	3,178 5 7	2,417 15 4	5,596 0 11	1,879 5 4	3,716 15 <sub>.</sub> 7
Totals (see page 44)	£ 3,178 5 7	2,417 15 4	5,596 0 11	1,879 5 4	3,716 15 7

y, 1100 August, 1914

No. 3.

# SPECIAL ACCOUNTS.


STATEMENT of RECEIPTS and PAYMENTS in the Year ended 30th June, 1914.

	ACCOUNTS.					CREDIT BALANCES ON 30TH JUNE, 1913.	RECEIPTS IN THE YEAR ENDED 30TH JUNE, 1914.	Total.	PAYMENTS IN THE YEAR ENDED 30TH JUNE, '1914.	CREDIT BALANC ON 30TH JUNE 1914.			
						•							
'olonial Treasurer's—									£ `s. d.	£ s. d.	£ s. d.	£ s. d.	£ s.
Master in Equity Account	•••			•••	•••			•••	122,685 11 10	94,910 8 7	217,596 0 5	111,729 19 3	105,866 1
Master in Lunacy Account	•••	•••	•••	•••			••••	••••	31,854 16 7	110,937 19 3	142,792 15 10	118,222 5 1	24,570 10
Public Trustee Account	•••	•••						•••	126,649 12 7	119,814 0 1	246,463 12 8	104,160 19 8	142,302 13
Prothonotary Account	•••			•••					1,658 12 11	9,376 9 4	11,035 2 3	7,119 14 2	3,915 8
Registrar of Probates Account					•••			•••	27,851 1 5	4,036 14 10	31,887 16 3	3,423 10 1	28,464 6
	Тота	LS			• •••	•••	••••	£	310,699 15 4	339,075 12 1	649,775 7 5	344,656 8 3	*305,118 19
									ee page 140.				

Sydney, 11th August, 1914.

PEARSON, Comptroller of Accounts.

W. A. HOLMAN, Treasurer.



# No. 4.

# THE CLOSER SETTLEMENT ACCOUNT.

# ACCOUNT CURRENT

OF

# RECEIPTS AND EXPENDITURE

IN THE

YEAR ENDED 30TH JUNE, 1914.

50

Nc. CLOSER SETTLE

ACCOUNT CURRENT of RECEIPTS and

PA	RTICUL	PARTICULARS OF RECEIPTS.								T.	Total.		
o Receipts :									£s	s. d.	£	S (	
Receipts under Closer 8	Settlement	Acts	. <u> </u>			oTE							
. On Account of the	underment	ioned	Estate	s	• •	ne pose							
		nonco	1131410	.,									
Bibbenluke		A					•••	•••	1,888				
Boorabil		•••	•••			••• •	***		1,547				
Boree Creek		•••	•••						3,823	$\begin{array}{ccc} 0 & 3 \\ 5 & 5 \end{array}$			
Brookong Cole Park and		***							2,911				
Coreen and Ba			11.11				6 11		8,631				
a u				1 2		• • • • •		* ••*	1,767				
Everton								•••	766				
Gobbagombalin			•••	••••		•••		•••	10,705	4 1			
Gunningbland		•••	•••						1,394		1		
Hardwicke									1,331	6 5			
Larras Lake									2,496	2 0			
Maharatta									3,420				
Marrar									4,340				
Mungery						1		·		12 3			
Myall Creek		/					111	U	7,123				
Nangus									1,020				
North Logan										13 6	A PARTY AND		
Peel River									23,599	4 4	a total the state		
Piallaway and									2,702	1 7			
Pine Ridge					1				1,796	19 1			
Richlands									1,470	16 7			
Sunny Ridge									2,485	5 7			
Tibbereenah										13 11	-		
Tuppal								***	13,185	$2 \ 0$	RUNSSER		
Walla Walla			/						12,751	3 3			
Wandary		· · · ·						- 1	1,664	5 11	1		
Warrah									4,075	4 7			
Improvement	Leases, &	c, re	sumed	under	the Clo	ser Set	tlement	Act,			1.6.2.11.2.2		
No. 74, 191	2								624	19 11	1 martine		
											128,164	14	
											ALL NO THE		
											and the second		
											and a lot		
	<b>D</b>										10.007	1.5	
Fees under the Real	Property A	Act	•••		× •••	•••			••• ••	• •••	10,997	17	
								1 2.2	a deservation	• •	No. of Contraction		
		Tot	al							C	139,162	11	
		100								. 2	100,105	11	
											Sent Let		
o Balance on 30th June	, 1913, br	ought	forward	1 E							391,488	10	
		0							1				
											and the		
												-	
To	TAL									. £	530,651	1	
									1 1 1 1 1 1 1 1 1 1 1 1 1 1 1 1 1 1 1				

.

The Treasury, New South Walos, Sydney, 11th August, 1914.

Dr.

A. P. PEARSON, Comptroller of Accounts.

4. MENT ACCOUNT.

PARTICULARS OF EXPENDITURE.	Purchase Money.	Contingent Expenses.	TOTAL.
By Payments :	£ s. d.	£ s. d.	£ 5.
For the acquisition of Land for the purposes of Closer Settlement, and Contingent Expenses in connection therewith, on account of the undermentioned Estates: Boorabil Cole Park and Malton Cole Park and Malton Cowther Gobbagombalin Gobbagombalin Maharatta Myall Creek North Logan Peel River Piallaway and Walhallow Sunny Ridge Wandary Warrah Compensation for Improvement Leases, &c. re- sumed under the Closer Settlement Act No. 74, 1912	30,710 0 0	$\begin{array}{cccccccccccccccccccccccccccccccccccc$	
£	64,264 16 4	4,916 6 8	69,181 3
Recoup (under section 7, subsection 2, of Public Works a to the Consolidated Revenue Fund of Interest char	nd Closer Settlemen ged on Loans raised	t Act No. 9, 1906)	30,369 0 418 15
Under Real Property Act			
Under Real Property Act		£	99,968 18
	••• ••• •••	£	99,968 18 *430,682 <b>3</b>


I HEREBY certify that the above Account represents the actual receipts and expenditure of the Treasurer on account of the Closer Settlement Account during the year ended 30th June, 1914, and is in accordance with the requirements of the Audit Act, 1902, section 58. Given under my hand, this 21st day of September, 1914.

5798-G

 $\mathbf{f}$ 

Treasurer.

F. A. COGHLAN, Deputy Auditor-General.



No. 5.

# THE PUBLIC WORKS ACCOUNT.

# ACCOUNT CURRENT

# RECEIPTS AND EXPENDITURE

OF

IN THE

YEAR ENDED 30TH JUNE, 1914.

# PUBLIC WORKS

No.

5.

ACCOUNT CURRENT of RECEIPTS and

PARTICULARS OF RECEIPTS.       ANOURT.       Total.         To Repayments to Credit of undermentioned Votes, previous years :-       £ s. d.       £ s. d.       £ s. d.         Colonial Secretary Fire Brigade Ountry, and Subarban Stations	DI.	JUNI COMMENT	or remound no and
To Repayments to Credit of undermentioned Votes, previous years :- Colonial Secretary- Fire Brigades- Metropolitan, Bio Brigade-Towards Purchase of Sites and Erection of Branch, Country, and Suburban Stations	PARTICULARS OF RECEIPTS.	Amount.	Total.
File Brigades— Metropolitan File Brigade — Towards Purchase of Sites and Erection of Branch, Country, and Suburban Stations	To Repayments to Credit of undermentioned Votes, previous years :	£ s. d.	£ s. d.
File Brigades— Metropolitan File Brigade — Towards Purchase of Sites and Erection of Branch, Country, and Suburban Stations			
File Brigades— Metropolitan File Brigade — Towards Purchase of Sites and Erection of Branch, Country, and Suburban Stations			
Country, and Subarban Stations	Fire Brigades—		
Metropolitan, Suburban and Country Hospitals—Grants under the provisions of Public Works and Closer Settlement Funds Act, 1906       533 0 10         Institutions for the Insane, &c.— Hospitals for the Insane, &c.— Coast Hospitals and Asylums— Coast Hospital—Additions, &c.       1 0 1         State Hospitals and Asylums— Coast Hospital—Additions, &c.       2 5 5         Newington—Additions, &c.       1 8 6         Jisellaneous— Police Buildings—Erection of, Additions to, and Cost of Land       1 8 6         Treasurer— Treasury— Renovating and Remodelling Lavatories and providing extra Lavatory Accommodation       3 15 9         Explosives— New Public Magazines at Bantry Bay, Middle Harbour—further sum       0 5 4	Country, and Suburban Stations	n, 	. 0 6 4
Institutions for the Insane, &c       1       0       1         Hospitals for the Insane, generally          2       5         Newington—Additions, &c.          2       5         Newington—Additions, &c.         1       8       6       3       13       11         Miscellaneous—       1       8       6       3       13       11         Police Buildings—Erection of, Additions to, and Cost of Land        1       8       6         Treasurer—       Treasury—          3       15       9         Explosives—       New Public Magazines at Bantry Bay, Middle Harbour—further sum        0       5       4	Metropolitan, Suburban, and Country Hospitals-Grants under the provision		533 0 10
Institutions for the Insane, &c       1       0       1         Hospitals for the Insane, generally          1       0       1         State Hospitals and Asylums       Coast Hospital-Additions, &c.         2       5       5         NewingtonAdditions, &c.          1       8       6       3       13       11         Miscellaneous       Police Buildings-Erection of, Additions to, and Cost of Land        1       8       6       3       13       10         Treasurer       Treasury       Renovating and Remodelling Lavatories and providing extra Lavatory Accommodation       3       15       9         Explosives         0       5       4         New Public Magazines at Bantry Bay, Middle Harbourfurther sum        0       5       4			
Hospitals for the Insane, generally <td>COUNT CURBENT</td> <td>A</td> <td></td>	COUNT CURBENT	A	
Coast Hospital—Additions, &c	Institutions for the Insane, &c.— Hospitals for the Insane, generally		1 0 1
Coast Hospital—Additions, &c			
Miscellaneous       3 13 11         Police Buildings-Erection of, Additions to, and Cost of Land	State Hospitals and Asylums— Coast Hospital—Additions, &c	255	
Miscellaneous       Police Buildings-Erection of, Additions to, and Cost of Land         4 18 10         Treasurer       Treasury       Renovating and Remodelling Lavatories and providing extra Lavatory Accommodation        3 15 9         Explosives       New Public Magazines at Bantry Bay, Middle Harbour-further sum        0 5 4	Newington-Additions, &c	1 8 6	3 13 11
Treasurer—       Treasury—         Renovating and Remodelling Lavatories and providing extra Lavatory Accommodation       3 15 9         Explosives—			
Treasurer—       Treasury—         Renovating and Remodelling Lavatories and providing extra Lavatory Accommodation       3 15 9         Explosives—	ENDED SOTH JUNE, 1914.	TEAR	
Renovating and Remodelling Lavatories and providing extra Lavatory			
Accommodation	Treasury—		
New Public Magazines at Bantry Bay, Middle Harbour—further sum 0 5 4	Renovating and Remodelling Lavatories and providing extra Lavator Accommodation	ry	3 15 9
New Public Magazines at Bantry Bay, Middle Harbour—further sum 0 5 4			
	Explosives— New Public Magazines at Bantry Bay, Middle Harbour—further sum		0 5 4
			547 1 1
	Carried forward	£	

1

ACCOUNT.
EXPENDITURE in the Year ended 30th June, 1914.
PARTICULARS OF EXPEND
By Payments on account of the undermentioned Ser
Premier— Immigration and Tourist Bureau—-Additions and Houses and Improvements to Caves and Tourist
Colonial Secretary— Fire Brigades— Metropolitan Fire Brigade—Towards Purchase of Country, and Suburban Stations
Hospitals— Metropolitan, Suburban, and Country Hospitals of Public Works and Closer Settlement Fu Royal Prince Alfred Hospital—Nurses' Home- Newcastle Hospital—Additions, &c Royal North Shore Hospital of Sydney—Resur Broken Hill Hospital—Additions South Sydney Hospital—Towards completion an
Institutions for the Insane, &c.— Hospitals for the Insane, generally Recoup to Treasurer's Advance Account, 1911 temporarily advanced for providing accomm
State Hospitals and Asylums— Coast Hospital—Additions, &c
Rookwood         ,,         ,,             Waterfall         ,,         ,,         ,            Newington         ,,         ,,
Miscellaneous— Police Buildings—Erection of, Additions to, an Oil Launches and Engines for use of Fisheries I Trustees, Zoological Gardens—Towards establis at Toronga Park
Treasurer
Treasury— Treasury Building—Alterations to provide A the Premier's Staff
Renovating and Remodelling Lavatories and Accommodation Electric Installation—Re-wiring
Government Printer—Purchase of Machinery and P
Explosives_
New Public Magazines at Bantry Bay, Middle New Explosives Lighter for Sydney Railway Siding Extension for Loading Explosi-
Navigation
Motor Launches, Sydney and The Clarence . New Moorings, Newcastle

54

Dr.

ITURE. TOTAL. AMOUNT. £ s. d. £ s. d. vices, viz. :--Alterations to Accommodation Resorts ... ... 4,411 15 2 ................ . f Sites and Erection of Branch, 16 17 6 ... ... ... ... ................ -Grants under the provisions inds Act, 1906 ... ... -further sum ... ... ... .... nption of additional land 3,362 11 11 ... 5,000 0 0 ... ... ... nd equipment ... ... 2,000 0 0 48,082 9 3 1,397 15 8 -12 and 1912-13, of amounts nodation for extra staff 2,863 13 1 ... 4,261 8 9 1,353 13 6 ... ···· ··· ··· Tere in the .... .... .... ... .... 3,295 18 5 d Cost of Land ... ... Inspectors ... ... 412 0 2 160 0 0 shing new Zoological Gardens 4,000 0 0 .. ... ... ... 4,572 0 2 dditional Accommodation for 650 0 0 ... .. providing extra Lavatory 255 5 7 335 0 0 1,240 5 7 lant ... ... 6,702 6 2 ..... . . . Harbour-further sum ... ves, Newcastle ... ... 2 0 10 ... 3,442 7 3 290 10 0 ... ... ... ... 972 5 4 ... ... ... .... 1,262 15 4 Carried forward ... ... ... ... 77,288 3 7 £ \*\*\*\*\*\*\*\*\*\*\*\*\*\*\*\*

Cr.

56

Dr.

### PUBLIC WORKS

ACCOUNT CURRENT of RECEIPTS and

	Contraction of the second s											
PART	CICULARS (	OF REC	CEIPT	3.				Amoun	т.	Тот	AL.	
To Repayments to Credit of	of undermont	ioned V	oter	reviewa	VOR			£	s. d	£	s. d.	
Brought forw			000s, p	. evious	years :		£			547	11	
			-	-								
						-						
											4	
Attorney-General and Justice-	_									-		
Miscellaneous— Penitentiary—Long Ba										7	10 p	
		- 4							eressi -	halennes		
Yanadam Can Tanda										- 10 m 10		
Secretary for Lands-			*									
Miscellaneous Services— Towards the Purchase,												
Miscellaneous Services-	oreshores, and							1,367	4 8			
Miscellaneous Services— Towards the Purchase, Resumption of F connection therew	oreshores, and vith	d other	Public 	Purpose	es, and 	expen	ises in	1,367	4 8			
Miscellaneous Services— Towards the Purchase, Resumption of F	oreshores, and with Roads, Wate	d other	Public 	Purpose	es, and 	expen	ses in 					
Miscellaneous Services— Towards the Purchase, Resumption of F connection therew For Construction of 1	oreshores, and with Roads, Wate	d other	Public 	Purpose	es, and 	expen  e impr	ises in		4 8 10 0	1,368	14 8	
Miscellaneous Services— Towards the Purchase, Resumption of F connection therew For Construction of I Land for Settleme	oreshores, and rith Roads, Wate ent	d other  r Conser 	Public  vation, 	Purpose  and ot 	herwis	expen  e impr 	ses in 			1,368	14 8	
Miscellaneous Services— Towards the Purchase, Resumption of F connection therew For Construction of I Land for Settleme Public Works— For Construction of Works Roads	oreshores, and rith Roads, Wate ent	d other  r Conser 	Public  vation, 	Purpose  and ot 	herwis	expen  e impr 	ses in 	4,723	9 6	1,368	14 8	
Miscellaneous Services— Towards the Purchase, Resumption of F connection therew For Construction of I Land for Settleme Public Works— For Construction of Works Roads Bridges Harbours and River	reshores, and with Roads, Wate ent generally_V  rs_Dredge	d other  r Conser  Vorks, B  Service	Public  evation,  Building  in con	Purpose  and ot  s, and S 	herwis  ervices 	expen  e impr 	voving	1	9 6	1,368	14 8	
Miscellaneous Services— Towards the Purchase, Resumption of F connection therew For Construction of I Land for Settleme Public Works— For Construction of Works Roads Bridges Harbours and River Improvements of	oreshores, and vith Roads, Wate ent generally—V  rs—Dredge S Harbours and	d other  r Conser  Vorks, B  Service l Rivers	Public  evation,  Building  in cont 	Purpose  and ot  s, and S  nection 	es, and  herwis 	expen  e impr 	voving	1 4,723 139 1,535	$   \begin{array}{cccc}     10 & 0 \\     9 & 6 \\     2 & 6 \\     12 & 8   \end{array} $	1,368	14 8	
Miscellaneous Services— Towards the Purchase, Resumption of F connection therew For Construction of I Land for Settleme Public Works— For Construction of Works Roads Bridges Harbours and River Improvements of Water Supplies	oreshores, and vith Roads, Wate ent generally—V  rs—Dredge & Harbours and 	d other  r Conser  Vorks, B  Service l Rivers 	Public  evation,  Building  in cont 	Purpose  and ot  s, and S  nection 	ervices  with 	expen  e impr   Perma	oving  anent 	1 4,723 139 1,535 18	$ \begin{array}{cccccccccccccccccccccccccccccccccccc$	1,368	14 8	
Miscellaneous Services— Towards the Purchase, Resumption of F connection therew For Construction of I Land for Settleme Public Works— For Construction of Works Roads Bridges Harbours and River Improvements of	oreshores, and with Roads, Wate ont generally—V  rs—Dredge s Harbours and 	d other  r Conser  Vorks, B  Service l Rivers	Public  evation,  Building  in cont 	Purpose  and ot  s, and S  nection 	ervices  with	expen  e impr   Perma	oving  anent	1 4,723 139 1,535	$ \begin{array}{cccccccccccccccccccccccccccccccccccc$			
Miscellaneous Services— Towards the Purchase, Resumption of F connection therew For Construction of I Land for Settleme Public Works— For Construction of Works Roads Bridges Harbours and River Improvements of Water Supplies Public Buildings	oreshores, and with Roads, Wate ont generally—V  rs—Dredge s Harbours and 	d other  r Conser  Vorks, B  Service l Rivers  	Public  evation,  Building  in cont  	Purpose  and ot  s, and S  nection  	ervices  with 	expen  e impr  Perma  	oving  anent 	1 4,723 139 1,535 18 1,974	$ \begin{array}{cccccccccccccccccccccccccccccccccccc$	1,368		
Miscellaneous Services— Towards the Purchase, Resumption of F connection therew For Construction of I Land for Settleme Public Works— For Construction of Works Roads Bridges Harbours and River Improvements of Water Supplies Public Buildings	oreshores, and with Roads, Wate ont generally—V  rs—Dredge s Harbours and 	d other  r Conser  Vorks, B  Service l Rivers  	Public  evation,  Building  in cont  	Purpose  and ot  s, and S  nection  	ervices  with 	expen  e impr  Perma  	oving  anent 	1 4,723 139 1,535 18 1,974	$ \begin{array}{cccccccccccccccccccccccccccccccccccc$			
Miscellaneous Services— Towards the Purchase, Resumption of F connection therew For Construction of I Land for Settleme Public Works— For Construction of Works Roads Bridges Harbours and River Improvements of Water Supplies Public Buildings Railways and Tramwa	oreshores, and rith Roads, Wate ent generally—V  rs—Dredge S Harbours and   ys	d other  r Conser  Vorks, B  Service l Rivers  	Public  evation,  Building  in cont  	Purpose  and ot  s, and S  nection  	ervices  with 	expen  e impr  Perma  	oving  anent 	1 4,723 139 1,535 18 1,974	$ \begin{array}{cccccccccccccccccccccccccccccccccccc$			
Miscellaneous Services— Towards the Purchase, Resumption of F connection therew For Construction of I Land for Settleme Public Works— For Construction of Works Roads Bridges Harbours and River Improvements of Water Supplies Public Buildings Railways and Tramwa For Construction of Works Public Watering Place	oreshores, and rith Roads, Wate ent generally—V  rs—Dredge S Harbours and  ys s generally— es, Drainage	d other  r Conser  Vorks, B  Service l Rivers  	Public  evation,  Building  in conn  	Purpose  and ot  s, and S  nection  	ervices	expen  e impr  Perma  	oving  anent 	1 4,723 139 1,535 18 1,974	$ \begin{array}{cccccccccccccccccccccccccccccccccccc$			
Miscellaneous Services— Towards the Purchase, Resumption of F connection therew For Construction of I Land for Settleme Public Works— For Construction of Works Roads Bridges Harbours and River Improvements of Water Supplies Public Buildings Railways and Tramwa For Construction of Works Public Watering Place Harbours and River	erse poreshores, and with Roads, Wate ent generally—V  se Dredge S Harbours and  ys s generally— es, Drainage rs—Dredge S	d other  r Conser  Vorks, B  Service l Rivers  Service	Public  evation,  Building  in cons   	Purpose  and ot  s, and S  nection  	ervices with  with	expen  e impr  Perma  Perma	oving  anent  anent	1 4,723 139 1,535 18 1,974 298	$ \begin{array}{cccccccccccccccccccccccccccccccccccc$			
Miscellaneous Services— Towards the Purchase, Resumption of F connection therew For Construction of I Land for Settleme Public Works— For Construction of Works Roads Bridges Harbours and River Improvements of Water Supplies Public Buildings Railways and Tramwa For Construction of Works Public Watering Place Harbours and River Improvements of Water Supplies	erse poreshores, and with Roads, Wate ent generally—V  se Dredge S Harbours and  ys s generally— es, Drainage rs—Dredge S	d other  r Conser  Vorks, B  Service l Rivers  Service	Public  evation,  Building  in cons   	Purpose  and ot  s, and S  nection  	ervices	expen  e impr  Perma  	oving  anent  anent 	1 4,723 139 1,535 18 1,974 298 1,521 1,521 1,521 1	$ \begin{array}{cccccccccccccccccccccccccccccccccccc$			
Miscellaneous Services— Towards the Purchase, Resumption of F connection therew For Construction of I Land for Settleme Public Works— For Construction of Works Roads Bridges Harbours and River Improvements of Water Supplies Public Buildings Railways and Tramwa For Construction of Works Public Watering Place Harbours and River Improvements of Water Supplies Public Watering Place Harbours and River Improvements of Water Supplies Public Buildings	s generally s generally with s generally s generally with	d other  r Conser  Vorks, B  Service l Rivers  Service l Rivers  Service l Rivers 	Public  vation,  Building  in cont    	Purpose  and ot  s, and S  nection   	ervices  with  with 	expen  e impr  Perma  Perma  Perma 	oving  anent  anent  	1 4,723 139 1,535 18 1,974 298 1,521 1,521 582 11 15	$ \begin{array}{cccccccccccccccccccccccccccccccccccc$			
Miscellaneous Services— Towards the Purchase, Resumption of F connection therew For Construction of I Land for Settleme Public Works— For Construction of Works Roads Bridges Harbours and River Improvements of Water Supplies Public Buildings Railways and Tramwa For Construction of Works Public Watering Place Harbours and River Improvements of Water Supplies	oreshores, and rith Roads, Wate ont generally—V  rs—Dredge S Harbours and  ys s generally— es, Drainage rs—Dredge S Harbours and  ent Institution	d other  r Conser  Vorks, B  Service l Rivers  Service l Rivers  Service l Rivers 	Public  vation,  Building  in cont    	Purpose  and ot  s, and S  nection  	ervices  with  with  	expen  e impr  Perma  Perma 	oving  anent  anent 	1 4,723 139 1,535 18 1,974 298 1,521 1,521 1,521 1	$ \begin{array}{cccccccccccccccccccccccccccccccccccc$	8,690	60	
Miscellaneous Services— Towards the Purchase, Resumption of F connection therew For Construction of I Land for Settleme Public Works— For Construction of Works Roads Bridges Harbours and River Improvements of Water Supplies Public Buildings Railways and Tramwa For Construction of Works Public Watering Place Harbours and River Improvements of Water Supplies Public Watering Place Harbours and River Improvements of Water Supplies Public Buildings Sewerage of Governme	oreshores, and rith Roads, Wate ont generally—V  rs—Dredge S Harbours and  ys s generally— es, Drainage rs—Dredge S Harbours and  ent Institution	d other  r Conser  Vorks, B  Service l Rivers  Service l Rivers  service l Rivers   Service l Rivers 	Public  evation,  Building  in con    ally	Purpose  and ot  s, and S  nection    	es, and  herwis  with   with  	e impr e impr  Perma  Perma  Perma	oving  anent  anent  	1 4,723 139 1,535 18 1,974 298 1,521 1,521 582 11 15 2 2	$ \begin{array}{cccccccccccccccccccccccccccccccccccc$		60	
Miscellaneous Services— Towards the Purchase, Resumption of F connection therew For Construction of I Land for Settleme Public Works— For Construction of Works Roads Bridges Harbours and River Improvements of Water Supplies Public Buildings Railways and Tramwa For Construction of Works Public Watering Place Harbours and River Improvements of Water Supplies Public Watering Place Harbours and River Improvements of Water Supplies Public Buildings Sewerage of Governme	oreshores, and rith Roads, Wate ont generally—V  rs—Dredge S Harbours and  ys s generally— es, Drainage rs—Dredge S Harbours and  ent Institution	d other  r Conser  Vorks, B  Service l Rivers  Service l Rivers  service l Rivers   Service l Rivers 	Public  evation,  Building  in con    ally	Purpose  and ot  s, and S  nection    	es, and  herwis  with   with  	e impr e impr  Perma  Perma  Perma	oving  anent  anent  	1 4,723 139 1,535 18 1,974 298 1,521 1,521 582 11 15 2 2	$ \begin{array}{cccccccccccccccccccccccccccccccccccc$	8,690	60	
Miscellaneous Services— Towards the Purchase, Resumption of F connection therew For Construction of I Land for Settleme Public Works— For Construction of Works Roads Bridges Harbours and River Improvements of Water Supplies Public Buildings Railways and Tramwa For Construction of Works Public Watering Place Harbours and River Improvements of Water Supplies Public Watering Place Harbours and River Improvements of Water Supplies Public Buildings Sewerage of Governme	oreshores, and rith Roads, Wate ont generally—V  rs—Dredge S Harbours and  ys s generally— es, Drainage rs—Dredge S Harbours and  ent Institution	d other  r Conser  Vorks, B  Service l Rivers  Service l Rivers  ns genera 	Public  evation,  Building  in con    ally	Purpose  and ot  s, and S  nection    	es, and  herwis  with   with  	e impr e impr  Perma  Perma  Perma	oving  anent  anent  	1 4,723 139 1,535 18 1,974 298 1,521 1,521 582 11 15 2 2	$ \begin{array}{cccccccccccccccccccccccccccccccccccc$	8,690	60	

ACCOUNT.

EXPENDITURE in the Year ended 30th June, 1914-continued.

	EXTERDITORIE IN the real character of and, 1911
	PARTICULARS OF EXPEN
	By Payments on account of the undermentioned S
	Brought forward
	Treasurer—continued. Sydney Harbour Trust— Renewals and Replacement of Wharfs, Jet under Reconstruction Schemes
	Miscellaneous— Recoup to Treasurer's Advance Account, 191
	advanced on account of— Sydney Harbour Trust—Renewals and Metropolitan Board of Water Supp Water Mains and Sewers
	Church of England Immigrants' Home, Cumb Sanitary Arrangements and Gas Fittings
	Attorney-General and Justice— Miscellaneous—
	Penitentiary—Long Bay Electric Wiring Ministerial Office
	Alterations to Premises recently occupie Department Wellington Court-house—Erection Cessnock Court-house—Erection
	Secretary for Lands-
	Miscellaneous Services— Towards the Purchase, Acquisition, or Resum Resumption of Foreshores, and other Pu
	connection therewith Compensation in connection with the Result under the Public Roads Act, 1902
	For Construction of Roads, Water Conserva Land for Settlement
1	Public Works_
	For Construction of Works generally—Works, Bui Roads—(as per Schedule, see page 60) Bridges—(as per Schedule, see page 61) Public Watering Places, Artesian Bores, Wat
	and Drainage—(as per Schedule, see page Harbours and Rivers—Dredge Service in Improvements of Harbours and Rivers—
	Water Supplies Public Buildings—(as per Schedule, see page )
	For Construction of Works generally— Roads—(as per Schedule, see page 60)
	Bridges—(as per Schedule, see page 61) Punts, Ferries, and Launches Public Watering Places, Drainage—(as per Sc
1	Harbours and Rivers—Dredge Service in Improvements of Harbours and Rivers—
	Water Supplies Public Buildings—(as per Schedule, see page 6 Sewerage of Government Institutions generall
	New Punt for Ryde Ferry
	Dock Establishment

Carried forward ...

#### 57

DITURE. AMOUNT. TOTAL. £ s. d. £ s. d. Services, viz. :--77,288 3 7 £ .... ... .... .... ..... tties, and Plant, and Buildings 30,705 13 6 ... ... ... ... ...... 12-13, of amounts temporarily 14,904 0 0 d Replacements ... ... oly and Sewerage-Renewal of 13,000 0 0 ... ... ... ... ... 27,904 0 0 erland-street-Improvements to 10 2 9 ... ... ... ... ..... 11,713 1 0 ... ... ... ... 350 0 0 by the Registrar-General's 3,998 6 0 ··· ··· ··· ··· ··· 84 10 7 ••• ••• ••• ... 1,040 2 0 ••• ••• ••• ••• 17,185 19 7 nption of Sites for Public Parks, ublic Purposes, and expenses in 3,789 15 2 umption of Lands for Roads, 1,081 3 0 ation, and otherwise improving 222 0 5 ... ... ... ... ... 16,089 5 10 ... 21,182 4 5 uildings, and Services :-... ... ... ... 5 10 10 461 9 3 ter Conservation, Inland Rivers, 117 17 2 ... ... connection with Permanent 7,390 9 6 -(as per Schedule, see page 63)... ... ... ... ... ... 65) ... ... ... ... 584 0 1 1,081 6 8 9,640 13 6 747 6 7 ... .... ···· ··· ··· ••• ••• ••• ••• Schedule, see page 62) ... ... n connection with Permanent 765 12 5 -(as per Schedule, see page 63)... 7,706 4 2 ... 65) 2,135 16 8 ... ... ... ... 2,699 18 0 ••• 181 16 2 ... ... ... ... ... . . . ... ... ... ---... ... .... ----... ... ... ... 22,228 8 2 206,145 5 6 £ ----... ... ................

Cr.

#### 58

### PUBLIC WORKS

#### ACCOUNT CURRENT of RECEIPTS and

#### Dr. TOTAL. A MOUNT. PARTICULARS OF RECEIPTS. £ s. d. £ s. d. To Repayments to Credit of undermentioned Votes, previous years :--15,778 14 4 ..... Brought forward ... ... ... ... ... Public Works-continued. Grants under Section 5 of Public Works Fund Act to Shires and Municipalities ..... 578 11 5 Metropolitan Board of Water Supply and Sewerage-Renewals of Water Mains, Sewers, Plant, Buildings, &c., for Renewal Works generally; also recoup to Loan Votes for Machinery and Plant worn 130 11 11 10 1 6 Renewal of Water Mains and Sewers ... ... ...... Services of other Departments Advance Account, and to provide for Works and Services carried out for other Branches of the Service ; and also for Repairs to British and Foreign Men-of-War Ships; the value to be replaced from time to time, as cost of such works or services is ascertained-the whole amount 3,000 0 0 to be held available until adjusted—further sum ... ... ... ... Public Instruction-School and other Buildings, Teachers' Residences and sites, Training College, Equipment, Renewals, and Improvements of Schools and Residences, and 15 12 4 material-further sum ... ... ... ... ... ... ... ... Miscellaneous Services-507 8 4 Equipment and Minor Works ... ... For Building the necessary accommodation for State Children at Gosford .... 0 4 7 523 5 3 Agriculture-For the Promotion of Agriculture, Agricultural Colleges, and Experiment and 2 6 10 Demonstration Farms-further sum ... ... ... ... ... Wentworth Irrigation Area-Concreting Main Channel, Erecting Foreman's Cottage and Charcoal Retorts, Completing Drains, Forming Roads, and Con-1 3 4 3 10 2 On account of year 1906-7-Public Works-11 4 1 Railways and Tramways Lands-1,404 4 9 For the purchase of Wire-netting, &c. ... ... 1,415 8 10 21,440 3 5 Total Repayments to Credit of Votes (Previous Years) ····· £ To RECEIPTS :-Transfer from Consolidated Revenue Account, being two-thirds net proceeds of Sale of Crown Lands (to 25th June, 1914), exclusive of interest, less 20 336,540 19 2 per cent., under section 4, Act No. 9, 1906 ... ... 751 0 6 Proceeds of Sale of Land, under section 4 of Public Instruction Act of 1880 337,291 19 8 358,732 3 1 Total ... 250,413 0 11 To Balance on 30th June, 1913, brought forward 609,145 4 0 £ ... TOTAL ... .... ... W. A. HOLMAN, A. P. PEARSON, The Treasury, New South Wales, Treasurer. Comptroller of Accounts. Sydney, 11th Angust, 1914.

59 ACCOUNT. Cr. EXPENDITURE in the Year ended 30th June, 1914-continued. AMOUNT. TOFAL. PARTICULARS OF EXPENDITURE. s. d. £ £ s. d. By Payments on account of the undermentioned Services, viz. :--206,145 5 6 Brought forward ... ... ... ... ... Public Works-continued. 548 6 3 Grants under Section 5 of Public Works Fund Act to Shires and Municipalities ... ..... Expenditure on Main Roads of the State under a Board constituted for the 122,988 3 7 ... ... ... ... ... . .... purpose Metropolitan Board of Water Supply and Sewerage-Renewals of Water Mains, Sewers, Plant, Buildings, &c., for Renewal Works generally; also recoup to Loan Votes for Machinery and Plant worn 20,396 2 3 230 11 7 Renewal of Water Mains and Sewers ... ... ... ... ... ... .... Public Instruction-5,011 12 7 Erection of Training College ... ... ... ... ... ... ... ... ... 8,383 16 9 Conservatorium of Music ... ... ... ... ... ... ... ... ... Technical Education-For providing Sites, Buildings, and Equipment, and for Alterations and 1,954 2 10 Improvements to Existing Buildings &c. ... ... ... ... Miscellaneous Services-Equipment and Minor Works. (See page 66) ... ... ... 1,992 4 6 17.341 16 8 Agriculture----For the Promotion of Agriculture, Agricultural Colleges, and Experiment and 10,580 11 7 Demonstration Farms—further sum ... ... ... ... ... ... ... Erection and Installation of Fumigation Chambers—further sum ... ... ... 4,777 5 8 Wentworth Irrigation Area-Supplying and Erecting a Duplicate Suction Gas Plant, Centrifugal Pump, and 34 11 1 377 13 1 Wentworth Irrigation Area-Concreting Main Channel, Erecting Foreman's Cottage and Charcoal Retorts, Completing Drains, Forming Roads, and 385 19 7 Constructing Bridges Botanic Gardens, &c.--Rebuilding Palm House, Botanic Gardens; Erection of Sheds for Workmen, Centennial Park; and Building Retaining Wall, &c., 851 18 1 Government Domains ... Botanic Gardens and Government Domains-Erection of and Additions to 32 3 6 Buildings, and Improvements generally ... ... ... ... ... 17,040 2 7 Porestrv-Afforestation, Clearing, Fencing, and Preparing Land, and Planting-further sum 4,290 2 4 239 5 1 To meet expenses in connection with re-afforestation—further sum ... ... 1,138 11 5 Resumption of Land for Forestry Purposes-Expenses connected therewith ... 5,667 18 10 £ 390,358 7 3 Total \*218,786 16 9 By Balance on 30th June, 1914, carried forward ... ... 609,145 4 0

TOTAL ... ... ... ... ...

I HEREBY CERTIFY that the above account represents the actual receipts and expenditure of the Treasurer on account of the Public Works Account during the year ended 30th June, 1914, and is in accordance with the requirements of the Audit Act, 1902, section 58. F. A. COGHLAN, Given under my hand, this 21st day of September, 1914. Deputy Auditor-General.

... ...

...

5793-H

\* See page 142.

#### ROADS—SCHEDULE.

## DETAIL Statement of Expenditure (supplied by the Department of Public Works) during the Year ended 30th June, 1914.

HEAD OF SERVICE.	Expendi	TURH	Ε.
	£	s.	d.
Roads of Access to Closer Settlement Areas—Crown Lands	244	4	4
Opening new Roads to newly constructed Railways, and for the Restoration of Works damaged by Traffic occasioned by Railway and Tramway Construction			0
Works	500		
Roads of Access to Yugilbar and Ewingar	0	2	3
Ocean-street, Woollahra, widening-towards	10	19	0
	755	5	7
			0
Less Adjustments, 1912-13	2	8	2
and the second			
A comparison of the second			
	The second		
			0
			-
TOTAL	*752	17	5
			-
he h			
	La serie		
	1		

\* See page 57.

### BRIDGES—SCHEDULE.

DETAIL Statement of Expenditure (supplied by the Department of Public Works) during the year ended 30th June, 1914.

HEAD	OF SI	ERVIC	E.					Expendit	rüri	ē.
						.4		1		
								£	a	d.
Dumaresq River, at Texas—towards		• • •	•••	•••	•••	•••	•••	3	0	9
Macquarie River, at Minore-towar			•••	•••	•••	•••	•••	576		9
Namoi River, at Narrabri—towards		•••	•••	• • •	•••	•••		1,019	1	4
Mullet Creek—towards		•••	•••	•••	•••	•••	•••	2	2	7
Shoalhaven River, at Nowra, re-deck	ing—to	owards	•••	•••	•••		•••		17	0
Throsby's Creek—towards	•••	•••	•••	•••					10	8
Towamba Bridge, at Sturt	•••				•••		•••		11	0
Minor Works and other Bridges		•••		•••	•••	•••	•••	451	1	5
Kempsey	•••	•••	•••	***		••••	•••	5	2	4
							-			
m							e	*0 195	-	10
Тотац	•••	•••	•••	•••	•••	•••	£	*2,137	1	10
							-		-	
							Í			
					*					
							and the second			

61

\* See page 57.

PUBLIC WATERING PLACES, ARTESIAN BORES, &c.-SCHEDULE.

DETAIL Statement of Expenditure (supplied by the Department of Public Works) during the year ended 30th June, 1914.

	Η	EAD OF S	ERVIC	E.					Expr	ENDIT	URE	•
	and the second				in the	-				£	s.	d
Surveys										610		
Minor Works										0	13	3
White Cliffs Tank-	-Renewal of	Pipe Line								271		
	2											
								/				
							/	/				
							/					
						/						
					/							
					/							
				/								
			/	/								
		1	/				-	1				
		/									Ċ	
		1-										
	,	/										
	• /											
	/											
1	/											
. /		* -										
. /												
	Total							0				-
	Loran		•••	•••	•••	•••	•••	£	*	883	9	7

\* See page 57,

#### HARBOURS AND RIVERS AND DREDGE SERVICE-SCHEDULE.

## DETAIL Statement of Expenditure (supplied by the Department of Public Works) during the year ended 30th June, 1914.

			the second	9		-	
HEAD OF SERVICE.					Expendit	TURE	č.
Carlos and the second second second		a share					
					£	s.	d.
Coff's Harbour Jetty-Widening		£			1,695	1000	1
" —Improvements		•••				17	10
", —Storage of Plant	•••	•••		•••		16	6
Macleay River, Kempsey Dock—Improvements—towards	• • •	•••	• • •		20	4	4
Camden Haven—Improvements—further sum	•••		•••	•••	25	100	6
Manning River—Improvements—further sum Byron Bay Jetty—Extension		•••		•••	3,990 0	7 10	$\frac{2}{0}$
Byron Bay Jetty—Extension Newcastle Harbour—Removal of Rocks—further sum	•••	•••		•••	4	10	8
Ballast Appliances					13	17	11
Roclamation Walls further sum					27	11	4
", Wharfage and Shipping Appliances						14	0
", King's Wharf						15	8
" Removal of Carrington Bridge					152	2	8
" Steel Works Channel					13	5	10
" Southern Breakwater					108	17	4
" Northern Breakwater					26	10	10
Botany Bay and Tributaries—Improvements—further sum					1,204	13	0
,, Training Wall					616	12	4
Port Kembla—Improvements—further sum	• • •	•••	•••		75		1
" North Bulli Co.'s Jetty—Renewal	• • •	•••	•••		977		0
" Jetty for Coaling Purposes—towards …		•••	•••	•••	1,089	3	8
"Relaying Railway Line to Unanderra—towa	rds	•••		•••	3,220		1
Tathra Wharf—Extension—further sum	•••		•••	• • •	911		4
Kogarah Bay—Reclamation			•••	•••		14	8
Jetty—Uhr's Point Horseshoe Bend—Embankment		•••		• • •		13	5
	•••	•••	•••	•••	423		5
Puckeridge's Whart—Reclamation at Lord's Road	•••	•••	• • •	•••	2	16	0
				1 Martin			
						1.7	-
				52	15,097	13	8
Less Transfer A/cNambucca River					1	0	0
				_			
TOTAL	•••	***		£	*15,096	13	8
				-			
				1		6.7.4	

\* See page 57.

### PUBLIC BUILDINGS-SCHEDULE.

DETAIL Statement of Expenditure (supplied by the Department of Public Works) during the year ended 30th June, 1914.

HEAD	OF	SERVIO	CE.					Expendi	TURE.
COLUMN RODUL								£	12.4
COURT-HOUSES-							2 auto	£	s. d
Boomi-Erection								237	10 0
Wellington-Towards Erection					•••		s	69	0 10
Minor Works-Erection, Addition	ns, and	l Renewa	ls		•••		***	12	6 10
				• • • •			~		
INSTITUTIONS FOR THE INSANE-									
Parramatta—Additions—further	sum			-				34	12 5
Kenmore—Additions—further sur									10 6
Morriset—further sum								34	0 6
Darlinghurst—Reception House—	-Impro	ovements						0	9 6
Rydalmere—Additions—towards								0	4 10
Newcastle-Improvements-towa	rds							22	17 10
Gladesville—Additions							•••	54	4 0
Rabbit Island—Additions		/			···	•••		11	16 5
BENEVOLENT ASYLUMS-									
Rookwood—Additions—further s	um							2	10 2
				•					
Carried forward							£	485	3 10

# PUBLIC BUILDINGS—SCHEDULE—continued.

HEAD	OF SE	RVICI	E.	1.000	NET PERCENT	ALTAN SALA	ALLOW HUNG	Expendi	TUR	E.
Brought forward		10 1 0 10 1 0		•••			£	£ 485	s. 3	d. 10
Special Items-					TANK!					
National Library—Further sum								4	15	8
Public Works Buildings-Electric	Lightin	ng					11	48	12	1
Parliamentary Buildings—Improve	ments					•••		9	16	0
Lithgow Testing House								2	4	
Mount Kosciusko Buildings	•••	*				•••		123	2	8
Motor Garage and Workshops								2,034	7	0
Minor Works-Erections, Addition	ns, Ren	ewals						37	15	5
Temporary Offices—Improvements								663	16	6
Works Department—Testing Office							•••	366	16	0
Advance to Officers-Unadjusted						***		4	15	0
			~							
Total				•••				£*3,78	14	4

\* See page 57.

### PUBLIC INSTRUCTION DEPARTMENT. EQUIPMENT AND MINOR WORKS—SCHEDULE.

DETAIL Statement of Expenditure (supplied by the Department of Public Instruction) during the year ended 30th June, 1914.

			HEAT	OF S	ERVI	CE.				Амоц	UNT.
In ai	d of Buil	dings (						1997.7		£ 1,488	s. 1 1
State E	Children State, Mi	n Relie ttagong	ef Dep 3	artmen 	t—Brid	k Bui	ildings, 	Southwo	ood	504	2
						•			- fri		
	***										
						-			/		
		Ciffeer 1.9-2	ter t					1			
								/			
							,	/			
							/				
						-1	/				
						/					
					1	/					
					/		.*:				
				1							
				/							
			/			•					
			/								
		/									
		/									
	/										
	/										
/				,							
/											
2.8			TOTAL						£ -	*1,992	4 6
									-	1002	

• See page 59.

RAILIVAIS LO PARALICELANS OF DESCRIPT J. . . 2. - : strine off of Alexies Stadau Been Libra-No. 6. 8 8 011 8 8 11 \*\*\* \*\*\* ... braiss M at milal format RAILWAYS LOAN ACCOUNT. (Act No. 4, 1910.) North were Libro-Warden to Freedile ACCOUNT CURRENT OF South Coast Line-**RECEIPTS AND EXPENDITURE** The Represents in IN THE YEAR ENDED 30TH JUNE, 1914. Freeseds or sale of Funded Strets (at 19th Bridge Arts, No 4, 1010 (1996 Sleet) ...... Introvised degreed of 41 years I doll no a relation

A. P. Patraon

### No. RAILWAYS LOAN ACCOUNT CURRENT of RECEIPTS and

### 6. ACCOUNT. (Act No. 4, 1910.) EXPENDITURE in the Year ended 30th June, 1914.

DI. ACCOUN	I COMMENT OF	RECEILIS and	EXPENDITURE in the Year ended 30th June, 1914
PARTICULARS OF RECEIPTS.	Amount.	Total,	PARTICULARS OF EXPEND
To Receipts :	£s.d.	£ s. d.	By Payments on account of the undermentioned Service
Repayments on account of Expenditure, previous years ;	unun anti anti anti anti anti anti anti ant		
Sydney to Granville		1,365 15 1	
No. 6.		1,000 10 1	Duplications-
Western Line- Emu Plains to Blaxland Mount Victoria to Dargan's	$\begin{array}{cccccccccccccccccccccccccccccccccccc$	254 5 3	Southern Line- Picton to Goulburn Cullerin to Harden
Northern Line- Gosford to Newcastle Waratah to West Maitland West Maitland to Murrurundi TMARADO TADODOA	$1,813 14 6 \\ 143 1 4 \\ 1,395 13 3$	3,352 9 1	Northern Line- Waratah to West Maitland West Maitland to Murrurundi
South Coast Line— Sydney to Sydenham Junction	RECIEL	1 12 8	Tristers ass
Total Repayments to Credit of Expenditure, previous years £	IT MI	4,974 2 1	Tota Services
Proceeds of Sale of Funded Stock (in Sydney):- Under Act, No. 4, 1910 (1923 Stock)	•••••	80,478 1 1	By Repayment of balance of Advance from Consolidat Section 7, Subsection 3, of Loan (Railways) Act
To Balance on 30th June, 1913, brought forward £		2,079 2 9	
TOTAL		87,531 5 11	Тотаг
he Treasury, New South Wales, Eydney, 11th August, 1914.	A, P. PEARSON Comp	troller of Accounts.	I HEREBY certify that the above account represents th

A 262

· ·

W. A. HOLMAN, Treasurer. I HEREBY certify that the above account represents the actual receipts and expenditure of the Treasurer on account of the Railways Loan Account during the year encled 30th June, 1914, and is in accordance with the requirements of the Audit Act, 1902, Section 58. Given under my hand, this 21st day of September, 1914. F. A. COGHLAN, Deputy Auditor-General.

69

.

Dr.

Cr.

	and the second	Cr.
DITURE.	Amount.	Total.
rices, viz. :—	£ s. d.	£ s. d.
)		
£ s. d.	•	
$\dots \qquad \dots \qquad 3,000  0  0 \\ \dots \qquad \dots \qquad 3,531  5  11$		•
1. 39. 10 <del></del>	6,531 5 11	
3,000 0 0 3,000 0 0	an an Ariana Multi an Ariana Ariana	
	6,000 0 0	n - Strange
B. ASPERD	i ten	
£-		12,531 5 11
dated Revenue Account under ct No. 4, 1910	·····	75,000 0 0
	ra a d'Espara Pro	ine internation
£	······	87,531 5 11
	W. A. I	HOLMAN,

F. A. COGHLAN, Deputy Auditor-General.

62 \*

2

# CONTINUES (Apr. Mo. 4, 1010.)

A start of the start where a start of the start where the start of the

23		
Actor	A INTER	MARTICULAR OF EXTERNATION.
5 4 3	1. s 3.	. The anti-multi base is marked and in the superior of the sup
		a Physinents on mount of the andorransioned Berritery, vic
	•	Roybientions. 2
		Semilaren 25an - Batan Italiaren 2000 2.1
	11 4 100,0	Collocia Galineia de Line de la companya
		West Markand in Ihrrangunti
	4 0 0003	
11 3 16 st ·		the second se
		allow innead, encered perchiland & mak encerts to bunded to traincourt
3 0		THE I WE COL (MARCHE) and I and a second of a second of a second se
11.0 1:19		Town
11512.00 1000		

1) To ferrere a surrer l'a fit for tothing on h to shall one four to share the structure of the Marson in the fit of the tothing of the structure of the struct

.Te: Receipts :---

W.T

Freeerik of Sole of Inarribed Steels (in Londay) ----Under Act, No. 20, 1918 (2012-03 Steel)

PARTICULARS OF RECEIPTS.

No. 7.

# RAILWAYS LOAN ACCOUNT, 1913. (Act No. 20, 1913.)

### ACCOUNT CURRENT

OF

# RECEIPTS AND EXPENDITURE

### IN THE YEAR ENDED 30TH JUNE, 1914.

, Milling the second second second and T

72

# No. RAILWAYS LOAN

ACCOUNT CURRENT of RECEIPTS and EXPENDITURE in the Year ended 30th June, 1914 Dr. TOTAL. AMOUNT. PARTICULARS OF RECEIPTS. £ s. d. £ s. d. By Payments on account of the undermentioned Service To Receipts :---Duplications--Proceeds of Sale of Inscribed Stook (in London) :-Under Act, No. 20, 1913 (1942-62 Stock) ... 2,791,913 16 0 ...... ... ... ... ... Main Suburban Line---Sydney to Granville ... 18.9. Southern Line-Picton to Goulburn .... ... Goulburn to Cullerin ... ... Cullerin to Harden ... ... Harden to Cootamundra ... ... WJIAN SY 1A ACCOUNT, 1913. he was the 1918.) Western Line-Emu Plains to Blaxland ... ... Blaxland to Valley Heights ... ... Bowenfels to Bathurst ... ... ACCOUNT CURRE Bathurst to Orange ... .... 80.07 Northern Line-RECEI TURE NHEXH Hornsby to Gosford ... ... Gosford to Newcastle ... ... Waratah to West Maitland ... West Maitland to Murrurundi ... IN THE YEAR ENDED BOR JUNE, 1914 South Coast Line-Sydney to Sydenham Junction ... Waterfall to Otford ... ... .... ... Otford to Wollongong ... ... Rolling Stock .... ... ... .... **Total Services** .... ... By Balance on 30th June, 1914, carried forward Тотаь... ... 2,791,913 16 0 ... \*\*\*\*\*\*\*\*\* £ TOTAL A. P. PEARSON, Comptreller of Accounts, The Treasury, New South Wales, Sydney, 11th August, 1914.

> Audit Act, 1902, Section 58. Given under my hand, this 21st day of September, 1914.

PARTICULARS OF EXPENDI

7. ACCOUNT, 1913 (Act No. 20, 1913).

73

...

...

...

...

....

...

...

...

...

...

...

....

...

...

...

Cr

			12			Cr.
ITUI	RE.				Amount.	TOTAL.
					£ s. d.	£ s. d.
es, vi	z. :—					-Land Andrews
		£	8.	d.	Visita and a star	and the second second
					and the set	
					12,852 14 5	
		219,33	8 11	5		
•		1,27	7 8	8		Sector States
	•••	381,68 47,79	9 0 0 9	7 5		•
	14-				650,095 10 1	
			1 0	0		
•••		36,75	$\begin{array}{ccc}1&2\\9&15\end{array}$	0		
	•••	8,76	9 16 8 8	10		
•••	•••				89,869 2 4	
••		2 95	0 0 3 4	4		
•••		2,95 193,28 71,80	6 3	9 9		
•••		71,80	1 13	0	268,041 1 3	
					and the second second	
		111,03	8 18	5		
•••	•••	213,98 5,30	$   \begin{array}{c}     3 & 10 \\     1 & 12   \end{array} $	$\frac{2}{3}$		
	-				330,324 0 10	1,351,182 8 11
					1	
••			•••	••••		434,724 8 1
				£		1,785,906 12 0
				1		
						1999
••				£		*1,006,007 4 0
				£		2,791,913 16 0
				-	1 ( 199 )	
	West party and					

'See Inge 142.

W. A. HOLMAN, Treasurer.

I HEREBY certify that the above account represents the actual receipts and expenditure of the Treasurer on account of the Railways Loan Account, 1913, during the year ended 30th June, 1914, and in accordance with the requirements of the Audit Act 1902 Section 50

F. A. COGHLAN,

# OUNT, 1918 (Act No. 20, 1918).

075		A LEAST AND A LEAS
Terat	AMERAA	PAUSIGURALS OF EXTENDITURS.
5 .s Q	A an A	nyment i an account of the modermentioned developed developed developed also -
		Main Suburber Shaw
	13,300 14 5	Egelmente Cressellio
	and solution	Stanik ton Mine-
•	eta,015 10 1	Picton to Goalbara 219,233 11 5 Galbara to Goalbara $219,233$ 11 5 Galbara to Endon $231,095$ 0 7 Marden to Costanuadra $47,290$ 9 3
	1 61 201000	
	•	Receive Land
	1 C 238,68	Bara Phains to Phashad 25,201 3 5 Maxhand to Valloy Haightin 26,250 15 0 Mowandals to Datago
		Northern King .
	C I D(5,991	Hernahr to Storbad
	01'0 118,000	Sydney (a Fydenham Junction as 111,000 18 5 Wateriell to Otherd 218,033 10 17 Otherd to Weilengong 2,201 13 1
11 8 201,100,1		
1 8 187,014		the me and the second of the second s
0 21 204/07,	P	the and
		a Inswich forming 1911
O LI GLELEY		2 ANTOR
201010	I.I. X	
Teamon		

7.3

1

.

No. 8.

# THE GENERAL LOAN ACCOUNT.

ACCOUNT CURRENT

OF

# RECEIPTS AND EXPENDITURE

# IN THE YEAR ENDED 30TH JUNE, 1914.

# No

# THE GENERAL

#### ACCOUNT CURRENT of RECEN

8.

# LOAN ACCOUNT.

	EXPENDITURE in the Year ended 30th June, 1914.		Cr.	
OTAL.	PARTICULARS OF EXPENDITURE.	Amount.	TOTAL.	
s. d.	By Payments on account of the undermentioned Services, viz. :	£ s. d.	£ s.	d.
347 4 8	Act 54 VICTORIA No. 33. Sewerage Branch— Completion of Western Suburbs Sewerage Scheme (Schedule B of Act 54 Vic. No. 17)	- tiyami) siic	14 740 0	10
	of Act 54 Vic. No. 17)		14,749 2	10
	Act No. 42, 1899. Harbours and Rivers— Richmond River Improvements	••••••••••••••••••••••••••••••••••••••	250 0	0
	Аст No. 14, 1903. Miscellaneous— For the purpose of the Darling Harbour Wharves Resumption Act, 1900—further sum		83 11	1
	Аст No. 36, 1905.	ne not s		
525 6 8	Secretary for Lands— Loan to Pastures Protection Boards, under Act No. 111, 1902, for the purchase of Wire-netting or other material and plant for the Destruction of Rabbits		8,260 2	9
	Railway Construction— Central Railway Station and Approaches, Surplus Land, Re- sumptions and Costs—further sum		35 12	6
12 5 6	Sydney Water Supply— Catchment Area, Land Resumptions and Costs—further sum		101 12	8
	Act No. 39, 1906. Sydney Water Supply— Improvements to the Sydney Water Supply and Storage Dam,	All and the second second	la gapie and	
	Cataract River, including Land Resumptions—further sum		44 5	11
215 8 7	Act No. 59, 1906. Water and Drainage and Artesian Wells (Amending) Act of 1906		7,336 10	9
	Acr No. 19, 1907. Lands— For the Purchase of Wire-netting or other material and plant			
660 5 7	No. 111, 1902—further sum	······································	5,243 14	3
471 5 1	Railway Construction— Bogan Gate to Bulbodney—further sum		10 0	0
531 16 1	Carried forward £		36,114 12	9

Dr.

PARTICULARS OF RECEIPTS.	AMOUNT.	TOTAL.		
To Repayments to Credit of the undermentioned Votes, previous years, viz. :	£ s. d.	£ s. d.		
Act 54 VICTORIA No. 33. Sewerage Branch— Completion of Western Suburbs Sewerage Scheme (Schedule E of Act 54 Vic. No. 17)	3	647 4 8		
ORNERAL LOLN ACCOUNTS.	TIN			
Act No. 36, 1905. Secretary for Lands— Loan to Pastures Protection Boards, under Act No. 111 1902, for the Purchase of Wire-netting or other materia and plant for the destruction of Rabbits	1	7,525 6 8		
Sydney Water Supply— Catchment Area, Land Resumptions and Costs—further sum		12 5 6		
Аст No. 59, 1906. Water and Drainage and Artesian Wells (Amending) Act of 190	6	215 8 7		
Act No. 19, 1907. Lands— For the purchase of Wire netting or other material and plan for the Destruction of Rabbits, under section 30 of Ac No. 111, 1902—further sum		3,660 5 7		
Railway Construction— Bogan Gate to Bulbodney—further sum		4,471 5 1		
		16,531 16 1		

.

... ...

the re-alignment of streets and erection of buildings ....

Pyrmont ... ... ... ... ... ....

PARTICULARS OF RECEIPTS.

To Repayments to Credit of the undermentioned Votes, previous

Improvement of Observatory Hill Resumed Area, including

Resumption of land at Jones Bay, and at Darling Island,

Brought forward

Dr.

years, viz. :--

Resumed Properties Branch--

Sydney Harbour Trust-

Аст No. 43, 1910.

Railways-

#### GENERAL LOAN ACCOUNT CURRENT of RECEI

£

AMOUNT.

......

£ s. d.

	79		
RECEIPTS and	EXPENDITURE in the Year ended 30th June, 1914-continued.		Cr.
Total.	PARTICULARS OF EXPENDITURE.	Amount.	Total.
£ s. d.	By Payments on account of the undermentioned Services, viz. :	£ s. d.	£ s. d.
16,531 16 1	Brought forward £		36,114 12 9
	Аст No. 43, 1910.		Sector Ale reference
	Resumed Properties Branch—		
2,723 13 5	Improvement of Observatory Hill Resumed Area, including the Re-alignment of Streets and Erection of Buildings/		2,936 17 0
	Sydney Harbour Trust—		
1,313 5 1	Resumption of Land at Jones Bay, and at Darling Island, Pyrmont		33,891 18. 4
	Railways-		
540 1 8	Towards construction of Flemington to Belmore, and Wardell- road to Glebe Island and Darling Island Railways		64,537 9 9
	Railway Construction-		1
12,578 13 4	North Coast Railway (Maitland to South Grafton)—further sum Lockhart to Clear Hills—further sum Moree to Mungindi—towards	$\begin{array}{rrrrrrrrrrrrrrrrrrrrrrrrrrrrrrrrrrrr$	14 150 11 4
	Sewerage Construction—		14,178 11 4
828 4 10	Metropolitan Sewerage and Stormwater Channels generally— further sum	998	
	Long Bay Ocean Outfall—further sum	922 4 10	931 14 - 6
and the second	Water Supply		551 14 0
183 8 6	Country Towns Water Supplies—further sum		183 8 6
	Hunter District Water Supply-		Terrelat opening
128 12 10	Additional Pumping Plant at Walka, and Improvement in Filter Beds, &c		588 17 4
	Metropolitan Board of Water Supply and Sewerage—		
Same a	Water Supply		marine the
2,503 11 1	General Reticulation, Inprovements, Land, Buildings, Canal Works, &c., and for other purposes—further sum Sydney Water Supply—Amplification	$50 \ 0 \ 0 \\ 4,955 \ 15 \ 2$	$5,005\ 15\ 2$
Sand Same	Hunter District Water Supply and Sewerage Board-		and Sector 1
0 19 11	Water Supply-		
37,332 6 9	Newcastle Reservoir, New Machinery for Pumping Station Carried forward £		$\begin{array}{cccccccccccccccccccccccccccccccccccc$
		•••••	158,391 10 0

Towards construction of Flemington to Belmore, and Wardell-540 road to Glebe Island and Darling Island Railways ... ..... Railway Construction-North Coast Railway (Maitland to South Grafton)-further 12,067 19 1 510 14 3 12,578 Sewerage Construction-Long Bay Ocean Outfall—further sum ... ... ... ... 828 Water Supply-Country Towns Water Supplies-further sum ... ... ... 183 Hunter District Water Supply-Additional Pumping Plant at Walka, and Improvement in 128 Filter Beds, &c. ... ... ... ... ... ... Metropolitan Board of Water Supply and Sewerage-Water Supply-General Reticulation, Improvements, Land, Buildings, Canal Works, &c., a l for other purposes-further sum... 50 0 0 Sydney Water Sup ly Amplification ... ... ... 2,453 11 1 2,503 Hunter District Water Supply and Sewerage Board-Newcastle Reservoir-New Machinery for Pumping Station ...

£ .....

Carried forward... ... ...

PARTICULARS OF RECEIPTS.

Dr.

#### GENERAL LOAN ACCOUNT CURRENT of RECEIPTS and

AMOUNT.

TOTAL.

81

and	harming it often in the reat chard both o une, 1011-continued.	, Cr.
	PARTICULARS OF EXPENDITURE. AMO	DUNT. TOTAL.
d. 9	By Payments on account of the undermentioned Services—continued. £ Brought forward £	s. d. £ s. d. 158,391 10 0
	Act No. 25, 1911-	
	Resumed Properties Branch—         For the erection of Workmen's Dwellings         Sydney Harbour Trust—	18,000 0 0
8	Towards Construction of Works generally, and for the Improvement of the Port—further sum	15 13 6
0	Railways— Towards Construction of Flemington to Belmore, and Wardell- road to Glebe Island and Darling Island Railways—fur-	
9	Tramways—	186 5 0
	Electrification of Newcastle Tramways, and the Completion of the Conversion of the Ashfield-Burwood-Mortlake Line	452 13 2
	Railway Construction—       North Coast Railway (Maitland to South Grafton)—further         sum         6,626         Cooma to Bombala—further sum         13,747	
	Moree to Mungindi—further sum           60           Forbes to Stockinbingal            835           Parkes to Peak Hill            985	$ \begin{array}{c ccccccccccccccccccccccccccccccccccc$
	Barellan to Mirrool            12,907           Dunedoo to Coonabarabran            35           Muswellbrook to Merriwa            225	$ \begin{array}{cccccccccccccccccccccccccccccccccccc$
0	Land Resumptions for Authorised Railways         2,766         Tramway Construction—             Tramways generally	$\begin{array}{c ccccccccccccccccccccccccccccccccccc$
1	Sewerage Construction — Long Bay Ocean Outfall—further sum	
6	Water Supply— Country Towns Water Supplies—further sum	and the second second second second second
	Water Conservation—For the Construction of Works under the Barren Jack Dam and Murrumbidgee Canals Construction Act, 1906For the Construction of Works under the Murrumbidgee Irrigation Act, 1910, and for the Purchase of Stock and	10 9
11		12 6 0 11
	Irrigation Scheme—to meet Compensation Claims in respect of Leasehold Areas to be appropriated for Construction of Works, and for Settlement 6,004 To meet compensation in respect of lands resumed for	1 1
	Construction of Burrinjuck Storage Reservoir 8,283	18 0 49,450 3 3
8	Carried forward £	274,711 16 9

To Repayments to Credit of the undermentioned Votes, previous	£s.d.	£ s. d.	
years, viz. :	a 5. u.	37,332 6 9	
Brought forward £			
т No. 25, 1911—		and the second	A
		Te anni 200	
Sydney Harbour Trust—		een. Ind	
Towards Construction of Works generally, and for the Improvement of the Port—further sum		6 1 8	
Railways-		and the second of the	2
Towards Construction of Flemington to Belmore and Wardell- road to Glebe Island and Darling Island Railways— further sum		996 9 9	
Railway Construction— North Coast Railway (Maitland to South Grafton)—further	6.000 t 1 1		
sum Cooma to Bombala—further sum	$\begin{array}{cccccccccccccccccccccccccccccccccccc$		
Moree to Mungindi—further sum	$\begin{array}{cccc}105&0&0\\760&2&11\end{array}$		
Forbes to Stockinbingal—further sum Parkes to Peak Hill—further sum	683 17 3		0
Tullamore to Tottenham—further sum Barellan to Mirrool	<b>4,100</b> 0 0 4,000 0 0		
Dunedoo to Coonabarabran	89 7 9	Barlow and the	
Muswellbrook to Merriwa	306 6 7	in the second	
The many of Constant is a	The second s	31,099 8 0	
Tramway Construction— Tramways generally		1,157 19 0	
Sewerage Construction—	V		
' Long Bay Ocean Outfall—further sum		355 3 1	2
Water Supply-		399 13 6	1
Country Towns Water Supplies-further sum			
Water Conservation— For the Construction of Works under the Barren Jack Dam		Sector States	
and Murrumbidgee Canals Construction Act, 1906 For the Construction of Works under the Murrumbidgee	844 7 4		
Irrigation Act, 1910, and the Purchase of Stock and Establishment of Nurseries	1,904 6 6		
Murrumbidgee Irrigation Area—for the Acquisition and Disposal of Lands for Settlement Purposes	17,261 9 1	20.010 0.11	
	*	20,010 2 11	
the second s			1
· Control Control		91,357 4 8	1
Carried forward £	**************	51,001	3

EXPENDITURE in the Year ended 30th June, 1914-continued.

Cr.

Dr.

X

#### GENERAL LOAN ACCOUNT CURRENT of RECEIPTS and

EXPENDITURE in the Year ended 30th June, 1914-continued.

DF. OILLEITAL LOAN ACCO	a state of the sta	or resources and
PARTICULARS OF RECEIPTS.	Amount.	TOTAL.
To Repayments to Credit of the undermentioned Votes, previous years, viz.:— Brought forward £ Acт No. 25, 1911—continued.		£ s. d. 91,357 4 8
Miscellaneous :		22 16 3
Industrial Undertakings:	$\begin{array}{r} 123 \ 14 \ 10 \\ 128 \ 3 \ 10 \\ 1,902 \ 14 \ 7 \end{array}$	2,154 13 3
Water Supply— General Reticulation, Improvements, Land, Buildings, Canal Works, &c., and for other purposes—further sum		0 12 9
Sewerage— Construction and Ventilation of Sewers generally, Land, Buildings, &c., and for other purposes—further sum		69 19 7
Hunter District Water Supply and Sewerage Board— Water Supply— Extension of Reticulation—further sum Sewerage— Extensions and Reticulations—further sum		1 3 10 0 16 11
Acт No. 13, 1912. Railway Construction— North Ccast Railway—further sum Moree to Mungindi—further sum Lockhart to Clear Hills—further sum Tramway Construction— Tramways generally	151 16 3	1,070 3 2 87 6 11
Acr No. 57, 1912. Resumed Properties Branch Improvement of Observatory Hill Resumed Area, including the re-alignment of streets, and erection of shops, dwellings and other buildings Sydney Harbour Trust Towards Construction of Works generally, and for the improve ment of the Port	· · · · · · · · · · · · · · · · · · ·	461 11 10 1,020 19 4
Carried forward	e	96,247 8 6

EX	PENDITURE in the Year ended 30th June, 1914—continuea.		01.
	PARTICULARS OF EXPENDITURE.	AMOUNT.	Total.
1 .	By Payments on account of the undermentioned Services—continued.	£ s. d.	£ s. d.
2	Brought forward £		274,711 16 9
£	Miscellaneous— New Public Abattoir at Homebush Point—further sum		28 9 7
	Industrial Undertakings—	705 14 11	
	State Brickworks, Homebush Bay—establishment State Brickworks, Homebush Bay—to provide means of delivery State Brickworks, Botany—establishment	$\begin{array}{rrrrrrrrrrrrrrrrrrrrrrrrrrrrrrrrrrrr$	
	State Brickworks, Botany—to provide means of delivery State Lime Quarry—establishment Kiama (No. 1) State Metal Quarry and Steamer—establishment Kiama (No. 2) State Metal Quarry—establishment	$\begin{array}{rrrrrrrrrrrrrrrrrrrrrrrrrrrrrrrrrrrr$	
1	Metropolitan Board of Water Supply and Sewerage—	Proto and P	5,854 17 9
	Water Supply— General Reticulation, Improvements, Land, Buildings, Canal Works, &c., and for other purposes—further sum	······	0 15 2
	Sewerage— Construction and Ventilation of Sewers generally; Land, Buildings, &c., and for other purposes—further sum		1,033 0 0
	Hunter District Water Supply and Sewerage Board— Water Supply— Extension of Reticulation—further sum		1 19 8
1	Sewerage— Extensions and Reticulation—further sum		23 4 0
	Act No. 13, 1912. Railway Construction— North Coast Railway—further sum Lockhart to Clear Hills—further sum Moree to Mangindi—further sum	309 16 9 153 2 11	en e
	Tramway Construction— Tramways generally		889 2 8 286 3 10
1	Acr No. 44, 1912. Water Act—Works		23,299 11 10
	Act No. 57, 1912. Resumed Properties Branch— Improvement of Observatory Hill Resumed Area, including	c c	
	the re-alignment of streets and erection of shops, dwellings and other buildings		58,139 10 6
	Sydney Harbour Trust— Towards Construction of Works generally, and for the improve ment of the Port	. 1,765 19 7	
	Towards Resumption of Australian Gaslight Company's pre- mises, Darling Harbour, and adjacent additional area		- 15,764 0 10
	Carried forward	ε	380,032 12 7
	5793—L	-	

Cr.

# GENERAL LOAN ACCOUNT CURRENT of RECEIPTS and EXPENDITURE in the Year ended 30th June, 1914-continued.

Dr. GENERAL LOAN ACCOU	NT CURRENT (	of RECEIPTS and	EXPENDITURE in the Year ended 30th June, 1914-conti
PARTICULARS OF RECEIPTS.	Amount.	TOTAL.	PARTICULARS OF EXPENDITURE.
To Repayments to Credit of the undermentioned Votes, previous years, viz : Brought forward £	£ s. d.	£ s. d. 96,247 8 6	By Payments on account of the undermentioned Services—co Brought forward
Acr No. 57, 1912—continued.	A Destruction		Act No. 57, 1912—continued.
Railways— Additions to Railway Lines, Stations, and Buildings, and for other purposes	134 11 4		Railways— Rolling Stock to meet additional traffic requirement Equipment of New Lines
Towards Construction of Flemington to Belmore and Wardell- road to Glebe Island and Darling Island Railways— further sum	1,224 7 2	1,358 18 6	Additions to Railway Lines, Stations, and Buildings, other purposes
	N alls		Towards Construction of Flemington to Belmore and road to Glebe Island and Darling Island Ra further sum
Tramways— Additions to Lines, Workshops, and Buildings, Duplication of Lines, and for other purposes	• •	526 5 5	Tramways— Additions to Lines, Workshops, and Buildings, Dupli Lines, and for other purposes
			Rolling Stock to meet expansion of Traffic, and equi New Lines
			Towards Additional Power-house to meet expansion of
Registrar-General's Office— Additional Accommodation		2 1 11	Registrar-General's Office— Additional Accommodation
Public Works and Services— Railway Construction— Railways (per Schedule see page 102) Tramway Construction—		6,758 11 1 12,322 12 10	Public Works and Services— Railway Construction— Railways ( <i>per Schedule</i> , see page 101) Tramway Construction— Tramways generally—further sum
Tramway generally-further sum Water Conservation, Irrigation, Water Supply, Sewerage and			Water Conservation, Irrigation, Water Supply, Sewe
Drainage (per Schedule see page 104)		6,217 5 3	Drainage (per Schedule, see page 103) Harbours and Rivers (per Schedule, see page 105) .
<ul> <li>Harbours and Rivers (per Schedule see page 106)</li> <li>Miscellaneous—</li> <li>New Public Abattoir, Freezing Houses, and other Works,</li> </ul>		4,412 4 6 9,218 16 <sup>3</sup>	Miscellaneous New Public Abattoir, Freezing Houses, and other at Homebush Point-further sum
at Homebush Point-further sum		9,210 10 0	Sydney Harbour Bridge-towards
Industrial Undertakings (per Schedule see page 108)		6,999 13 8	Industrial Undertakings (per Schedule, see page 107) .
Works, Buildings and Services (to be recouped by payment from Public Works Fund over a period of ten years) (for detail state- ment see page 110)		6,381 18 2	Works, Buildings, and Services (to be recouped by paym Public Works Fund over a period of ten years); f statement see page 109
Public Instruction— School Buildings, Teachers' Residences and other Buildings, School and Residence Sites, Additions, &c.—special vote— (to be recouped by payment from Public Works Fund over a period of ten years)		233 12 11	Public Instruction— School Buildings, Teachers' Residences and other H School and Residence Sites, Additions, &c.—speci (to be recouped by payment from Public Works Fu period of ten years)
		150,679 9 0	

```
Cr.
```

		<b>U</b>
	Amount.	Total.
ntinued. . £	and the second second	£ s. d. 380,032 12 7
ats, and  and for 	114,116 5 11 5 16 2	
Wardell- lways— 	38,565 5 10	152,687 7 11
eation of	31,482 8 3	
 Гraffic	1,611 11 7	101,425 1 4
• •••		3,966 1 3
		6,942 7 9 13,589 6 8
age and 		$\begin{array}{rrrrrrrrrrrrrrrrrrrrrrrrrrrrrrrrrrrr$
Works,	$\begin{array}{cccccccccccccccccccccccccccccccccccc$	29,805 14 2
.a		29,805 14 2 35,023 11 0
ent from or detail		60,679 6 2
aildings, al vote— ad over a	Straight states it	14,966 19 3
£		850,886 13 5

-	-	
1		22
	U	

#### GENERAL LOAN ACCOUNT CURRENT of RECEIPTS and

EXPENDITURE in the Year ended 30th June, 1914-continued.

Dr.	GENERAL LOAN ACCOU	UNI COMMENT	or maximin is and	EXPENDITORE In the real ended soon suite, 1511 - conton
PARTICULARS OF	RECEIPTS.	' Amount.	Total.	PARTICULARS OF EXPENDITURE.
Brought forward	£	£ s. d.	£ 5. d. 150,679 9 0	By Payments on account of the undermentioned Services-conta Brought forward
				Act No. 5, 1914 Colonial Secretary Meat Distributing Depôt, PyrmontExcavations, Buil and Fittings Meat Distributing Depôt, PyrmontRailway Works, incl Platform and Awning, Completion of Roads, &c. State BakeryEstablishment
				Housing Board— For the Purchase or Resumption of Land for the erect buildings and the construction of Works, and for costs and expenses under the Housing Act, 1915 amount to be carried to the Housing Fund const under the said Act
				Resumed Properties Branch— Improvements of Observatory Hill Resumed Area, and en- of Workmen's Dwellings, &c Sydney Harbour Trust— Towards Construction of Works generally, and for th provement of the Port Purchase of Stores and Materials which cannot proper charged to Appropriations of Parliament until and issued for use—the amount to be carried to Special D Account (Sydney Harbour Trust Store Advance Acc —further sum
				Railways— Rolling Stock to meet additional Traffic requirement Equipment of New Lines Additions to Railway Lines, Stations, and Buildings, a other purposes Towards construction of Flemington to Belmore and W road to Glebe Island, and Darling Island Raily further sum
				Tramways—         Additions to Lines, Workshops, and Buildings, Duplicat         Lines, and for other purposes         Rolling Stock to meet Expansion of Traffic and Equipm         New Lines         New Lines         Additional Power-house to meet expansion of Traffic         Railways and Tramways—         Purchase of Railway and Tramway Stores and Materials         cannot properly be charged to Appropriations of         ment until actually issued for use—the amount         carried to Special Deposits Account (Railway
Carried forwa	ard	£	150,679 9 0	Advance Account)—further sum Carried forward

```
Cr.
```

-continued.		Ur.
in a star	Amount.	TOTAL.
– continued. £	£ s. d. 	£ s. d. 850,886 13 5
s, Buildings,	19,852 3 3	
	1,492 4 9 9,085 0 0	30,429 8 0
e erection of nd for other t, 1912—the l constituted		20,000 0 0
, and erection		4,834 10 5
for the im-		421,273 14 4
ecial Deposits nce Account)	· · · · 15	5,000 0 0
rements, and lings, and for  and Wardell l Railways—	548,000 0 0 616,427 17 9	
 Duplication of  Equipment of	E 242,663 4 3	1,486,270 12 1
: uffic,	$\begin{array}{c} 240,446 & 0 & 9 \\ 146,357 & 18 & 4 \\ \hline \end{array}$	629,467 3 4
aterials, whiel ons of Parlia amount to b Railway Stor 	 e	170,000 0 0
	E	3,618,162 1 7

#### GENERAL LOAN ACCOUNT CURRENT C D T

Dr.	GENERAL LOAN ACCO	UNT CURRENT	of RECEIPTS and	EXPENDITURE in the Year ended 30th June, 1914-contra
11.01	PARTICULARS OF RECEIPTS.	Amount.	Total.	PARTICULARS OF EXPENDITURE.
		£ s. d.	£ s. d.	By Payments on account of the undermentioned Services
A	Brought forward		150,679 9 0	Brought forward
				Act No. 5, 1914—continued.         Mark Construction—         Mark Construction—         Parkets to Peak Hill—further sum         Calong to Burrowa—further sum         Endogs to Stockindigad—further sum         Waga Wagga to Tumbarumba—further sum         Moree to Mungindi—further sum         Maswellbrook to Merriwa—further sum         Market to Moreio         Generach to Dorrigo—further sum         Barnelan to Botany—towards         Barnedman towards Hillston—towards         Barnedman towards Hillston—towards         Barnedman towards Hillston—towards         Barnedman towards Hillston         Contry Construction—         Tamways generally—further sum         Mark on Besurptions for Authorised Railway—further         Mark on Burrowards Hillston—towards         Mark on Markers         Mark on Markers Supply—further sum         Marker Supplies         Contry Towns Stere Supply—Additional Punpt
	Carried forward £		150,679 9 0	Carried forward
*****			Provide and the second of the second s	All the second s

tinued.

Cr.

.

nued.	and the second s	Ur.
	) ST -	
	AMOUNT.	TOTAL.
-continued.	£ s. d.	£ s. d.
£		3,618,162 1 7
	100.001 0.0	
	499,094 9 8 88,649 6 1	
	77,876 1 7	
···· ···	$\begin{array}{rrrrrrrrrrrrrrrrrrrrrrrrrrrrrrrrrrrr$	
	109,881 7 11	
••• •••	$\begin{array}{rrrrrrrrrrrrrrrrrrrrrrrrrrrrrrrrrrrr$	
•••• •••	124,882 10 5	
	$\begin{array}{rrrrrrrrrrrrrrrrrrrrrrrrrrrrrrrrrrrr$	
···· ···	1,279 14 10	
	3,754 16 8 14,449 19 7	
•••• •••	1,549 19 7	
•••• ••••	542 6 2	
	$\begin{array}{rrrrrrrrrrrrrrrrrrrrrrrrrrrrrrrrrrrr$	
	3,097 7 4	
••• •••	$\begin{array}{cccccccccccccccccccccccccccccccccccc$	
er sum	564 0 1	1 950 051 10 9
		1,256,651 16 2 89,890 15 9
C 11	1500 14 0	
further sum further sum	$\begin{array}{rrrrrrrrrrrrrrrrrrrrrrrrrrrrrrrrrrrr$	
	25,470 16 5	
	119,480 19 7	
		184,694 13 9
sum ng Plant at	233, <b>3</b> 50 0 8	
ther sum	4,963 1 1	
	265 3 4	238,578 5 1
		200,010 0 1
er sum	34,893 3 10	
edging and	56,438 4 8	
Appliances	50,303 7 0	
s	$\begin{array}{rrrr}0&2&6\\3,748&18&4\end{array}$	
-Extension	128,900 12 5	074 004 0 0
r works at		274,284 8 9
	63,633 14 5	And the second
	6,987 7 0	70,621 1 5
	2,183 3 1	
••• •••	$\begin{array}{rrrrrrrrrrrrrrrrrrrrrrrrrrrrrrrrrrrr$	
	98 11 1	
um further sum	3,429 1 11 2,925 13 0	
sum	1,570 12 9	
al and Stock	$\begin{array}{rrrrrrrrrrrrrrrrrrrrrrrrrrrrrrrrrrrr$	Ser l'and
•••• •••	55,017 4 2	
	16,000 0 0	155,433 2 4
£		5,888,316 4 10
and a grant of the second s	- Del -+	A STATE OF A

## GENERAL LOAN ACCOUNT CURRENT of RECEIPTS and

Dr. GENERAL LOAN ACCOUL	NT CURRENT of RECEIPTS and	EXPENDITURE in the Year ended 30th June, 1914—continued.	Cr.
PARTICULARS OF RECEIPTS.	Amount. Total.	PARTICULARS OF EXPENDITURE. AMOUNT.	TOTAL.
Brought forward £	£ s. d. £ s. d. 150,679 9 0	By Payments on account of the undermentioned Services—continued.         Brought forward          Act No. 5, 1914—continued.         Metropolitan Board of Water Supply and Sewerage—	£ s. d. 5,888,316 4 10
		Water Supply— General Reticulation, Improvements, &c.—further sum227,39827Botany Dams Resumptions22,820129Sydney Water Supply—Amplification—further sum91,7831610	342,002 12 2
		Sewerage— Construction and Ventilation of Sewers generally—further sum	219,016 18 8
		Purchase of Stores and Materials which cannot properly be charged to Appropriations of Parliament until actually issued for use—the amount to be carried to Special Deposits Account (Metropolitan Board of Water Supply and Sewerage Store Advance Account)—further sum	7,500 0 0
		Hunter District Water Supply and Sewerage Board— <i>Water Supply</i> — Extension of Reticulation—further sum 14,244 3 3 Improvements and other works—further sum 11,007 18 4	15,252 1 7
	in the first well a start	Sewerage— Extension and Reticulation—further sum	1,576 2 7
		Purchase of Stores and Materials which cannot properly be charged to Appropriations of Parliament until actually issued for use—the amount to be carried to Special Deposits Account (Hunter District Board of Water Supply and Sewerage Store Advance Account)—further sum	1,000 0 0
		Public Instruction— Miscellaneous— School Buildings, Teachers' Residences, and other Buildings, School and Residence Sites, Additions, &c213,703 5 11Farm Home for Boys, Gosford—For Building the necessary accommodation for State Children at Gosford—further sum University— New Buildings, Additions, &c 5,000 6 05,829 19 2	004 222 11 1
		Water Conservation and Irrigation Commission—         To recoup Loans Expenditure Suspense Account, being excess         expenditure to 30th June, 1913, over amount appropriated         in last year's Estimates—         On Construction         0	224,533 11 1
		Land Resumptions 157,000 0 0 For the Construction of Burrinjuck Dam, Murrumbidgee Canals, Purchase of Stock, Assisting Settlers, Payment of tenant-	264,956 14 6
		rights, &c 320,479 1 4 Land Resumptions and Compensation—Burrinjuck Storage Reservoir and Murrumbidgee Irrigation Areas 258,629 6 1	
		Construction of Railway Sidings, Yards, Bacon Factory, and Cold Storage 105 0 0	579,213 7 5
		Total Works and Services £	7,543,367 12 10
		Repayment of Loans— Funded Stock—4 per cent. Funded Stock falling due 7th Jan- uary, 1913, issued under "Funded Stock Act, 1892" (in Sydney) 7,772 0 0	
All and the set of the	Provide and prior through a second se	Sydney)         7,772       0       0         Treasury Bills for Public Works issued under Act No. 57, 1912, falling due 30th May, 1914 (in London)         750,000       0	757,772 0 <b>0</b>
Carried forward £	150,679 9 0	Carried forward	8,301,139 12 10
	· ····································	5793—M	

#### GENERAL LOAN ACCOUNT CURRENT of RECEIPTS

EXPENDITURE in the Year ended 30th June, 1914-continued.


Brought forward

...

...

Dr. GENERAL LOAN ACCOU	NT CURRENT o	of RECEIPTS and
PARTICULARS OF RECEIPTS.	Amount.	TOTAL.
in the second	£ s. d.	£ s. d.
Brought forward £		150,679 9 0
To Repayments to Credit of Votes, previous years, upon which there has been no expenditure during the year.		
ACT 19 VICTORIA Nos. 25, 38, and 40. Railways— For the completion of the Lines from Sydney to Liverpool, and from Newcastle to Maitland		103 10 6
Act 25 VICTORIA No. 19. Railways— Great Western Line from Penrith towards Bathurst		26 8 3
Act 27 VICTORIA No. 14. Railways— Extension to Goulburn		103 0 0
ACT 31 VICTORIA No. 11. Railway Works, Extension to Bathurst and Goulburn		10,000 0 0
Act 40 VICTORIA No. 12. Roads Branch— Bridges over Iron Cove Creek and Parramatta River—further sum	······	2 10 0
Act 44 VICTORIA No. 12. Tramways—Construction		270 12 6
ACT 44 VICTORIA No. 28. Railways- Sydney to Wollongong and Kiama		1,289 10 0
<ul> <li>ACT 46 VICTORIA No. 23.</li> <li>Sewerage— Southern Extension from original Sewage Farm at Shea's Creek to Webb's Grant, including Syphon, and Resumption of Land at Rusbcutters' Bay, Double Bay, and Waterloo, for Sewerage purposes</li> <li>ACT 48 VICTORIA No. 26.</li> <li>Harbours and Rivers Branch— For Providing Water Supplies for Country Towns</li> <li>Railway Branch—</li> </ul>		$127 \ 18 \ 2$ $125 \ 10 \ 0$
Grafton to the Tweed River, via Casino, Lismore, and the Brunswick, 165 miles	•	75 10 0
Act 50 VICTORIA No. 28. Sewerage Branch—Sydney Sewerage Works— Works in Progress, Contracts to be Let, and Resumption of Land		18 17 4
ACT 52 VICTORIA NO. 17. For Laying a second Pipe between Pott's Hill and Crown-street, in connection with Sydney Water Supply	ı	196 9 5
ACT 53 VICTORIA No. 23. Tramways— For Construction of Tramways—further sum Railways—		10 0 0
Meat Market at Pyrmont—To repay to the following Votes the Expenditure therefrom on account of the Erection, &c. of Darling Harbour Meat Market—Alterations, Additions and Improvements, &c	5	10,000 0 0
Carried forward		173,029 5 2

Carried forward



#### Dr.

GENERAL LOAN ACCOUNT CURRENT of RECEIPTS and

94

EXPENDITURE in the Year ended 30th June, 1914-continued.

...

...

...

Dr. GENERAL LOAN ACCOU			EATIN
PARTICULARS OF RECEIPTS.	Amount.	TOTAL.	PARTICUL
Brought forward £ To Repayments to Credit of Votes, previous years, upon which there has been no expenditure during the year, viz.—continued.	£ s. d.   	£ s. d. 173,029 5 2	Brought forward
ACT 54 VICTORIA NO. 33.			
Railways— Additions, Alterations, and Improvements to Roads, Stations,			
and Buildings, and for other purposes, including Purchase of Land required for Extending Works		22 4 9	and the second second
Harbours and Rivers— Trial Bay Harbour Works—further sum		0 6 3	
Water Conservation and Irrigation—For Surveys, Gauging of Rivers, and Construction of Various Works in connection with Water Conservation and Distribution for Agricultural,			
Pastoral, and Mining Industries, and for Domestic Use, and for the Resumption of Land in connection therewith ACT 55 VICTORIA NO. 35.	······	39 10 2	
Public Instruction— Erection of New School Buildings Act 57 VICTORIA, No. 17.		10 0 0	
Railways— Additions, Alterations, and Improvements to Roads, Stations,			
and Buildings, and for other purposes, also for Providing Safety Appliances—further sum ACT 60 VICTORIA No. 32.	•••••	3 11 0	· · · · · · · · · · · · · · · · · · ·
Department of Lands— For Hay Irrigation Works		105 2 9	
Hunter District Water Supply and Sewerage Board- Reticulation and other Works Act No. 43, 1897.		10 0 0	
Harbours and Rivers- Richmond River Improvements-further sum		423 0 7	
Services of Other Departments Advance Account, to provide for Works and Services carried out for other Branches of Service, and also for Repairs to British and Foreign Men- of-War Ships, the value to be replaced from time to time			
as the cost of such Works or Services is ascertained—the whole amount to be held available until adjusted	••••••	5,000 0 0	
Act No. 36, 1898. Tramways—			-
Additions to Workshops and Buildings, and for other purposes, including Duplication of part of Existing Lines Railway and Tramway Construction—	••••••	180 0 0	1
Koorawatha to Grenfell Railway	••••••	600 0 0	
Harbours and Rivers— Macleay River Improvements		1,512 2 6	
<ul> <li>Act No. 42, 1899.</li> <li>Metropolitan Board of Water Supply and Sewerage—</li> <li>Water—Improvements in Mains, Reticulation, Metropolitan and Country Districts, Stop Valves on Trunk Mains Valves for Hydrants, Strengthening and Improving Canal Additions to Caretakers' Cottages and Works generally including purchase of Land, Additions, Settling Tanks &amp;c., Willoughby Outfall Works, and additional sum to</li> </ul>	2 2 2 2 2 2 2 2 2 2 2 2 2 2 2 2 2 2 2 2		
provide for carrying out Sewerage Work on deferred payment system		610 0 4	
Аст No. 10, 1900. Darling Harbour Resumptions		6,183 14 7	
Railways— Additions to Railway Lines, Stations, Buildings, Workshops and for other purposes	s, 	377 0 0	
Tramways- Additions to Power-house, Steam and Electrical Machinery and the provision for Sub-electrical Stations, &c		10,000 0 0	
Water Conservation and Artesian Boring, Public Watering Places and Services incidental thereto		93 10 3	
Carried forward	£	198,199 8 4	Carried forwa
And the second			

.


ried forward ...

...

...



Cr.



#### Dr.

#### GENERAL LOAN ACCOUNT CURRENT of RECEIPTS and

PENDITURE in the Year ended 30th June, 1914-continued.

....

....

...

ESE.

\*\*\*

...

. ....

Carried forward

......


....

...

			EXPENDITURE in the Year end
PARTICULARS OF RECEIPTS.	Amount.	TOTAL.	PARTICU
Brought forward £	£ s. d.	£ s. d. 198,199 8 4	
To Repayments to Credit of Votes, previous years, upon which			Brought forward
there has been no expenditure during the year, viz.—continued.			
Act No. 62, 1901. Railways—	-		
Harbours and Rivers—		534 11 10	•
Clarence River Improvements—further sum Water Supply— Water Supply for the former supply for the su	Cold Colders	1,116 6 8	a har and
Water Supply Generally—further sum Act No. 108, 1902.	•••••	100 0 0	and the production of the
Railways— Additions to Railway Lines, Stations, Buildings, Workshops,			and the second s
and for other purposes Railway Construction—		239 0 0	
Temora to Barellan—towards construction of Harbours and Rivers—		30 0 0	
Tweed Head Improvements		207 9 4	
School Buildings, Residences, Additions, and Sites		21 0 0	
Act No. 14, 1903. Harbours and Rivers—			
Manning River Improvements—further sum Water Supply—	••••••	536 2 9	
Manly Water Supply Sewerage Construction—		433 19 3	
City Low Level Sewerage—further sum— Redemption of Municipal Loans—		31 2 3	
City of Sydney Water Debentures, 5 per cent., maturing 1st July, 1904		133 5 0	1
Public Instruction— School Buildings, Residences, Additions, and Sites		. 8 10 0	
Act No. 31, 1904.			
Railway Construction— Surplus Lands, Central Station and Approaches		219 3 4	
Harbours and Rivers— Tweed River Improvements—further sum	••••••	15 0 0	
Аст No. 39, 1906. Railways—			
Additions to Railway Lines, Buildings, and for other purposes Railway Construction—		41 0 0	
North Coast Railway (Maitland to South Grafton)—towards Sewerage Construction—		13 18 6	/
Metropolitan Sewerage and Stormwater Channels generally— further sum		6 15 7	
Аст No. 19, 1907.			/
Tramway Construction— Tramways generally		60 0 0	
Harbours and Rivers— Port Kembla Harbour Works		9 9 3	
Act No. 22, 1908.			
Railway Construction— Cowra to Canowindra—towards	••••••	25 7 6	
Metropolitan Board of Water Supply and Sewerage-			
Construction and Ventilation of Sewers generally; Land, Buildings, &c., and for other purposes—further sum		222 0 0	
Carried forward		202,203 9 7	*** / · · · · ·
and the second sec			Carried for
		A DESCRIPTION OF A DESC	

....

.....



.

#### Dr.

#### GENERAL LOAN ACCOUNT CURRENT of RECEIPTS and


EXPENDITURE in the Year ended 30th June, 1914--continued.

PARTICULARS OF RECEIPTS.	Amount.	TOTAL,
	£ s. d.	£ s. d.
Brought forward £		202,203 9 7
To Repayments to Credit of Votes, previous years, upon which there has been no expenditure during the year, viz.—continued.		
ACT No. 16, 1909.		
Railway Construction— Kyogle to Casino—further sum Sewerage Construction—		200 0 0
Long Bay Ocean Outfall—towards Water Supply—		43 15 0
Compensation, Weirs, Nepean River—further sum Metropolitan Board of Water Supply and Sewerage—	*	2 6 0
General Reticulation Improvements, Land, Buildings, &c		5 11 3
Act No. 43, 1910. Railways—		
Additions to Railway Lines— Stations, Buildings, and for other purposes Railway Construction—		250 0 0
Kyogle to Casino—further sum		100 0 0
Aст No. 25, 1911. Sydney Harbour Trust— Resumption of Land at Balmain		8 12 6
Railway Construction-	15 5 4	
Wagga to TumbarumbaCentral Railway Station—completionNational Park—extension	2000 0 0	
Sewerage Construction— Country Towns Sewerage and Stormwater Channels—further	10 17 0	7,015 5 4
sum	140 0 0	158 17 0
Total Repayments to Credit of Votes (previous years	)	209,987 16 8
To proceeds of Sale of Funded Stock ( <i>in Sydney</i> ) : £ s. d. Under Act No. 43, 1910 (1923 Stock) 15,074 16 5 Do Act No. 25, 1911 (1917 Stock) 46,000 0 0		
Do Act No. 57, 1912 (1923 Stock) 389,647 3 7	450,722 0 0	
To proceeds of Sale of Inscribed Stock (in London) : Under Acts Nos. 13, 44, and 57, 1912 (1942-62 Stock) 1,414,085 6 5		
Under Act No. 5, 1914 (1942-62 Stock) 500,000 0 0	1,914,085 6 5	
To proceeds of Sale of Debentures in London :	. 7,102 1 8	
To proceeds of Sale of Treasury Bills (in London):         Under Act No. 25, 1911         Do       Acts No. 43, 1910, and No. 57, 1912         1,247,818       15         Do       Act No. 57, 1912             10       0         0       0         0       0         0       0         0       0         0       0         0       0         0       0		
	3,229,338 15 0	5,601,248 3 1
o Balance on 30th June, 1914, carried forward	£	<b>5</b> ,811,235 19 9 *4,577,588 18 5
TOTAL	£	
e Treasury, New South Wales,	W	A. HOLMAN,
Sydney, 11th August, 1914. A. P. PEAR	son, ller of Accounts.	Treasuler

Brought forward By Balance on 30th June, 1913, brought forward TOTAL ... ...

I HEREBY CERTIFY that the above account represents the actual receipts and expenditure of the Treasurer on account of the General Loan Account during the year ended 30th June, 1914, and is in accordance with the requirements of the Audit Act, 1902, section 58. Given under my hand this 21st day of September, 1914.

99



F. A. COGHLAN,

Deputy Auditor-General.

#### SERVICES PROVIDED FOR BY LOANS.

ABSTRACT of Net Expenditure for Public Works and other Services provided for by Loan Acts, from year 1853 to 30th June, 1914.

Неа	D OF SER	VICE.				Амои	NT.		TOTAL	Б.	
Railways—Duplication of Loan (Railways) Act,							s.	d.	£	s.	d.
10000					pages				3,783,366	9	2
Railways-from Railway								9			
Do from Public W	orks Votes	3	•••		•••	646,301	14	7	0 100 101	10	4.
Tramways (opened and une	opened for	traffic)							60,428,494 8,126,684		4 <sup>3</sup> 6
Public Buildings and Sites										10	0
Justice					•••	1,016,916 499,076		$\frac{3}{0}$			
					••••	789,000		0			
Educational and Scient	ifie					1,891,215	6	9			
Charitable Institutions, Fire Stations	-					748,765 70,645		0			
17	•••• •••					59,717					
Government Establishn					• • • •	337,400		8			
New Public Abattoir a Miscellaneous	t Homebus			•••	•••	$394,496 \\ 162,671$		9			
Industrial Undertakings			•••				-		5,969,903 529,369	7	11 4
Housing Fund									95,000	0	0
Water Supply and Sewerag Metropolitan Water Sup		rationan	dundero	onstru	action)	6,582,073	17	7			
Metropolitan Sewerage		do		do		6,059,862			10 041 000	1.0	0
Hunter District Water				do		536,528	12	11	12,641,936	17	6
Do Sewera Country Towns Water	ge Supply	do do		do do		400,489		$\frac{1}{8}$	937,018	0	0
Do Sewera	ge	do		do		1,646,375 288,913		8 9			
Conservation of Water, Ar	tesian Bor								1,935,288	17	5
Water and Drainage T Barrenjack Dam and N			 idaee Ir			1,359,670					
Roads and Bridges—	,	arrannoi	ageo Ir	igatio	n	2,560,688	11	10	3,920,359	10	9
Bridges				9,200	10 3			۲			
Less Transferred to Syd	lney Harb	our Trus	st								
(Public Works Vo Roads—Ordinary				150		1,699,050	10	3			
Punts					•••	$142,921 \\ 20,657$		3 8	No Contraction		
Harbours and Rivers Navi									1,862,629	0	2
Improvements to Harbe Wharfs, Docks, Applia			. £2,17	6 793	18 9	3,706,924	15	3			
Less Transferred to Cor					8 11	1,816,817	9	10			
		_				5,523,742	5	1			
Less-Transferred	to Sydney	Harbou	r Trust		•••	901,430	11	2	4,622,311	13	11
Darling Harbour Wharfs 1	Resumption	ns				53,314	7	7			
Do do	(Observat	ory Hill	)			1,224,671	Ò	3			
Sydney Harbour Trust—									1,277,985	7	10
From Trust Votes						2,286,438	12	5			
From Public Works Vo						1,180,975	8	0			
From Darling Harbour	wharis n	esumpu	ons			3,165,789	13	0	6,633,203.	13	5
Immigration			•••				• • • • • • •		569,930	0	0-
Commonwealth Services	ph and T	lophere	Tines			1,297,582	7	£	109,550,115	0 16	) 1
Construction of Telegra Post and Telegraph Off		lephone	Lines			464,262	7	3			
Fortifications and Defe						1,457,536	0	4			
Lighthouses						$144,288 \\ 48,879$	5 7	$\frac{1}{2}$			
Customs Buildings Quarantine Buildings						40,079		11			
Government Dockyard-	-Cockatoo	Island				502,816	8	5			
Naval Victualling Stor				Now	South	26,450	0	0	3,959,913	9	3
Public Works, Queensland, Wales, on 10th De			irom	TIGM	South				0,000,010	0	9
Public Works and Buil	dings					29,455		4			
Harbours and Rivers Roads and Bridges		•••	•••			5,585 14,814		$\frac{2}{0}$			
	••• •••			••••	•••		T ALL		49,855	8	6
Total Works and S		ld Loan	s and G	eneral	Loan		1		113 550 004	12	10
Accounts Repayment of Loans		· ···	·		••••				113,559,884 19,170,934		
Total, Old Loans and				ee nag					132,730,818		
rotal, olu Loans and	Grand To		ounts (8	ee page	e 122) 		******	. £	136,514,185	5 5	3
* The expenditure for Railways in			contribut	Lin 1977	TRANSFER MARK				a far an all and	1	-
• The expenditure for Bailways in ort realised by the negotiation of the † Inclusive of £375,500 fs. 2d. for											e dat
the proclamation of the new Constitute Amount Debentures, inscribed	tion.						e 133)		49,05	0	9.
Less Paid from Consolida	ted Revenue F	und and Ge	eneral Sinki	ng Fund	24. 14		\$	£9,519 28	9,705 2 5 7,700 0 0		1
Municipal Debentur	es paid off, cha	rgea to wo	orks votes a	na omra	ng runu	A set of the set of th	10.01				
Municipal Debentur Treasury Bills for W Included under hea Advances to Settlers	orks paid from	on General Lo	oan Funds	**			12.	19,39 37	2,900 0 0 5,500 0 0 5,000 0 0		

#### SCHEDULE No. 1.

#### RAILWAY CONSTRUCTION.

### DETAIL Statement of Expenditure during the year ended 30th June, 1914.

HEAD OF SERVICE.	Expenditure.
	£ s. d.
Moree to Mungindi—further sum	$237 \ 16 \ 2$
North Coast (Maitland to South Grafton)—further sum	3,033 2 11
Muswellbrook to Merriwa—further sum	331 6 3
Forbes to Stockinbingal—further sum	1,282 1 7
Wagga Wagga to Tumbarumba—further sum	622 16 4
Parkes to Peak Hill-further sum	382 0 5
Dunedoo to Coonabarabran—further sum	313 4 8
Galong to Burrowa—towards	409 0 5
Finley to Tocumwal—towards	330 19 0
the second is a second s	
Total £	*6,942 7 9
	A. 1. A.
	and the second

\*See page 85.

#### REPAYMENTS TO CREDIT OF VOTES.

#### SCHEDULE No. 1.

#### RAILWAY CONSTRUCTION.

#### DETAIL Statement of Repayments (on account of previous year's expenditure) during the year ended 30th June, 1914.

HEAD OF RECEIPT.	Amount.
· ·	£ s. d.
Moree to Mungindi-further sum	$137 \ 16 \ 2$
North Coast (Maitland to South Grafton)—further sum	3,084 13 8
Muswellbrook to Merriwa—further sum	338 2 6
Forbes to Stockinbingal-further sum	30 9 5
Wagga Wagga to Tumbarumba-further sum	627 5 4
Parkes to Peak Hill-further sum	405 15 9
Dunedoo to Coonabarabran—further sum	327 12 10
Galong to Burrowa—towards	1,472 19 11
Finley to Tocumwal-towards	333 15 6
TOTAL £	* 6,758 11 1

\* See page 84.

#### SCHEDULE No. 2.

# WATER CONSERVATION, IRRIGATION, WATER SUPPLY SEWERAGE, AND DRAINAGE.

#### DETAIL Statement of Expenditure during the year ended 30th June, 1914.

HEAD OF SERVICE.	Expenditure.
SEWERAGE CONSTRUCTION— Metropolitan Sewerage and Stormwater Channels—further sum Country Towns Sewerage and Stormwater Channels—further sum Newcastle Sewerage—further sum Long Bay Ocean Outfall—further sum	£ s. d. 572 17 1 4,686 4 5 1,603 3 7 3,696 14 3
WATER SUPPLIES-	
Country Towns Water Supply generally-further sum	1,377 10 9
WATER CONSERVATION AND IRRIGATION— For the Construction of Works under the Barren Jack Dam and Murrumbidgee Canals Construction Act, 1906, and Murrumbidgee Irrigation Act, 1910—further sum	1,000 14 2
METROPOLITAN BOARD OF WATER SUPPLY AND SEWERAGE— Sewerage—Construction and Ventilation of Sewerage generally further sum	500
HUNTER DISTRICT BOARD OF WATER SUPPLY AND SEWERAGE— Water Supply—Extension of Reticulation Sewerage—Extension and Reticulation	$\begin{array}{cccc}1,169&0&2\\&442&18&1\end{array}$
TOTAL £	*14,554 2 6

\*See nage 85.

# REPAYMENTS TO CREDIT OF VOTES.

#### SCHEDULE No. 2.

### WATER CONSERVATION, IRRIGATION, WATER SUPPLY, SEWERAGE, AND DRAINAGE.

# DETAIL Statement of Repayments (on account of previous year's expenditure) during the year ended 30th June, 1914.

HEAD OF RECEIPT.	AMOUNT.
SEWERAGE CONSTRUCTION— Metropolitan Sewerage and Stormwater Channels—further sum Country Towns Sewerage and Stormwater Channels—further sum Newcastle Sewerage—further sum Long Bay Ocean Outfall—further sum	£ s. d. 467 13 4 339 5 6 88 6 4 1,312 2 6
WATER SUPPLIES— Country Towns Water Supply generally—further sum	1,153 6 0
WATER CONSERVATION AND IRRIGATION— For the Construction of Works under the Barren Jack Dam and Murrumbidgee Canals Construction Act, 1906, and Murrumbidgee Irrigation Act, 1910—further sum	744 10 4
METROPOLITAN BOARD OF WATER SUPPLY AND SEWERAGE— Water Supply—General Reticulation, Improvements, &c.— further sum Sewerage—Construction and Ventilation of Sewerage generally —further sum	500 17 9 1,531 0 5
HUNTER DISTRICT BOARD OF WATER SUPPLY AND SEWERAGE— Water Supply—Extension of Reticulation Sewerage—Extension and Reticulation	$78 \begin{array}{r} 14 \\ 1 \end{array} \\ 8 \\ 5 \end{array}$
TOTAL £	* 6,217 5 3
	nours morent

\* See page 84.

SCHEDULE No. 3.

# HARBOURS AND RIVERS.

## DETAIL Statement of Expenditure during the year ended 30th June, 1914.

HEAD OF SERVICE.	Expenditure.
	£ s. d.
Newcastle Harbour-Carrington Wharfage-towards	9,560 16 4
Newcastle Harbour Improvements	9,795 8 8
Port Kembla-Improvements, Wharfage, and Shipping appliances	16,060 17 2
Coff's Harbour Improvements-towards	1,146 2,11
Wollongong Harbour and Wharfage	650 17 9
	(
· · · · · ·	
Total £	* 37,214 2 10
* Se <sup>o</sup> page 85.	

# REPAYMENTS TO CREDIT OF VOTES.

## SCHEDULE No. 3.

# HARBOURS AND RIVERS.

# DETAIL Statement of Repayments (on account of previous year's expenditure) during the year ended 30th June, 1914.

HEAD OF RECEIPT.	A MOUNT.
	£ s. d.
	2,839 14 3
Newcastle Harbour Improvements	
Coff's Harbour Improvements—towards	- 110 10 0
	an manager
a transfer that the second	angu pengabiha it
	1 march 1
	£ *4,412 4
TOTAL	
* See page 84.	

106

#### SCHEDULE No. 4.

#### INDUSTRIAL UNDERTAKINGS.

#### DETAIL Statement of Expenditure during the Year ended 30th June 1914.

HEAD OF SERVICE.	Expenditure.
Government Dockyard and Workshops, Cockatoo Extension	£ s. d. 571 11 4
Government Dockyard and Workshops, Newcastle	5,810 14 2
State Brickworks, Homebush Bay-Establishment -further sum	17,421 10 10
State Brickworks, Homebush Bay—To provide means of delivery— further sum	651 13 7
State Brickworks, Botany-Establishment-further sum	748 15 3
State Brickworks, Botany—To provide means of delivery—further sum	49 19 3
State Line Quarry-Establishment-further sum	1,054 16 7
Port Kembla State Metal Quarry-Establishment-further sum	2,537 6 4
New Steamer for Blue Metal Trade-towards	55 8 3
State Cement Works-Establishment	44 3 0
State Quarry, Maroubra—Establishment	558 12 8
Superintendent of Government Buildings-New Workshops, Depôt and Site-further sum	5,518 19 9
TOTAL £	* 35,023 11 0
	a land

\*See page \$5.

## REPAYMENTS TO CREDIT OF VOTES.

#### SCHEDULE No. 4.

# INDUSTRIAL UNDERTAKINGS.

## DETAIL Statement of Repayments (on account of previous year's expenditure) during the year ended 30th June, 1914.

HEAD OF RECEIPT.	AMOUNT.
Government Dockyard and Workshops, Cockatoo Extension	£ s. d. 193 14 5
Government Dockyard and Workshops, Newcastle	17 18 6
State Brickworks, Homebush Bay-Establishment-further sum	25  15  3
State Brickworks, Homebush Bay—To provide means of delivery— further sum	11 2 11
State Brickworks, Botany-Establishment-further sum	4 0 0
State Lime Quarry—Establishment—further sum	117 7 0
Port Kembla State Metal Quarry—Establishment—further sum	0 2 5
New Steamer for Blue Metal Trade-towards	3,290 8 3
State Quarry, Maroubra—Establishment	1,071 5 3
Superintendent of Government Buildings-New Workshops, Depôt and Site-further sum	2,267 19 8

Total

----

\*6,999 13 8

£

\* See pag 84.

# WORKS, BUILDINGS, AND SERVICES.

DETAIL Statement of Expenditure (supplied by the Department of Public Works) during the year ended 30th June, 1914.

Bridges  <	HEA	DOFS	SERV	ICE.		-17.20		Expendi	TUR	Е.
Bridges  <						•				1
Punts          3,016       10       5         Harbours and Rivers           9,832       6       10         Public Buildings             9,832       6       10         Public Buildings             5,318       18       5         To assist Shires and Municipalities in constructing Public Works       4,119       8       11         Works undertaken for Shires and Municipalities under Contract for Repayment          1,237       9       6         Railways and Tramways           3,794       14       8         Public Watering Places            3,794       14       8										x
Harbours and Rivers           9,832       6       10         Public Buildings             5,318       18       5         To assist Shires and Municipalities in constructing Public Works       4,119       8       11         Works undertaken for Shires and Municipalities under Contract for Repayment       29,160       8       6         Railways and Tramways           1,237       9       6         Public Watering Places           3,794       14       8	Briages	•••	<b>B</b> 10.4	***	•••	***		4,199	8	11
Public Buildings           5,318       18       5         To assist Shires and Municipalities in constructing Public Works        4,119       8       11         Works undertaken for Shires and Municipalities under Contract for Repayment          29,160       8       6         Railways and Tramways           1,237       9       6         Public Watering Places           3,794       14       8	Punts	•••	8-9-9	••••	<b>5-5-5</b>		•••	3,016	10	5
Public Buildings           5,318       18       5         To assist Shires and Municipalities in constructing Public Works       4,119       8       11         Works undertaken for Shires and Municipalities under Contract for Repayment       29,160       8       6         Railways and Tramways           1,237       9       6         Public Watering Places           3,794       14       8	Harbours and Rivers	`	8464	•••	•••		8-8 -	9,832	6	10
Works undertaken for Shires and Municipalities under Contract for Repayment 29,160 8 6 Railways and Tramways 1,237 9 6 Public Watering Places 3,794 14 8	Public Buildings	••••	<b></b>	••••	8-9-9	•••			18	5
for Repayment           29,160       8       6         Railways and Tramways           1,237       9       6         Public Watering Places            3,794       14       8	To assist Shires and Munic	ipalities	in con	structii	ng Publ	lic Wor	·ks	4,119	8	11
Public Watering Places 3,794 14 8	Works undertaken for Shi for Repayment				es und 	er Con		29,160	8	6
	Railways and Tramways		•••	••••		•••	••••	1,237	9	6
Total £ *60,679 6 2	Public Watering Places					•••		3,794	14	8
Total £ *60,679 6 2										
Total £ *60.679 6 2										
Total £ *60,679 6 2										3
Total £ *60,679 6 2										
Total £ *60,679 6 2										
Total £ *60,679 6 2										
Total $\pounds$ * 60,679 6 2										
	<sup>†</sup> Total					•••	£	* 60,679	6	2
* See page 85,										

109

#### REPAYMENTS TO CREDIT OF VOTES.

# WORKS, BUILDINGS, AND SERVICES.

#### DETAIL Statement of Repayments on Account of Previous Year's Expenditure (supplied by the Department of Public Works) during the year ended 30th June, 1914.

annar the .	HEAD	OF R	ECEIP	Т.				Амои	NT.	
Street, Street								£	Б.	d.
			•••	498. •••			•••	95	19	2
Harbours and River	·s							2,839	3	4
Public Buildings				•••	•••		•••	9	11	9
Works undertaken f repayment	•••	•••	•••		under c	eontract	for 	3,363		
Railways and Tram	ways			•••		•••	•••	73	13	1
J	Fotal		•••	••••	•••		£	* 6,38	1 18	8 2

\*See page 84.

.

#### No. 9. LOANS EXPENDITURE SUSPENSE ACCOUNT.

STATEMENT of RECEIPTS and PAYMENTS in the Year ended 30th June, 1914.

Service		Dr. Balances on 30th June, 1913.	Payments in the Year ended 30th June, 1914.	Total.	Receipts during the Year ended 30th June, 1914.	Dr. Balances on 30th June, 1914.
Poilways_	······································	- £ s. d.	£ s. d.	£ s. d.	£ s. d.	£ s. d.
Railways – Additions to Railway Lines, Stations, and Buildings, and for other purposes Duplication of portion of the Main Trunk Lines of Railway, and other works in connection		00 070 10 4	39,749 9 7 98,571 2 1	76,722 1 11 173,908 18 -8	$\begin{array}{rrrrrrrrrrrrrrrrrrrrrrrrrrrrrrrrrrrr$	
Towards construction of Flemington to Belmore and Wardell-road to Glebe Island and Darl	Island Railways-					
further sum			69,858 4 8	69,858 4 8	5 1 8	69,853 3 0
Sydney Harbour Trust— Towards Construction of Works generally, and for the Improvement of the Port—further su		11,445 12 6	27,951 8 0	39,397 0 6	39,397 0 6	
Metropolitan Board of Water Supply and Sewerage-				00 (50 10 0	00.070.10.0	
Water Supply-General Reticulation, Improvements, &cfurther sum	110 A. 110	$\begin{array}{cccccccccccccccccccccccccccccccccccc$	$\begin{array}{rrrrrrrrrrrrrrrrrrrrrrrrrrrrrrrrrrrr$	$\begin{array}{cccccccccccccccccccccccccccccccccccc$	30,076 13 3 12,580 19 3	
Sydney Water Supply—Amplification—further sum Sewerage—Construction and Ventilation of Sewerage generally—further sum		1 199 10 7	48,246 13 0	63,380 12 7	53,402 18 2	9,977 14 8
Botany Dams-Land Resumptions		$\begin{array}{c} 15,155 \\ 19 \\ 22,794 \\ 7 \\ 9 \end{array}$	- 85 11 9	22,879 19 6	22,879 19 6	
Hunter District Water Supply-Additional Pumping Plant at Walka			1,761 0 9	1,761 0 9	1 12 0	1,759 8 9
Railway Construction—						
Wagga Wagga to Tumbarumba		9,833 5 8	34,999 6 1	44,832 11 9	29,491 16 5	15,340 15
North Coast Railway	*** *** *	$\begin{array}{cccccccccccccccccccccccccccccccccccc$	\$1,039 1 8 164 7 10	127,178 8 3 479 10 2	91,409 0 4 479 10 2	35,769 7 1
Glenreagh to Dorrigo		10,000 (1 0	3,651 5 8	13,653 6. 5	13,653 6 5	
Museullhusek to Maming		$ \begin{array}{cccccccccccccccccccccccccccccccccccc$	25,220 19 5	31,729 6 11	19,787 13 10	11,941 13
Galong to Burrowa		8,485 10 11	4,421 2 1	12,906 13 0	12,906 13 0	
Forbes to Stockinbingal	37-	8,362 6 6	6,047 15 3	14,410 1 9		
Dunedoo to Coonabarabran		5,814 3 4	35,034 17 9	40,849 1 1	23,193 15 11	17,655 5
City Electric Railway			249 2 6	556 19 1	556 19 1	••••••••••••
Finley to Tocumwal	*** *** *	4,870 10 11	1,621 0 10	6,491 11 9 37,916 15 6	6,491 11 9	
Moree to Mungindi		8,910 12 0 51 14 1	$ \begin{array}{cccccccccccccccccccccccccccccccccccc$	86 2 7	37,916 15 6 86 2 7	** **********
Wyalong to Cudgellico		471 18 11	217 12 8	659 11 7	689 11 7	
Condobolin to Broken Hill-further sum	···· ··· ·		1.351 18 4	1.351 18 4	1,351 18 4	
Dubbo to Werris Creek			1,399 7 4	1,399 7 4	1,399 7 4	
Barmedman towards Hillston-towards			12 5 0	12 5 0	12 5 0	
Cooma to Bombala			22,659 8 3	22,659 8 3		22,659 8
Western Suburbs Electric Railway		0 790 0 6	36 19 7	36 19 7	36 19 7	**************
Tramway Construction—Tramways generally Sewerage Construction—	*** *** *	2,738 6 6	2,949 4 6	5,687 11 0	5,687 11 0	***************
Country Porne Servers and Stormarten Channels further and		42 4 5		42 4 5	42 4 5	
Newcastle Sewerage-further sum		155 5 8		155 5 8		
Water Supply-Country Towns Water Supplies-further sum		28,330 0 1	47,386 15 2	75,716 15 3		29,207 9
Harbours and Rivers—	3					
Tathra Wharf Extension	••• ••• •		887 14 1	887 14 1	887 14 1	
Port Kembla Improvements	*** ***		7,664 1 5	7,664 1 5	0 19 0	7,663 2
Non Public Abattains at Hamabush Paint		A CARLEN AND	6,575 16 0	6,575 16 0		6 555 10
Distributing Depôt and Meat Market, Pyrmont			21 18 6	21 18 6		6,575 16
Murrumbidgee Irrigation Area-			21 10 0	21 10 0	21 10 0	•••••••••••••••••••••••••••••••••••••••
Construction of Works under the "Barren Jack Dam and Murrumbidgee Canals Constr	ion Act, 1906," ar	nd				
"Murrumbidgee Irrigation Act, 1910"-further sum		108,017 11 2	35,278 19 9	143,296 10 11	143,296 10 11	
Acquisition and Disposal of Land for Settlement Purposes		183,655 1 10	11,945 1 10	195,600 3 8	195,600 3 8	
Industrial Undertakings— State Joinery Works, Rozelle		59 550 7 10		F9 550 F 10		
Consumment Declaused and Workshops Newsorth		53,550 5 10	5 921 10 5	5 221 10 5		****************
	- +++ +++ ++++ +++++++++++++++++++++++		5,231 10 5	5,231 10 5		****************
State Timber Yard and Joinery Works, Uhr's Point	1000		430 0 9	439 0 9	1/ NOTICE AND A CONTRACTOR OF A DESCRIPTION OF A DESCRIPR	120 0
State Timber Yard and Joinery Works, Uhr's Point			439 0 2	439 0 2	******	439 0

The Treasury, New South Wales, Sydney, 11th August, 1914. \* See page 142. A. P. PEARSON,

W. A. HOLMAN, Treasurer.

Comptroller of Accounts.

111,

-

# No. 10. RAILWAY STORE SUSPENSE ACCOUNT.

STATEMENT of RECEIPTS and PAYMENTS in the Year ended 30th June, 1914.

SERVICE.		Balance on 30th June, 1913.	Payments in Year ended 30th June, 1914.	Receipts in Year ended 30th June, 1914.	Balance on 30th June, 1914. Dr.
Railway Store Suspense Account		£ s. d.	£ s. d. 94,636 11 2	£ s. d. 	£ s. d. 94,636 11 2
					*04 626 11 9
	Totals 4	3	94,636 11 2	•••••	*94,636 11 2

The Treasury, New South Wales, Sydney, 11th August, 1914. A. P. PEARSON, Comptroller of Accounts. W. A. HOLMAN, Treasurer.

# RAILWAYS LOAN ACCOUNT.

J.

(Act No. 4, 1910.)

# GENERAL ACCOUNT

OF

# RECEIPTS AND EXPENDITURE

70


30TH JUNE, 1914.

# STATEMENT

J

115

Dr. GENERAL ACCOUNT	<b>LWAYS LOAN</b> of RECEIPTS and	ACCOUNT (Act_No. 4, 1910). EXPENDITURE to 30th June, 1914.
PARTICULARS.	TOTAL.	PARTICULARS.
To PAYMENTS made to 30th June, 1914, under Loan Appropriation, on account of Railways (Duplication of portions of Main Trunk Lines and other Works in connection therewith), as per Abstract of Expenditure, page 100	£ s. d. 1,997,459 17 2	BY PROCEEDS of Sale of Funded Stock issued under I per Public Debt Statement By ADVANCE from Consolidated Revenue Account, und
therewith), as per Abstract of Expenditure, page 100	1,997,459 11 2 100,000 0 0	By ADVANCE from Consolidated Revenue Account, und (Railways) Act No. 4, 1910
	2,097,459 17 2	Тотак
The Treasury, New South Wales, Sydney, 11th August, 1914. Co	on, mptroller of Accounts.	5703—P





# RAILWAYS LOAN ACCOUNT, 1913. (Act No. 20, 1913.)

K.

# GENERAL ACCOUNT

#### OF

# RECEIPTS AND EXPENDITURE

0

30TH JUNE, 1914.

# Statement


K.

# RAILWAYS LOAN<br/>GENERAL ACCOUNT OF RECEIPTS ANDACCOUNT. 1913 (Act No. 20, 1913).<br/>EXPENDITURE TO 30TH JUNE, 1914.

Dr. GENERAL ACCOUNT OF RE	CEIPTS AND	EXPENDITURE TO 30rh JUNE, 1914.
. PARTICULARS.	Total.	PARTICULARS.
To PAYMENTS made to 30th June, 1914, under Loan Appropriation, on account of Railways (towards the purchase and construction of Rolling Stock for Railways, and to meet the cost of duplicating portions of Main Trunk Lines of Railway and other Works in connection therewith, Act No. 20, 1913), as per Abstract of Expenditure, page 100	£ s. d. 1,785,906 12 0	By PROCEEDS of sale of Inscribed Stock issued under Loan (Raily 1913, per Public Debt Statement
To Balance, 30th June, 1914	1,006,007 4 0	
	2,791,913 16 0	Тотаl
The Treasury, New South Wales, Sydney, 11th August, 1914. Compt	son, coller of Accounts.	

119

Cr.





# OLD LOANS AND GENERAL LOAN ACCOUNT.

L.

GENERAL ACCOUNT

OF

# RECEIPTS AND EXPENDITURE

то

30TH JUNE, 1914.

#### STATEMENT OLD LOANS AND GENERAL

GENERAL ACCOUNT of RECEIPTS and

Dr.	GENERAL ACCO	UNT	of RECEIPT	rs i	and
	PARTICULARS.		Total.		
			£	s.	d.
To PAYMENTS Public	made to 30th June, 1914, under Loan Appropriations, on account of Ra Works, and other Services, as per Abstract of Expenditure, page 100	ilways,	132,730,818	16	1
To TREASURY	BILLS issued under Act 55 Victoria No. 7, paid off		4,000,000	0	0
To TREASURY	BILLS issued under Act No. 46, 1899, paid off		4,000,000	0	0
To TREASURY	BILLS issued under Act No. 10, 1900, paid off ,		1,000,000	0	0
To TREASURY	BILLS issued under Act No. 94, 1902, paid off	•••	4,000,000	0	0
To TREASURY	BILLS issued under Act No. 14, 1903, paid off	•••	250,000	0	0
To TREASURY	BILLS issued under Act No. 31, 1904, paid off	• •••	240,000	0	0
TO TREASURY	BILLS issued under Acts No. 36, 1905, and No. 19, 1907, paid off		1,250,000	0	0
To TREASURY	BILLS issued under Act No. 57, 1912, paid off		2,750,000	0	0
To TREASURY	BILLS issued under Act No. 8, 1904, paid off		1,902,900	0	0
To PAYMENTS	from amount recovered from the Mercantile Mutual Insurance Company	• •••	1,513	0	0
To REPAYMEN	or of Advances from the Consolidated Revenue Fund made pending Rea	lisation	1,500,000	0	0
of Loan	ns Authorised	•••	1,000,000	V	0
To REPAYMEN of Loan	To the Curator of Intestate Estates of Advances made pending Real and Authorised	•••	50,000	0	0
	• • •				
	/				
	. /				
R-19861					
	/ .				
	/				
/					
/			12		
1	mam		£ 153,675,231	1 16	5 1
	TOTAL	8-6-0	2 100,010,201		_

122

L. LOAN ACCOUNT. EXPENDITURE to 30th June, 1914.

	PARTICULARS.	Amount.	.	TOTAL.			
-	By PROCEEDS of DEBENTURES, Funded and Inscribed Stock, issued for	£ s.	d.	£	s. d	1.	
	Public Works and other Services provided for by Loans, and		-				
		135,892,328 14	6				
	By PROCEEDS of TREASURY BILLS, issued under Act 55 Victoria No. 7,		1.2				
	to extent of £4,000,000, for Public Works and Services, per Public Debt Statement	3,983,077 1	9				
	By PROCEEDS of TREASURY BILLS, issued under Act No. 46, 1899, to extent	3,972,506 6	6			1	
	of £4,000,000, for Public Works, per Public Debt Statement By PROCEEDS of Sale of TREASURY BILLS, issued under Act No. 10,	5,512,500 0					
	1900, to extent of £1,000,000 (Darling Harbour Resumption),	986,564 10	0				
	per Public Debt Statement By PROCEEDS of TREASURY BILLS, issued under Act No. 94, 1902, to extent		1				
	of £4,000,000, for Public Works, per Public Debt Statement By PROCEEDS of Sale of TREASURY BILLS, issued under Act No. 14, 1903,	3,964,044 9	5				
	to extent of £250,000, for Public Works, per Public Debt Statement	249,684 7	6				
	By PROCEEDS of Sale of TREASURY BILLS, issued under Act No. 31, 1904, to extent of £240,000, for Public Works, per Public DebtStatement	239,100 0	0				
	By PROCEEDS of Sale of TREASURY BILLS, issued under Acts No. 36,			, ,			
	1905, and No. 19, 1907, to extent of £1,250,000, for Public Works, per Public Debt Statement	1,247,812 10	0				
	By PROCEEDS of Sale of TREASURY BILLS, issued under Act No. 25, 1911,		1000				
	to extent of £2,000,000, for Public Works, per Public Debt Statement By PROCEEDS OF TREASURY BILLS issued under Act No. 57, 1912, to ex-	1,996,502 10	0				
	tent of £2,750,000, for Public Works, per Public Debt Statement	2,730,197 10	0 0				
	By PROCEEDS of Sale of TREASURY BILLS, issued under Act No. 43, 1910, and No. 57, 1912, to extent of £1,250,000 for Public			PHONE POR			
	Works, per Public Debt Statement	1,247,818 15	5 0				
	By PROCEEDS of Sale of TREASURY BILLS, issued under Act No. 8, 1904, to extent of £1,902,900, for redemption of Treasury Bills,						
	issued under Act No. 46, 1899, per Public Debt Statement	1,901,928 15				1	
	Less— Amount of Proceeds credited to Railways Loan Accounts	158,411,565 9 4,789,373 13					
	Amount of Proceeds included in Public Debt Statement, but not			153,622,191	16	6	
	redited to either Old Loans or General Loan Account, viz. :						
	Treasury Bills, Act 53 Vic. No. 9 2,502,884 0 0						
1	Treasury Bills, Act 59 Vic. No. 221,174,700 0 0 Treasury Bills, Acts No. 68,1900, & No. 8,1901 755,179 4 8		1				
	Treasury Bills, Act No. 30, 1905 336,890 0 0						
	Municipal Council of the City of Sydney— Waterworks 85,000 0 0						
	Municipal Council of the City of Sydney-						
	Sewerage Works 126,000 0 0 Municipal Council, Darlington—Sewerage						
	Works 5,000 0 0						
	Municipal Council, Redfern—Sewerage Works 27,532 11 10 Newcastle Borough Council—Water Supply						
	Works 16,000 0 0		E				
	North Sydney Borough Council—Sewerage Works 4,400 0 0						
	Balmain Municipal Council—Sewerage Works 2,500 0 0						
	Ashfield Municipal Council—Sewerage Works 9,700 0 0 Glebe Municipal Council—Sewerage Works 9,100 0 0						
	Advances to Settlers Act of 1899 424,450 0 0 Act 16 Victoria No. 39—	6,204,068 1	0 7				
	Amount over-raised on issue of £200,000, and	1 0,204,000 1					
1	paid over to Sydney Railway Company £7,365 3 4 Less Amount short-raised on issue of £17,500						
Ĩ	provided from Consolidated Revenue 929 0 0	6,436	3 4				
	Amounts over-raised and credited to Consolidated Revenue Fund,	0,100	- T				
	viz.:—Act 35 Victoria No. 5 £444 19 6 Act 36 Victoria No. 2 15,833 10 9						
ł	Act 41 Victoria No. 7 15,855 10 5 	41,395	9 0	6,251,900	11	11	
	New D					_	
	NET PROCEEDS credited to Old Loans and General Loan Account By AMOUNT TRANSFERRED from the CONSOLIDATED REVENUE FUND, in	<b></b>	t	147,370,291	4		
	terms of Act 41 Victoria No. 8, to make good the amount short-						
	raised in negotiation of Debentures authorised to be issued under Act 36 Victoria No. 17. (Issue, £1,901,500; net proceeds,						
	$\pm 1,725,661$ (s 11d)			175,838	13	1	
	By AMOUNT RECOVERED from the MERCANTILE MUTUAL INSURANCE COMPANY (Limited), to make good damage by fire to Hawkesbury						
	Agricultural College Buildings Richmond			1,513	0	0	
	the realisation of Loans authorised			1,500,000	0	0	
	-J ALMOUNT ADVANCED by CURATOR OF INTESTATE ESTATES, pending			50,000	0	0	
	By DEBIT BALANCE, GENERAL LOAN ACCOUNT, 30th June, 1914			4,577,588		5	
-	TOTAL £	~·····		153,675,231	16	1	
			-	MAN Thoras			

5793-Q

123

Cr.

.

W. A. HOLMAN, Treasurer.

# APPENDIX TO PUBLIC DEBT STATEMENT.

M.

STATEMENT showing the result of Sales of Funded and Inscribed Stock, Debentures, and Treasury Bills from 1st July, 1913, to 30th June, 1914.

ĩ						·			Accrued	Charges for Negotiation.					Net Amount	Interest on Overdue
	Particulars.	Amount of Principal.		Nominal Rate Interest.	Date from which Interest accrues.	Price of Issue per cent.	Gross Amount raised.	Discount allowed on Prepayment of Instalments.	Interest to date of Instalments Credited to Revenue.	Brokerage and Underwriting.	Bank Com- mission.	Stamp Duty.	Postage and Petty Expenses.	Total Charges.	Credited to Railways Loan Account, and General Loan Account.	Overdue Instalments credited to Revenue.
1	Negotiated in Sydney.	1	£ s. d.	%		£ s. d.	£ s. d.	£ s. d.	£ s. d.	£ s. d.	£ s. d.	£	£ s. d.	.£ s. d.	£ s. d.	£ s, d.
1	Funded Stock— Act No. 4, 1910 (Railways)	1923			Various dates from 2 July, 1913, to 5	100 0 0	80,034 0 0								$\begin{array}{cccccccccccccccccccccccccccccccccccc$	
-	Act No. 43, 1910	1923	16,074 16 5	4	Jan., 1914. Various dates	100 0 0	16,074 16 5			1,000 0 0				1,000 0 0	15,074 16 5	5
	Act No. 25, 1911	1917	46,000 0 0	4	from 12 to 26 June, 1914. Various dates from 11 July,	100 0 0	46,000 0 0								46,000 0 0	
	Act No. 57, 1912	1923	389,947 3 7	4	1913, to 20 Jan., 1914. Various dates from 29 Sept., 1913, to 16 June, 1914.	100 0 0	380,947 3 5			300 0 0				300 0 0	389,647 3 7	7
	Negotiated in London. Debentures— Act No. 25 of 1911 Act No. 57, 1912 }	1922		:		•••••				3.4.5 c.m.; vez. v.9.9					(b) 7,102 1	8
	Inscribed Stock— Acts Nos. 13, 44, and 57	1942-	1.500.000 0	0 4	1 Jan., 1914	97 10 (	1,462,500 0	0 2,348 5 8	9,538 5	4 22,268 10	0 3,750 0	0 9,375	1,134 12 7	36,528 2	7 1,414,085 6	
	1912. Act No. 5, 1914	1962	3.000.000 0	0 4	1 July, 1914	. 99 0 0	0 2,970,000 0	0							(c) 500,000 0	
	Act No. 20, 1913 (Railways	1962 ) 1942- 1962	3,000,000 0	0 4	1 July, 1914	. 96 0	0 2,880,000 0	0 8,352 13 3	3 7,501 4 1	1 44,655 15	0 7,500 0	0 18,750	1,326 10 10	) 72,232 5 1	0 2,791,913 16	0 4 17 9
いたいのでののの	Treasury Bills (Public Works- Act No. 25, 1911 Act No. 57, 1912 Acts Nos. 43, 1910, and 57, 1912.	. 1913	2,000,000 0 500,000 0	0 (f	)	100 0	0 1,985,000 0 0 500,000 0 0 750,000 0	0		312 10	$\begin{smallmatrix} 0 \\ 1,250 & 0 \\ 0 \\ 0 \\ 312 & 10 \\ 0 \\ 468 & 15 \end{smallmatrix}$	0 247 10		3,490 0 872 10 1,308 15	0 499,127 10	0 0 0 

(a) Transferred from Loans Suspense Account, balance of Amounts deducted from proceeds of Sales in previous years for payment of brokerage not required. (b) Balance of proceeds of Loan (£3,000,000) raised in March, 1915 (vide Public Accounts (d) Discount on for year ended 30th June, 1913. Statement M, page 116). Further charges for negotiation (postage and petty expenses) £4 12s. 6d. (c) Part proceeds only—details of charges for negotiation, &c., not yet available. (d) Discount on (c) Part proceeds only—details of charges for negotiation, &c., not yet available. (d) Discount on (c) Part proceeds only—details of charges for negotiation (b) source on year, due 27th Nov., 1913, at £4 % per annum, the amount of discount being £17,815 0s. 10d. (g) Currency one year, due 30th May, 1915. Discounted on 30th May, 1914, at £3 13s. 9d. per cent. per annum, the amount of discount being £27,656 5s. 0d.

The Treasury, New South Wales, Sydney, 11th August, 1914.

Comptroller of Accounts.

12

# STATEMENT

#### OF THE

# PARTICULARS OF THE PUBLIC DEBT OF THE STATE

#### OF

# NEW SOUTH WALES,

ON

30TH JUNE, 1914.

127

## 126

## STATEMENT OF THE PARTICULARS OF THE PUBLIC DEBT OF

Year Raised,	Services.	Autnority.	AMOUNT AUTHORISED I TO BE RAISED,	AMOUNT OF DEBKNTURES, FUNDED AND INSCRIBED STOCK SOLD.	et Amount raised.
	OLD LOANS. DEDENTURES.		£ s. d.	£ s. d.	£ s. d.
1842-55	Immigration {	Govt. Gazettes, 1841 to 1855.	} 705,200 0 0	705,200 0 0	724,733 3 1
1853-5	Loans to the Sydney Railway Company	16 Vic., No. 39	217,500 0 0	217,500 0 0	223,936 3 4
1854–9	Sydney Sewerage	17 Vic., No. 34	200,000 0 0	209,030 0 0	200,970 18 3
1854-8	Sydney Water Supply	. 17 Vie., No. 35	200,000 0 0	208,400 0 0	200,808 15 3
1855-67	Public Works	. 18 Vic., No. 35	178,750 0 0	144,000 0 0	134,615 10 6
1855-7	Railways	. 18 Vic., No. 40	624,733 18 8	666 <b>,800 0</b> 0	628,541 15 5
	12 SITT NO TRAD	PERMIN	ARE SE	RALIUS	
1856-61	Public Works	19 Vic., Nos. 38 & 40.	445,323 0 0	410,500 0 0	394,624 14 0
1856-8	To pay off Land and Immigration Deben	1- 20 Vic., No. 1	73,776 0 0	73,700 0 0	70,276 16 11
1856	tures. Railways To pay off Land and Immigration Deber	20 Vic., No. 1 20 Vic., No. 1	200,000 <b>0</b> 0 6 130,400 0 0	203,000 0 0 132,300 0 0	199,997 10 0 130,311 0 0
1857 1858-9	tures.	20 Vic., No. 3		112,000 0 0	106,988 12 6
1858-9	Railways	20 Vic., No. 3	4 300,000 0 0	299,000 0 0	298,647 7 7
1859-61	To pay off Land and Immigration Debe	n- 22 Vic., Nos.	5 145,000 0 0	145,700 0 0	143,924 15 3
1859-61	tures. Railways and Public Works	& 26. 22 Vic., No. 2	2 758,500 0 0	760,700 0 0	751,575 2 5
1862		22 Vic., No. 2	6 11,600 0 0	5,000 0 0	4,925 5 0
1860-2	D. D. L. L	23 Vic., No. 5	365,600 0 0	365,609 0 0	359,081 13 7
1862	Public Works and to pay off Land a	nd 23 Vic., No. 1	.0 348,223 0 0	348,200 0 0	338,511 0 7
1861-2	Immigration Debentures.	24 Vic., No. 2	24 113,535 0 0	113,900 0 0	112,209 11 6
1861	Voluntary and Assisted Immigration	24 Vic., No. 5	26 55,000 0 0	55,500 0 0	54,945 16 0
1862-6	Railways, Immigration, and Public Wor	ks 25 Vic., No.	19 1,782,370 14 6	1,782,300 0 0	1,684,855 7 11
1867 1867	Railways and Public Works Railways and Public Works	26 Vic., No. 27 Vic., No.	14 161,832 0 0 14 670,025 12 7		<b>}</b> 696,146 2 5
1866 1867 1868 1867 1869 1868-5 1869-7 1871		29 Vic., No. 30 Vic., No. 31 Vic., No. 31 Vic., No. 32 Vic., No. nd 34 Vic., No.	$\begin{array}{c ccccccccccccccccccccccccccccccccccc$	219,400       0         758,000       0         65,800       0         1,000,000       0         177,400       0         197,800       0	
1841	negotiation of the Debentures of p vious Loans.	ore- Acts.			
	TOTAL, OLD LOANS		£ 10,920,830 18 3	3 11,305,830 0 0	For reference to Not

## THE STATE OF NEW SOUTH WALES, ON 30TH JUNE, 1914.

			PARTIC	ULARS OF THE SEVERA	AL ISSUES OF DEBEN	TURES.	
Amount over-raised.	Amount required to be raised.	Amount of each Issue Sold.	PAID OFF.	Outstanding.	DUE DATES.	RATE OF INTEREST PER ANNUM.	ANNUAL INTEREST ON TOTAL LOAN OUTSTANDING FOR EACH SERVICE.
	- 11					an www.	LONE RELEASE
£ s. d.	£ s. d.	£ s.	d. £	£ s. d.			£ s. d.
a 8. u.	<b>2</b> 0. 01				1 se tompore		in here
19,533 3 1		705,200 0	0 1 705,200		•••••	2 <sup>3</sup> / <sub>4</sub> d.to5 <sup>1</sup> / <sub>4</sub> d. per cent. per diem.	
<sup>3</sup> 6,436 3 4		217,500 0	0 217,500			2 <sup>3</sup> / <sub>4</sub> d. & 3 <sup>1</sup> / <sub>4</sub> d.	
4 v 10 e	10 22 1	( 25,900 0	0 25,900			per diem. 8 <sup>1</sup> / <sub>4</sub> d. per	
104	13 0 18 18	97,500 0	$ \begin{array}{cccc} 0 & 97,500 \\ 0 & 6,680 \end{array} $	50 0 0	21882	diem, and	ALL LOWARD
31 32 32		24,000 0	0 24,000			4 and 5 per cent.	
$\begin{array}{c} {t} \\ {512,331} \\ {437,899} \\ {74,432} \end{array}$	186,696 261,129 91,790 £352,919	54,900 0	1 minut			per ann.	2 Martin Martin
	1 146	$ \begin{bmatrix} 29,000 & 0 \\ 50,700 & 0 \end{bmatrix} $	$\begin{array}{c c}0 & 29,000\\0 & 50,700\end{array}$	************			
	190	36,700 0	0 36,700			1	Real Provide State
	6 (ct,	31,000 0 61,000 0	0 <b>31</b> ,000 0 61,000			Printing in La	Allerent
£	,32 t A	( 21,000 0	0 21,000				
£ £ 84.870	132,326 0 4 Audit Act, 1902	12,800 0 70,200 0	0 12,800 0 70,200			1	Anger Lagel 4
	6, A	( 40,000 0	0 40,000			1	
	2 0 1 3	291,800 0 139,000 0	$\begin{array}{c ccccccccccccccccccccccccccccccccccc$			a second	A Sector and
	190 ectic	{ 100,000 0	0 100,000 0 133,300				No. N. Mark
	No. 39 to 34 Vie. No. 2 sing of the Audit Act, 1902 for distribution under Section 36, Expenditure, &c.	$ \begin{array}{ c c c c c c c c c c c c c c c c c c c$	0	2,700 0 0	Permanent	and the second	135 0 0
to	. No. it Act inder	46,200 0	$\begin{array}{ccc} 0 & 46,200 \\ 0 & 150,000 \end{array}$				
shortage amounted to priated for-	39 to 34 Vic. of the Audit listribution un enditure, &c.	\$ 70,800 0	0 70,600	200 0 0			
annt	No. 39 to 34 sing of the A for distributio Expenditure,	<b>136,800 0</b> 6,700 0	$\begin{array}{ccc} 0 & 136,800 \\ 0 & 6,700 \end{array}$			P.L.	1. S. 2. C. S.
amo	9 to 9 to trib	5 70,500 0	0 70,500			in again	1 torn ( con )
ige d fo	o. 35 dis o	3,200 0 203,000 0	$\begin{array}{c c}0 & 3,200\\0 & 203,000\end{array}$	***********		A Contraction	No. 10
orte		132,300 0	0 132,300			La stan	
s sh	Vic Vic able for	$\left\{\begin{array}{ccc} 100,000 & 0\\ 10,000 & 0 \end{array}\right.$	$\begin{array}{c cccc} 0 & 100,000 \\ 0 & 10,000 \end{array}$		1 Jan., 1873 1 July, 1888	and the second	a constant
was st thi	under Acts 16 Vic. 1 off prior to the pa 2an Votes, available as not required for	( 2,000 0	0 2,000		1 Jan., 1889		
2 w just	or to s, a s, a	$\left\{\begin{array}{ccc}175,000 & 0\\90,000 & 0\end{array}\right.$	$\begin{array}{c cccc} 0 & 175,000 \\ 0 & 90,000 \end{array}$		1 July, 1888   1 July, 1888 /	5 per cent	
No. adj	prio	( 34,000 0	0 34,000		1 Jan., 1889		
, to	nde off in V s nc	$\begin{cases} 145,000 & 0 \\ 700 & 0 \end{cases}$	$\begin{array}{c c}0 & 145,000\\0 & 700\end{array}$		1 Jan., 1889 1 July, 1891	1 States	A STATE AND
f Vi	 e, u En En ff a	¢ 400,000 0	0 400,000		1 Jan., 1889	the set of	and they had
0 34 150,	rritt Dld	<b>312,000 0</b> 25,000 0	0 312,000 0 25,000		1 July, 1889 1 Jan., 1891		AS SHOULD
4 t 24 t	of of	( 23,700 0	0 23,700		1 July, 1891		
fo. 5 be 1 under	voted f unt s w	5,000 0	0 5,000		1 July, 1890		
Vic. N exter et to uised t	5 requir at of vote	365,600 0	0 365,400	200 0 0	0 <sup>2</sup> 1 Jan., 1890	and the second	a laine la national
on all Acts from 17 Vic. No. 34 to 34 Vic. No. 2 was	Act 55 Vic. No. 2 Act 55 Vic. No. 35 total of cash not required for issue, under Acts 16 Vic. makes the amount of Votes written off prior to the pas ed cash, repaid on account of Old Loan Votes, available e total amount of Votes written off as not required for	348,200 0 113,900 0	0 <b>348,200</b> 0 <b>113,900</b>		1 July, 1890 1 July, 1891		
in 18 nor	Vic. Vic. of cash the t h, repu	55,500 0	0 55,500		1 July, 1891	A DE WEININ	and sent
ll Act ssued ring a	Act 34 Act 54 otal o makes d casl total	1,782,300 0	0 1,782,300		1 Jan., 1892		CARL CONT
The amount short-raised on all Acts from 17 Vic. No. 34 to 34 Vic. No. 2 was The proceeds of Debentures issued in 1870, to extent of £450,000, to adjust this Leaving an amount yet to be raised of	Services under Act 50 VIC. No. 2 Services under Act 55 Vic. No. 35 Making a total of cash not required for issue, under Acts 16 Vic. I to above sum, makes the amount of Votes written off prior to the part uld also be added cash, repaid on account of Old Loan Votes, available Making the total amount of Votes written off as not required for	$\left\{\begin{array}{ccc} 162,000 & 0 \\ 670,000 & 0 \end{array}\right.$	0 162,000 0 669,800	200 0	1 Jan., 1895 0 <sup>2</sup> 1 Jan., 1895		
)ebent of th	rices under rices under Making a t above sum, also be adde Making th	300,000 0	0 <b>300,000</b> 0 <b>219,300</b>		Various 0 <sup>2</sup> 1 Jan., 1896		1 Down
hort of I	Ser Ser	758,000 0	0 757,400	600 0	0 <sup>2</sup> 1 July, 1896		and the second s
nt sl ods ( Bala	ded	65,800 0 1,000,000 0	0 65,800 0 1,000,000		1 Jan., 1897 Various		
nou ocee sh ]	, ad	177,400 0	0 177,400		1 July, 1898		
he an he pr	Ser Ber Which, added to To which should	197,800 0 407,100 0	0 197,800 0 407,100		1 Jan., 1899 1 July, 1900		un state
	₩Ĕ	450,000 0	0 450,000		1 July, 1900_		I south
25,969 6 5	-	11,365,830 0	0,11,361,78	4,050 0	0		135 0 0
25,969 6 5							

## 128

## STATEMENT OF PARTICULARS OF PUBLIC

Jame         Articlett         State is in states			1 1 1 1 1 1 1 1 1 1 1 1 1 1 1 1 1 1 1				-10	
SUBSEQUENT LOANS. $e$ <th></th> <th>SERVICES.</th> <th>AUTHORITY.</th> <th></th> <th></th> <th>DEBENTURES, FUNDED AND INSCRIBED</th> <th>NET AMOUNT RAISED,</th> <th>Amot over-RA</th>		SERVICES.	AUTHORITY.			DEBENTURES, FUNDED AND INSCRIBED	NET AMOUNT RAISED,	Amot over-RA
1371         Rallways and other purposes         35 Yie, No. 5         374,900 0         0         9868,80         0         9868,80         0         973,424 10 0         944,80           1372         Baltways requested of Loose, and Baltways and other purposes         36 Yie, No. 12         1,501,500 0         0         9         91,225,661 6 11		SUBSPOTTENT TOTALS	, 	f. a d		£ s. d.	£s.d	£
1172       Relivey, repayment of Losss, and ab Vie, No. 2       406,863 7       a.       405,863 0       0       422,000 18       1         11876       Relivey, repayment of Losss, and abtr. No. 2       400,863 7       a.       1,001,600 0       0       1,223,661 6       1	1871		35 Vic., No. 5		Debentures			•444
1873-6       Railways	ALC: NO	Railways, repayment of Loans, and						415,833
1873-6       Fahlin Works and symmetry of Loam (Wee Such Wales Form 2015)       507,500 0 0       Funded Stock       500,199 9 2       509,790 0 0	1875-6		36 Vic., No. 17	1,901,500 0 0		1,901,500 0 0	51,725,661 6 11	
Long (New South Wiles Four BF0-88         Delta is y and other purposes         19 Via, No. 15         225,690         0         Delentares         224,900         0         0         221,045         0						530 189 9 2	509 780 0 0	
18700-3       Interformation purposes       St Vie, No. 2 4 Vie, No. 4 13 Vie, No. 1 1381-3       3,240,552 0       0	1873-6	<ul> <li>Loans (New South Wales Four per cents.)</li> </ul>						
1870       Animety, repayment of Loans, 1 (10, No. 12)       3.340,502       0       s.       3.340,502       0       s.       3.346,502       0       0       3.178,374       1       5         1881-3       Railways and other purposes       {41 Vic., No. 11       7.352,703       0       0       n.       9.1260,000       0       1.145,116       19       9.11       1.11         1883       Railways and other purposes	1876-88	Railways and other purposes		235,690 0 0	Debentures	224,900 0 0	221,045 0 0	
181-3       Railways and other purposes       1 4 Vic., No. 17       17,202,768 0 0       0	1879	Railways, repayment of Loans, { and other purposes.	40 Vic., No. 12	3,249,552 0 0	,,,,,,,,,,,,,,,,,,,,,,,,,,,,,,,,,,,,,,,	3,249,500 0 0	3,178,374 1 5	
C       43 Vie., No. 11       7,362,768       0 $\mu$ $m$ $7,362,000$ 0       0       7,362,000       0       0       7,362,000       0       0       1,244,655       17 $m$ 1583-5       Railways and other purposes	1001 0	P. il	41 Vic., No. 7	1,120,000 0 0	33 ***	61,120,000 0 0	1,145,116 18 9	425,116
1835       Animaly invariant prices       44 Tie, No. 28       7,102,000 0       0       ,       7,102,000 0       0       6,486,883 8       6         1885       Railways and other purposes       45 Vie, No. 22       1,000,000 0       0       ,       1,000,000 0       0       94,858 19 8	1881-3	Ranways and other purposes	43 Vic., No. 11	7,352,768 0 0	33 ***	67,352,700 0 0	7,302,099 18 11	
1855       Railways and other purposes       45 Vic., No. 22       1,000,000       0 $x$ 1,000,000       0       894,826 19 3         1855       Railways and other purposes       46 Vic., No. 22       2,000,000       0 $x$ 1,000,000       0       1,759,773 18 6         1855       Railways and other purposes       45 Vic., No. 22       14,385,303       0 $x$ 12,322,700       0       11,811,175 19 8	1883	Railways and other purposes	44 Vic., No. 12	1,262,000 0 0	Inscribed Stock	1,262,000 0 0	1,244,685 17 6	
1855       Animy function purposes       46 Vie, No. 23       2,000,000       0       n       2,000,000       0       1,780,773       18       1.         1885       Railways and other purposes       46 Vie, No. 23       2,000,000       0       n       12,322,700       0       0       11,811,175       19       8	1883-5	Railways and other purposes	. 44 Vic., No. 28	7,102,000 0 0	33	7,102,000 0 0	6,486,883 8 6	
1365       Initiation of the purposes       43 Vie., No. 26       14,389,303       0 $\mu$ 12,322,700       0       11,811,175       19 $\mu$ 1385-3       Railways and other purposes       60 Vie., No. 28       3,115,393       0 $\mu$ $\mu$ 12,322,700       0       0       11,611,175       19       8         1895-3       Railways and other purposes       60 Vie., No. 28       3,115,393       0 $\mu$ <td>1885</td> <td>Railways and other purposes</td> <td>45 Vic., No. 22</td> <td>1,000,000 0 0</td> <td>39 ***</td> <td>1,000,000 0 0</td> <td>894,886 19 3</td> <td></td>	1885	Railways and other purposes	45 Vic., No. 22	1,000,000 0 0	39 ***	1,000,000 0 0	894,886 19 3	
1805-9       Initially has been perposes       60 Vic., No. 28       3,115,393       0 $\mu$ $\left\{ {}^{12}1,122,600$ 0       1,607,753       9.4 $\mu$ 1899       To pay off Debentures        52 Vic., No. 16       1,390,600       0 $\mu$ $\left\{ {}^{12}1,122,600$ 0       0       1,479,745       15.6 $h$ 1899       To pay off Debentures        52 Vic., No. 17       3,3641,305       0 $\mu$ $\left\{ {}^{12}1,100,000$ 0       1,389,513       8          1895       J Railways and other purposes $\left\{ {}^{52}$ Vic., No. 17 $\left\{ {}^{3}$ 3,641,305       0 $\mu$ $\left\{ {}^{12}1,100,000$ 0       1,046,257       12.8 $\dots$ $\left\{ {}^{12}1,126,000$ 0       1,046,257       12.8 $\dots$ $\left\{ {}^{12}1,100,000$ 0       1,046,257       12.8 $\dots$ $\left\{ {}^{12}1,126,000$ 0       1,046,257       12.8 $\dots$ $\left\{ {}^{12}1,126,000$ 0       1,000,000       0       1,039,061 $\dots$ $\dots$ $\left\{ {}^{12}1,126,000$ 0       1,000,000       0       1,050,01 $\dots$ $\dots$ $\left\{ {}^{12}1,126,000$ 0 <t< td=""><td>1885</td><td>Railways and other purposes</td><td>46 Vie., No. 23</td><td>2,000,000 0 0</td><td>23</td><td>2,000,000 0 0</td><td>1,789,773 18 6</td><td></td></t<>	1885	Railways and other purposes	46 Vie., No. 23	2,000,000 0 0	23	2,000,000 0 0	1,789,773 18 6	
1895-8       Railways and other purposes        60 Vic., No. 28       3,115,393 0 0 $n$ $1,500,000 0$ 0       1,479,745 16 6	1885-9	Railways and other purposes	. 48 Vic., No. 26	<b>14,388,303 0 0</b>	y	12,322,700 0 0	11,811,175 19 8	
1889       To pay off Debentures       52 Vic., No. 16       1,390,600       0       1,390,600       0       1,390,600       0       1,390,600       0       1,390,600       0       1,390,600       0       1,390,600       0       1,390,600       0       1,390,600       0       1,390,600       0       1,390,600       0       1,390,600       0       1,460,625       128       1	1895-8	Railways and other purposes	. 50 Vic., No. 28	3,11 <b>5,393</b> 0 0	,,	13	8	
1895 $3$ Railways and other purposes $52$ Vic., No. 17 $3$ , 641,305 $0$ $n$ $1$ </td <td>1889</td> <td>To pay off Debentures</td> <td>. 52 Vic., No. 16</td> <td>1,390,600 0 0</td> <td>33</td> <td>1 300 600 0 0</td> <td></td> <td>4. *****</td>	1889	To pay off Debentures	. 52 Vic., No. 16	1,390,600 0 0	33	1 300 600 0 0		4. *****
1901-2Kallways and other purposes56 Vic., No. 15,041,065 0 0""Image: Color 1 0 0Color 1 0 0Color 1 0 01895Railways and other purposes53 Vic., No. 23 $5,0456$ , No. 0"" $1,000,000 0 0$ $1,068,1071811$ 1891-3Railways, repayment of Loans, and other purposes.54 Vic., No. 33 $7,021,757 0 0$ """"1891Railways, repayment of Loans, and other purposes. $55$ Vic., No. 1 $1,190,276 0 1$ """"1893Railways, repayment of Loans, $\{56$ Vic., No. 13 $1,190,276 0 1$ """"""1894Railways, repayment of Loans, $\{56$ Vic., No. 13 $1,190,276 0 1$ """"""1894Railways, repayment of Loans, $\{56$ Vic., No. 14 $879,806 0 0$ """""""1894Railways, repayment of Loans, $\{56$ Vic., No. 17 $1,460,650 0 0$ """""""1894Railways, repayment of Loans, $\{56$ Vic., No. 17 $1,460,650 0 0$ """""""1895-7Railways and other purposes $\{58$ Vic., No. 14 $863,947 0 0$ """" $\{61,041,951 0 2 58,967,527 18 6$ "1895-7Railways and other purposes $\{58$ Vic., No. 14 $198,065 0 0$ ""<		Town of the Party				<sup>12</sup> 1,100,000 0 0	1,046,257 12 8	
1895 $3$ Railways and other purposes { $53$ Vic., No. 23 $5,08$ v. 0 $n$ $n$ $1^{12}1,144,000$ $0$ $1,088,1071811$ $115,000$ $0$ $115,000$ $0$ $115,000$ $0$ $115,000$ $0$ $115,000$ $0$ $0$ $115,000$ $0$ $0$ $115,000$ $0$		Railways and other purposes	52 Vic., No. 17 56 Vic., No. 1	<b>3,641,305 0 0</b>				
1895 $3$ Railways and other purposes $\{53 \text{ Vic., No. 1}, 5085^{\circ}, 84^{\circ}, 000, 10000, 1000, 1000, 1000, 1000, 1000, 1000, 1000, 1000, 10$				.1	1			
1901-2       3       1       0       1       3       3,000,000       0       0       2,727,191       7       5         1891-3       Railways, repayment of Loans, and other purposes.       54 Vic., No. 33       7,021,757       0 $y$ $e^7$ ,021,757       0       9 $6,649,285$ 12       7          1893       Railways and other purposes. $55$ Vic., No. 35 $1,190,276$ 0 $y$ $e^97,021,757$ 0       9 $6,649,285$ 12       7          1893       Railways and other purposes. $55$ Vic., No. 35 $1,190,276$ 0 $y$ $e^97,021,757$ 0 $9^6,649,285$ 12       7          1896       Railways, repayment of Loans, { $56$ Vic., No. 1 $879,806$ 0 $y$ $7631,080$ 0 $9^7,631,080$ 0          1894       Railways, repayment of Loans, { $56$ Vic., No. 17 $1,460,650$ $y$ $y$ $863,947$ 0 $829,550$ $16$ $2$ 1896-7 $3$ Railways and other purposes $58$ Vic., No. 14 $863,94$		Railways and other purposes	53 Vic., No. 23	5,08sc., N/ 0 0	39			
1891-5       Images in purposes.       11,190,276       1       1,190,276       1       1,190,276       1       1,190,276       1       1,190,276       1       1,190,276       1       1,190,276       1       1,190,276       1       1,190,276       1,190,276       1,190,276       <	1901-2	,,	56 VIC., NO. 1	l'a de	AND NOT THE	3,000,000 0 0	2,727,191 7 5	
1893       Railways and other purposes $55 \text{ Vic., No. 35} \\ 56 \text{ Vic., No. 1} \end{bmatrix}$ 1,190,276 0 1       """       "1699,778 10 0       "699,778 10 0]         1896       Railways, repayment of Loans, { $56 \text{ Vic., No. 1} \\ 56 \text{ Vic., No. 1} \end{bmatrix}$ 879,806 0 0       """       "879,800 0 0       "879,800 0 0]       """"         1894       Railways, repayment of Loans, { $56 \text{ Vic., No. 1} \\ 56 \text{ Vic., No. 1} \end{bmatrix}$ 1,460,650 0 0       """       """ $7631,080 0 0$ "631,080 0 0]       """"         1894       Railways, repayment of Loans, { $56 \text{ Vic., No. 1} \\ 57 \text{ Vic., No. 17} \end{bmatrix}$ 1,460,650 0 0       """"       """ $7631,080 0 0$ "631,080 0 0]       """"         1895 -7       Railways and other purposes $58 \text{ Vic., No. 14} \\ 1924 \text{ Stock.}$ $863,947 0 0$ """"       """" $863,947 0 0$ """"       """"         1895 -7       Railways and other purposes $58 \text{ Vic., No. 14} \\ 1924 \text{ Stock.}$ $863,947 0 0$ """" $863,947 0 0$ """"       """" $863,947 0 0$ $198,065 0 0$ """"       """ $41,3$ $1895 -7$ Railways and other purposes $55,755,131 7 4$ """" $61,041,951 9 2$ $58,367,527 18 6$ $41,3$	1891-3		a 54 Vic., No. 33	3 7,021,757 0 0	66	<sup>8</sup> 7,021,757 0 0	96,649,285 12 7	
and other purposes. $\{ 56 \text{ Vic., No. 1} \}$ $\{ 56 \text{ Vic., No. 1} \}$ $\{ 56 \text{ Vic., No. 1} \}$ $\{ 1,460,650 0 0 \}$ $\{ 7631,080 0 0 \}$ $\{ 7631,080 0 0 \}$ 1894       Railways, repayment of Loans, $\{ 56 \text{ Vic., No. 17} \}$ $\{ 1,460,650 0 0 \}$ $[ 1,460,650 0 0 ]$ $[ 1,460,650 0 0 ]$ $[ 1,832,000 0 0 ]$ $\{ 863,947 0 0 ]$ $[ 1836-7 ]$ $\{ 863,947 0 0 ]$ $[ 1832,000 0 0 ]$ $\{ 863,947 0 0 ]$ $[ 198,065 0 ]$ $[ 198,065 0 ]$ $[ 198,065 ]$ $[ 198,065 ]$ $[ 198,065 ]$ $[ 198,065 ]$ $[ 198,065 ]$ $[ 198,065 ]$ $[ 198,065 ]$ $[ 198,065 ]$ $[ 198,065 ]$ $[ 198,065 ]$ $[ 198,065 ]$ $[ 198,065 ]$ $[ 198,065 ]$ $[ 198,065 ]$ $[ 198,065 ]$ $[ 198,065 ]$ $[ 198,065 ]$ $[ 198,065 ]$ $[$	1893	Railways and other purposes	55 Vic., No. 35 56 Vic., No. 1	5 } 1,190,276 0 1	<b>33</b> •••	3	1	
1894       Railways, repayment of Loans, { $56$ Vic., No. 17 $1,460,650$ 0 0 $n$ $n$ $\begin{cases} 7631,080$ 0 0 $7631,080$ 0 0 $0$ 1894       Railways, repayment of Loans, { $56$ Vic., No. 17 $1,460,650$ 0 0 $n$ $n$ $\begin{cases} 7631,080$ 0 0 $7631,080$ 0 0 $0$ 1896-7 $1832,000$ 0 0 $829,550$ 16 2 $1832,000$ 0 0 $829,550$ 16 2 $11832,000$ 0 $829,550$ 16 2 $11832,000$ 0 $11832,000$ 0 $862,776$ 0 $11832,000$ 0 $11832,000$ 0 $11832,000$ 0 $829,550$ 16 2 $11832,000$ 0 $1197,653 2 6^{1}$ $11832,000$ 0 $1198,065$ 0 $1198,065$ 0 $1197,653 2 6^{1}$ $11,30$ 1895,051,052,052,052,053       1192,052,052,052       1192,052,052,052       1192,052,052,052 $11,30$	1896		56 Vic., No. 24 56 Vic., No. 1	\$ 879,806 0 0	y	7879,800 0 0	7879,800 0 0	
$ \begin{array}{c ccccccccccccccccccccccccccccccccccc$	1894	Railways, repayment of Loans,	56 Vic., No. 1	} 1,460,650 0 0			1	
$ \begin{bmatrix} 1896-7\\ 1895-7 \end{bmatrix} $ Railways and other purposes $ \left\{ \begin{array}{c} 58 \text{ Vic., No. 14}\\ 1924 \text{ Stock.} \end{array} \right\} \left[ 198,065 \ 0 \ 0 \end{array} \right] $ $ \left\{ \begin{array}{c} 198,065 \ 0 \ 0 \end{array} \right] $ $ \left\{ \begin{array}{c} 198,065 \ 0 \ 0 \end{array} \right] $ $ \begin{array}{c} 197,653 \ 2 \ 6 \end{array} \right\} \left[ 197,653 \ 2 \ 6 \end{array} \right] $		and other purposes.		,		( <sup>11</sup> 832,000 0 0 × 863 947 0 0		
Carried forward £ 65,755,131 7 4 61,041,951 9 2 58,367,527 16 0	1896-7 1895-7	} Railways and other purposes	58 Vic., No. 14		23 **	12		
For reference to Notes, teen		Carried forward	£	65,755,131 7 4		61,041,951 9 2	58,367,527 18 6	41,395
	I	1	1	1	1		For reference to Notes,	see pag

DEBT ON 30TH JUNE, 1914-continued.

DERL ON 20	TH JUNE, 1914	and the second design of the	RTICULARS OF THE	SEVERAL ISSUES OF DEBI	ENTURES, FUNDED ANI	D INSCRIBED STOCK	
Amount over-raised.	Amount Required to be Raised,	Amount of Each issue Sold.	Paid off.	Outstanding.	DUE DATES.	RATE OF INTEREST PER ANNUM.	ANNUAL INTEREST ON TOTAL LOAN OUTSTANDING FOR EACH SERVICE.
£ s. d.	£ s. d.	£ s. d.	£	£ s. d.			£ 5. d.
4444 19 6		374,900 0 0	374,900		1 July, 1901	5 per cent	
415,833 10 9		406,800 0 0	406,800		1 July, 1902	5 "	
			(1,000,000		1 July, 1903	4 ,,	
		1,901,500 0 0	2 15901,500		1 July, 1905	4 " …	
		530,189 9 2		530,189 9 2	Interminable	4 " …	21,207 11 7
		224,900 0 0	224,900		1 July, 1906	4 ,,	
			(1,499,700	<sup>2</sup> 300 0 0	1 July, 1908	4 " …	
		3,249,500 0 0	{1,749,000	<sup>2</sup> 500 0 0	1 Jan., 1909	4 " …	
425,116 18 9	7d. mts	(1,120,000 0 0	20.2 0.0.2 0.00	<sup>2</sup> 500 0 0	1 July, 1910	4 " …	••••••
	nour	27,352,700 0 0	202,863,200	2 5,609,000 0 0	1 July, 1933	4 ,,	224,360 0 0
	301 ] od a	1,262,000 0 0		1,262,000 0 0	1 July, 1933	4 " …	50,480 0 0
	tt of £6,230,801 10s. 7d. to make good amounts	7,102,000 0 0	5	315,300 0 0	1 July, 1933	4 " …	12,612 0 0
	f £6 mak	7,102,000 0 0	{	6,786,700 0 0	1 Oct., 1924	3 <sup>1</sup> / <sub>2</sub> ,,	237,534 10 0
	ent o s to	1,000,000 0 0		1,000,000 0 0	1 Oct., 1924	3½ ,,	35,000 0 0
	exten Acts	2,000,000 0 0	·····	2,000,000 0 0	1 Oct., 1924	3½ " …	70,000 0 0
	re made to extent of £6,230,801 10s. to other Acts to make good amou	6,713,300 0 0		6,713,300 0 0	1 Oct., 1924	ſ	234,965 10 0
	to o	3,500,000 0 0		3,500,000 0 0	1 Sept., 1918 }	31	122,500 0 0
	we	2,109,400 0 0		2,109,400 0 0	1 Sept., 1918 J	Ĺ	73,829 0 0
	1902 ain .	{1,122,600 0 0		1,122,600 0 0	} 1 Oct., 1935	3 "/ …	78,678 0 0
	Act, 1902, certain A	(1,500,000 0 0		1,500,000 0 0	)		
	Audit . ants of l.	1,390,600 0 0		1,390,600 0 0	1 Sept., 1918	31 ,,	48,671 0 0
	Section 36 of Audit of requirements of short-raised.	[1,100,000 0 0		1,100,000 0 0	1 Oct., 1935	3 " …	33,000 0 0
	etien 36 of <i>1</i> f requiremen short-raised.	323,691 10 0	323,691 10		7 Jan., 1913 <sup>7</sup>	4 " …	
	Section 36 of of requireme short-raised	(1,000,000 0 0		1,000,000 0 0	1 Oct., 1935	3 ,,	30,000 0 0
	02			1,144,000 0 0	1 Oct., 1935	3 " …	34,320 0 0
********		{ 15,000 0 0	15,000		7 Jan., 1913 <sup>7</sup>	4 ,, 3 ,,	90,000 0 0
	the autho funds in	(3,000,000 0 0		\$,000,000 0 0	1 Oct., 1935	o ,,	
	fun	4,500,000 0 0		4,994,200 0 0	1 Sept., 1918	3 <sup>1</sup> / <sub>2</sub> ,,	174,797 0 0
	under ely, of	2,027,557 0 01					
	10, 1 stivel	( 472,443 0 0 <sup>ii</sup>	1 8	2,500,000 0 0	1 July, 1933	4 " …	100,000 0 0
******	and 1910, und respectively,	699,778 10 0	629,778 10		7 Jan., 1913 <sup>7</sup>	4 " …	
	Transfers in June, 1903 and 1910, and £1,077,632 2s. 8d., respective	879,800 0 0	879,800		7 Jan., 1918 <sup>7</sup>	4 ,,	
	une, 32 28	( 631,080 0 0	629,582	<sup>2</sup> 1,498 0 0	7 Jan., 1913 <sup>7</sup>	4 " …	
	, in J 77,6	832,000 0 0		832,000 0 0	1 Sept., 1918	31 ,,	29,120 0 0
	Lafers	( 863,947 0 0		863,947 0 0	1912 <sup>43</sup>	3 " …	25,918 8 2
	Trai	198,065 0 0		198,065 0 0	31 Dec., 1924	3 " …	5,941 19 0
41,395 9 0		61,041,951 9 2	11,567,852	49,474,099 9 2			1,732,934 18 9
see page 134.							

For reference to No

129

. 3

## STATEMENT OF PARTICULARS OF PUBLIC

				_			IN OF FODIN
YEAR Raised.	Service.	AUTHORITY.	Amount authorisi to be raised.	đĐ	Description of Stock sold.	Amount of Defentures, Funded and Inscribed Stock sold.	NET AMOUNT RAISED.
	Subsequent Loans-continued.						
	Brought forward £			d.		£ s. d. 61,041,951 9 2	£ s. d. 58,367,527 18 6
100*					T 1 101 1		
1895	Repayment of Loans	59 Vic., No. 5	977,400 0	0	Inseribed Stock	<sup>12</sup> 633,400 0 0	602,454 3 5
1895-98	Railways and other purposes {	59 Vic., No. 6 59 Vic., No. 6 1925 Stock.	$\left.\begin{array}{c} 1,332,945 & 0 \\ 222,255 & 0 \end{array}\right\}$	0 0	» ····	1,332,945 0 0 222,255 0 0	$\begin{array}{ccc}1,332,481 & 7 & 2\\222,135 & 7 & 6\end{array}\}$
1898-1901	Railways, repayment of Loans, { and other purposes.	60 Vic., No. 32 60 Vic., No. 32 1927 Stock.		0 0	33 · · ·	1,809,810 1 6	1,807,398 9 3
		No. 43, 1897	1,800,005 0	0		1,763,456 0 0	1,764,630 11 1
1901–2 1904–6	Railways, repayment of Loans, and other purposes.	No. 43, 1897 1928 Stock.			99 - 199 99 - 199		
1002.2	D.1.	No. 36, 1898		0	,,	1,500,000 0 0	1,500,000 0 0
1902-3	Railways, repayment of Loans, { and other purposes.	No. 36, 1898 1929 Stock.	} 333,650 0	0	" "		
1906-7	Bailrove monoment of Toons (	No. 42, 1899		0	""""	250,000 0 0	250,000 0 0
1500-1	Railways, repayment of Loans, and other purposes.	No. 42, 1899 1930 Stock.			", …		
1901–7	Darling Harbour Wharves Resump- tion.		4,000,000 0	0	33	{ 3,000,000 0 0 999,810 0 0	2,733,688 3 3 998,182 12 1
			Contraction of the second		[Inscribed Stock.	550,000 0 0	549,114 19 5
1903-5	Railways, Repayment of Loans, and other purposes.	No. 60, 1900	2,703,385 0	0	Debentures	$\begin{array}{cccccccccccccccccccccccccccccccccccc$	815,731 10 7 975,745 9 4 131,100 0 0
1904-9	Railways, repayment of Loans, and other purposes.	No. 62, 1901	2,997,213 0	0	Sinscribed Stock. Debentures Inscribed Stock. ""	$\begin{array}{cccccc} 1,000,000 & 0 & 0 \\ 1^51,000,000 & 0 & 0 \\ 499,981 & 0 & 0 \\ 399,876 & 0 & 0 \end{array}$	$\begin{array}{cccccccccccccccccccccccccccccccccccc$
1906	Water and Drainage	No. 93, 1902	<sup>13</sup> 200,000 0	0	Inscribed Stock	199,775 0 0	198,850 17 6
1906-12	Railways, repayment of Loans, and other purposes.	No. 108, 1902	3,070,472 0	0	{ Inscribed Stock. "Debentures	$\begin{array}{cccccccccccccccccccccccccccccccccccc$	$\begin{array}{cccc} {}^{24}1,922,904 & 0 & 11 \\ {}^{24}94,256 & 3 & 7 \\ 942,596 & 11 & 5 \end{array} \right)$
1907-9	{ Railways, repayment of Loans, } { and other purposes. }	No. 14, 1903	1,721,384 0	0	Inscribed Stock	<pre>{ 999,869 0 0 694,174 0 0</pre>	998,287 8 0 } 692,707 12 10 }
1906-7	Railways, repayment of Loans, and other purposes.	No. 31, 1904	2,040,051 0	0	» …	1,999,889 0 0	1,996,078 6 11
1909-10	Railways, and other purposes	No. 36, 1905	968,430 0	0	,,	$\left\{\begin{array}{rrrr} {}^{14}100,000 & 0 & 0 \\ 849,337 & 0 & 0 \end{array}\right.$	2494,256 3 7 848,170 18 9
1907-9	{ Railways, repayment of Loans, } and other purposes.	No. 39, 1906	1,680,800 0	0	,,	500,000 0 0 1,179,841 0 0	500,000 0 0 ( 1,175,643 18 5)
1908-11		No. 59, 1906	223,500 0	0	,,,,,,,,,,,,,,,,,,,,,,,,,,,,,,,,,,,,,,,	{ 173,500 0 0 50,007 0 0	173,422 16 3 50,000 0 0
1908-10	Wells. Railways, repayment of Loans, and		3,970,981 0		***	6 969,999 0 0	$\begin{array}{cccccccccccccccccccccccccccccccccccc$
	other purposes.					$\begin{cases} 3,000,000 & 0 \\ 950,000 & 0 \\ 111,000,000 & $	948,8661411)
1909-10	and other purposes.	No. 22, 1908	5,256,521 0	0	"	$\begin{cases} {}^{14}_{24},300,000 & 0 & \Im \\ {}^{24}_{3},000,000 & 0 & 0 \end{cases}$	$\begin{array}{cccccccccccccccccccccccccccccccccccc$
1910-11	Railways, repayment of Loans, and other purposes.	No. 16, 1969	6,112,912 0	Ó	37	$\left\{\begin{array}{rrrrrrrrrrrrrrrrrrrrrrrrrrrrrrrrrrrr$	$\begin{array}{cccccccccccccccccccccccccccccccccccc$
1911-14		No. 43, 1910	4,883,000 0	0	· " ···	$\left\{\begin{array}{cccc} 2,988,926 & 0 & 0 \\ 1,094,960 & 0 & 0 \\ 16,074 & 16 & 5 \end{array}\right.$	$\begin{array}{c} 2,984,598 10 1 \\ 1,094,352 5 11 \\ 15,074 16 5 \end{array}$
1910-14	Railways (duplications, &c.)	No. 4, 1910	<b>2</b> ,000,000 0	0	»» ···	$\left\{\begin{array}{cccc} 170,357 & 0 & 0 \\ 89,807 & 0 & 0 \\ 1,473,187 & 0 & 0 \\ 266,649 & 0 & 0 \end{array}\right.$	$\begin{array}{c ccccc} 170,036 & 13 & 8 \\ 89,762 & 6 & 0 \\ 1,471,567 & 16 & 5 \\ 266,093 & 1 & 1 \\ \end{array}$
1912-14	Railways, and other purposes	No. 25, 1911	3,868,970 0	0	Linscribed Stock.	$\begin{array}{cccccccc} 1,099,993 & 0 & 0 \\ & & & & & \\ & & & & & \\ & & & &$	$\begin{array}{cccccccccccccccccccccccccccccccccccc$
1913 1913	Railways, and other purposes Waterworks, &c	No. 13, 1912 No. 44, 1912	405,000 0 60,000 0	0 0	Inscribed Stock		$\begin{array}{ccccccc} 381,803 & 0 & 9 \\ 56,563 & 8 & 3 \\ 729,400 & 19 & 11 \end{array}$
1912-15	{ Railways, repayment of loan s, and } other purposes. }	No. 57, 1912	8,924,520 0	0	Stock	$\begin{array}{cccccccccccccccccccccccccccccccccccc$	$\begin{array}{c ccccc} 1.917,748 & 0 & 0 \\ 2,903,195 & 0 & 1 \\ 975,718 & 17 & 5 \end{array}$
1914	{ Railways (duplications, rolling }	No. 20, 1913	<b>3,000,000 0</b>	0	Inscribed Stock		2,791,913 16 0
1914	l stock, &c.). 5 Railways, and other purposes	No. 5, 1914		0	,,	3,000,000 0 0	45500,000 0 0
	TOTAL, SUBSEQUENT LOANS	£	143,300,616 7	4		126,255,637 7 1	119,540,625 0 8
				-			For reterence to Notes

## DEBT ON 30TH JUNE, 1914—continued.

DERL ON 30	)TH JUNE, 191	Non-Research Control (Control Control		NAMES OF A DESCRIPTION OF A	and second as a processing to be second		
		PAI	RTICULARS OF TH	E SEVERAL ISSUES OF DEB	ENTURES, FUNDED A	ND INSCRIBED STOC	ж.
Amount over-raised.	Amount required to be raised.	AMOUNT OF EACH ISSUE SOLD.	PAID OFF.	OUTSTANDING.	DUE DATES.	RATE OF INTEREST PER ANNUM.	ANNUAL INTEREST ON TOTAL LOAN OUTSTANDING FOR EACH SERVICE,
£ s. d. 41,395 9 0	£ s. d.	£ s. d. 61,041,951 9 2	£ 11,567,852	£ s. d 49,474,099 9 2	*******		£ s. d. 1,732,934 18 9
41,350 0 0	129.	633,400 0 0	RILLING D	633,400 0 0	1 Oct., 1935	to an allow h	and a second sec
***********	ge 1;	035,400 0 0		033,400 0 0	1 000, 1999	o per cent	19,002 0 0
	Vide note under this heading, page	$\int 1,332,945  0  0$		<b>1,332,945 0</b> 0	1912 <sup>43</sup>	3 " …	<b>3</b> 9,988 <b>7</b> 0
	ding	222,255 0 0		222,255 0 0	30 June, 1925		6,667 13 0
	hea	1,809,810 1 6		1,809,810 1 6	191243	3 ,,	54,294 6 0
	this		*******		••••••		••• /••••••
	ider	1,768,456 0 0		1,768,456 0 0	191243	31 per cent	61,895 19 2
	e ur	••••••		******************		••••	
	not	1,500,000 0 0		1,500,000 0 0	191243	$3\frac{3}{4}$ per cent	56,250 0 0
	<i>Vid</i>						
	3,046 16 0	250,000 0 0		250,000 0 0	10 Feb., 1915	3½ por cent	8,750 0 0
************							
		(3,000,000 0 0		3,000,000 0 0	1 Oct., 1935	3 per cent	90,000 0 0
*********		2 999,810 0 0		999,810 0 0	10 Aug., 1921	$3\frac{1}{2}$ ,,	34,993 7 0
		550,000 0 0 816,854 0 0	550,000		10 Aug., 1907 10 Aug., 1909	4 ,,	
		1,000,000 0 0	816,854	1,000,000 0 0	1 Mar., 1915	4 ,, 4 ,,	40,000 0 0
		( 131,100 0 0	*******	131,100 0 0	1 Apr., 1915	4 ,,	5,244 0 0
		$\left(\begin{array}{cccccc} 1,000,000 & 0 & 0 \\ 1,000,000 & 0 & 0 \end{array}\right)$		$\begin{array}{cccccccccccccccccccccccccccccccccccc$	10 Feb., 1915 1 Mar., 1915	4 ,, 4 ,,	40,000 0 0 40,000 0 0
*********	*********	499,981 0 0 399,876 0 0		499,981 0 0 399,876 0 0	10 Feb., 1915 10 Aug., 1919	$3\frac{1}{2}$ ,,	$\begin{array}{cccccccccccccccccccccccccccccccccccc$
		199,775 0 0		199,775 0 0	10 Aug., 1921	and the state of the	6,992 2 6
1.1.1		(2,000,000 0 0		2,000,000 0 0	1 July, 1950 16	91	70,000 0 0
******		- 100,000 0 0		100,000 0 0	1 July, 1950 <sup>16</sup> 1 Oct., 1922	31 ,,	3,500 0 0
		$\begin{cases} 970,472 & 0 & 0 \\ 9999,869 & 0 & 0 \\ \end{bmatrix}$	•••••••	$\begin{array}{cccccccccccccccccccccccccccccccccccc$	10 Aug., 1921	4 $3 $ $3 $ $3 $ $3 $ $3 $ $3 $ $3$	38,818 17 7 34,995 8 4
		( 694,174 0 0		694,174 0 0	10 Aug., 1923	31 ,,	24,296 1 9
*************		1,999,889 0 0		1,999,889 0 0	10 Aug., 1921	31/2 ,,	69,996 2 3
		$\left\{\begin{array}{ccccc} 100,000 & 0 & 0 \\ 849,337 & 0 & 0 \end{array}\right.$	********	$\begin{bmatrix} 100,000 & 0 & 0 \\ 849,337 & 0 & 0 \end{bmatrix}$	1 July, 1950 10 Aug., 1919	$3\frac{1}{2}$ ,, $3\frac{3}{4}$ ,,	3,500 0 0 31,850 2 9
**********		<b>500,000 0 0</b> <b>1,179,841 0 0</b>	*******	500,000 0 0 1,179,841 0 0	10 Aug., 1921 10 Aug., 1923	$\begin{array}{cccccccccccccccccccccccccccccccccccc$	17,500 0 0 0 41,294 8 8
		173,500 0 0 50,000 0 0		$\begin{array}{cccccccccccccccccccccccccccccccccccc$	10 Aug., 1921 10 Aug., 1923	3 <sup>1</sup> / <sub>2</sub> ,,	6,072 10 0
***********	982 0 0	<u>}</u> 969,999 0 0		969,999 0 0	10 Aug., 1919	33	36,374 19 3
		6 950,000 0 0	• • • • • • • • • • • • • • • • • • • •	<b>3</b> ,000,000 0 0 950,000 0 0	1 July, 1950 <sup>16</sup> 10 Aug.,1919	$ \frac{3\frac{1}{2}}{3\frac{3}{4}}, , \dots $	$\begin{array}{cccccccccccccccccccccccccccccccccccc$
	•••••••	$\begin{cases} 1,300,000 & 0 & 0 \\ 3,000,000 & 0 & 0 \end{cases}$	*******	$\begin{array}{cccccccccccccccccccccccccccccccccccc$	1 July, 1950 <sup>16</sup> 1 July, 1950 <sup>16</sup>	$\begin{array}{cccccccccccccccccccccccccccccccccccc$	$\begin{array}{cccccccccccccccccccccccccccccccccccc$
	99 0 0	$\left\{\begin{array}{rrrrrrrrrrrrrrrrrrrrrrrrrrrrrrrrrrrr$		2,750,000 0 0 125,000 0 0	1 July, 1950 <sup>16</sup> 10 Aug., 1919	$3\frac{1}{2}$ ,, $3\frac{1}{3}$ ,,	96,250 0 0 4,375 0 0
		<b>(</b> 3,237,813 0 0 <b>(</b> 2,988,926 0 0		3,237,813 0 0 2,988,926 0 0	10 Aug.,1919 10 Aug.,1919	$3\frac{3}{4}, ,, \ldots$	$\begin{array}{rrrrrrrrrrrrrrrrrrrrrrrrrrrrrrrrrrrr$
***********	750,391 7 4	$\left\{\begin{array}{cccc}1,094,960&0&0\\16,074&16&5\end{array}\right.$		1,094,960 0 0 16,074 16 5	10 Aug.,1923 10 May,1923	3 <sup>5</sup> / <sub>4</sub> ,,	41,061 0 0
1		( 170,357 0 0	••••••	170,357 0 0	10 May, 1917	4 ,,	$\begin{array}{rrrrrrrrrrrrrrrrrrrrrrrrrrrrrrrrrrrr$
************	*********	) 89,807 0 0 0 1,473,187 0 0 0	•••••••	89,807 0 0 1,473,187 0 0	10 Aug.,1919 10 Aug.,1919	$ \frac{3\frac{1}{2}}{3\frac{3}{4}} $ ,,	3,143 5 0 55,244 10 3
	67 019 10 0	(266,649 0 0) (1,099,993 0 0)		$\begin{array}{cccccccccccccccccccccccccccccccccccc$	10 May, 1923 10 May, 1917	4 ,, 4 ,,	$\begin{array}{rrrrrrrrrrrrrrrrrrrrrrrrrrrrrrrrrrrr$
**********	67,912 10 6	$\begin{cases} 529,528 & 0 & 0 \\ 2,239,442 & 0 & 0 \end{cases}$		$\begin{array}{rrrrrrrrrrrrrrrrrrrrrrrrrrrrrrrrrrrr$	1 Oct., 1922 1 Oct., 1922	4 ,, 4 ,,	21,181 2 5 89,577 13 7
**********	22,979 5 1	405,000 0 0 60,000 0 0	*	405,000 0 0 60,000 0 0	1 July, 1962 <sup>17</sup> 1 July, 1962 <sup>17</sup>	4 ,,	$\begin{array}{cccccccccccccccccccccccccccccccccccc$
*********	1 769 706 15 0	( 760,558 0 0	*******	760,558 0 0	1 Oct., 1922	4 ,,	30,422 6 5
	1,762,706 15 3	$\begin{array}{cccccccccccccccccccccccccccccccccccc$	••••••	$\begin{array}{cccccccccccccccccccccccccccccccccccc$	10 May, 1923 1 July, 1962 <sup>17</sup>	4 ,,	76,801 18 5 120,000 0 0
*	208,086 4 0	<b>(1,035,000 0 0</b> <b>3,000,000 0 0</b>		1,035,000 0 0 3,000,000 0 0	1 July, 1962 <sup>17</sup> 1 July, 1962 <sup>17</sup>	<b>4</b> ,, <b>4</b> ,,	41,400 0 0 120,000 0 0
	7,021,956 8 5	3,000,000 0 0		3,000,000 0 0	1 July, 1962 <sup>17</sup>	4 ,,	120,000 0 0
41,395 9 0	9,838,160 6 7	126,255.637 7 1	12,934,706	113,320,931 7 1			4,074,288 7 0
800 page 134.			and the second second				

131

ee page 184. 5793-R

.

STATEMENT OF PARTICULARS OF PUBLIC

		SIA	TEMENT OF	PARTICULAR	S OF TUBLIC
YEAR RAISED.	Services.	AUTHORITY.	AMOUNT AUTHORISED TO BE RAISED.	AMOUNT OF DEBENTURES, FUNDED AND INSCRIBED STOCK SOLD.	NET AMOUNT RAISED.
	MISCELLANEOUS.			£ s. d.	£ s. d
1889-90	Treasury Bills (Deficiency of 1886 and previous years)	53 Vic. No. 9	£ s. d. <sup>18</sup> 2,600,000 0 0	2,502,884 0 0	£ s. d. 2,502,884 0 0
1896	Treasury Bills (Deficiency to 30th June, 1895)	59 Vic. No. 22		1,174,700 0 0	1,174,700 0 0
1901-2	Treasury Bills (Deficiency to 30th June, 1900)	No. 68, 1900	} 755,179 4 8	755,179 4 8	755,179 4 8
1901-2	Treasury Bills (Deficiency to 30th June, 1905)	No. 8, 1901 No. 30, 1905	2 -	336,890 0 0	336,890 0 0
1892	Treasury Bills for Public Works		<sup>19</sup> 4,000,000 0 0	(3,250,000 0 0	3,233,077 1 9
1002				( 750,000 0 0	750,000 0 0
1900	Treasury Bills for Public Works	No. 46, 1899	4,000,000 0 0	4,000,000 0 0	3,972,506 6 6
10.147	and a second second		The second		
1903-4 {	Treasury Bills for Public Works, pending the )	No. 10, 1900	1.000.000 0 0	1,000,000 0 0	986,564 10 0
1400-# {	issue of Debentures or Inscribed Stock }	10. 10, 1500	1,000,000 0 0	.,,	000,00110 0
					*
1902-4	Treasury Bills for Public Works	No. 94, 1902	4,000,000 0 0	4,000,000 0 0	3,964,044 9 5
		and the second			
1903-5	Treasury Bills for Public Works, pending the issue of Debentures or Inscribed Stock.	No. 14, 1963	250,000 0 0	250,000 0 0	249,684 7 6
1905	Treasury Bills for Public Works, pending the issue of Debentures or Inscribed Stock.	No. 31, 1904	240,000 0 0	240,000 0 0	239,100 0 0
1909 {	Treasury Bills for Public Works, pending the issue of Debentures or Inscribed Stock}	No. 36, 1975 No. 19, 1907	}1,250,000 0 0	1,250,000 0 0	1,247,812 10 0
1912	Treasury Bills for Public Works, pending the issue	No. 25, 1911	2,000,000 0 0	2,000,000 0 0	1,996,502 10 0
1913)	of Debentures or Inscribed Stock. Treasury Bills for Public Works, pending the issue of Debentures or Inscribed Stock.	No 57 1912 5	750,000 0 0	750,000 0 0	748,687 10 0
1914 }			2,000,000 0 0	2,000,000 0 0	1,981,510 0 0
1918 1914}	Treasury Bills for Public Works, pending the { issue of Debentures or Inscribed Stock.	No. 43, 1910 No. 57, 1912	500,000 0 0 750,000 0 0	100,000 0 0 750,000 0 0	<b>4</b> 99,127 10 0 748,691 5 0 1,901,928 15 0
1904-6	Treasury Bills (Redemption)	No. 8, 1904	1,902,900 0 0	1,902,900 0 0	-
1888	Municipal Council of the City of Sydney Waterworks		85,000 0 0	<sup>\$1</sup> 85,000 0 0	85,000 0 0
1889	Municipal Council of the City of Sydney Sewerage Works		126,000 0 0	<sup>34</sup> 126,000 0 0	126,000 0 0
1890	Municipal Council, Darlington, Sewerage Works	••••••	5,000 0 0	\$45,000 0 0	5,000 0 0
1890	Municipal Council, Redfern, Sewerage Works		30,000 0 0	<sup>85</sup> 30,000 0 0	27,532 11 10
1893	Borough Council, Newcastle, Water Supply Works	1 1 1 1 1 1 1 1 1 1 1 1 1 1 1 1 1 1 1	16,000 0 0	<sup>\$6</sup> 16,000 0 0	16,000 0 0 4,400 0 0
1897	Municipal Council, North Sydney, Sewerage Works		4,400 0 0	4,400 0 0	4,400 0 0 1 2,500 0 0
1894	Municipal Council, Balmain, Sewerage Works		<sup>38</sup> 2,500 0 0	<sup>39</sup> 2,500 0 0	2,000 0 0
1888	Municipal Council, Ashfield— Sewerage Works		403,700 0 0	3,700 0 0	3,700 0 0
1890	Sewerage Works		40 1,500 0 0	1,500 0 0	1,500 0 0
1890	Sewerage Works		<sup>40</sup> 4,500 0 0	4,500 0 0	4,500 0 0
1.50	Municipal Council, Glebe, Sewerage Works		<sup>41</sup> 9,100 0 0	9,100 0 0	9,100 0 0
1899 to 1905 }	Advances to Settlers-Loans {	No. 1, 1899 No. 106, 1902		} 425,050 0 0	421,450 0 0
	TOTAL, MISCELLANEOUS		28,797,369 4 8	23,125,303 4 8	27,998,572 11 8
1999	TOTAL, OLD LOANS		and the second		10,872,367 17 4
	TOTAL, SUBSEQUENT LOANS		143,300,616 7 4	126,255,637 7 1	119,540,625 0 8
1	GRAND TOTALS	£	183,018,816 10 3	165,746,770 11 9	158,411,565 9 8
	La prime de la contra de la con	I top in the second	A CAMPAGE AND A CAMPAGE AND A CAMPAC	And the second second second	For reference to Notes,

The Treasury, New South Wales, Sydney, 11th August, 1914.

DEBT ON 30TH JUNE, 1914—continued.

		PARTICU	LARS OF THE SEV	ERAL ISSUES OF DEBENT	URES, FUNDED AND	INSCRIBED STOC	DK.
AMOUNT OVER- RAISED.	Amount required to be raised.	AMOUNT OF EACH ISSUE SOLD.	PAID OFF.	Outstanding,	DUE DATES.	RATE OF INTEREST PER ANNUM.	ANNUAL INTEREST ON TOTAL LOAN OUTSTANDING FOR EACH SERVICE.
£ s. d.	£ s. d.	£ s. d. 2,502,884 0 0	£ 2,502,884	£ s. d.	Annual payments	3&4 p.cent.	£ s. d.
		1,174,700 0 0	1,174,700		Annual payments	and the second	
		755,179 4 8	755,179/4/8		Annual payments	Constant and	
		336,890 0 0 (3,250,000 0 0	<b>336,890</b> <b>3,250,000</b>		Annual payments 1 Oct., 1896		
}	16,922 18 3	750,000 0 0	750,000		1896		
		(1,000,000 0 0	1,000,000		1 March, 1902.	120	
	27,493 13 6	1,000,000 0 0 500,000 0 0	<sup>15</sup> 1,000,000 <sup>25</sup> 500,000	••••••	1 March, 1905 1 May, 1905	31 ,,	
	21,400 10 0	500,000 0 0	<sup>26</sup> 500,000 <sup>26</sup> 500,000		1 Sept., 1905 1 Feb., 1906		
N		500,000 0 0 500,000 0 0	<sup>26</sup> 500,000 500,000	******	1 June, 1906 1 Aug., 1907		
	13,435 10 0	37,000 0 0	37,000 260,000		1 Sept., 1907 1 Oct., 1907	4 "	
		$\left(\begin{array}{cccccccccccccccccccccccccccccccccccc$	203,000	···· · · · · · · · · · · · · · · · · ·	1 Nov., 1907		•••••••
	·	<b>2,000,000 0 0</b> 75,000 0 0	2,000,000 75,000		15 Jan., 1907 1 April, 1907	4	
	35,955 10 7	1,000,000 0 0	1,000,000 325,000		1 July, 1907	4 ,,	
	004040 EQ 4	$\begin{array}{c ccccccccccccccccccccccccccccccccccc$	500,000	*** *** *** **** ****	1 July, 1907 1 Nov., 1907	4 ,,	
	315 12 6	L 100,000 0 0 250,000 0 0	100,000 250,000		5 March, 1908 1 Jan., 1908		
	900 0 0	240,000 0 0	240,000		1 July, 1907		
	2,187 10 0	\$ 750,000 0 0	750,000 500,000		1 July, 1909	27	·
	3,497 10 0	2 500,000 0 0 2,000,000 0 0	2,000,000		19 Aug., 1909 16 May, 1913	1.	
	1,312 10 0	750,000 0 0	750,000		30 May, 1914		
	8,490 0 0	2,000,000 0 0		2,000,000 0 0	27 Nov., 1914	31	
	872 10 0 1,308 15 0	500,000 0 0 750,000 0 0		750,000 0 0	27 Nov., 1914 30 May, 1915	55	
	071 5 0	$\begin{cases} 402,900 & 0 & 0 \\ 26500,000 & 0 & 0 \end{cases}$	402,900 500,000	••••••	1 May, 1910 1 Sept., 1910		**************
**********	971 5 0	$\begin{cases} 26500,000 & 0 & 0 \\ 26500,000 & 0 & 0 \end{cases}$	500,000 500,000	••••••	1 Feb., 1911 1 June, 1911	31 ,,	
		85,000 0 0	85,000		1 Jan., 1912		
		126,000 0 0	126,000		Various years.	the month was	
	•••••	5,000 0 0	5,000	{	2 May, 1891 2 July, 1891	б и	
••••••		30,000 0 0	30,000		1 July, 1912	4 ,,	
		16,000 0 0	<sup>37</sup> 16,000		1 Dec., 1901	5 "	
		4,400 0 0	4,400		1 Jan., 1897	6 "	
		2,500 0 0	2,500		30 Sept., 1898	6 "	
		3,700 0 0	3,700		1 Oct., 1903	41 ,,	
		1,500 0 0	1,500		1 July, 1895	5 "	
		4,500 0 0	4,500		1 Aug., 1900	. 5 <del>1</del> "	
		9,100 0 0	9,100		1 Mar., 1898	. 4 <sup>1</sup> / <sub>2</sub> "	
		425,050 0 0	<sup>43</sup> 305,000	120,050 0 0	1919 44	. 3 per cent.	3,601 10 0
marinent	113,663 4 10	23,125,303 4 8	24,755,253/4/8	3,370,050 0 0			3,601 10 0
25,969 6 5		11,365,830 0 0	11,361,780	4,050 0 0			135 0 0
41,395 9 0		126,255,637 7 1	12,934,706	113,320,931 7 1			4,074,388 7 0
67,364 15 5	9,951,823 11 5			116,695,031 7 1			4,07 ,124 17 0
see page 134.		AND A LINE CRAMER CONTRACTOR	arbite atomic to the			1 manut	

133

A. P. PEARSON, Comptroller of Accounts.

## NOTES .- STATEMENT OF PUBLIC DEBT.

- 1. £25,000 repaid by Government of Victoria.
- Overdue and unpresented
- Overtue and unpresented.
   This amount was included in a sum of £7,365 3s. 4d. paid over to the Sydney Railway Company, being the premium gained on two issues of £50,000 and £150,000 under the Act 16 Vic. No. 39. The third loan of £17,500 was issued at a discount of £929, which was supplied for the service from the Consolidated Revenue.
   Credited to the Consolidated Revenue Fund.
- 5. The amount short-raised under this Act, viz., £175,838 13s. 1d., has been made good from the Consolidated Revenue
- Fund.
  6. Of these sums, £2,050,000 were issued in Debentures. The £2,000,000 loan of 1882 was issued in Debentures also, but they were subsequently authorised to be exchanged for Inscribed Stock at the option of the holders—a privilege which was availed of to the extent of £1,186,300 only.
  7. The amount of Stock sold under the Funded Stock Act of 1892, 56 Vic. No. 1, was £2,549,350. The premium, amounting to £9,896 14s., was, after deducting expenses for commission on sales, viz., £2,363 9s. 6d., transferred to the Consolidated Revenue Fana, viz., £7,533 4s. 6d. The net proceeds were distributed to the purposes of the following Acts, viz.:—52 Vic. No. 17, £323,691 10s.; 53 Vic. No. 23, £15,000; 55 Vic. No. 35, £699,778 10s.; 56 Vic. No. 24, £879,800; 57 Vic. No. 17, £631,080. The stock being redeemable after 27th October, 1912, at option of the Government, upon giving twelve months' notice, notice was given as to the redemption on 7th January, 1913.
  8. £4,500,000, Inscribed Stock, issued in September, 1891; £494,200, Conversion Stock, issued May, 1891; and £2,027,557, being portion of loan of £2,500,000, floated October, 1893. The balance of loan (£472,443) is issued under Act 55 Vic. No. 35.
  9. Includes £494,200 Conversion Stock, as follows:—19 Vic. Nos. 38 and 40, £100; 22 Vic. No. 22, £2,000; 24 Vic
- under Act 55 Vic. No. 35.
  9. Includes £494,200 Conversion Stock, as follows :-19 Vic. Nos. 38 and 40, £100; 22 Vic. No. 22, £2,000; 24 Vic No. 24, £10,700; and 24 Vic. No. 26, £2,200-matured 1st July, 1891; 25 Vic. No. 19, £279,200-matured 1st January, 1892; and £200,000 Conversion Stock sold during 1893 and 1894, realising £189,600.
  10. Loan of £2,500,000 under these Acts conjointly floated in London in October, 1893.
  11. Loan of £832,000, issued September, 1894, to meet Debentures under Acts 26 Vic. No. 14 and 27 Vic. No. 14, maturing on 1st January, 1895.
  12. Loan of £4,000,000 prized in London October, 1805.

- Dola of £332,000, issued September, 1994, to meet Debentures under Acts 26 Vic. No. 14 and 27 Vic. No. 14, maturing on 1st January, 1895.
   Loan of £4,000,000 raised in London, October, 1895.
   Authority for further issue of Stock under the provisions of section 3, subsection (1), of the Act has lapsed.
   Loan of £1,500,000 under chese Acts conjointly floated in London in February, 1909.
   Debentures issued under Act 86 Vic. No. 17, maturing 1st July, 1905, and Treasury Bills issued under Act No. 46, 1899, matured 1st March, 1905, were exchanged to the extent of £564,600 and £64,500 respectively, for Debentures issued under Acts No. 60, 1900, and No. 62, 1901, conjointly, in London in January, 1905.
   At Government option on and after 1st July, 1930, upon giving six months' notice.
   Issued to cover Consolidated Revenue deficiency of 1586 and previous years. First issue, of £2,502,884 at 4 per cent. for five years, matured on 1st January, 1805, but bills to extent of £750,000 having been retired by annual payments of £150,000, fresh bills to extent of £1,752,884 were then issued for a further period of five years, maturing 1st January, 1900, at 3 and 4 per cent. the latter rate being allowed only on bills representing Truits Funds, the relative Statutes to which provided for investment at not less than 4 per cent. The respective re-issues were £1,364,384 at 3 per cent. £388,500 at 4 per cent.
   Issued on account of authorisations by the various Loan Acts.
   Debentures issued under Acts 41 Vic. No. 7 and 43 Vic. No. 16, 1909, in London in February, 1910.
   Loan of £1,500,000 under these Acts conjointly floated in London in March, 1913
   Loan of £1,500,000 under these Acts conjointly floated in London in March, 1913
   Loan of £1,500,000 under these Acts conjointly floated in London in March, 1913
   Loan of £1,500,000 under these Acts conjointly floated in London in March

- interest at a similar rate.
- Discounted on 8th January, 1909, at rate of  $2\frac{3}{4}$  per cent. per annum, the amount of discount paid 27. Currency 174 days.
- being £9,832 4s. 28. Currency 181 days. Di being £6,198 12s. 7d. Discounted on 19th February, 1909, at rate of 22 per cent. per annum, the amount of discount paid
- Discounted on 16th May, 1912, at rate of 31 per cent. per annum, the amount of discount paid 29. Currency 1 year. being £70,000.
- Discounted on 30th May, 1913, at rate of 4 per cent. per annum, the amount of discount being 30. Currency, 1 year. £30,000.
- Discounted on 27th November, 1913, at rate of 4 per cent. per annum, the amount of discount paid gl. Currency 1 year. being £80,000.
- Discounted on 15th January, 1914, at rate of 4 per cent. per annum, the amount of discount paid Currency 1 year. Discou being £17,315 0s. 10d. 32.
- Discounted on 30th May, 1914, at rate of £3 13s. 9d. per cent. per annum, the amount of discount 33. Currency 1 year. Disco paid being £27,656 5s.
- 34. Taken over by Government with Sewerage and Water Works under Act 43 Vic. No 32, Metropolitan Water and Sewerage Act of 1880.
- 35. Taken over by Government with Sewerage Works under Act 53 Vic. No. 16, Metropolitan Water and Sewerage Act Amendment Act of 1889.
- 36. Taken over by Government with Water Supply Works under Act 55 Vic. No. 27, Hunter District Water Supply and Sewerage Act of 1892.
- 37. Sinking Fund, £3,788 23. 1d., handed over by Newcastle Borough Council and credited to Trust Fund in 1893.
- 33. Mortgage was held by Australian Mutual Provident Society from the Balmain Municipal Council. Interest paid by Government from 1st July, 1894.
- 39. Taken over by Government with Stormwater Sewer in Beattie-street, Balmain, under Act 57 Vic. No. 12, Metropolitan Water and Sewerage Act Extension Act of 1894.
- 40. Ashfield Municipal Council, Sewerage Debentures taken over by the Government.
- 41. Glebe Municipal Council, Sewerage Debentures taken over by the Government.
- Glebe Humerpar Council, Sewerage Debentures taken over by the Government.
   £6,000,987 4s. 2d. from Consolidated Revenue Fund, £3,518,717 18s. 3d. by State Debt Commissioners, £19,170,934 2s. 3d. by renewals under Loan Acts, £287,700 Municipal Debentures charged Works Loan Votes, £375,500 account Immigration, £19,392,900 Treasury Bills paid off from General Loan Account, and £305,000 Advances to Settlers Stock cancelled in terms of section 18 of Government Savings Bank Act, 1906.
- 43. Minimum date expired, redeemable at option of the Government, upon giving twelve months' notice.
- 44. Redeemable on or after 4th April, 1919, at option of the Government, upon giving twelve months' notice.
- 45. Part proceeds only, balance to be brought to account in 1914-15.

## Public Debt.

## STATEMENT showing the DUE DATES, &c., of OUTSTANDING DEBENTURES, FUNDED and INSCRIBED STOCK, and TREASURY BILLS, on 30th June, 1914.

YEAR WHEN DUE. AUTHORISING ACT.		DEBEN-	INSCRIBED AND TREASURY		TOTAL.	ANNUAL INTERES		
YEAR WHEN DUE.	AUTHORISING ACT.	TURES.	FUNDED STOCK.	BILLS.	10140.	Rate.	Amount.	
		£	£ s. d.	£ s. d.	£ s. d.		£ s. ć	
890	23 Vic. No. 5	200a			200 0 0	5 P cent.		
895	27 Vic. No. 14	200 <i>a</i>			200 0 0	- 33		
895-6	29 Vic. No. 9	100 <i>a</i>			100 0 0	,,		
896-7	29 Vic. No. 23	600 <i>a</i>			600 0 0			
908-9	38 Vic. No. 2 40 Vic. No. 12 41 Vic. No. 4}	800 <i>a</i>			800 0 0	4 P cent.		
910-11	41 Vic. No. 7 } 43 Vic. No. 11 }	<b>5</b> 00 <i>a</i>			500 O C	) 92	••••••	
912–13	56 Vic. No. 1		1,498 0 Oa		1,498 0 0	) "		
(	58 Vic. No. 14		863,947 0 0					
1. 1. 1. 1. 1.	59 Vic. No. 6		1,332,945 0 0		4,006,702 1 6	3 P cent.	120,201 1	
.912-13 (b)	60 Vic. No. 32		1,809,810 1 6	·····J		1 Same		
	No. 43, 1897		1,768,456 0 0		1,768,456 0 0	) 3½ Pcent.	61,895 19	
l	No. 36, 1898		1,500,000 0 0	••••	1,500,000 0 0	) 34 Pcent.	56,250 0	
[	No. 60, 1900 No. 62, 1901 No. 42, 1899	1,131,100 1,000,000	250,000 0 0	}	250,000 0	) 4 P cent. ) 31Pcent.	8,750 0	
1914-15	No. 62, 1901	{	1,000,000 0 U 499,981 0 0		499,981 0			
	No. 43, 1910 No. 57, 1912 No. 57, 1912		······· {	500,000 0 0 750,000 0 0 2,000,000 0 0		$\begin{array}{c c} 0 & (c) \\ 0 & (d) \\ 0 & (e) \end{array}$		
(	No. 4, 1910		170,357 0 0		170,357 0	0 4 P cent	6,814 5	
1916-17 2	No. 25, 1911		1,099,993 0 0		1,099,993 0	0 »»	43,999 14	
(	48 Vic. No. 26		5,609,400 0 0	)			1. Starting	
	52 Vic. No. 16		1,390,600 0 0		12,826,200 0	0 0170	440.017 0	
1918-19	54 Vic. No. 33		4,994,200 0 0		12,826,200 0	0 31 pcent	. 448,917 0	
	57 Vic. No. 17		832,000 0 0	······			La by rake	
1	No. 62, 1901		399,876 0 0					
	No. 36, 1905		849,337 0 0				A COLORADO	
	No. 19, 1907		969,999 0 0		6,158,138 0	0 31 Pcent	. 230,930 3	
1010 00	No. 22, 1908		950,000 0 0				and the second	
1919-20	No. 43, 1910		2,988,926 0 0					
	No. 16, 1909		125,000 0 0 3,237,813 0 0		125,000 0 3,237,813 0			
	No. 4, 1910		89,807 0 0 1,473,187 0 0			0 319 cent 0 319 cent		
Carried	forward£	2,133,500	34,207,132 1 6	3,250,000 0 0	39,590,632 1	6	1,304,682	

(a) Overdue.
 (b) Rédeemable at option of Government, upon giving twelve months' notice.
 (c) Currency one year, due 27th November, 1914. - Discounted on 30th May, 1915. - Discounted on 30th May, 1914, at rate of £3 13s. 9d. per cent. per annum.
 (d) Currency one year, due 30th May, 1915. - Discounted on 30th May, 1914, at rate of £3 13s. 9d. per cent. per annum.
 (d) Currency one year, due 27th November, 1914. - Discounted on 27th November, 1913, at rate of £4 per cent. per annum.

## PUBLIC DEBT—continued. STATEMENT SHOWING DUE DATES, &c.-continued.

4

8

YEAR WHEN DUE.	AUTHORISING ACT.	DEBEN- TURES.	INSCRIBED AND FUNDED STOCK.	TREASURY BILLS.	TOTAL.	ANNU	AL INTEREST.
Kanala Cala 2		TURES.	FUNDED STOCK.	DIELS.		Rate.	Amount.
Brought	forward£	£ 2,133,500	£ s. d. 34,207,132 1 6		£ s. d. 39,590,632 1 6		£ s. d. 1,304,682 5 6
algen and a large and	No. 10, 1900		999,810 0 0	·············	All the second second		
in the second second	No. 93, 1902		199,775 0 0				
1921-2	No. 14, 1903		999,869 0 0		4,872,843 0 0	31.49 cont	170 540 10 0
	No. 31, 1904		1,999,889 0 0		4,072,043 0 0	og peent.	170,549 10 0
.7.8	No. 39, 1906		500,000 0 0				
į	No. 59, 1906		173,500 0 0	······		North N	
1922–23	No. 4, 1910 No. 48, 1910 No. 57, 1912 No. 108, 1902 No. 25, 1911 No. 25, 1911	 1,500,000 3,000,000	$\begin{array}{cccccccccccccccccccccccccccccccccccc$		6,702,771 16 5	4 P cent.	268,110 17 5
L	No. 57, 1912 5						
1923-4	No. 14, 1903 No. 39, 1906	••••••	694,174 0 0 1,179 841 0 0		1,874,015 0 0	31#cent.	65,590 10 6
(	No. 59, 1906 No. 43, 1910		50 000 0 0 1,094,960 0 0	}	1,144,960 0 0	3 <sup>3</sup> Wcent.	42,936 0 0
1924-5	44 Vic., No. 28 45 Vic., No. 22 46 Vic., No. 23 48 Vic., No. 26 58 Vic., No. 14 59 Vic., No. 6	······	$\begin{array}{cccccccccccccccccccccccccccccccccccc$		16,500,000 0 0 420,320 0 0		
	43 Vic., No. 11	· · · · ·	5,609,000 0 0	••••••			
1022.4	44 Vic., No. 12		1,262,000 0 0	•••••••			
1933-4	44 Vic., No. 28		315,300 0 0	········	9,686,300 0 0	4 P cent.	387,452 0 0
a the line	54 Vic., No. 33		2,027,557 0 0	•••••	and the second second		
In a said the	55 Vic., No. 35		472,443 0 0	·····		*	
1935-6	50 Vic., No. 28 52 Vic., No. 17 53 Vic., No. 23 59 Vic., No. 5 No. 10, 1900	·······	$\begin{array}{cccccccccccccccccccccccccccccccccccc$	}	12,500,000 0 0	3 P cent.	375,000 0 0
· · · · · · · · · · · · · · · · · · ·	No. 108, 1902 No. 19, 1907 No. 108, 1902		2,000,000 0 0 3,000,000 0 0		A start a s		
1950-1 (a)	No. 36, 1905	{	1,500,000 0 0	••••••••	12,250,000 0 0	Bi Pcent.	428,750 0 0
	No. 22, 1908 No. 22, 1903 No. 16, 1909	······	3,000,000 0 0 2,750,000 0 0	······			
1942–63 (b)	No. 13, 1912 No. 44, 1912 No. 57, 1912 No. 57, 1912	}	1,500,000 0 0 3,000,000 0 0		10,500,000 0 0 4	4 Pcent.	420,000 0 0
	No. 20, 1913 No. 5, 1914		3,000,000 0 0 3,000,000 0 0				
Interminable (being unpresented balance of Debentures pay- able off in 1882)	17 Vie., No. 34 19 Vie., Nos. 38 & 40	250		·······	250 0 0		
Interminable	36 Vic., No. 21		530,189 9 2		530,189 9 2	4 P cent.	21,207 11 7
Permanent	18 Vic., No. 40	2,700			2,700 0 0	5 Pcent.	135 0 0
1918–9 (c)	Advances to Settlers Loan Act of 1899.		120,050 0 0	******	120,050 0 0 8	3 Pcent.	3,601 10 0
Total Amount Out- standing, 30th June. 1914	£	6,636,450	106,808,581 7 1	3,250,000 0 0	116,695,031 7 1	•••••	4,078,124 17 0

(a) Redeemable at Government option on or after 1st July, 1930, on giving six months' notice. (b) Kedeemable at Government option on or after 1st July, 1942, on giving six months' notice. (c) Reaeemable at Government option on giving twelve months' notice. The Treasury, New South Wales, Sydney, 11th August, 1914.

A. P. PEARSON, Comptroller of Accounts.

#### 136


#### PUBLIC DEBT.

STATEMENT showing Distribution and Dates of Payment of Interest on Public Debt on 30th June, 1914.

Amount         Teal.         of insertion         interd         i	Description of Stock.	St	ock.	Due date of Payment	5 per	1	1	1	1	
$ \begin{array}{ c c c c c c c c c c c c c c c c c c c$	Description of Stock.	Amount.	Total,			4 per cent.	$3\frac{3}{4}$ per cent.	3 <sup>1</sup> / <sub>2</sub> per cent,	3 per cent.	Total Interest.
$ \begin{array}{ c c c c c c c c c c c c c c c c c c c$	Debentures (in London)	$\begin{array}{cccccccccccccccccccccccccccccccccccc$		1 Jan. and 1 July 1 Mar. and 1 Sept.	 60 					)
$ \begin{array}{ c c c c c c c c c c c c c c c c c c c$	Debentures (in Sydney)	$\begin{array}{cccccccccccccccccccccccccccccccccccc$	236,300 0 0	1 Jan. and 1 July 1 Mar. and 1 Sep.	75 	104 0 0		······	********	\$ 9,423 0 0
Inscribed Stock (transferred from London to Sydney) $176,500 \ 0 \ 0 \ 3,35,44146$ $136,882 \ 6 \ 3 \ 3,5,44146$ $143,537 \ 0 \ 9$ $11 \ Mar. and 1 \ Sept.$ $11 \ Mar. and 1 \ Mar. and 1 \ Sept.$ $11 \ $	Inscribed Stock (in London)	$\begin{array}{cccccccccccccccccccccccccccccccccccc$	73,818,962 19 3	1 Jan. and 1 July 1 Mar. and 1 Sept. 1 April and 1 Oct.	•••		······	$\begin{array}{rrrrrrrrrrrrrrrrrrrrrrrrrrrrrrrrrrrr$	******	2,623,263 14 1
New South Wales Funded Stock $3,473,121 \ 16 \ 5 \\ 4,006,702 \ 1 \ 6 \\ 9,480,102 \ 0 \ 0 \\ 13,514,008 \ 0 \ 0 \\ 1,498 \ 0 \ 0 \ 0 \\ 1,498 \ 0 \ 0 \ 0 \\ 1,498 \ 0 \ 0 \ 0 \\ 1,498 \ 0 \ 0 \ 0 \ 0 \ 0 \ 0 \ 0 \ 0 \ 0 \ $	Inscribed Stock (transferred from London to Sydney)	$\begin{array}{rrrrrrrrrrrrrrrrrrrrrrrrrrrrrrrrrrrr$	413,537 0 9	1 Jan. and 1 July 1 Mar. and 1 Sept. 1 April and 1 Oct.	 	••••••		$\begin{array}{rrrrrrrrrrrrrrrrrrrrrrrrrrrrrrrrrrrr$		} 14,355 5 11
New South Wales 1924 Stock, Act 58 Vic. No. 14	New South Wales Funded Stock	$\begin{array}{cccccccccccccccccccccccccccccccccccc$		10 May and 10 Nov. 10 Feb. and 10 Aug. 10 Feb. and 10 Aug. 10 Feb. and 10 Aug.	···. ··· ···	138,924 17 5	 506,778 13 6	331,803 11 4	120,201 1 2 	} ] 1,137,708 3 5
New South Wales 1924 Stock, Act 58 Vic. No. 14	New South Wales 4 per cents	**********	530,189 9 2	Quarterly-	1	01.005.11				
New South Wales 1925 Stock, Act 59 Vic. No. 6	New South Wales 1924 Stock, Act 58 Vic. No. 14		198.065 0 0	1 July, and 1 Oct.	)		••••••	•••••		
Treasury Bills, Acts No. 43, 1910, and No. 57, 1912)							*******			5,941 19 0
					•••	*** ******	•••••••	••••••	6,667 13 0	6,667 13 0
$(Public Works) \{ 101, 01, 01, 01, 01, 01, 01, 01, 01, 01$	(Public Works)	********		(a) (b)						
Treasury Bills, Act No. 57, 1912 (Public Works)	Treasury Bills, Act No. 57, 1912 (Public Works)		2,000,000 0 0	(c)						
Advances to Settlers, Inscribed Stock	Advances to Settlers, Inscribed Stock		120,050 0 0 1	0 Feb. and 10 Aug.						Ver survey ward
TOTALS	TOTALS	£	116,695,031 7 1		135	1,272,828 9 0				

The Treasury, New South Wales, Sydney, 11th August, 1914. (\*) Currency one year, due 27th Nov., 1914-discounted on 15th Jan., 1914, at rate of £4 per cent. per annum.
 (b) Currency one year, due 30th May, 1915-discounted on 30th May, 1914, at rate of £3 13s. 9d. per cent. per annum.
 (c) Currency one year, due 27th Nov., 1914-discounted on 27th Nov., 1913, at rate of £4 per cent, per annum.

A. P. PEARSON, Comptroller of Accounts. 137



# BALANCE STATEMENT SHOWING THE LEDGER BALANCES

AND THE

DISTRIBUTION INTO CASH AND SECURITIES

ON 30TH JUNE, 1914.

STATEMENT. BALANCE

141

Showing the LEDGER BALANCES on the various Accounts of the Government of New South Wales on the 30th June, 1914, and the distribution of the same into Cash and Securities.

SHOWIE	ig the medder Dalances on the various recount.		NAMES OF TAXABLE PARTY OF TAXABLE PARTY OF TAXABLE PARTY OF TAXABLE PARTY.		wates on the both bane, 1911, and the distribution	est, or sub-transferences	这些是有人的。在这次是的这些是一家的主要的一些同	APANAAA # DESCRIPT
Reference. No. Page.	HEAD OF ACCOUNT.	Dr. or Cr.	BALANCES ON 30TH JUNE, 1914.		DISTRIBUTION.	Слен.	SECURITIES.	TOTAL.
			£ s. d. £ s.	d.	£ s. d. Special Deposits Account— With Bank of New South Wales 2,886,597 10 3	£ s. d.	£ s, d.	£ s. d.
					With Commercial Banking Company of Sydney, Limited 2,113,242 14 0	4,999,840 4 3		siloni, 20, si
	•				Treasury Chest— Treasury Guarantee Fund—			
	NOB STATEMENT	A.J	BA		New South Wales Funded Stock		16,500 0 0	
	THE LEUCERIC BALLANCES	b/A	WOBS		Metropolitan Board of Water Supply and Sewerage Trust Account—Fixed Deposit		1,250 0 0	2 × Comolo
	and loss of the second s				Miscellancous	•••••	18,291 2 2	
2 45	Special Deposits Account	. Cr.	5,035,881 6	5	Total Special Deposits Account—Cash and Securities £	4,999,840 4 3	36,041 2 2	5,035,881 6 5
	ATOL JUNC 1974							
	Special Accounts :				Special Accounts- With Bank of New South Wales-	A. mandi y	angun aya yang ang s	and in a
	Colonial Treasurer's Master in Equity Account	. ,,	105,866 1 2		Colonial Treasurer's Master in Equity Account	105,866 1 2		
	Colonial Treasurer's Master in Lunacy Account	• •	24,570 10 9		Colonial Treasurer's Master in Lunacy Account	24,570 10 9		artest heat an
3 47 {	Colonial Treasurer's Public Trustee Account	• • • • •	142,302 13 0		Colonial Treasurer's Public Trustee Account	142,302 13 0		
	Colonial Treasurer's Prothonotary Account	23	3,915 8 1		Colonial Treasurer's Prothonotary Account	3,915 8 1		
	Colonial Treasurer's Registrar of Probates Account	• • • •	28,464 6 2		Colonial Treasurer's Registrar of Probates Account	28,464 6 2	•••••	
	Total Special Accounts	e "	305,118 19	) 2	Total Special Accounts £	305,118 19 2	••••••	305,118 19 2
	Carried forward		£ 5,341,000 8	5 -	Carried forward £	5,304,959 3 5	36,041 2 2	5,341,000 5 7
			and the first second strength				The second s	the second s

## BALANCE

#### STATEMENT—contd. 1 - 9041. Tam

C1.		ing the LEDGER BALANCES on the various Account	s of th	ne Government of New South	Wales on the 30th June, 1914, and distribution of	the same into C	Jash and Securit	les—conta.
eference		HEAD OF ACCOUNT	Dr. or	BALANCES ON 30TH JUNE, 1914.	DISTRIBUTION.	CASH.	SECURITIES.	TOTAL.
0. <b>Pa</b>	ge.	induction of a second s	Cr.					
1				£ s. d. £ s. d.		£ s. d.	£ s. d.	£ s. d.
		D. M. Commit	Cr.	5,341,000 5 7	Brought forward £	5,304,959 3 5	36,041 2 2	5,341,000 5 7
	-	2xxxgir -	,,,	430,682 3 5	Closer Settlement Account-			100.000 0 5
4 5	51	Closer Settlement Account	,,		With Commercial Banking Company of Sydney, Limited $\pounds$	430,682 3 5		430,682 3 5
		Dublie Works Account	,,	218,786 16 9	Public Works Account—			010 700 10 0
5 (	59	Public Works Account	,		With Bank of New South Wales	218,786 16 9		218,786 16 9
_		D. Torn Account 1913	33	1,006,007 4 0	Railways Loan Account, 1913 — £ s. d.		and the second second	
4	73	Railways Loan Account, 1913			With Bank of New South Wales 538,682 18 8 With Commercial Banking Company of			
				ivariant Canad	Sydney, Limited 467,324 5 4	1,006,007 4 0		1,006,007 4 0
				£ 6,996,476 9 9	Total, Credit BalancesCash and Securities $\pounds$	6,960,435 7 7	36,041 2 2	6,996,476 9 9
		6 0 000.01	Cr.	£ 0,990,410 9 9	Less Debit Balances—			
		Less Debit Balances-	-	793,978 1 6	Consolidated Revenue Account-		~	
1	4	Consolidated Revenue Account	Dr.	793,978 1 0	With Bank of New South Wales385,428511			
				and an and a second la selle	With Commercial Banking Company of Sydney, Limited 433,549 15. 7		RATI	
					Less Cash in hands of the Receiver 818,978 1 6 25,000 0 0	-		
		the sea of the sea of the sea of		market where and		793,978 1 6	·	793,978 1 6
8	98	General Loan Account	>>	4,577,588 18 5	General Loan Account— £ s. d. 2 604 456 1 6	-	1 1 D idea	
					With Bank of New South Wales 2,604,456 1 6 With Commercial Banking Company of	TRACE IN		
					Sydney, Limited 1,973,132 16 11	4,577,588 18 5	•••••	4,577,588 18 5
		T The inditure Suspense Account	,	228,842 3 10	Loans Expenditure Suspense Account — $\pounds$ s. d.			
9	111	Loans Expenditure Suspense Account		N. C. S.	With Bank of New South Wales 117,535 6 0 With Commercial Banking Company			
					of Sydney, Limited 111,306 17 10	228,842 3 10		228,842 3 10
7.0	110	Bailway Store Suspense Account	,	94,636 11 2 5,695,045 14 11	Railway Store Suspense Account— With Bank of New South Wales	. 94,636 11 2		94,636 11 2
10	112	Railway Store Suspense Account	100	5,095,045 14 14	London Remittance Account-			
		In the second se			£ s. d With Bank of New South Wales 83,729 14 10			
10					With Commercial Banking Company of Sydney, Limited 111,928 15 7			195,658 10 5
		I A LER LA LE LA LA LE LA LA LE LA LA LE LA		P restautors compared since				5,890,704 5 4
		La the print to be the second of the		a contraction of the		£ 5,890,704 5 4		
					Total Sydney-Net Credit Balances-Cas and Securities	$\stackrel{\text{sn}}{\pounds}$ 1,069,731 2 3	36,041 2 2	1,105,772 4 5
				Anna an Internet and	Add London Bank Account on date of latest advices, viz. : On Current Account	- 105 659 10		195,658 10 5
-		GRAND TOTALS		£ 1,301,430 14 10	GRAND TOTALS	£ 1,265,389 12 8	36,041 2 2	1,301,430 14 10
2	1	GRAND LUTALS					W. 4	A. HOLMAN, Treasurer.
The '	Tre	asury. New South Wales,		A. P. PEARSON, Comptroller of Accounts	and successive where the second s			1 1 touritie

The Treasury, New South Wales, Sydney, 11th August, 1914.

Reference.

No. Page.


4

Comptroller of Acco

I HEREBY certify that the ledger balances above shown were, on 30th June, 1914, represented by the cash and securities, detailed in the foregoing Statement, allowance being made for unpresented cheques at that date. Given under my hand, this 21st day of September, 1914.
F. A. COGHLAN. F. A. COGHLAN, Deputy Auditor-General.

143

1914, and distribution of the same into Cash and Securities-contd.



## REPORT

OF THE

# AUDITOR-GENERAL

FOR THE YEAR ENDED

30TH JUNE, 1914.

# REPORT

OF THE

# AUDITOR-GENERAL

FOR THE FRAR SMDED

9

SOM JUNE, 1914.

## AUDITOR-GENERAL'S REPORT, 1913-14.

## CONTENTS. ...

Part I.—Introductory	 		••••	 	 PAGE. 149–152
		-			

Part II.—The Treasurer's Acco	ounts										153-166
Consolidated Revenue Account											153
Abridged Account Current, 1913-14								***		***	154-5
Revenue Collections											156
,, Expenditure 1912-13 and 19											157
,, Receipts and Expenditure 1	905-14										158
Receipts Returned											158
Unpaid Accounts			and .								158
Various Loan Accounts											159
Public Debt								24.2			159
Repayment of Loans,											160
Excess Receipts derived from Loan Expen	diture										160
State Debt and Sinking Fund											160 - 1
Balance Statement 1913-14											161
Special Deposits Account											161
Abridged Account Current 1913-14		***		***							162
Special Accounts	20.00					***					162
Closer Settlement Account	***		4.44								162
Abridged Account Current, 1913-14	***		***								162,
Public Works Account	175				C 444						163
Abridged Account Current, 1913-14		4.4.4			••						163
Railways Loan Accounts		800		1.1		4.9.4					164
Abridged Account Current, 1913-14	÷	***	+++	19.8.92							164
General Loan Account	***	***	(8.8.8.)		•••			***			164
Abridged Account Current, 1913-14	4.4.4				***		***				165
Loans Expenditure Suspense Account		***	14.9.8		***				***	te ste	166,
Railway Store Suspense Account			1.4.4(4)	***							166
Bank and Ledger Balances			1					***		***	166
											4 - C
			-	-							
Part III.—Business Undertakin	gs										167-168
Loan Capital, Working Expenses and Rec	eints										167
capital, it offing haponses and free	cipus	•••	***		***	+++	***	***		***	107
		MARCHURST	-								
Part IVState Industrial Und	ertal	kings									169-174
Brickworks, Homebush Bay								-			170
D											170
State lime Works Tanas and Data		1000		and and a second second							171

,, Botany				5 + + + +					 			170
State Lime Works-Ta	ree and	Botany		***					 			171
Blue-metal QuarriesF	Ciama an	d Port K	embla	l				144	 			171
Rozelle Joinery Works									 			171
State Clothing Factory											Contract In	172
Monier Pipe and Reinfo	wood Cor	aroto W	onlin	***			• • •		 			120.4755
State Bakery	nceu coi						***	***	 	2.2.1		172
Building Charles I			(***)	***	***	10.1		•••	 			173
Building Construction		***							 ***			173
Maroubra Quarry		~					~		 			174
State Timber Yard and	Building	g Worksl	hops,	Uhr's Po	oint				 			174

### Part V.—Other Services

and and and

a	rt V.—Other S	ervices											175-180
	Water Conservation a	and Irrigation											176
	Burrinjuck Dam	and Murrumh	idago Irria	ation Ar	00		• <i>•</i> • •	• • •				***	
	The Hay Settlem	ant maintainty	lagee mig	auton An			1.919	1414-4					176
	The Wentworth	Invigation Sett	1				***	***					177
	Sunday Water T	Inigation Sett	iement			414.45	***	•••					177
	Sundry Water Ti	rusts, Bores, &					1.4.2						177
	Country Towns Wate	er Supply and	Sewerage			111	777			111			177
	Drainage Trust Accou	ints	10000										178
	Public Works Commi	ttee			5.4.4								178
	Meat Industry and A	battoirs Board			144								178
	Glebe Island Aba	ttoir-Compan	ative State	ement. 19	912-1:	3 and 1	913-14						178
	Flemington Sale-	vards-Compa	rative Stat	ement 1	912-1	3 and	1913_14						179
	The Treasury Fire In	surance Fund	rubito stat						***				
	Subsidised Institution	surance r unu									*** )	***	179
	Observatory Hill	1S				***	• •			***			179
	Observatory Hill Housing Board Da			***		4.4.4		1444					179
	Housing Board-Dace	ey Garden Sub	urb			***		***					179
	Miners' Accident Reli	iet Fund	See		144.41								180
	Sundry Other Service	S					444						180
	Government Rail	ways-Supera	nnuation A	ecount									180
	5793—T	THE .											

art VI.—Inspection of A	ecou	nts			••••		, .	•	 181–183
Inspection and Examination				 		 			 181 182
Inspections			444	 		 	***		 182
Special Inquiry under the Gas Act				 		 •••		* •••	 102
			ARTISTATION						
									184-18

...

...

...

...

...

## Part VII.—Summary ...

1001-101 ... ... ...

#### APPENDICES.

Annendix	AAdvances to Treasurer-Statement of Amounts to be recovered, 1913-4	
	D Statement of Surphanges raised recovered and unsatisfied for the year 1910-14	
>>	C.—Authorities granted by the Governor-in-Council for the relief of Accounting Officers from	1 100
37	Surcharge	190
,,	D Transferry of Appropriations during 1913-14	
33	E -Payments during 1913-14 withheld from Certificates of Discharge to the Colonial Treasurer	. 191
,,	FAdvances made to 30th June, overdue at date of publication of Report	102
,,	G Bailways Loan Accounts_Abridged Account Current	
,,	HReconciliation of the totals of Capital, Working Expenses, and Earnings, 1913-14, of the	102
19 8	Railways and Tramways	104
,,	IReceipts and Expenditure of Closer Settlement Estates	105
,,	J.—Public Works Account—Net Expenditure	108
,,	KAbridged Account Current-Public Works Account	100
,,	L.—Appropriations of the Loan Services and transactions thereon, to 30th June, 1914	200
,,	MGeneral Loan and Kallways Loan Accounts-Net Expenditure	204
,,		
23	O.—Country Towns Water Supply and Sewerage Works —Instalments outstanding on 30th June	204
		905
	P Water Tenets Instalments outstanding on albe duily, 1714	
23	Q.—Miscellaneous Services on which Repayments by Instalments are made—Amounts outstanding	. 206
2011	on 30th June, 1914	909
,,	R.—Drainage Trusts—Instalments outstanding on 30th June, 1914 S.—Comparative Statement of Balances of Stores, &c., on hand at last and previous Stocktakings.	. 209
,,	T _Value of Plant on hand at 31st March, 1914	
,,	1 Value of Flant of hand at olse Staten, 1914	
"	U.—Pension Liability at 30th June, 1914	
3.7	W.—Balance Sheet, &c., Dacey Garden Suburb	
,,	XBalance Sheets, &c., Industrial Undertakings	218-23
33	X.—Balance Sheets, &C., Industrial Ontertaining S	., 236

### FORTY-FOURTH

## FORTY-FOURTH ANNUAL REPORT

OF THE

## AUDITOR-GENERAL.

REPORT FOR THE FINANCIAL YEAR ENDED 30TH JUNE, 1914.

## Part I.

### INTRODUCTORY.

THE high degree of progress attained by New South Wales was more than maintained during the financial year ended 30th June, 1914. The progress is beyond doubt when looked at from the quantitative point of view, with which this Report is chiefly concerned, but the, at least, equally important point of view of the qualitative result is necessarily a subject for others; but there is considerable evidence before us of ample advance. The increase in the revenue shows a satisfactory rate of expansion of over eleven per centum. In the financial history of our State there has been only one year when so great an increase in the amount of money earned for our revenue has been exceeded.

Although the revenue of the State has increased, it has to be pointed out that to gain the necessary equilibrium between income and outgo, and to carry out former obligations, a restricted expenditure, however necessary in the past, is, in view of recent occurrences, now imperative. For the twelve months ended 30th June last, no important disturbance occurred in the financial affairs of the community to seriously vary the evenness of the advance in the revenue, while the increase in direct taxation upon a prosperous people, although taking place late in the year, and the increased charges on the national lines of interior communication, ensured a surplus on the transactions at the State Treasury. The recent amendments of the law relating to direct taxation upon income, and of the stamp and probate duties, and other charges, formed salient features of the financial year, as did, in a minor degree, the amalgamation of the Savings Banks, and the appointment of a Public Trustee. The first indicated measures, apart from being immediately beneficial to the revenue, are calculated to be increasingly so in normal times. The progress in material welfare of the State would seem to many to warrant increased expenditure, but while the Consolidated Revenue for the year covered the expenditure thereof, sacrifices had to be made to ensure this desirable result.

ES

#### AUDITOR-GENERAL'S REPORT, 1913-14.

In considering this Report, we cannot lose sight of the fact that however desirable, for various reasons, it may be to separate in artificial allotment the heavy expenditure in connection with our Business Undertakings, these are State properties and, in the present state of the law, although accounts are presented separately, their finances and those of the ordinary Government services remain interwoven. While distinction can be drawn in the allocation of accounts, and in the raising of loans, the further separation from what is understood to be ordinary public services is a matter for full and grave consideration as to principles and methods.

The Business Undertakings and their increased revenues are dealt with at a later stage.

In respect to the Industrial Undertakings, it has to be borne in mind that under the Special Deposits (Industrial Undertakings) Act of 1912, it is provided that the Colonial Treasurer shall cause Special Deposits Accounts to be opened in the Treasury, to which shall be paid all moneys received from all sources in the course of the management of the various Industrial Undertakings. All the receipts, therefore, from those services were, during the year under report, paid directly to the Special Deposits Accounts at the Treasury, and only the charges for Interest, Contribution to Sinking Fund, and a necessary adjustment with the State Brickworks ultimately found their way to the credit of the Consolidated Revenue. Although the contributions to the Consolidated Revenue show a decrease of £32,885, actually, the receipts from the Industrial Undertakings reached the sum of £532,170, as exhibited in Special Deposits Accounts, which represented the turn-over of the several businesses. The motive for the conduct of these Undertakings is not presumed to be an active competition with other producers to their detriment, but rather to effect savings to the State administration in giving it a first-class article and ensuring that it shall not pay unduly.

While it is recognised that the Industrial Undertakings under recent arrangement are a special care of the Department of Audit, and that the fullest information practicable should be given in regard to such businesses, the State should not be exposed to any loss by information being afforded which the community and business rivals should not have. The information given is calculated to remove some misconceptions which appear to have arisen in respect to these enterprises.

Taking a preliminary view of the transactions of the year, it will be found that the Receipts proper, as compared with those of the previous year, show in regard to—

the Governmental Division, an increase of	 	£988,069
and		
the Business Undertakings, an increase of	 	£1,253,286

whilst in other receipts, which division is merely the adjustment between the Consolidated Revenue and other Funds, there was a decrease of £353,648.

The net increase, therefore, on the Receipts was  $\pounds 1,887,707$  for the year, compared with that preceding it.

Exclusive of the Industrial Undertakings, in regard to which an explanation has been already afforded, there were decreases under three heads of revenue, viz., Land Tax, Alienations of Land, and General Miscellaneous, aggregating  $\pounds 24,813$ . In all other heads of Revenue, there were substantial increases. The outstanding features are the great increase in

Direct Taxation	 	 £924,645
and		
Railways and Tramways	 	 £1,140,501

The expenditure in Revenue Proper was  $\pounds 1,230,716$  in excess of the preceding financial year 1912-13; but Act No. 11, 1914, provided that the following condition should be added to section 7 of the State Debt and Sinking Fund Act, 1904, viz. :---

"Provided that where at the close of any financial year there is a deficiency in the Consolidated Revenue Account, the Commissioners '(State Debt)' shall repay to the Consolidated Revenue Fund any amount not being greater than such deficiency, which has been issued from the said fund to the Commissioners during the said year."

aï.

INTRODUCTORY.

As by this suspension of prior conditions there was a repayment of the contribution of £350,000 to the General Sinking Fund prescribed under the provisions of section 7 of the State Debt and Sinking Fund Act, 1904, the *actual* expenditure on the Departments and services was £880,716 in excess of the previous year; but the figures quoted in table on *page* 157 have been compiled on a different basis.

The main items of increase were :---

Departments of							£
Colonial Secretary					 	L. Derest.	64,978
Treasurer					 	12.20	20,663
Attorney-General and Mi	nister	of Jus	tice		 - anti cha	i devit i	25,604
Public Instruction					 		111,784
Labour and Industry					 		14,540
Agriculture					 		79,577
Special Appropriations	,				 		34,631
Interest on Public Debt					 		366,779
Interest on Uninvested Funds,	, dec.				 		31,168
Business Undertakings :							
Railways and Tramways					 		733,149
Sydney Harbour Trust					 		7,047
Metropolitan Board of Wa	ater S	upply a	and Sew	erage	 		31,850
Hunter District Water Si	upply	and Se	werage	Board	 		2,797

On the following, decreases were shown :---

Department-Premier						 29,378
" Minister for Lar	nds	•••		•••		 7,274
,, ,, Wo	orks		•••			 111,527
Schedules				•••	•••	 2,325
Reduction of Public Debt						 444,970
Industrial Undertakings						 30,677
'Iransfer, Public Works Fund						 23,157

The ledger balances at the Treasury, contrasted with those of the corresponding date in 1913, were in the Consolidated Revenue a debit balance of £793,978 1s. 6d. instead of one of £1,167,017 0s. 5d.; while the debit balance on the General Loan Account had been increased from £2,087,685 5s. 4d. to £4,577,588 18s. 5d.

The debit balance on the Loans Expenditure Suspense Account, which had reached £668,744 18s. 9d. on the previous 30th June, was represented this year by a debit balance of £228,842 3s. 10d., and the Railway Store Suspense Account debit had been decreased from £123,854 18s. 9d. to £94,636 11s. 2d. On the other hand, the credit balance of the Railways Loan Account, which had stood at £2,079 2s. 9d., while an unadjusted advance of £75,000 had been made to the Account prior to 30th June, 1913, stood at £1,006,007 4s., the credit balance of the Public Works Account being reduced to £218,786 16s. 9d., and that of the Closer Settlement Account being further increased over previous figures to £430,682 3s. 5d. The Special Deposits Account, which had stood at £5,823,366 19s. 8d. on 30th June, 1913, had on the same date this year a credit balance of £5,035,881 6s. 5d.

In the following report each principal statement of the Treasurer, made under the provisions of the Audit Act and its amendments, is referred to in Part II. The Business Undertakings are commented on n Part III, the Industrial Undertakings in Part IV, and the Other Services in Part V. The work of Inspection and Examination, required under the law, is dealt with in Part VI, while a Summary (Part VII) and the Appendices conclude the document.

#### AUDITOR-GENERAL'S REPORT, 1913-14.

The Auditor-General, Mr. John Vernon, after a long career in the public service of New South Wales, in which he achieved distinction in the Railway Service, the Treasury and the Department of Audit, is enjoying a well-earned rest after an active career of over forty-five years. His actual connection with the Department of Audit ceased as on 30th April last, and the Deputy Auditor-General commenced duty as from 1st May, 1914. The Auditor-General having retired with leave of absence for sixteen months, Mr. Frederick Albert Coghlan, Under-Secretary of the Chief Secretary's Department, was, by an Order-in-Council, appointed Deputy Auditor General for the period of Mr. Vernon's leave of absence, and as Auditor-General thereafter. The Audit Act allows the Auditor-General to publish, apart from his Annual Report, a Special Report at any time, but Mr. Vernon did not avail himself of the opportunity of issuing a report prior to his departure. It is, therefore, only fair to him to say that he is not responsible in any way for this Report, nor did he affect any of the findings therein

.

eren 2121 er sieb gehinden 1 oko of 201, 197, 197, 22, 53, 1 200, 23, 02, 197, 197, 24, 24, 25

An and the second second second for a second the second the second secon

an han services, and it all all an investment of the in half monotones and shirts have a service of the half of the service of the first of the service of the service of the theory of the service of the service service of the theory of the service of the service

## Part II.

## THE TREASURER'S ACCOUNTS.

(Pages 1 to 143.)

Exclusive of the many accounts classified and operated upon under the heading of the Special Deposits Accounts, the Treasurer's principal accounts are the

Consolidated Revenue Account, Closer Settlement Account, Public Works Account, General Loan Account, Railways Loan Accounts, and Special (Supreme Court) Accounts.

Although the Treasurer's Cash Account is not in strict compliance with the Fifth Schedule of the Audit Act, its form has been sanctioned by usage, and, as pointed out, in 1902, by a former Auditor-General, the late Mr. Rennie, at the time of the passage of the Principal Audit Act, it would be impracticable for a Treasurer to adhere rigidly to those Schedules.

#### CONSOLIDATED REVENUE ACCOUNT.

The opening balance of the year was a debit one of £1,167,017, of which £122,038, being payments from the Treasurer's Advance Account 1912-13 of £47,038 and transfer to Railways Loan Account of £75,000, were to be recovered.

The year closed as already shown with a surplus upon its own transactions, the debit balance being reduced to  $\pm 793,978$  1s. 6d.; this will be further reduced by payments from Vote, Advance to Treasurer, to be recovered— $\pm 17,675$  15s.—but, in the absence of any provision dealing with the deficiency of the previous year, the revenue account has been considered always, and necessarily so, in debt to this excess, and consideration of the unfulfilment of the prior estimates of revenue and expenditure should have speedy consideration upon the close of a financial year. The Treasurer, in submitting the Accounts prescribed in the Audit Act, is required to bring forward in the account of the Consolidated Revenue Fund the balance on such fund as on the 30th June. It must be understood, however, that a surplus in the revenue cannot be disposed of constitutionally until Parliament has appropriated it, but a deficiency balance of a previous year has equitably the first claim upon the consideration of Parliament for liquidation either wholly or partially upon such surplus.

The following statement is an abridged account current of the Consolidated Revenue Account.

## ABRIDGED ACCOUNT CURRENT-

#### Financial

(For fuller details see Treasurer's

Particulars.	Amount.	Total.
		Govern
To Revenue and Receipts-	£ s. d.	£ s. d.
Returns (per cavita) from Commonwealth Government		2,248,241 0 0
Taxation		
Land Revenue—       Alienations for General Purposes       £585,687 5 10         Alienations appropriated to Public Works       336,540 19 2         Account		•
Annual Revenue	1,728,099 4 11	
Receipts for Services Rendered 454,974 9 4	1,728,039 4 11	Constant of the
General Miscellaneous		
Advances Repaid 124 6 6	1,042,752 14 10	5,100,856 15 8
Total, Governmental	.]	1,010,001 10 01
		Busines
Railways and Tramways Sydney Harbour Trust Metropolitan Board of Water Supply and Sewerage Hunter District Water Supply and Sewerage Board	713,056 8 10	
Total, Business Undertakings		10,949,651 5 3
Total, Governmental and Business Undertakings	t	E 18,298,749 0 11
dennesh stady!	a aunt	
permit in a second s	and a fil	
Other Receipts. Repayment of Advances, 1910–11, 1911–12, and 1912–13 :— Advance to Treasurer Balance of Advance made to Railways Loan Account	. 64,479 0 5 . 75,000 0 0	-
Total other Receipts		139,479 0 5
Total Debit Balance carried forward to 1914-15		E 18,438,228 1 4 793,978 1 6
and the second	- mialin ni ma	E 19,232,206 2 10

#### Certi

I have attached my Certificate to the foot of the Treasurer's Statement of the Consolidated statutorily required, and in accordance with directions contained in Section 60, subsection (b), complied with in the following cases :—

ration constant fields out an it as a state Expenditure.	
(1) Irregular charges from advances made from Consolidated R. Accountant, Public Works Department, and which appe Statements as charged to that Account, whereas adjustme	at in one frequence
permanent distribution should be as follows :	d. £ s. d.
Consolidated Revenue Account 1,831 7	6
General Loan Account 1,485 1.	
Special Deposits Account	
Public Works Account	) 3
4,925 (	),1
£ s. d. Repayments, 1914-15 631 4 4 Unadjusted at 15th Sept. 1914 1.607 14 1	
Repayments, 1914-15 631 4 4	
To 715 1 1 1 1 1 1 1 1 1 1 1 1 1 1 1 1 1 1	5
2,200 10	7,163 18 <b>6</b>
the second state and the secon	

#### CONSOLIDATED REVENUE ACCOUNT.

Year, 1913-14.

Account, pages 2 to 5.)

Particulars.					Amount.		Total.	
					in the second			
ental.								
By Expenditure—				1	£ s.	d.	f£ s.	
On Account of Departments	•		•••••		6,084,053 11	8		
Interest on Public Debt £3,756,040 0	0							
", ", Treasury Bills for Public Works 124,971 5	$\frac{10}{-}$ 3,881,011 5 1	0					tille -	
Less chargeable to Business Undertakings	3,063,467 18		7	1				
Interest on Uninvested Funds, &c		. 205,189	3	0	1,022,732 10	) 1	7,106,786	1
Payment in Reduction of Public Debt— Bogan Scrub Clearing, &c.							5,631 1	
Statutory Transfer to Public Works Account							336,540 1	
	overnmental						7,448,958 1	
1000, 00					Contract Contract			
ndertakings.								
	Working Expenses.	Interest Loan Cap		1	Total.		1000	
	£ s. d.	£	s.		£ s 9,505,926 12	d.		
On Railways and Tramways Sydney Harbour Trust		2,382,357 234,680	8	4	366,697 12	2 9		
Metropolitan Board of Water Supply and Sewerage	249,813 19 9	415,944	5	0	665,758	ł 9		
		20 496	0	2	60,172	5 9	12	
Hunter District Water Supply and Sewerage Board	29,686 5 7	30,400						
Sewerage Board	$\frac{29,686}{7,535,086} \frac{5}{16} \frac{7}{11}$	3,063,467	18	9		•	and the second second	
Sewerage Board£		3,063,467	171271				10,598,554	15
Sewerage Board£	7,535,086 16 11 siness Undertakin	3,063,467 gs		•••••	·····			
Sewerage Board£ Total, Bu Total, Governmental and Busines	7,535,086 16 11 siness Undertakings s Undertakings Payments.	3,063,467 gs		 		t	8 18,047,513	7
Sewerage Board£ Total, Bu Total, Governmental and Busines Other Advances made in 1913–14 :—	7,535,086 16 11 siness Undertakings Payments. recovered	3,063,467 gs					E 18,047,513 . 17,675 1 E 18,065,189	7

#### ficate.

Revenue Account, 1913-14, on page 5 of the Public Accounts accompanying this Report, as Audit Act, 1902, I herewith report that the legal provisions have not, in my opinion, been

(2) Irregular charges from advance made from Consolidated Revenue Account to the Chief Accountant, Railways and Tramways, and which appear in the Treasurer's Statements as charged to that Account, whereas adjustments to hand show the permanent distribution should be as follows :---

Repayments, 1914-15..... £1,601 18s. 0d.

the expenditure being therefore overstate 1 by that amount.

(3) In regard to Repayments, 1914-15 ...... Unadjusted at 15th September, 1914..... £ s. d. 631 4 4 1,601 18 0 1,607 14 1—breaches of Regulation No. 83, through nonadjustment at 30th June.

#### **Revenue** Collections.

The generally satisfactory growth of the revenue collections under the chief heads of receipt during the years 1912-13 and 1913-14 is shown hereunder :---

#### Receipts.

The following Statement shows the Collections under each of the principal heads of Receipts during the years 1912-13 and 1913-14 :---

Ĩ		Year er	nded—	Increase.	Decrease.							
	Items.	30th June, 1913.	30th June, 1914.	Increaser								
-	Governmental.											
	£ 1 £ 1 £											
	Returns (p+r capita) to the State by the Com-	æ		at-at-								
	monwealth	2,178,683	2,248,241	69,558								
	Direct Taxation-			001 010								
	Stamp Duties	599,190	890,236	291,046	1,046							
	Land Tax	5,738	4,692 1,290,370	627,745	1,040							
1	Income Tax	662,625 137,807	1,290,370	6,900								
	Licenses Land Revenue—	157,007	111,101									
	Alienations	941,508	922,228		19,280							
	Annual Revenue	705,915	805,871	9,956								
	Services Rendered	414,441	454,975	40,534	4,487							
	General Miscellaneous	592,141	587,654 124	28								
	Advances Repaid	32,885			32,885							
	Industrial Undertakings (1st July to 31st Dec., 1912)				57,698							
1		4,182,346	5,100,857	976,209								
	Total Governmental f.	6,361,029	7,349,098	988,069								
	, the second s											
	Business U	ndertakings.										
	D 1 D	8,544,376	9,684,877	1,140,501								
	Railways and Tramways	452,244	470,773	18,529								
1	Metropolitan Board of Water Supply and	and the second se										
1	Sewerage	633,600	713,056	79,456								
	Hunter District Water Supply and Sewerage Board	66,145	٤0,945	14,800								
		0.000.005	10,949,651	1,253,286								
	Total Business Undertakings	9,696,365	10,343,001	1,200,200								
-	Total Governmental and Business Under-			0.011 055								
	takings £	16,057,394	18,298,749	2,241,355								
				u .	1							
	Other I	Receipts.			tions and							
*	The second secon		01.150	1 9.057	the second second							
	Advance to Treasurer re paid	. 56,422	64,479	8,057								
-	Advance to Treasurer re paid Repayment-In Anticipation of Loan Votes	146,640			146,640							
-	unauthorised, 1911–12 , Of Advance to Public Works Account	$\begin{array}{c c} 140,040\\ 290,065\end{array}$			290,065							
-	Dellanar Loop Account	t	75,000	75,000								
	", ", Kanway Loan Account		1 100 100	02.057	126 705							
	Total other Receipts	. 493,127	139,479	83,057	436,705							
	Grand Total	E 16,550,521	18,438,228	1,887,707								
	COMMON DESCRIPTION OF THE OWNER		-									

In regard to the first item of receipt, the payments from the Commonwealth reached their highest figure of £3,591,371 in 1907-8, and declined to £2,046,993 in 1911-12, improved to £2,178,683 in 1912-13, and in 1913-14 reached £2,248,241. The receipts of the Commonwealth being chiefly derived from Customs Excise and Postal services—all of which were transferred from the State—it is fair to add the profits of such services to the revenue of the Division-Governmental sources, which is done by the State; but since 1st July, 1910, when the reduction of the Commonwealth contribution took place, the revenue of the Governmental Division has failed to defray the expenditure.

In a comparison of receipts from direct taxation in 1913-14 with those of years immediately preceding, it will be found that stamp duties, which for 1911-12 reached £1,104,489, had fallen to £390,236 in 1913-14. The amount gained in 1911-12 was abnormal, as the receipts for that year had the advantage of a very large estate, and even the figures for the preceding year, £625,842, showed the benefit of several substantial estates. The increase under this head of receipt of £291,046 is indicative of the solid support the revenue will obtain from this source, apart from any windfalls which may come in the future by way of exceptional death duties. The increase was, largely the result of recent legislation, increased by £627,745.

#### CONSOLIDATED REVENUE ACCOUNT.

The decrease of  $\pounds 1,046$  in land tax is inevitable, although the decrease last year was less, but there has been a marked falling-off of  $\pounds 19,280$  in the receipts from alienations. This, however, was foreseen. The general miscellaneous item has suffered, for various reasons, diminution, and the operation of the Industrial Undertakings has been explained already, and special reference thereto is made in the pay ticular section devoted to these businesses.

An examination of the position as regards the Business Undertakings appears in the section dealing with them, but as the Governmental Division exhibits an increase of £988,069, in comparison with the year 1912–13, and the Business Undertakings one of £1,253,286, on the comparison the total increase for Governmental and Business Undertakings amounts to £2,241,355. The transaction in other receipts leaves the total increase for the year at £1,887,707.

Items.	Year	ended,	Increase.	Decrease.
100115.	30th June, 1913.	30th June, 1914.	Increase.	Decrease.
Govern	nental.			
Departments	£ 5,877,324	£ 6,084,054	£ 206,730	£
Interest— On Public Debt	776,874	817,543	40,669	
", Other	174,021 359,698	205,189 336,541	31,168	23,157
Industrial Undertakings (1st July to 31st Dec., 1912)	30,677			30,677
Contribution to Sinking Fund	115,633	5,631		110,002
Total Governmental £	7,334,227	7,448,958	114,731	
Business II	ndertakings.			
Railways and Tramways Sydney Harbour Trust	8,754,491 389,237	9,505,927 366,698	751,436	22,539
Metropolitan Board of Water Supply and Sewerage	632,248	665,758	33,510	
Hunter District Water Supply and Sewerage				
	56,594	60,172	3,578	
Total Business Undertakings	9,832,570	10,598,555	765,985	
Total Governmental and Business Undertakings $\pm$	17,166,797	18,047,513	880,716	
Other Pa	ayments.			
Advance to Treasurer to be recovered	47,038	17,676		29,362
Grant-in-aid and Advance Public Works Account Advance to Railways Loan Account	490,065 75,000			490,065 75,000
Total Other Payments	612,103	17,676	+++++	594,427
Grand Total £	17,778,900	18,065,189	286,289	
		T. C. C.		

#### Expenditure 1912-13 and 1913-14 compared.

The accompanying table, wherein a comparative view is taken of the expenditure of 1912-13 and 1913-14, shows that the expenditure of the Governmental Division increased in the Departments by  $\pounds 206,730$ , in the interest charge on the Public Debt,  $\pounds 40,669$  and other interest,  $\pounds 31,168$ —making a total increase under the heading Governmental of  $\pounds 114,731$ . The Business Undertakings, in earning their high increase of  $\pounds 1,253,286$ , expended no less than  $\pounds 765,985$ , including  $\pounds 294,942$  interest on Public Debt, When it is remembered that the Chief Commissioner for Railways in his Annual Report recently represented that he would have to meet extremely heavy additional charges on account of pay of employees, and seeing that in all railway revenue recognition must be given to not inconsiderable refunds, it must be conceded that the proportion of earning cost is not likely to be lessened in the immediate future.

The excess of expenditure (*proper*) over that of 1912–13 was, for the Governmental Division and the Business Undertakings, £880,716. There was no grant in aid to the Public Works Account. Although £490,065 is shewn under 1912-13 in other payments, an adjustment from the Public Works Account to Revenue in January, 1913, had the effect of reducing the amount to £200,000, this being under the authority of sub-section 2 of section 8 of the "Public Works and Closer Settlement Funds Act No. 9, 1906," which allows such transfers by way of advance. The law permits the money to be retransferred and repaid at any time. The necessity for finding funds to meet the heavy outgo of the State forced departments to restrain expenditure in certain directions but recourse had to be made to other expedients for the considerable improvements of the State's income. Apart from the conclusive growth of the

earning

earning power of the State and the gratifying position of the State's transactions for the year, there is room for improvement of the position as regards expenditure. The difference between income and outgo, so far as the Governmental Division is concerned, requires a fair and sound margin of receipts over expenditure.

#### Revenue Receipts and Expenditure.

The comparative table following shows the total receipts and expenditure in each of the Governmental Division and that of the Business Undertakings from 1905-6, as it was decided in 1905 to adopt such a plan.

The total Receipts and Expenditure in each Division of the Consolidated Revenue Account for 

		Recei	ipts.		Exponditure.					
Year.	Covernmental		Business Other Undertakings. Receipts, ]		Governmental.	Business Undertakings.	Other Payments.	Total.		
1905-6 1906-7 1907-8 1908-9 1909-10 1910-11 1911-12 1912-13 1913-14 Total£	$\begin{array}{c} \pounds \\ 6,428,519 \\ 6,958,960 \\ 7,107,448 \\ 6,626,938 \\ 6,972,870 \\ 5,460,746 \\ 6,653,593 \\ 6,361,029 \\ 7,349,098 \\ \hline 59,919,201 \end{array}$	$\begin{array}{c} \pounds \\ 5,854,595 \\ 6,433,476 \\ 6,853,315 \\ 6,998,180 \\ 7,567,265 \\ 8,378,448 \\ 9,123,449 \\ 9,696,365 \\ 10,949,651 \\ \hline 71,854,744 \end{array}$	£ 8,254 14,108 35,102 62,157 42,281 43,291 20,094 493,127 139,479 857,893	£ 12,291,368 13,406,544 13,995,865 13,687,275 14,582,416 13,882,485 15,797,136 16,550,521 18,438,228 <b>132,631,838</b>	£ 5,803,050 6,319,822 6,525,459 6,401,106 6,133,128 6,276,190 6,899,503 7,334,227 7,448,958 59,141,443	£ 5,583,814 5,929,975 6,328.663 6,847,383 7,245.495 7,922,083 8,729,831 9,832,570 10,598,555 69,018,369	$\begin{array}{c} \pm\\ 8,379\\ 581,526\\ 936,163\\ 1,478,032\\ \\851,764\\ 272,414\\ 507,945\\ 612,103\\ 17,676\\ \hline\end{array}$	£ 11,395,243 12,831,323 13,790,285 14,726,521 14,230,387 14,470,687 16,137,279 17,778,900 18,065,189 133,425,814		

The explanation given in former reports as to the establishment of these figures, and the differences from those given in the yearly statements of the Treasurer's Cash Account still apply.

In explanation of the division as between 1908-9 and 1909-10 it has been pointed out already that in connection with the Commonwealth contributions the so-called Braddon clause (sec. 87) of the Federal Constitution ceased to be operative in 1910.

Up to 30th June, 1910, this State received three-fourths of the net customs and excise collections as well as additional subsidy-amounting in 1907-8, as already indicated, to over three and a half million pounds.

#### Receipts Returned. (Page 42.)

The refunds of excess receipts amounted to £214,860. Of this £103,471 consisted of refunds of amounts paid as income tax. During the preceding financial year the revenue from income tax amounted to £662,625, but no less than £99,170 was refunded to taxpayers who had been improperly charged, apparently. The heavy refunds of income tax are not satisfactory. The mode of collection of revenue should be such that while the operation of the law necessitates refunds, they should not be of the extensive character we are becoming accustomed to. The audit examination did not in the past extend beyond the actual account books of the Commissioner's Office, but as the law allows an investigation of a more penetrative character, it has been decided to use the powers under the Audit Act to assist against the necessity for big refunds in future.

Leaving out of consideration the Railway Department, which must necessarily always have a heavy annual adjustment in refunds, the next highest refund to that of excess income tax is in Land Revenue, where the return of payments on account of pastoral occupation amounted to £12,888, while the six heads of Land Revenue, inclusive of pastoral occupation, gave a total of £34,777. This is less than last year, when £43,931 was returned. These refunds were to be expected, and do not call for adverse comment. Out of a total refund of £63,613 for the Business Undertakings, the Railways paid £61,579. The various reasons for these payments are so well understood that it is not necessary to refer to them here.

#### Unpaid Accounts, &c. (Page 43.)

Under the provisions of section 32, subsection 3, of the Audit Act, 1902, the statements of the Treasurer marked respectively "F" and "G" in his accounts are required. As there are necessarily such items in the handling of Public Accounts their inclusion is essential.

158

#### VARIOUS LOAN ACCOUNTS.

The statement hereunder shows the receipts and expenditure in the various Loan Accounts in 1913-14. The receipts from London amounted to £7,942,440; and from Sydney, £531,200. The permanent expenditure of these loan moneys was £6,949,513 on the Business Undertakings, £1,740,273 on the Industrial Undertakings, and £413,369 on Works and Services, making a total of permanent expenditure of £9,103,155. The transfers of Circulating Capital amounted to £183,500, the Railway Store Suspense Account had £94,636, while £69,031 was used in temporary payments on account of the Public Works Account, and an advance of £75,000 was repaid to the Consolidated Revenue. Repayment of Loans and Treasury Bills accounted for £757,772, making a total of Loan Expenditure, all accounts, £10,283,094. In view of the receipts, this meant an excess expenditure of £1,809,454 for the financial year.

Receipts.	Receipts. Expenditure.					
Source.	Amount.	Distribution.	Business Under- takings.	Industrial and Other Under- takings.	General Works and Services.	Total.
Local	£ 531,200	Permanent	£ 6,949,513	£ 1,740,273	£ 413,369	£ 9,103,155
London	7,942,440	Transfers of Circulating Capital.	P C P			183,500 94,636
		Railway Store Suspense Ac- count. Temporary Payments on ac- count of Public Works	1,164	4,696	63,171	69,031
		Account. Repayment of Advance from Revenue.	75,000			75,000
	( Alina		7,303,813	1,744,969	476,540	9,525,322
Excess Expenditure during 1913-14	1,809,454	Repayments of Loans and Tr	easury Bills	3		757,772
£	10,283,094	Loan Expenditur	e, All Accou	ints, 1913–1	4£	10,283,094

<b>Receipts</b> and	Expenditure-	-Various Loan	Accounts-1913-14.
---------------------	--------------	---------------	-------------------

#### PUBLIC DEBT.

The Debt, as on 30th June, 1913, having been £106,170,747 7s. 1d., and having increased during the year by £10,524,284, the Public Debt on 30th June, 1914, stood at £116,695,031 7s. 1d. The details of the indebtedness is shown below.

Debentures Inscribed Stock Treasury Bills ( <i>Public Works</i> )		£ 6,65 106,80 3,25	6,45	81 7 1		$ \begin{array}{c} & & & & \\ & & & & \\ & & & & \\ & & & & $
Total Public Debt, 30th Jun	e, 1914					£116,695,031 7 1
The transactions during 1913–14 were : Outstanding debt, 30th June, 1913						£106,170,747 7 1
Add—	£	s.	d.	£	s.	d.
Inscribed Stock	8,032,08					
Treasury Bills (Public Works)	3,250,0	00 0		11,282,056	0	0
Deduct Inscribed Stock paid off Treasury Bills ( <i>Public Works</i> ),	7,7'	72 0	0			e and part of sort sig Terrarian and the
paid off	750,0	00 0	0	757,772		
Total (as ad	bove)			pro		- 10,524,284 0 0 £116,695,031 7 1

#### REPAYMENT OF LOANS.

The table following exhibits in a general way the liabilities of the State for the repayment of loans included in the present debt for the years 1914-24. The sum of  $\pounds 7,275,158$ —the first item in the table—is payable on the Government giving twelve months' notice of intention to repay.

012.10	Year of Redemption.		Regi	ster.	Total.	
	of manufactures of an endo		Sydney.	London.	10041.	
	* Year ending 30th Ju ,, ,, ,, ,, ,, ,,	ine, 1915 1916 1917 1918	£ 7,275,158 1,883,681 Nil 1,270,350 Nil	£ Nil 5,247,400 Nil Nil Nil Nil	£ 7,275,158 7,131,081 Nil 1,270,330 Nil	
	1)         2)           2)         3)           2)         3)           2)         3)           2)         3)           2)         3)           2)         3)           2)         3)           2)         3)           2)         3)           2)         3)           3)         3)	1919 1920 1921 1922 1923 1923 1924	+156,632 11,083,945 Nil 4,872,843 2,202,772 3,018,975	12,789,618 Nil Nil Nil 4,500,000 Nil	$12,946,250\\11,083,945\\Ni1\\4,872,843\\6,702,772\\3,018,975$	
12 <sup>E1</sup>	Total	£	31,764,356	22,587,018	54,301,374	

REPAYMENT OF LOANS, 1914-24.

\*Minimum date expired ; redeemable at option of Government on giving twelve months' notice. † £120,050 redeemable at option of Government on giving twelve months' notice.

#### EXCESS RECEIPTS DERIVED FROM LOAN EXPENDITURE.

In order that it may be seen how reproductive the Loan expenditure is, apart from the advantages of trade and private finance by the general development of the country, the tabulation hereunder is included. It shows that the reproductive and partially reproductive assets of the State provided excess receipts last year equal to the annual interest charges on our Loans (*Treasury Bills*, *Debentures and Stock*) except for a sum of £163,208. Practically, therefore, the State is getting the benefit of various Public Buildings, Roads and Bridges, and other works which, while deemed unproductive, are highly necessary, for a present payment of £163,208 a year.

Excess Receipts from Repro	ductive	Аззе	ts.	Interest Paid.	
Business Undertakings Industrial Undertakings		 	$\substack{\pounds\\3,414,564\\2,844}$		£
Industrial Undertakings Other Undertakings Miscellaneous Commonwealth —			93,276 62,666	Interest paid on outstanding Treasury Bills, Debentures, and Inscribed and Funded Stocks during the twelve months ended	0.001.011
Interest paid on the capital Transferred Properties			144,453	30th June, 1914	3,881,011
Debit Balance			3,717,803 <b>163,20</b> 8		
			£3,881,011	and the series for the fourth of the	£3,881,011

#### STATE DEBT AND SINKING FUND.

Herewith is given a statement of the transactions of the State Debt and Sinking Fund Commissioners for the year 1913-14. There was a credit balance of £381,893 7s. 2d. at the end of the previous financial year, and exclusive of the £350,000 received from the Colonial Treasurer, and, in accordance with the provisions of the Act No. 11, 1914, repaid to him, the receipts amounted, inclusive of interest and a deposit, to £21,574 4s. 1d. The Commissioners, having repaid the Colonial Treasurer £12,118 15s. 7d. for excess payments under Act 59 Vic. No. 6, closed the year with a credit balance of £391,348 15s. 8d. New South Wales Funded Stock to the face value of £369.317 10s was acquired.

A.

#### STATE DEBT.

## STATEMENT OF THE TRANSACTIONS OF THE STATE DEBT COMMISSIONERS FOR THE YEAR 1913-14.

Dr.	GENERAL SINI	KING FUND.		Св	
,, Country Towns Water Supply Works-Re- payments, Country. Towns Sewerage Works-Repay- ments	£ s. d. 381,893 7 2 2,961 18 11 580 11 9 5,631 10 10 350,000 0 0 11,406 7 3 993 15 4 53,467 11 3	<ul> <li>By Repayment to Colonial Treasurer of Annual Contri- bution from Consolidated Revenue Fund, in terms of Sec. 2 of State Debt and Sinking Fund (Amendment) Act, 1914</li></ul>	350,000 0 12,118 15 360,686 0 30,598 10	0 $\frac{7}{-362,118}$ 15 0 3	8

STATEMENT of the Balances at credit of the Trust Funds Administered by the State Debt Commissioners at 30th June, 1914.

Accounts.	On Deposit with Colonial Treasurer.	Securities.	Total,
<ul> <li>Bankruptcy Estates Account (Act No. 25 of 1898)</li> <li>Bankruptcy Suitors' Fund (Act No. 25 of 1898)</li> <li>Bankruptcy Unclaimed Dividend Fund (Act No. 25 of 1898)</li> <li>Municipal Council of Sydney Sinking Fund (Act 50 Vic., No. 13)</li> <li>Perpetual Trustee Company, Limited (Private Act, 1888)</li> <li>Permanent Trustee Company of New South Wales, Limited (Private Act, 1888)</li> <li>Seamen's Wages</li> <li>Testamentary and Trust Fund (Perpetual and Permanent Trustee Companies Acts)</li> <li>Trust Moneys (Act No. 25 of 1898)</li> <li>Unclaimed Moneys</li> </ul>	$\begin{array}{cccccccccccccccccccccccccccccccccccc$	£ s. d. 14,000 0 0 11.000 0 0 20,000 0 0 20,000 0 0	$\begin{array}{cccccccccccccccccccccccccccccccccccc$

### SPECIAL DEPOSITS ACCOUNT.

This is a grouping of all accounts relating to sums held by or deposited with the Treasurer for Advance Accounts, Store Accounts, &c., which the Treasurer directs be carried thereto, and includes all the accounts of the Treasurer, other than the Consolidated Revenue Account, Closer Settlement Account, Public Works Account, General Loan Account, the Railways Loan Accounts, and Special (Supreme Court) Accounts.

The Special Deposits Account showed a credit balance of £5,823,366 19s. 8d. on the 30th June, 1913, and deposits in the year following of £7,947,325 1s. 2d., the re-issues, amounting to £8,734,810 14s. 5d., leaving credit balance on 30th June, 1914, of £5,035,881 6s. 5d.

As the Audit Act prohibits the credits of this account being used directly for purposes other than those for which they are deposited, it is not proposed in future to refer to any of these accounts as auxiliary funds. For comparative purposes it may be well to note this.

The following is a balance statement for the year 1913-14 of the details shown on pages 44 and 45.

Part

161

## ABRIDGED ACCOUNT CURRENT-SPECIAL DEPOSITS ACCOUNT,

Financial Year, 1913-14.

(For fuller details, see Treasurer's Account, pages 44 to 45.)

4 4	£ s	s. d.	£	s.	d.	£ s. d.	£ s. d.
Deposits or Receipts : Official Accounts : Circulating Capital Other Advances and Deposits :	4,444,763 1 1,493,620 1	12 7	5,938,384 2,008,940	10 10	4 10	Reissues or Expenditure : Official Accounts : Circulating Capital 4,264,114 19 2 Other 1,464,335 1 3 Advances and Deposits :	5,728,450 0 8 3,006,360 14 (
Balance brought forward, 19 Total	)12-13		7,947,325 5,823,366 13,770,692	19	-	Balance carried forward, 1914-15 Total £	8,734,810 14 5,035,881 6 13,770,692 0 10

#### SPECIAL ACCOUNTS.

The movement in the Trust Moneys (Insolvent Estates) Deposit Account is of no public concern, and in view of the nominal control of the Special (Supreme Court) Accounts by the Treasurer, the fact that the credit balance is somewhat less than on 30th June, 1913, does not affect the public.

#### CLOSER SETTLEMENT ACCOUNT.

The creation of this Fund was under the same statute as the Public Works Account, and it was opened in 1906. It is dissimilar to that Fund inasmuch as the money at credit represents circulating capital for use in the purchase of estates for Closer Settlement. The abridged account current of the Fund given hereunder shows that the account opened with a credit balance of  $\pm 391,488$  10s. 4d.

## ABRIDGED ACCOUNT CURRENT-CLOSER SETTLEMENT ACCOUNT.

#### Financial Year, 1913-14.

(For fuller details, see Treasurer's Account, pages 49 to 51.)

Particulars.	Amount. Total.		Particulars.	Total.	
To Receipts—	£ s. d.	£ s. d.	In purchase of Estates	£ s. d.	£ s. (
Assurance Fees— Real Property Act Repayments by Settlers Balance brought forward fro	128,164 14 4 om 1912-13	$\begin{array}{rrrrrrrrrrrrrrrrrrrrrrrrrrrrrrrrrrrr$	Balance carried forward	$\begin{array}{cccccccccccccccccccccccccccccccccccc$	99,968 18 430,682 3 £530,651 1

The receipts from the twenty-eight estates, inclusive of the small contributions from the improvement leases, &c., resumed, amounted to £128,164 14s. 4d., and, with the addition from the fees under the Real Property Act, brought the total for the year to £139,162 11s. 5d.

The expenditure for the year, including a recoup of £30,369 under section 7, subsection 2, of Public Works and Closer Settlement Act No. 9, 1906, to the Consolidated Revenue Fund of interest charged on loans raised, was £99,968 18s. 4d. Of this £30,710 was on account of purchase money of the Boorabil Estate, and £33,554 16s. 4d. for compensation for improvement leases, &c., resumed under the Closer Settlement Act No. 74, 1912.

I have obtained a return in connection with the Closer Settlement estates, which is reproduced as Appendix I. This shows a total of 487 purchasers who are in arrear in the current year. These arrears are no less than  $\pounds 54,635$ . The distribution of the number of persons concerned in regard to each estate, and the amounts overdue in regard to each estate, will be found on *page* 194. No grants in aid were made during 1913-14. The repayments by settlers were higher by  $\pounds 36,150$  than those of 1912-13.

10

163

#### **PUBLIC WORKS ACCOUNT.**

This account opened with a credit balance of £250,413, and closed with one of £218,787. An abridged account current is shown hereunder.

#### ABRIDGED ACCOUNT CURRENT-PUBLIC WORKS ACCOUNT.

#### Financial Year 1913-14.

(For fuller details, see Treasurer's Account, pages 53 to 59).

Particulars.	Amour	nt.	Head of Service.	Construction.	Renewals.	Total.
Receipts-	£	s. d.	Net Expenditure— State Undertakings—	£ s. d.	£ s. d.	£ s. d.
Two-thirds of the net Proceeds of the Sale of Crown lands, exclu-			Business— Railways and Tramways Metropolitan Water Supply	1,891 8 10		
sive of interest on purchase money,—			and Sewerage	6,744 9 1	26,521 1 3	
less 20 per centum of such proceeds for cost			and Sewerage Sydney Harbour Trust		$\begin{array}{rrrrrrrrrrrrrrrrrrrrrrrrrrrrrrrrrrrr$	
of administration and other charges	336,540	19 2	1	8,635 17 11	72,351 4 10	
Net proceeds of Sale of Land under Section 4			Industrial— State Timber Yard and Depôt, Uhr's Point State Motor Garage, Glebe	$\begin{array}{cccccccccccccccccccccccccccccccccccc$		
of the Public Instruc- tion Act of 1880	751	0 6		2,126 12 3		
			Other – Water and Drainage Trusts, &c. Country Towns Water Supply		376 2 6	
Net Repayments on account of previous			and Sewerage	2,689 17 2		1.121.121
years	4,274	12 0	and the stand of the second	2,689 17 2	376 2 6	the A. M. Sandar
	341,566	11 8		13,452 7 4	72,727 7 4	86,179 14 8
			Miscellaneous— Public Buildings and Sites Roads and Bridges Harbours and Rivers Naviga-	$\begin{array}{rrrrrrrrrrrrrrrrrrrrrrrrrrrrrrrrrrrr$	$\begin{array}{rrrrrrrrrrrrrrrrrrrrrrrrrrrrrrrrrrrr$	
			tion	3,725 13 6	5,903 18 2	
				268,919 12 5	18,091 1 6	287,010 13 11
			Commonwealth Service— Government Dockyards	2 7 3		2 7 3
Balance brought forward						373,192 15 10
from 1912-13	250,413	0 11	Bajance carried forward to	1914-15	£	218,786 16 9
£	591,979	12 7			£	591,979 12 7

#### Certificate.

I have attached my Certificate to the foot of the Treasurer's Statement of the Public Works Account, 1913-14, on page 59 of the Public Accounts accompanying this Report, as statutorily required, and in accordance with directions contained in Section 60, Sub-section (b), Audit Act, 1902, 1 herewith report that the legal provisions have not, in my opinion, been complied with in the following case :--

1. Breach of Regulation No. 83 in respect of Repayments, 1914-15, £1 3s. 7d; this was also an irregular charge from advance made from Public Works Account to the Accountant, Public Works Department, and which appears in the Treasurer's Statements, as charged to that Account, whereas Adjustments to hand show the permanent distribution should be as follows: distribution should be as follows : ... £1 3 7

Repayments, 1914-15

The expenditure being, therefore, overstated by that amount.

The main item of receipt, £336,541, was the statutory contribution from the sale of Crown lands. here was no grant in aid during the year. The transactions were necessarily on a moderate scale, compared with former years.

The Loan Act, No. 57, 1912, made provision for £195,000 for public works, buildings, and services, and for £250,000 for school buildings, teachers' residences, and other buildings, school and residence site, &c., both votes to be recouped by payment from the Public Works Fund over a period of ten years.

During the year 1912-13 the Public Works Account was relieved, therefore, temporarily, by the General Loan Account of charges to the extent of £335,280, and in 1913-14 of £69,031 for the two services named; but it is observed that in Loan Act No. 5, 1914, provision is made for £250,000 for school buildings, &c., without liability to the Public Works Account. This is indicative of an easing 5793-X of

## AUDITOR-GENERAL'S REPORT, 1913-14.

of the relief hitherto afforded the General Loan Account by the cost of such works being met from the Public Works Fund. The saving of interest charges by even partial restriction to this fund has been considerable since its establishment in 1906. It is highly desirable that works not directly reproductive should be provided for other than from Loans. The detailed items show that the Business Undertakings have been recouped substantially for the excess receipts paid into the Consolidated Revenue. The extent of the receipts and expenditure of this fund, with the sources of its support, are shown in Appendix K, which is an abridged account current from the date of the commencement of the account to the 30th June, 1914, while Appendix J shows the net expenditure of the account from 1906 to 1914.

## RAILWAYS LOAN ACCOUNT (Act No. 4, 1910), pages 68-9, and RAILWAYS LOAN ACCOUNT (Act No. 20, 1913), pages 72-8.

In regard to the Loan Account of the Act of 1910, the proceeds of the sale of funded stock (in Sydney) was £80,478, the residue of the loan of £2,000,000, and there was a repayment of an advance from the Consolidated Revenue of £75,000. The balance brought forward for 1912–13 was £2,079. The services were duplications to the extent of £7,557. Of the accounts under the operations of the Act of 1913, for provision of duplication of main routes and for rolling stock, it will be seen, on reference to the attached abridged account current, that the sale of Inscribed Stock in London was £2,791,913, while the payments for duplication amounted to £1,358,739, and that for rolling stock £434,724. The credit balance carried forward was £1,006,007 4s.

## ABRIDGED ACCOUNT CURRENT-RAILWAYS LOAN ACCOUNTS.

#### Financial Year 1913-14.

(For fuller details, see Treasurer's Statement, pages 68 to 73.)

Particulars.	Amount.	Total.	Particulars.	Amount.	Total.	
Receipts— Proceeds of sale of Funded Stock— Loan (Railways) Act. No. 4 of 1910— 1923 Stock (in Sydney Loan (Railways) Act. No. 20 of 1913— 1942-62 Stock (in London)	80,478 1 1 2,791,913 16 0 ard from 1912-13	-2,872,391 17	Net Expenditure         Duplications         Main Suburban Line         Southern Line         Western Line         Northern Line         South Coast Line         Rolling Stock         Repayment of balance         Credit balance carried for	656,626 16 0 89,614 17 1 270,688 12 2 330,322 8 2 of advance from Account	$1,358,739 \\ 434,724 \\ 75,000$	3 1 0 0 4 0

## GENERAL LOAN ACCOUNT.

Pages 76 to 99.

The General Loan Account opened with a debit balance of £2,087,685 5s. 4d., which was increased to £4,577,588 18s. 5d. at the end of the financial year.

Of the receipts, £450,722 were raised in Sydney on sales of Funded Stock, and £5,150,526 3s. 1d. in London, £1,914,085 6s. 5d. being by sale of Inscribed Stock, £7,102 1s. 8d. by Debentures, and £3,229,338 15s. by Treasury Bills.

The expenditure during 1913-14 amounted to  $\pounds 7,333,37916s.$  2d. for Works and Services, a record for the State; the previous record being that for the year 1912-13, when a total of  $\pounds 6,876,68518s.$  10d. was reached. Of the expenditure in Loan Account for the financial year 1913-14,  $\pounds 5,155,7561s.$  8d. was for the Business Undertakings, and  $\pounds 329,4612s.$  10d. for the Industrial Undertakings; Water Conservation—Barren Jack and Northern Murrumbidgee had  $\pounds 873,8666s.$  1d.—and Country Towns Water supplies and Sewerage  $\pounds 272,9089s.$  3d. The expenditure in repayments of loans amounted to  $\pounds 757,772$ , making a total expenditure from Loans for the financial year 1913-14 of  $\pounds 8,091,15116s.$  2d. An abridged account current of this account is shown on next page.

ABRIDGED

#### 165

## ABRIDGED ACCOUNT CURRENT-GENERAL LOAN ACCOUNT.

Financial Year 1913-14.

(For fuller details, see Treasurer's Accounts, pages 76 to 99.)

Particulars.	Amount.	Particulars.	Amount.	Total.	
Receipts. Negotiated in Sydney :	£ s. d.	Net Expenditure. State Undertakings— Business—	£ s. d.	£s	s. d.
Proceeds of Sales of Funded Stock :-		Autores And Tranways Metropolitan Water Supply & Sewerage Hunter District Water Supply and	3,921,953 3 8 709,207 2 3	981 (e	
Act No. 43 of 1910 (1923 <i>Stock</i> ) Act No. 25 of 1911 (1917	15,074 16 5 46,000 0 0	Sewerage Sydney Harbour Trust	51,537 16 11 473,057 18 10	5,155,756	1 8
Stock) Act No. 57 of 1912 (1923 Stock)	389,647 3 7	Industrial— Government Dockyard and Workshops, Newcastle	134,693 8 1 24,378 18 4	1 Property	
Negotiated in London:	450,722 0 0	State Brickworks ,, Metal Quarries ,, Lime Quarry ,, Cement Works	8,967 0 9 948 11 10		
Proceeds of Sales of Inscribed Stock :		,, Quarry, Maroubra Timber Yard and Depôt, Uhr's Point Rozelle Joinery Works	$\begin{array}{rrrrrrrrrrrrrrrrrrrrrrrrrrrrrrrrrrrr$		
Acts Nos. 13, 44 and 57 of 1912 (1942–62 <i>Stock</i> ) Act No. 5 of 1914 (1942–62	1,414,085 6 5	State Monier Pipe and Re-inforced Concrete Works State Bakery	$\begin{array}{cccccccccccccccccccccccccccccccccccc$	329,461	9 10
Stock)	500,000 0 0 1,914,085 6 5	Other— Water Conservation— Barren Jack Dam and Northern		329,401	2 10
Proceeds of Sales of Deben- tures :	Section 2007	Murrumbidgee Irrigation Scheme Water and Drainage Trusts, &c New Public Abattoir, Homebush Bay Country Towns Water Supplies and	$\begin{array}{rrrrrrrrrrrrrrrrrrrrrrrrrrrrrrrrrrrr$		
Acts No. 25 of 1911, and No. 57 of 1912	7,102 1 8	Sewerage Housing Board — Observatory Hill Resumed Area			
Proceeds of Sales of Treasury Bills :—		Housing Fund		1,379,285	
Act No. 25 of 1911 Act No. 57 of 1912 Acts No. 43 of 1910 and No. 57 of 1912	$\begin{array}{ccccc} 10 & 0 & 0 \\ 1,981,510 & 0 & 0 \\ 1,247,818 & 15 & 0 \end{array}$	Miscellaneous— Public Buildings and Sites Harbours and Rivers Navigation	268,188 12 7 176,607 10 10	6,864,502	18 7
of 01 1912	3,229,338 15 0	Roads and Bridges Commonwealth Services— Government Dockyard, Cockatoo Island	23,702 17 3	- 468,499 377	0 8 16 11
	5,601,248 3 1	Repayments of Loans Matured— Funded Stock Treasury Bills	7,772 0 0		0
Debit Balance carried forward to 1914-15	4,577,588 18 5	Debit Balance brought forward	d from 1912-13 .	757,772 8,091,151 <b>2,087,685</b>	16 2
	£10,178,837 1 6			£10,178,837	1 (

#### Certificate.

I have attached my Certificate to the foot of the Treasurer's Statement of the General Loan Account, 1913–14, on page 99 of the Public Accounts accompanying this Report, as statutorily required, and in accordance with directions contained in Section 60, Subsection  $(\delta)$  Audit Act, 1902, I herewith report that the legal provisions have not, in my opinion, been complied with in the following cases :—

1. Irregular charges from advances made from General Loan Account to the Accountant, Public Works Department, and which appear in the Treasurer's Statements, as charged to that Account, whereas adjustments to hand show the permanent distribution should be as follows :--

						£44.148	18	10	
Repayments, 1914-15		 ***	•••	 		3,179	7	ľ	
Other Loan Votes		 		 	***	39,943	5	11	
Special Deposits Account		 		 		1,004	4	4	
Consolidated Revenue Acco	ount	 		 		£22	1	6	

## 2. Similarly, in regard to advance of £30,000 made to Water Conservation and Irrigation Commission, 5th July, 1913 (£20,000), and 1st August, 1913 (£10,000) :---

- //	Consolidated Revenue Account Public Works Account Special Deposits Account				***			£3,172 1,942 30	$     \begin{array}{c}       10 \\       9 \\       3     \end{array}   $	9 1 6
	Repayments, in 1914–15	E.011				106 16	5 0	£5,145	3	4
	Unadjusted at 15th Sept., 1914	****	•••	•••	1,	580 8	<u> </u>	1,687	4	10
n re	gard to Repayments, 1914–15 £3.	,179 7	1					£6,832	8	2

Do do ... 106 16 0 Unadjusted amount at 15th Sept., 1914 ... 1,580 8 10—breaches of Regulation No. 83 through non-adjustment at

3. Ir

30th June.

Expenditure of £10,872 9s. 7d. on account of Long Bay Ocean Outfall Sewer, charged to a Vote not applicable.
 Amount of £3,277 17s. 3d. overcredited to "New Public Abattoirs," £50,000, Act 57 of 1912, the expenditure on that Vote being thereby understated by that amount.

### LOANS EXPENDITURE SUSPENSE ACCOUNT.

#### Page 111.

This account, which was opened late in the preceding financial year (1912-13), is designed to meet expenditure on various loan services in excess of Votes of Parliament, and is a desirable innovation in the Public Accounts.

The creation of this account obviates the previous necessity for temporary operations being included in the General Loan Account until expenditure is determined and finally charged to it, thereby avoiding undesirable inflation of the Public Accounts.

The debit balance as on 30th June, 1913, amounted to  $\pounds 668,744$  18s. 9d., the payments in the year ended 30th June, 1914, reached  $\pounds 673,929$  8s., making a total of  $\pounds 1,342,674$  6s. 9d.; the receipts amounted to  $\pounds 1,113,832$  2s. 11d., leaving a debit balance amounting to  $\pounds 228,842$  3s. 10d.

#### RAILWAY STORE SUSPENSE ACCOUNT.

#### Page 112.

There was a Debit Balance at 30th June of  $\pounds 94,636$  11s. 2d., notwithstanding that the Capital of the Store Account had been increased by a Loan Vote of  $\pounds 170,000$ , under Act No. 5, 1914, which was transferred to credit of Special Deposits Account.

As there has been a considerable overdraft on this Account in each of the past two years, it would appear that the Capital is still insufficient.

#### BANK AND LEDGER BALANCES.

#### Pages 140 to 143.

The Bank Balance in Sydney on 30th June, 1914, was  $\pounds 938,443$  7s. 10d., being an increase upon that on 30th June, 1913, of  $\pounds 16,432$  10s. 4d. The Bank Balance in London according to the Treasury Books, was  $\pounds 195,658$  10s. 5d., being a decrease of  $\pounds 1,457,937$  17s. 4d. on that of 30th June, 1913. The total Bank Balance in Sydney and London as on 30th June, 1913, was  $\pounds 2,575,607$  5s. 3d., and the total in Sydney and London as on 30th June, 1914, was  $\pounds 1,134,101$  18s. 3d. The Treasury figures for London, as has been explained on former occasions of reference, do not include May and June.

As regards the Treasurer's Main Accounts, the following comparative table will be of interest :---

#### Decrease. Increase. 1913-14. 1912-13. Account. £ s. d. s. d. £ s. d. s. d. £ £ Dr. 373,038 18 11 793,978 1 6 Dr. Dr. 1,167,017 0 5 ..... Consolidated Revenue Account 39,193 13 1 3 5 430,682 Cr. ........... 391,488 10 4 Cr. Cr.Closer Settlement Account 31,626 4 2 Cr. 218,786 16 9 250,413 0 11 Public Works Account ... ,, Loan Accounts :--Dr. 2,489,903 13 1 Dr. 4,577,588 18 5 ..... Dr. 2,087,685 5 4 General Loan Account Dr. 439,902 14 11 228,842 3 10 Loan Expenditure Suspense Account 668,744 18 9 -29,218 7 7 94,636 11 2 123,854 18 9 ,, Railway Store Suspense Account ,, Cr. 1,006,007 4 0 Cr. 1,003,928 1 3 ..... 2,079 2 9 Cr. Railways Loan Account ... 789,489 14 10 Cr. 4,999,840 4 3 5,789,329 19 1 Special Deposits Account ., 5,580 16 2 305,118 19 2 310,699 15 4 22 Special Accounts ... ,, Net Decrease Cr. £1,431,318 12 6 Cr. 1,265,389 12 8 Cr. 2,696,708 5 2

## Ledger Balances of Treasurer's Main Accounts.

## Part III.

#### **BUSINESS UNDERTAKINGS.**

Of the four business undertakings owned by the people of the State, two, the Railways and Tramways, and the Sydney Harbour Trust, are controlled by Commissioners, who, in accordance with statutory requirements, present their own reports to Parliament, while the other two, the Metropolitan Water Supply and Sewerage and the Hunter District Water Supply and Sewerage, are controlled by Boards, which also furnish annual reports. The community are, therefore, well informed of their operations, but reference has been made already, in this Report, to these various public utilities, in respect to their places in the Treasurer's Accounts, and, to some extent, their effect upon the financial position of the State. It appears desirable to invite attention to certain features other than the decidedly solid results of their contributions to the general revenue.

Before leaving that phase, however, the interesting table below might have attention. This exhibits the fact that each of the four services is in an encouragingly upward movement, furnishing an excellent proportion to the general purse.

		E	xpenditure on-	-		CACE AND
Service.	Loan Capital.	Working Ex- penses.	Interest Paid on Capital and Contribution to Sinking Fund.		Receipts.	Surplus.
	£	£	£	£	£	£
Railways and Tramways	68,042,317	7,123,570	2,382,357	9,505,927	9,684,877	178,950
Sydney Harbour Trust Metropolitan District Water Supply and	6,633,204	132,017	234,681	366,698	470,773	104,075
Sewerage	11,679,468	249,814	415,944	665,758	713,056	47,298
Hunter District Water Supply and Sewerage	856,790	29,686	30,486	60,172	80,945	20,773
Total	87,211,779	7,535,087	3,063,468	10,598,555	10,949,651	351,096

#### **Business Undertakings.**

LOAN CAPITAL, Working Expenses and Receipts.

These Undertakings have not been established to yield large profits to Revenue. Where these are gained, it is fair to appropriate them, through the medium of the Public Works Fund, to meet expenses of renewal and construction. It must not be forgotten, however, that the Railways and Tramways are still in debt to the State for shortages in the past.

Large sums will be needed to meet further interest charges, and the ever-growing claims of employees. The Chief Commissioner's report represents the prospective heavy increase in the wages to be paid in the current and next years. He points out that, apart from cases not yet determined, an increase of £64,000 will occur in one branch alone, another of over £20,000 in two others, and increases amounting to £130,000 additional in the two years following 1913-14 will occur in others. He mentions also that other claims are coming forward. The ratio of expense is of serious consideration, and the necessity for economy in the Railways, as in the Departments generally, needs no demonstration.

The Railway Department at least appears to have been reasonably careful, and the continuance of satisfactory results may be looked for. This necessarily now depends on the maintenance of trade generally, and the ratio of expense will probably not be considered of vital importance at a juncture such as this. The financial year closed with the comforting sign of better business upon practically the whole of the transactions of the Railway Department. The figures in the Treasurer's accounts affecting Railways denote actual receipts and expenditure within given dates, and ordinarily the Chief Commissioner's figures, the business results, and his accounts at the close of a financial period would not be in complete agreement with those of the Treasury. The figures have been reconciled from time to time, and in Appendix H is given a reconciliation of the several accounts for 1913–14.

The developmental work carried on by the Railways and the many considerations arising therefrom must be born in mind continuously when viewing the achievements of our Railways in their financial aspect.

Since its establishment, in 1901, the Sydney Harbour Trust has made profits over and above its working expenses, interest on capital, and payments to sinking fund. Information in regard to Working Expenses and Interest on Capital for the last financial year may be obtained from the foregoing table.

The Metropolitan Board of Water Supply and Sewerage, which has reached the twenty-sixth year of its existence, while having earned on the whole a solid surplus, has had a chequered experience of deficits and excess receipts. Its last year's surplus, with the receipts, working expenses, capital and interest thereon will be seen on reference to the summary given.

The Hunter District Water Supply and Sewerage Board, which commenced operations twelve years ago, has had its reverses like the Metropolitan Board, but has had considerable excess of revenue in proportion to its operations, when the whole period of its existence is taken into account. Its receipts, &c., for 1913-14 are summarized in the tabulation already indicated.

The necessity for additional legislation in regard to the financial needs of the three undertakings last referred to has been recognised for some time, and, when suitable opportunity presents itself, it would be advantageous for the country that it should be provided.

Had it been available earlier, considerable trouble and doubt would have been avoided, but the added experience, in regard to the three Undertakings, is now such that when the time comes for the revision of the Statutes controlling these three bodies, the wealth of material available will be of extrem value in determining the right lines of procedure.

## Part IV.

## STATE INDUSTRIAL UNDERTAKINGS.

At 30th June, 1913, the following Undertakings had been established, viz.:-

Homebush Brickworks.

Botany Brick Works.

Lime Works, Taree and Botany.

Blue-metal Quarries, Kiama.

Rozelle Joinery Works.

Clothing Factory.

During the year 1913-14 several others were proclaimed under the Special Deposits (Industrial Undertakings) Act, viz. :--

Port Kembla Metal Quarry,

Maroubra Quarry,

Building Construction,

State Timber-yard and Building Workshops, Uhr's Point,

Monier Pipe and Reinforced Concrete Works,

State Bakery ;

making in all twelve Industries. Some of the later Undertakings were in operation prior to the dates of their proclamation.

The accounts of these Undertakings have been subjected to a continuous examination and audit throughout the year, by a special staff set apart for this purpose, their nature, combining commercial and Governmental systems, requiring officers conversant with both methods.

The Annual Balance-sheets, Trading, and Profit and Loss Accounts, prescribed by the Act under which they operate, have been forwarded for audit, with one exception, Uhr's Point Timber Yard and Workshops, and have, after necessary amendments, been certified. These will be found, *in extenso*, in Appendices  $X^1$  to  $X^{10}$ .

Section 7 of the Act provides that a committee shall determine the capital cost of each Undertaking as at 30th June in each year, and for that purpose shall be furnished with the certified Balance-sheets. The several committees met and, with the exception already noted, completed their duties, and forwarded the necessary certificates for publication in the *Government Gazette*.

The capital cost of all Undertakings thus arrived at to 30th June last, was :----

						£	s.	d.
General Loan Account						266,145	11	8
Public Works Account						6,943	13	6
Expenditure Suspense Account		***				10,586	18	5
Consolidated Revenue Fund						619	4	10
Special Deposits Account						5,306	7	0
						289,601	15	5
Outstanding Claims			• • • •			14,791	14	6
o accountaining to participation of the	100	100	149.	10.9		Water and the		
Total to 30th June,	1914		0-0-0		•••	£304,393	9	11

The net profit or loss on the transactions of the year is shown in the following statement :----

Alterative worksteinen	een."	F	Expenditure on-		1281842149	Resu	ļlts.
Undertaking.	Capital employed at 30 June, 1914. Working Expenses. Interest, Sinking Fund, Depreciation, and Reserves.		Total.	Earnings,	Loss.	Gain.	
Deisbergele (Househook)	£ 78,394	£ 43,679	£ 6,408	£ 50,087	£ 52,726	£	£ 2,639
Brickworks (Homebush) Do (Botany) Lime Works (Taree and	29,286	7,931	3,529	11,460	5,467	5,993	21600
Botany)	13,534	9,101	1,348	10,449	6,250	4,199	4.43.0
Blue-metal Quarry (Kiama)		34,388	2,782 1,126	37,170 7,755	41,586 8,980	1.1411	$4,416 \\ 1,225$
Do do (Port Kembla) Joinery Works (Rozelle)		6,629 89,600	3,166	92,766	84,769	7,997*	1,220
Clothing Factory		30,389	1,273	31,662	31,678		16
Maroubra Quarry	9,726	15,151	1,274	16,425	16,745		320
Building Construction	7,107	261,833	4,025	265,858	269,616	******	3,758
Monier Pipe-works, &c	26,448	7,336	986	8,322	10,237		1,915
State Bakery.	9,137	2,367	362	2,729	2,381	348	+
Total	304,393	508,404	26,279	534,683	530,435	18,537	14,289
		The strength of the					

\* There was also a direct Fire Loss of £12,633.

The heavy loss on Rozelle Joinery Works was occasioned by fire in February, which destroyed the Works, leaving only a comparatively small stock of timber untouched. An interim balance-sheet at 31st December, prepared just prior to the fire, showed the half-year's profits at £700, but, thereafter, in winding up the business a trading loss of £8,103 was sustained in addition to the direct loss by fire of £12,633. See page 171.

Full particulars of the trading of these Undertakings will be found in Appendices  $X^1$  to  $X^{10}$ ; but the following are the leading features of their transactions for 1913–14.

#### Brickworks, Homebush Bay. ... £78,394 ~ Capital employed at 30th June ----... ... .... ... 27,110,056 Bricks manufactured ... .... ... ... ... ... ... £36,391 1s. 11d. Cost of manufacture ... ----.... ... ... .... ... £1 6s. 10.162d. per 1,000 ... do ... ... ... Do ... 9·52d, Compared with previous year, a saving of per 1,000 ... ... 27,024,900 Sales for the year amounted to ... ... .... ... ... £52,726 9s. 2d. Realising ... ... ... • • • • ... ... ... ... 12,464,207 Increase in number of bricks over previous year ... 10000 ... £23,440 in amount of sales over previous year ... ... Do Costs of delivery showed decreases on previous year :---... 1s. 3.92d. Despatched by rail, per 1,000 ... ... ... 1s. 6.44d. Yard to depôt, do ... ... 2s. 10.13d. Depôt to jobs do ... ... ... ... £5,329 11 8 Net profit for the year on trading ... ... ... ... ... £2,690 10 2 Which provided interest and sinking fund contribution ... ... £830 12 1 And after liquidating loss of previous year ... ... £1,808 9 5 Left a balance to carry forward of ... ... ... ... ...

For Balance-sheet, &c., see Appendix X<sup>1</sup>.

It is claimed that in addition to the profit earned, the State finances benefited by the price of bricks supplied to Government Works as against those current at private kilns; a comparative statement, compiled by the Accountant, shows the gain in this respect to have been £14,127, and that the general public benefited to the extent of £2,767 on their purchases from the State. The ruling price was, for common bricks, £1 15s. per 1,000 at the kiln, to Departments and the Public.

### Brickworks, Botany.

Capital employed at 30th June Sand-lime bricks manufactured					 	£29,286 2,842,008
Cost of manufacture	•••	•••		•••		£8,898
Do do per 1,000						£3 2s. 7·391d. £4 6s. 4·18d.
Do do do	with trad	ing and	l genera	l charg		0.050.015
Sales for the year		•••	•••			£5,467
Realising	 	dolino			•••	£2 1s. 2.58d.
Average selling rate per 1,000,		uenve				£3,889
Trading loss for the year After adding General Charges	Interes	t. Sinki			total	
loss became						£5,994
The ruling price at kiln, per 1,0	000					£1 15s.

The chief causes for the heavy loss were-

The large capital employed for the small output.

Restricted demand for the class of brick produced.

High price paid for lime to State Lime Works.

Extensive experiments in plant and machinery involving much Capital expenditure. Heavy charges for interest and depreciation consequent upon inflated dimensions of Capital.

For Balance-sheet, &c., see Appendix X<sup>2</sup>.

State Lime Works—Taree an	d Botany	7	
	lu Dotang		£13,534.
Capital employed at 30th June	•••		210,001
Quantity of Lime manufactured—			312 tons.
Taree		•••	£2 3s. 2.99d.
Total charges, £675—Cost per ton		•••	2,142 tons.
Botany		•••	£3 1s. 4.10d.
Total charges, £6,570—Cost per ton	•••		£3 9s. 10.92d.
With delivery charges added, cost per ton a	veraged		
The sales amounted to	•••	•••	2,425 tons.
Realising £5,722—Average price	•••	•••	£2 7s. 2·3d.
Trading loss amounted to		•••	£3,109 11s. 5d.
Adding General Charges, Interest, Sinkin	g Fund,	and	10 01 000 10
Depreciation	•••		£1,088 19s. 2d.
	4,198 10s.	7d.	
In addition to which was an expen-			
diture for Preliminary Trials of $\pounds$	1,227 16s.	. 9d.	
making in all a total loss of			£5,426 7s. 4d.
or Balance-sheet, &c., see Appendix X <sup>8</sup> .			
Blue-metal Quarries—Kiama and	Port Ke	mbla	
na—	I OIT INC		
Capital employed at 30th June			£40,192.
Sales amounted to			£41,586.
An increase over previous year of			£3,839.
Gross Profits to Sales showed an increase of			4.75 per cent.
And Trading Charges to Sales showed a decrease of			4.75 per cent.
Net Trading Profits to Capital employed			14.22 per cent.
After charging Interest and Sinking Fund there w	ere Unar	opro-	
priated Profits for the year of			£4,417.
Yielding, to Capital employed			10.99 per cent.

## Port Kembla-

For

Kiam

C

Operations began on 1st September, 1913. The stone is purchased from the Harbour Works, and crushed into a marketable commodity.

The Capital employed at 30th June				£11,682.
				£1,591.
Which, after providing Interest and Sinking Fund	d, left	t a bal	ance	
to carry forward of				£1,225.
Sales amounted to				£8,980.
Gross Profits to Sales				29.6 per cent.
Net Profit to Capital before payment of Interest				13.62 per cent.
Unappropriated Profit to Capital, carried forward				10.48 per cent.

In addition to the above profits, the State and Municipal finances benefited by the lower rates for metal supplied from the State Quarries, estimated at about  $\pounds7,000$  for the year.

For Balance-sheet, &c., see Appendix X<sup>4</sup>.

### Rozelle Joinery Works.

A disastrous fire occurred in February which completely destroyed the mill, workshops, offices, and a great quantity of stock.

It was determined to wind up the business, and consequently the stock in the lower yards and on the punts was either transferred to the State Timber-yards at Uhr's Point or sold as opportunity offered.

The value of the assets destroyed approximated £51,882 5s. 10d., and the amount recovered from insurances was £40,498 17s. 7d., leaving a fire loss of £11,383 8s. 3d.; expenses contingent upon the fire raised the loss to £12,632 16s. 5d.

An audited interim balance-sheet to 31st December showed profits for the half-year of £700 15s. 1d., and a further one bringing the account up to 6th February (the day preceding the fire) showed such to have been reduced to £106 7s. 10d.

The winding-up of the business between 7th February and 30th June was responsible for a loss of  $\pounds 8,103$  17s. 2d., which, reduced by prior accumulated profits of  $\pounds 106$  7s. 10d., left a net loss of trading for the year of  $\pounds 7,997$  9s. 4d. But there is no reason to doubt that if the fire had not occurred, the business would have shown a profit at the close of the year.

5793-Y

		£	s.	d.	£	s.	d.	
Loss by Fire	***	12,632	16	5				
Trading loss for year 1913-14		7,997	9	4				
		20,630	5	9				
Less accrued profits to 30th June, 1913	•••	3,521	12	4	17,108	13	5	

The total loss in connection with this business since it was acquired by the Public Works Department on 1st June, 1912, to the end of last financial year was £17,108 13s. 5d., viz. :--

BALANCE-SHEET.

The fixed capital was £66,111 5s. 9d., and other liabilities amounted to £5,027 6s. 11d. (chiefly Interest and Sinking Fund due to Treasury £3,232 18s. 6d.), making the total liability £71,138 12s. 8d.

£	s. d.	.£ s.	d.
4,787	12 9		
23,373	1 8		
25,731	11 9		
137	13 1	- 54.029 19	3
	•••	a characteristic sector and a sector sector and	
		£71,138 12	8
	$\begin{array}{cccccccccccccccccccccccccccccccccccc$	$\begin{array}{cccccccccccccccccccccccccccccccccccc$	$\begin{array}{cccccccccccccccccccccccccccccccccccc$

The principal fixed asset now remaining is a block of land on which the mill and workshop recently stood. It comprises 2 acres 2 roods 15<sup>1</sup>/<sub>4</sub> perches, fronting Gordon-street. Owing to its close proximity to the terminus of the Glebe Island Railway now under construction, its book value should be largely exceeded, and thus modify, to some extent, the heavy loss.

For Balance-sheet, &c., see Appendix X<sup>5</sup>.

### State Clothing Factory.

Fixed Capital employed at 30th	h Jun	9				£12	,776	
Working do do	do					16	,652	
morning						-		£29,428
Sales for the year amounted to								£31,678
Factory Salaries and Wages								£9,333
Which showed a decrease per		o sales	of					4.6
Net Trading Profit for the yea								£972
Which after providing for Inte			ing Fu	ind				£956
Left a small profit on year's tr								£16
The previous half year, during	which	n the U	ndertal	king op	erated,	resulted	l in	
a loss of								£770
The net loss therefore in tradin	ng, sir	nce the	incepti	ion of	the Fac	etory as	s an	
Industrial Undertaking to	o 30th	June,	was					£754

For Balance-sheet, &c., see Appendix X<sup>6</sup>.

### Monier Pipe and Reinforced Concrete Works.

These works were acquired from Messrs. Gummow, Forrest & Co., and became a State Industrial Undertaking as from the commencement of February.

	Price paid for the Works, Plant, &c	 		 £16,325
	And for Stock of Manufactured Goods and M	s		 £10,086
				 £26,448
	The Sales for the five months	 	·	 £10,238
	Net profits to Sales	 		 24.79 per cent.
11	Costs of Manufacturing to Sales	 		 67.32 "
	And Administrative and General Expenses	 		 4.33 ,,
	Net Profits unappropriated	 		 £1,915
	Which was to Capital at rate of	 		 17.38 per cent. per annu m.

These results compare very favourably with those ascertained to have been acquired by the late firm, and show that by the transfer to the State the earning power of the Undertaking has not suffered.

For Balance-sheet, &c., see Appendix X7.

To

#### State Bakery.

This was acquired by purchase from J. Boss and Son, and was proclaimed a State Industrial Undertaking as from 12th February.

	The price paid for Land, Buildings, and Plant		***			£8,200
	Additional Expenditure for Motor Van and Plant					£937
	Raised the Capital employed at 30th June to					£9,137
	Sales and Rents produced					£2,381
•	Trading Operations for the period resulted in a loss of					£348
	Quantity of Bread produced					478,944 lbs.
	Cost of Production per 100 lbs	····				10s. 7·15d.
	Sale Prize to Covernment Institutions new 100 lbs on	old cor	tract r	ates wa	a 8a	10d to 10s. 14

Sale Price to Government Institutions per 100 lbs. on old contract rates was 8s. 10d. to 10s.  $1\frac{1}{2}d$ . For Balance-sheet, &c., see Appendix X<sup>8</sup>.

### **Building Construction.**

This Undertaking was proclaimed as from the 1st October, 1913. It operates in three classes of work for the Public Departments, viz. :---

1. Contracts-

(a) Accepted in competition (as a general rule) with ordinary building firms.

(b) Quotations accepted after comparison with Government Architect's estimates.

2. Works of value exceeding £100-

- On the basis of all costs for wages and materials, with overhead charges of 10 per cent. in Metropolitan area, and  $12\frac{1}{2}$  per cent. for Country Districts. Such work as alteration to existing buildings and emergency works come under this class.
- 3. Jobs of value under £100-

On the basis of all costs for wages and materials, with an overhead charge of 20 per cent.

The value of work performed in the nine months on the above bases was :--

and sume of work portorinou in the nine month	up ou	one an	ore see	505 1105.					
Completed works				£80,861	5	<b>2</b>			
Works in progress				188,754	11	1			
				······································			269,615	16	3
The cost of carrying out these works was :									
Completed works-labour and material				70,030	1	8			
Works in progress "				175,585	12	7			
							245,615	14	3
Which resulted in a gross profit of							£24,000	2	0
The gross profit was subject to the following ch	harge	s, viz. :-							
Management and general charges				16,217	8	5			
Interest				375	1	9			
Reserves for depreciation, &c				3,650	0	0			
							20,242	10	2

Leaving a net profit for nine months of... ... ... ... £3,757 11 10 Management and general expenses were at the rate of 6.6 per cent. of the turnover in wages and material, viz. :---

Salaries of management, supe	rintending,	clerical	staff,	rent,	and g	general	
expenses				*			4.16
Accident, holiday, and sick-pay							2.44

The fixed capital employed at 30th June was  $\pounds7,107$  1s. 4d., and the profit for nine months ( $\pounds3,757$  11s. 10d.) yielded at the rate of 70.5 per centum per annum.

No working capital was set apart during the above period, but funds were obtained by advances on account of the works undertaken, and progress payments during construction; these, with authority to overdraw on the Government Banking Account at the low rate of 3 per cent., contributed largely to the profitable working of the Undertaking.

Due allowance was made as required by Statute for interest and depreciation. There being no loan expenditure at 30th June, contribution to Sinking Fund was not called for.

For Balance-sheet, &c., see Appendix X<sup>9</sup>.

### Maroubra

Part IV.

## Maroubra Quarry.

This Undertaking was proclaimed as from 1st July, 1913. The Quarry is located on Commonwealth land held by the State, under a permissive occupancy, free of rent.

The Capital liability for Buildings, Plant, and Improvements at 30th

June was						 £9,726 8s. 7d.
The Sales for the year						 £16,745
Gross Profits to Sales			·			 15.43 per cent.
Wages to Sales			****			 68.59 ,,
Net Profits from Trading					•	 £598
Which after providing Int	erest a	nd Sin	king Fu	ind		 £278
left a balance to carry for						 £320
Which was, on Capital emp						 3.29 per cent.
to associate the second s						

For Balance-sheet, &c., see Appendix X<sup>10</sup>.

## State Timber Yard and Building Workshops, Uhr's Point.

This Undertaking was proclaimed as from 1st July, 1913, but at that date the work of construction, and the equipment of the workshops, were far from complete, so that the trading for some months was very limited.

The destruction, by fire, of the Rozelle Joinery Works, in February, led to the sudden transfer of the staff of the latter, a considerable quantity of the timber stock, and a large amount of new business, to Uhr's Point, and raised complications and pressure of work, which have retarded the presentation of the balance-sheet, trading and profit and loss accounts which the Act directs shall be submitted by the manager in time to be audited, certified, and placed before the Capital Committee in order to have the capital cost determined not later than 31st August.

The above statements have not at this date been completed for audit, the one hindrance remaining being an investigation, now in hand, of capital expenditure through the Department of Public Works, to fix the amount chargeable upon this Undertaking. Until this is accomplished, the Balance-sheet and Statements cannot be compiled.

Up to that point the accounts have been posted and audited, and the stocktaking returns completed under supervision of my staff, ready for checking the Balance-sheet.

I take this opportunity of urging upon the Ministers controlling the several Undertakings, the necessity of directing the managers to present their Balance-sheets for audit not later than 31st July in each year. The Act requires the audited Balance-sheets to be presented to the Minister, placed before the Capital Committees, and the Capital determined upon before 31st August. With the large number of Undertakings now in operation, it is not possible to give that deliberation to the audit of the Balance-Sheets that is so essential, unless they are presented in a complete state at the date above named.

## Part V.

## **OTHER SERVICES.**

In this section are mentioned the various bodies, under general governmental control, managing public utilities of varying scope, and sometimes of extremely limited sphere of action. In some cases these Boards of control, or managers, while originally placed in charge of considerable State assets, and receiving big contributions from the Consolidated Revenue, are now in action, without further monetary assistance from the Government; while others have not only contributions from the State, but from other statutory sources, and in certain cases from accumulations. Others rely solely upon the payments from the Consolidated Revenue Fund for their maintenance. The management of a large amount of State property is in the hands of these various bodies, and must be considered in taking stock of the vast property of the State as an addition to that controlled by the Ministerial Departments, and usually understood as Government property.

The principal business concern under this section is the Government Savings Bank, which is under audit at the present time as a result of the decision to make the bank year conclude on 30th June annually, instead of, as in the past, on the 31st December. A resumé of the principal operations of the bank as at the date of the last audit is as follows :--

As prescribed by law the Commissioners forwarded Accounts and Balance-sheets to 31st December, 1913, for audit, examination, and certificate on 31st March, 1914. The Balance-sheet was duly certified and returned to the Commissioners on 1st June, 1914.

A marked increase in business has been achieved during the twelve months, as shown hereunder.

In the Savings Bank Department there were on 31st December, 1912--Depositors, 460,382; balances, including interest, £20,128,598 2s. 10d.; 31st December, 1913, depositors, 506,028; balances, including interest, £22,216,985 6s. 0d.

This shows an increase upon 1912 of  $\pounds 2,088,387$  3s. 2d., and of 45,646 depositors. The investments of the Bank to 31st December, 1913, amounted to  $\pounds 21,440,666$  10s. 5d., as follow :—

								£	s.	d.	
Government	Securities, N.S.W.							12,731,630	<b>2</b>	6	
.,	" Other State	es						108,076	5	0	
	-Municipal Council							776,181	11	8	
22	Advance Department							3,205,000	0	0	
Mortgages								1,283,486	5	11	
Deposits :							-				
				. 4	3	s.	d.				
	At call			1,371	,292	5	4				
	Fixed at Treasury			1,480	,000	0	0				
	Fixed in Banks			485	6,000	0	0				
					1	-		3,336,292	5	4	
Total Invest	ments to 31st Decembe	r, 19	13					£21,440,666	10	5	

The accrued interest on the Investments, &c., on 31st December, 1913, was £310,135 9s. 10d. The assets of the Bank on 31st December, 1913, amounted to £22,447,278 12s. 3d., and as, by law, the Commissioners must have at least 15 per cent. of the assets in liquid form, or available at short call, they more than fulfilled the statutory obligation by having £3,738,215 0s. 3d. in that form.

In the Advance Department during 1913, the total of the issues was £3,325,050, the amount issued during the year having been £200,000. £3,205,000 of the stock is held by the Savings Bank, and £120,050 by the public. The loans taken over from the former Board have been reduced in number from 4,005 to 747, and in amount from £401,741 0s. 11d. to £63,069 19s, 7d. The profit on the old business for the year was £429 12s. 6d, and on the new business, £12,589 7s. 9d., or a total of £13,019 0s. 3d., which was carried to the Rese we Fund, which on 31st December, 1913, was £48,703 2s. 6d. The mortgages numbered 5,094, inst ad of 4,122, as on the 31st December, 1912, and the indebtedness of the settlers had advanced in the 'twelve months from £1,396,336 3s. 0d. to £2,851,131 15s. 0d., which, with the advance to the Closer Settlement Promotion Department, and outstanding, amounted to £3,248,568 19s. 7c On 1st January, 1907, the principal taken over was £401,741 0s. 11d. On the 31st December, 1913, the capital indebtedness to the Commissioners was £63,069 19s. 7d. The amount received during the year was £189,615 4s. 11d., being £116,469 4s. 10d. principal, and £73,146 0s. 1d. interest.

On 31st December, 1913, the payments in arrear were £14,430 7s. 5d., the old business being represented by £1,523 2s. 6d.

In the Closer Settlement Promotion Department, in 1911, the profits did not amount to the charges for interest and management. In 1912, the business resulted in a profit of £782 13s. 6d., and in 1913, of £76 14s. 1d., making a total of £859 7s. 7d., at the credit of the Reserve Fund. As has been pointed out last year, the operations only allow of a very small margin to cover working expenses and contributions to a reserve fund, and the Department is protected against loss by a Treasury guarantee.

In connection with the financial relationship of the Bank to the Treasury, it may be stated that on the 30th June, 1914,  $\pounds 3,418,292$  were deposited therein, and the investments of the Bank in Government stocks had reached, inclusive of the Barrack-street branch, the total of  $\pounds 16,758,493$ .

### WATER CONSERVATION AND IRRIGATION.

The Water Conservation and Irrigation work of the State is set down for next reference. The huge project of the Burrinjuck Dam and the Murrumbidgee Irrigation is considered, so far as its financial affairs are concerned, in the following :---

Burrinjuck Dam and Murrumbidgee Irrigation Area.

The capital expenditure for t Construction works Compensation for land res	•••		•••	£434,686 439,179			873,866	6	1
which added to the expenditure to a	lose o	f previo	ous year				1,869,423	11	10
made the total expenditure at 30th obtained from the following sources				··· ···			£2,743,289	17	11
Loan Account				£2,560,688	11	10			
Public Works Fund				179,316	3	7			
Consolidated Revenue		0.040		3,285	2	6		1 11-	
							£2,743,289	17	11

No Balance-sheet has yet been presented for the past year, though it is ascertained that the books are being balanced preparatory to the statements being compiled. Hitherto those submitted have not shown a Profit and Loss Account, which it is essential should be placed before Parliament, which is asked to vote large sums of money.

It was not expected that in the early stages of this extensive scheme, while the work of construction was in progress, and only a small proportion of the area could be irrigated and occupied, that the revenue would in any way approach a sum necessary to meet the heavy annual charges for interest, and for supervision, management, and general maintenance. In the absence of completed statements of accounts, the shortage on the year's transactions cannot be stated definitely, but the following information based on the Treasury Statement of Accounts, showing actual receipts and expenditure, indicates how far the revenue has fallen short of the working expenses, viz. :--

Dr.							£	s.	d.	
Liability to Treasury for interest paid on Loan Capi	tal						77,909	19	4	
Actual Expenditure on Salaries and Working Exper Estimated proportion for the area, of Expenditu	ises exc	lusive m Ge	ely on eneral	the area Vote. 1			30,965	18	2	
Establishment Salaries and Contingencies	•••						12,545	9	0	
			Total	Charge	s	£	2121,421	6	6	
Or.										
The Revenue actually received for the year was	•••	***	•••	•••	***	•••	33,286	10	7	
Leaving a shortage on the year's transactions of							£88,134	15	11	1

Each year, as the area becomes more occupied, should, of course, show a constantly increasing revenue, but the interest charges will be a continually expanding item until the work is completed, and as the occupied area extends, the management and supervision will call for heavier expenditure. There seems, therefore, no immediate prospect of the revenue reaching proportions ample for paying interest and working expenses. During construction, the interest chargeable on unfinished work might fairly be capitalised, and so relieve the revenue to a considerable extent of some of that burden. Further details of the operations will be found in the Annual Report of the Commissioner, which is presented to Parliament.

The Statutory Examination and Audit of the accounts of the head office have been carried on throughout the year; and in order to simplify the accounts, and accelerate and facilitate the balancing of the books and the preparation of the Balance-sheet and other Annual Statements, an alteration of the system of accounts was suggested by this Department. After conference with the officers, the Commissioner approved of the alterations, to take effect as from 1st July.

An inspection was made locally of the accounts at Leeton, Mirrool, and Burrinjuck, including stock-taking on the area at 30th June, and the results of the latter will ensure a more correct Statement of Assets in the Balance-sheet than has hitherto been the case.

I may here point to the fact that, in addition to the audit which the Auditor-General by statute is required to carry out, the Commissioner has retained the services of a public accountant at a fee of £500 per annum, and other expenses, chargeable on the Votes of the Commission.

Without questioning the right of the Commissioner to disburse public moneys, I desire to draw special attention to this expense, which I maintain is quite unnecessary as such an audit is not required. I am compelled to conduct this audit under the provisions of the Audit Act. There has been no question as to its thoroughness and efficiency, and there is no reason known to me why it should be performed again.

If the duties were not satisfactorily conducted under my directions, the law provides a remedy, but notwithstanding second audits have been abandoned elsewhere, this remains, without any apparent excuse. I, therefore, protest against this unnecessarily loading a great undertaking, of which the enormous cost and the financial success are matters of grave concern to the State of New South Wales.

In the course of audit a voucher came under examination for a payment from the Consolidated Revenue Vote for the sum of  $\pounds 424$  12s. 6d., representing remission of statutory claims against settlers on the Yanco area for rents, water rates, surveys, and improvements;  $\pounds 295$  6s. 8d. was credited back to Consolidated Revenue, and forms part of the receipts for the year. The balance was credited to the Capital Vote, from which the charges were originally made.

Provision was made for these remissions in the Estimates for the year 1913–14, which were carried by Parliamentary Appropriation.

## The Hay Settlement.

The unsatisfactory past history of this work has been reviewed year after year. The original local Trust which lasted until the year 1910-11 did not fulfil its financial obligations, and the area was administered by the Departure of Agriculture until 1st July last, when it was vested in the Commissioner for Water Conservation and Irrigation. At the time of transfer the capital indebtedness was  $\pounds 9,591$  18s. 11d., and the arrears of interest thereon were  $\pounds 4,037$  2s. 2d. The cash account of the undertaking was in credit in the sum of  $\pounds 651$  1s. 1d., and the arrears of rent and water rates were  $\pounds 383$  11s. 5d. The operations of the financial year 1913-14 were:—

					£	s.	d.
Receipts	 	 	 	•••	 1,872	10	9
Expenditure							

#### The Wentworth Irrigation Settlement.

Attention has been repeatedly invited in annual reports to the disparity between the expenditure upon and the revenue of this settlement, but on the 1st July, 1913, it was transferred to the Commissionerfor Water Conservation and Irrigation. The operations of 1913-14 are shown below :---

		-			£	s.	d.
Receipts	 	 	 		 1,391	3	9
Expenditure		···.	 	`	 *4,019	11	10
		1.000 ad					

## Sundry Water Trusts, Bores, &c.,

Have been from 1st July, 1913, under the Commissioner; the accounts have been examined during the year. The arrears are shown in Appendix P.

### COUNTRY TOWNS WATER SUPPLY AND SEWERAGE.

The outstanding and overdue instalments are shewn on reference to Appendix O. The amount on 30th June, 1914, was  $\pounds 36,036$  16s. 4d., as against  $\pounds 30,547$  4s. 6d. for the previous year, as shown by the records of this Department.

The books and accounts of the Councils have been examined during the year, and the results ascertained duiy reported to the Minister. **DRAINAGE** 

### DRAINAGE TRUSTS ACCOUNTS.

These accounts have been examined during the year. The amount overdue is £4,828 9s. 5d. See Appendix R.

## PUBLIC WORKS COMMITTEE.

I have to invite attention to the fees paid to members of the Public Works Committee.

Clause 32 of Act 45, 1912, being the re-enactment in a Consolidated Act of the provisions of Section 4 of Act No. 5, 1904, provides as follows :---

- "(1) Notwithstanding the provisions of sections twenty-nine and thirty-one, the total amount chargeable on or payable out of the Consolidated Revenue Fund under those provisions to members of the said Committee for fees, travelling expenses, charges, or otherwise, shall not, during the twelve months beginning on the first day of July in any year, exceed two thousand pounds.
- "(2) Where in any such twelve months the said amount of two thousand pounds would, but for the preceding sub-section, be exceeded, a proportionate abatement shall be made in the fees, expenses, and charges payable to members of such Committee respectively, so as to reduce the amount so payable to the above-mentioned sum of two thousand pounds.
- "(3) The Treasurer shall adjust the payments to such Committee, so as to carry out the provisions of this Section,"

The amount paid to members of this Committee for last year was :----

				£.			
Fees	 		 	2,467	10	0	
	 	•••	 	823	10	0	
				3,291	0	0	

Parliament having again enacted the limitation, attention is drawn to the matter, as the law, as it stands, prescribes a maximum, which has been exceeded. In my opinion an indemnifying Act is necessary to legalise the payments that have been made, and if it is considered that the amount fixed is insufficient, an amendment of the provision could be made therein.

## MEAT INDUSTRY AND ABATTOIRS BOARD.

Comparative statements regarding the Sydney Abattoirs and the Flemington Saleyards are shown hereunder. The business, in its present tentative stage, shows a surplus over current expenditure in the receipts from the Abattoirs of £5,657 for the year 1913-14, and £10,290 for Flemington.

As the new Abattoirs at Homebush are likely to be ready shortly, when many factors, which cannot be taken into account at present, will operate, extensive review is reserved for the next report.

## Glebe Island Abattoir.

COMPARATIVE Statement of Receipts and Disbursements for Financial Years 1912-13 and 1913-14.

	RECEIPTS.		DISBURSEMENTS.	1913-14.
Rents Fees Miscellaneous	$\begin{array}{cccccccccccccccccccccccccccccccccccc$	1913-14. £ s. d. 10,458 6 8 7,504 7 4 1,587 18 4	Consolidated Revenue 7,000 0 0	$\begin{array}{c} 1315 \ \text{int} \\ \pm \ \text{s. d.} \\ 9,136 \ 18 \ 6 \\ 1,151 \ 7 \ 3 \\ 3,605 \ 4 \ 9 \\ \hline 13,893 \ 10 \ 6 \\ 5,500 \ 0 \ 0 \\ \hline 19,393 \ 10 \ 6 \end{array}$
THE P	£20,219 1 2	£19,550 12 4	Surplus £6,352 17 4	£5,657 1 10

### OTHER SERVICES.

#### Flemington Sale-Yards.

COMPARATIVE statement of receipts and disbursements for financial years 1912-13 and 1913-14.

RECI	EIPTS.		DISBURSEMENTS.								
Rents Fees Miscellaneous New Abattoirs	$\begin{array}{cccccccccccccccccccccccccccccccccccc$	$\begin{array}{cccccccccccccccccccccccccccccccccccc$	Salaries and Wages Repairs and New Works Miscellaneous Compensation Land Resumption	$\begin{array}{cccccccccccccccccccccccccccccccccccc$	$\begin{array}{cccccccccccccccccccccccccccccccccccc$						
	£14,464 17 3	£16,572 15 8	Consolidated Revenue	£7,295 18 11 6,000 0 0	£6,282 14 3 10,500 0 0						
Const realizable				£13,295 18 11	£16,782 14 3						
			Surplus	£7,168 18 4	£10,290 1 5						

### THE TREASURY FIRE INSURANCE FUND.

The third Report on the operations of this Fund has been laid already on the Table.

### SUBSIDISED INSTITUTIONS.

The audit of the accounts of subsidised Institutions, such as hospitals, is referred to in the Section Inspection. Reference is also made therein to the audit of the accounts of the Fire Commissioners of New South Wales.

### OBSERVATORY HILL.

### Resumed Area.

The following statement shows the financial operations in this connection :---

	1907-8.	1908-9.	1909–10.	1910-11.	1911-12.	1912-13.	1913-14,
		Re	ceipts.				
ents and Sundries £	47,157	48,405	47,759	50,370	51,019	53,102	57,212
		Ex	penses.				
$[anagement and Maintenance \pounds]$	15,228	15,258	15,277	16,452	15,419	13,801	12,555
General Loan Accor Public Works Acco Consolidated Reven	unt		Non-inter	bearing est bearing ",	$\dots 1,223,44$ $\dots 63,80$ $\dots 1,45$	$\begin{array}{cccccccccccccccccccccccccccccccccccc$	

Receipts-	£	s.	d.	Expenditure	£	S.	d.
Rent and Sundries	55,203	9	10	Management and Maintenance	 12,555	1	1
Rental Value of Properties occupied by				Miscellaneous	 137	0	0
Government Departments	1,519	5	3	Interest on Loan Capital	 43,439	2	5
Repayments	93	1	7				
Allowance for Rents to Charitable			- 1				14 - S.
Institutions, below assessed value	489	4	0	Credit balance, 30th June, 1914	 1,173	17	2
				and the second second second second second	 1	and a	W.1
Total	£57,305	0	8	Total	£57,305	U	8
							- V -

During the year £92 16s. 11d. were written off as losses from non-payments of rent and for bad debts. The arrears of rent, &c., outstanding, and regarded as recoverable, on 30th June, last, were :---

Rents due by late owners			 		N	il.		
Special Accounts in course of recovery			 		122	27.122	200	
Good, doubtful, and bad debts			 	111	148	13	0	
Total to 30th June, 1914	***	***	 	• • •	£271	5	6	

### HOUSING BOARD-DACEY GARDEN SUBURB.

The Capital Account was increased to £95,000 by transfer thereto of £20,000 from Loan Account voted by Parliament. The expenditure on this account at 30th June had reached £75,694 12s. 4d., leaving a balance of £19,305 7s. 8d. available for further building operations and improvements.

At 30th June, 1913, there were 67 cottages completed, and 22 under construction. The completed cottages at close of 1913-14 numbered 104, while 6 were in course of erection.

In previous Report the balance-sheet submitted showed a loss of £267 18s. 5d., but the Auditor-General suggested that a portion of the interest charged to revenue account could fairly have been capitalised. The Board acted upon this suggestion, and the loss was converted into a profit of £278 9s. 11d. The same course has been adopted in this year's accounts, all interest on capital expenditure up to the date of completion of cottages having been capitalised, leaving the revenue to bear interest only from the time the cottages were handed over to the Board for occupation.

5793-Z

R

e

The rent earned for the year was £3,835 19s., and interest earned on revenue account and sinking fund was £68 4s. 2d. The charges for management, rates, insurance, maintenance, &c., were £583 10s. 11d., and for interest and sinking fund £2,289 19s. 7d., leaving a profit on the year's transactions of £1,030 12s. 8d., which, added to the balance brought forward from last year, made a credit to profit and loss at 30th June of £1,309 2s. 7d.

On reference to balance-sheet it will be noticed that the expenditure for repairs and maintenance was extremely low, owing to newness of the structures, but the Board has decided to set apart £486 11s. 2d. of the above surplus as a reserve for this purpose.

The provisions of the Act in regard to the fixing of rents to provide for all specified charges, interest, and sinking fund have been observed.

As pointed out in last Report, the value of Crown lands appropriated has not yet been charged against the Housing Fund, as required under the Act. The amount due at 30th June was  $\pounds 1,105$ . The cost of the land, however, has been allowed for in fixing rentals, and the Board is reaping the benefit of interest where no capital has been expended.

For Balance-sheet, Profit and Loss Account, see Appendix W.

## MINERS' ACCIDENT RELIEF FUND.

December	it ottobe your, since a		0101 010	1011	£278,000	
1901	£20,000	1906	£161,813	1911		
1902	£47.000	1907	£192,600	1912	£300,000	
			£220,000	1913	£319,000	
1903	£79,000	1908		1010		
1904	£108,000	1909	£241,000			
1905	£137,000	1910	£257,000			
1900	20101,000	1010	the second s			

In view of the flourishing state of this Fund, it is suggested that all the expenses of management be charged to it instead of, at present, only part of them. If this were done, the Consolidated Revenue Fund would be relieved to, at least, the extent of  $\pounds 1,370$ . The question of the reduction of the State contributions has been already submitted.

So far, all the claims have been more than provided for by the contributions of owners and miners without entrenchment upon the funds received from the Consolidated Revenue Fund.

### SUNDRY OTHER SERVICES.

There are other services falling under the operation of the Audit Act, and standing out distinctly from Departmental administration, such, for example, as the Lord Howe Island Board of Control.

It does not appear necessary to devote special attention to these, while their affairs are being satisfactorily conducted, and in the public interest. There are matters, such as the Prospecting Vote, and others, which have been the subject of repeatedly adverse criticism. I do not deem it desirable to refer to these at present, beyond giving the mere mention, which will serve to indicate that they have not been overlooked. There is, however, one fund, annually audited by an officer of this Department, which I feel constrained to draw attention to at this stage.

## Government Railways-Superannuation Account.

The transactions of this account from its inauguration, 1st October, 1910, to 30th June, 1911, were—receipts (deductions from salaries and emoluments of officers), £29,137 15s. 5d.; expenditure, £5,026 9s.; the balance carried forward to 1911-12 being £24,111 6s. 5d. The transactions for 1911-12 were—receipts (inclusive of proceeds of policies, &c., as well as deductions and balance), £69,413 8s. 5d., while the expenditure was £24,988 0s. 1d.; a balance of £44,425 8s. 4d. being carried forward to 1912-13, when receipts of £53,603 11s. 10d. gave a total of £98,029 0s. 2d. for that year. The expenditure, however, amounted to £45,093 12s. 1d., leaving a balance carried forward to 1913-14 of £52,935 8s. 1d. The receipts during 1913-14 amounted to £61,369 19s. 2d., making a total for the year of £114,305 7s. 3d., but the expenditure amounted to £60,522 9s. 1d., leaving a balance as at 30th June, 1914, of £53,782 18s. 2d. Thus, as the account opened with a balance of £52,935 8s. 1d., it improved only to the extent of £847 10s. 1d. during the twelve months. There was an amount awaiting payment on a matured policy, and as the net amount of life insurance premiums paid since 1st October, 1910, is £9,936 17s. 3d., which is recoverable, with interest, upon the maturity of the policies, the balance as shown in the Government Railways Superannuation Account is £63,674 4s. 6d.

It is evident, therefore, that this fund is in a precarious condition, and that it will speedily need assistance. There is no provision under the law for a variation of the exceedingly small statutory contribution of the  $1\frac{1}{2}$  per centum deducted from railway officers' salaries, and in the absence of legislation, providing for a higher rate of contribution there will need to be appropriated by Parliament, under Section 5 of the Railway Service Superannuation Act, amounts from the Consolidated Revenue Fund to meet claims under the Act.

Meanwhile, contributors to the Civil Service Superannuation Fund, and to the Police Superannuation Fund, pay 4 per centum of their salaries towards their superannuation allowances; but, notwithstanding the higher per centum of deduction, both superannuation payments are being supported by the Consolidated Revenue Fund.

## Part VI.

181

## **INSPECTION OF ACCOUNTS.**

THE provisions of Section 50 of Audit Act, 1902, in relation to the inspection and audit of accounts of Accounting Officers, have been complied with, the results of the same being generally satisfactory.

### INSPECTION AND EXAMINATION.

I have to express my keen appreciation of the value of the services rendered to the State by the highly competent and experienced staff of officers in the various divisions of audit, whose loyal co-operation and marked capacity has made my varied work most agreeable, and the conduct of public business generally entirely satisfactory. The high level in attainments and skill called for in this Department, causes the occasional loss of a member of the staff, who is selected for distinction elsewhere by some other Department, but the laudable ambition of the officers to be thoroughly equipped for all services and in the front rank, makes the staff ever stronger, so that even the loss of a good man by transfer occasionally is at most a very temporary inconvenience.

The number of defaulters for the year-nine-is not great for so large a public service as that of New South Wales. It is, however, highly desirable that no action which would be likely to contribute to increase such a rate, should be taken. I, therefore, am constrained to report that, in my opinion, a mistaken idea of leniency in regard to officers in unsuitable cases, by even one large Department, is likely to augment the ranks of the defaulters. The necessity for uniformity in the treatment of offenders of this kind in the public service is called for in many ways, which do not operate in circles outside the Government service. Moreover, the security of tenure of office, the certain remuneration, the almost certain knowledge of financial position from year to year, the prospective promotion as a result of faithful and efficient services, and the absolute necessities compelling good behaviour, and particularly the many statutory and administrative designs, checks, and counter-checks to keep him honest in handling State moneys, make the public servant, who defrauds his country, less deserving of leniency, in at least, the matter of robbery, than the man who has not had the benefit of such advantages, and has not been circumscribed by such limitations. But such man when he offends, almost invariably arrives at the police court. With the high general character of our public servants, and the efficiency of Government methods, fraud should be at an extremely low rate, but the exercise of undue leniency where there is no very strong reason therefor, is not calculated to keep the rate low.

The initiation of prosecutions for fraud does not lie with the Auditor-General, but with the Departments. If, however, Departments are not uniform in their treatment of this class of offender, then it will be necessary to appoint an authority, who shall determine when prosecution is to follow offence, free from Departmental influence, and who shall release a Minister from the odium of not being thought merciful, when called upon to decide whether the public interest demands prosecution or not, There is statutory provision for the appointment of such authority.

Appendix N shows the detail of the cases of fraud discovered during the past financial year, and indicates where action, by way of prosecution, was taken in each Department affected. In one case of a theft of £1,327, the robberies were cunning frauds by skilful manipulation of papers, books, &c., and the offender, although guilty in a number of instances of defalcation, forgery, and systematic fraud, suffered only dismissal. He first entered the Public Service in 1901, so he was not inexperienced.

My predecessor, who was asked by the Department of Public Works for a report upon the matter, wrote very strongly in regard to it, and advised prosecution under section 66 of the Audit Act, 1902, which provides that an offender may, for each offence, be liable to penal servitude for a term not exceeding fourteen nor less than five years, or to imprisonment for a term not exceeding five years.

I received the following letter from the Directer-General of Public Works in regard to the case :--

DEFALCATIONS of Paymaster, District Works Office, Newcastle.

Sir, Public Works Department, N.S.W., Sydney, 11 June, 1914. Having regard to your B.C. communication of 20th April last, forwarding letter and report from the Auditor-General respecting the defalcations by Mr. Seale, of the Newcastle Office, in the former of which it is strongly recommended that the matter be placed in the hands of the Crown Law Officers for

for proceedings to be taken under Section 66 of the Audit Act, I have the honor, by direction, to inform you that the Minister wishes me to intimate that, in view of the money having been made up, he would prefer not to ruin the prospects of a young man who has fallen into error in this instance, who has no doubt received very great moral punishment, as well as losing his position in the Service, and who will, in all probability, not offend in this direction again.

I have, &c.,

### J. DAVIS,

#### Director-General.

The Auditor-General.

I can only hope that the leniency shown in the case I have drawn special attention to may not cause the State to reap a crop of crime, as in view of the non-prosecution in this case, it will be difficult in the future to justify the exercise of the criminal law in others.

#### INSPECTIONS.

It may not be generally recognised that the accounts of all collectors of revenue and disbursers of public moneys in the ordinary Government Departments throughout the whole of the State are subjected to audit.

To give an idea of the magnitude and diversity of the accounts, in addition to these I instance a few of the principal ones which are subjected to audit by the Inspectors of this Department, viz. :--

> Meat Board. Town Hall, Sydney. Miners' Accident Fund. Government Savings Bank. Public Trustee. Official Assignees. Hospitals. Water and Sewerage Boards. Fire Brigades Board. Schools of Arts. Agricultural Societies. Sydney Harbour Trust. Railway Stations Accounts. Railway Commissioner.

Under the provisions of the Trustees Audit Act, 1912, the Auditor-General may also be requested by any Minister of the Crown to audit the accounts of all Subsidised Institutions, &c., as follow :----

The accounts of persons working shale or coal mines in respect of which royalty is payable to the Crown, so far as is necessary to ascertain the amount and description of shale and coal obtained from the

Crown, so far as is necessary to accreate from any land gold or other minerals, as defined in the Mines Act,
The accounts of persons obtaining from any land gold or other minerals, as defined in the Mines Act,
1906, in respect of which royalty is payable to the Crown, so far as the Auditor-General deems necessary to
ascertain the value of the gold and minerals so obtained.
The accounts of Pastures Protection Boards.
The accounts of trusts established under the Water and Drainage Act, 1902, or any Act amending

the same the same. The accounts of trustees (not being councils of municipalities or shires) of public parks, recreation grounds, racecourses, cricket grounds, cemeteries, or lands set apart, dedicated, or reserved, temporarily or otherwise, for public ourposes, receiving grants from the public funds. The accounts of trustees of mechanics' institutes or schools of art, receiving grants from the public

funds. The accounts of hospitals in receipt of subsidy or assistance from the public funds. The accounts of such other persons or institutions in receipt of subsidy or assistance from the public funds as the Governor by proclamation in the Gazette may declare to be within this Schedule.

The accounts of Hospitals, Schools of Arts, Pastures Protection Boards, Agricultural and Horticultural Societies, and Water and Drainage Trusts have been examined under a general authority from the Ministers in charge. When any amendment of this Act is under consideration, the advisability of granting the Auditor-General authority to exercise its provisions at his own discretion might be considered.

A test was made as in previous years, of a large number of accounts at the principal railway and tramway stations, and apart from ordinary omissions and errors the results were mainly satisfactory.

The accounts of some of the Acting Clerks of Petty Sessions situated in remote parts of the State were, by the usual courtesy of the Justice Department, examined by the visiting Police Magistrates. These accounts are, however, inspected by my officers when opportunities offer.

The Revenue Branch of this Department has completed the review of the arrears of payments on the various land tenures due at 30th June, 1913, which at 1st August, 1914, amounted to £40,498. The arrears to 30th June, 1911, shown in last year's report as £14,030 have been reduced by payment and forfeitures to £6,228, which amount is included in the above total of £40,438.

Appendices S and T give the value of Stores and the value of Plant. Inspections of these have been made in every instance where possible.

### SPECIAL INQUIRY UNDER THE GAS ACT.

Under provisions of Section 20 of the Gas Act, 1912, the Companies named in Schedule I, are entitled to have the standard price of gas increased by one penny per thousand cubic feet for every penny by which the cost of producing one thousand cubic feet has been increased "by reason of any alteration in labour conditions, including wages, by any award made under the Industrial Arbitration Act, 1912, or The any Act amending the same."

PART VII.

\_\_\_\_\_

The Australian Gas-Light Company, Limited, and the North Shore Gas Company, Limited, forwarded to the Minister the certificates of their respective Auditors (*vide Section* 20) that the cost of production had been increased by reason of the operation of awards as above, and requested the Minister to hold enquiry under the section above quoted.

The Minister for Labour and Industry, under provision of Section 23, requested the Auditor General to audit and examine the accounts of the said Companies with a view to holding the enquiry.

The audit was undertaken, and the results communicated to the Minister, whereupon, in terms of the Act, a Supreme Court Judge was appointed to make the Statutory enquiry.

On the reports of audit, submitting the general results, a series of questions was forwarded to the Auditor General bearing upon the details necessary to conduct the enquiry in the public interests, the enquiry in the meantime being adjourned.

The results of these further investigations were supplied to the Minister, and the Companies advised of the date of hearing, whereupon the said Companies notified the Judge, in writing, of their decision to withdraw their claim for an increase in the price of Gas.

By the same letter conveying the request of the Minister for the audit of the above Companies, the Auditor General was also asked to make an audit of the accounts of the City of Newcastle Gas and Coke Company, Limited. By verbal arrangement this was held over for a specified time to enable the Company's auditor to conclude his audit of the books to 31st December last. A further delay occurred before the Company was prepared to hand over its books and accounts for this Statutory audit.

Before the audit had proceeded to any length, it was found by my inspectors that the principal books presented covered only the latter half of the year 1913. On representing this to the Acting Accountant and the Manager, it was stated by them that the ledger and journal prior to 1st July, 1913, had been advisedly destroyed, and the latter official intimated that the Directors objected to the audit.

Owing to the absence of these books it was impossible to make the complete audit required by the Minister, or to determine the cost of production of Gas at 1st January, 1913, which is required by the Act, precedent to any alteration of the standard price of Gas.

This matter was reported upon fully to the Minister who referred it to the Crown Law Officers.

184

TE tosT

## SUMMARY.

Before entering upon the consideration of the following statement of the financial position of this State, as on 30th June, 1914, it would be well to take into consideration the fact that the Public Debt incurred by New South Wales has been expended as shown in Appendix L.

The financial position of the State of New South Wales at 30th June, 1914, was as under :--

an another and the second the second			Reven	ue.							
Debit Balance at 30th June, 1913									£1,167,017	0	5
Gross Receipts year 1913-14						£18,438,	228	1 4			
" Expenditure year 1913–14		•••	•••			18,065,	189	2 5			
Surplus for year 1913-	-14								373,038	18	11
Debit Balance at 30th	J une	, 1914						•••	£793,978	1	6
and the set of the set			Loan	8.						8.	
Loan indebtedness at 30th June, 19	14 +				· · · ·				£116,695,031	7	1
Amount paid for interest on Loans			sted Fu	unds, &	.c., y	ear 1913-	-14		4,086,200	8	10
In addition to this there was a deb	it bala	nce on	Genera	al Loar	Acc	ount			4,577,588	18	5
Loans Expenditure Suspense Account	int								228,842	3	10
I to And get the star spect of the						1			£4,806,431	2	. 3

But there was a credit balance on Railways Loan Account (1913) of £1,006,007 48. 0d.

The expenditure from Revenue and Loans for the year ended 30th June, 1914, was as under :----

Revenue	 			 	 ***	 	 £18,065,189 2	5	
Loans	 ••••			 	 	 	 8,091,151 16	$2 \ddagger$	
		т	otal	 	 	 	 £26,156,340 18	7	

† Of this £92,550,704 13s. 11d. have been expended on Business Undertakings. The balance, except a small amount for Immigration, has been expended on Water Conservation, Public Buildings, Harbours and Rivers Navigation, &c.

‡ Includes £757,772 repayment of Loans.

The General Loan Account has been so largely overdrawn that early adjustment would be welcome, and no doubt if the indications of war in Europe in July had not been so apparent, this would have been obtained then.

For very full information in regard to our Loans, reference might be made to the Treasury document entitled "Particulars of the Public Debt of the State of New South Wales," prepared by the Comptroller of Accounts of New South Wales. The publication of this compilation makes available such a clear exposition of our indebtedness, that a re-setting of details of the debt here could be regarded only as a work of supererogation.

Although at this stage the effect of the war upon even our immediate financial state must necessarily be purely conjectural, we must be prepared to face facts. We know already that there is a considerably lessened trade. The reflex effect is apparent. If the period of stagnation is not too prolonged the enhanced value of our staples and the manifest advantage to us in the general resumption of trade will have large compensating values. Even under the most favourable circumstances the unalterable position is that we must manage for a time at least with a lessened revenue, with the compelling consequence of a decreased expenditure.

If the conditions of the current financial year had been normal, the increasing revenue, unless it received further augmentation, scarcely would have been able to meet the full prospective obligations of the State, unless a tightened rein was held upon the heavy expenditure of the Departments. Now, however, with the prospect of a diminished income, revision of expenditure is needed. To finance the governmental side of the State machine, we rely upon the receipts from the Business Undertakings, particularly upon those from the Railways. As these are susceptible to general trade movements, it follows that the straitened condition of a community would be reflected in the earnings of the State Railways.

The

The facts may not prove as menacing as I have set them down, but, even with the speedy termination of the war, we must have our immediate losses, whatever the improvement of our condition may be thereafter.

The expenditure in Loans must, in view of the present situation, be necessarily in a very restricted area. The prospects of any considerable successful local assistance are not very good, although some may be given, but it will prove equal to maintaining for a very short time indeed, the rate of outlay of the past financial year. World-wide financial stringency has been evident for some considerable time, and various local conditions have been given as reasons therefor, so far as we have been concerned; but the demands of all countries for capital have been the primal factors in creating the stringency, and we must be prepared to face an inevitable increase in the rate of interest we pay, and perhaps conditions to which we are not accustomed.

I have to report a breach of section 41 of the Audit Act, which provides that no account shall be paid unless it is ascertained that the payment is authorised by law, or has been directly sanctioned by the Treasurer, and if chargeable on the Consolidated Revenue or General Loan Account is covered by vote of Parliament, and also by terms of Regulation No. 76 (under the Audit Act), providing that lodgment to Departmental Advance Account may be used only in payment of claims covered by Parliamentary appropriation.

The Department of Public Instruction purchased from Messrs. E. J. Forbes & Son, Limited, carpentry workshops at Drummoyne for the sum of £11,000. This amount was paid out of moneys advanced by the Treasurer, in the ordinary course, to the Department of Public Instruction. The payment, on notification to the Treasury, by the Auditor-General, was admitted to be irregular and illegal. A suggestion was made that the amount be transferred to the Loan Expenditure Suspense Account, but the Treasury very properly objected to that course. As the result of the action I took, I have received a communication from the Under Secretary of the Department in regard to the repayment to the Vote Public Instruction,—

"School Buildings, Teachers' Residences, and other Buildings, School and Residence Sites, Additions,

&c., special vote (to be recouped by payment from Public Works Fund over a period of ten years) £250,000 ",--

that the Minister of Public Instruction has approved of the sum of £11,000 being included in the next estimates. The vote is quoted in full as the diversion of funds provided for School Buildings, &c., to the purchase of a going concern with its goodwill, &c., as a Carpentry and Furniture Factory is so extraordinary an instance of at least obliquity of official view on the part of responsible officers, that it deserves attention. Apart from its illegality, if such a principle were allowed generally, there would be no protection for a Treasurer who advances moneys, confident that the Department concerned, as prescribed by law, will expend them on services only for which votes have been obtained, and that he will not be involved in unknown directions, and to an unknown extent.

I have to report that my predecessor disallowed certain erroneous charges, made in 1912–13, to the amount of £62,014 2s. 5d. to the Loan Vote, "Completion of Western Suburbs Sewerage Scheme 54 Vic. No. 33," on account of the work "Long Bay Ocean Outfall Sewer." Discharge was withheld from the Treasurer, and the matter was set out in the 1912-13 Report. It appears from the papers, in regard to the matter, that a sum of money to meet the irregular payment was placed on the Draft Loan Estimates of the Department of Public Works for 1913-14, as approved by the Minister, but was struck out on revision of the Estimates. A further disallowance has become necessary of additional and illegal charges n 1913-14 of £10,872 9s. 7d.

In June last, the Director-General of Public Works asked the Treasury that the authority of the Treasurer might be given to allow of the transfer of the debits  $\pounds 62,014$  2s. 5d. and  $\pounds 10,872$  9s. 7d. standing over for a time. The Treasurer acquiesced on 18th June, 1914, on the distinct understanding that the necessary adjusting Vote would be provided on the next Estimates. I have yet to learn that it is proposed to do this, the latest papers sent me showing that the Accountant of the Public Works Department, notwithstanding the illegality of the proceeding and the very definite understanding with the Treasury, recommended and obtained approval to the matter being further deferred, on the ground that the amount submitted on Loan Estimates 1914–15, determined by Cabinet, was not sufficient to admit of the transfer of  $\pounds 72,886$  12s. being provided for. I have communicated with the Director-General of Public Works, as it would appear that the submission was made in his temporary absence, and that the apparent breach of faith with the late Auditor-General and the Treasurer was not made in evidence in the submission to the Minister. As the matter is referred to in the 1912–13 Report and is not yet adjusted, it is necessary that it should appear in this Report.

### APPENDICES.

A list of the Appendices will be found in the Index.

In regard to the requirement by law that the opinion of the Attorney-General upon matters under the Audit Act, should be laid before Parliament, I have to explain that there was one case during the financial year in which such opinion was asked, but following the practice of past years, copies of the Crown Solicitor's opinions on various points raised during the year have been collected in Appendix V.

The provisions of section 61 of the Audit Act, 1902, require the presentation to Parliament, with this report, a copy of every authorisation by the Governor under section 34 of the Act (*Application of balances of appropriation*). I have to say that copies of the authorities have been furnished by me and have been laid upon the Table. I submit a list in Appendix D.

F. A. COGHLAN,

Deputy Auditor-General.

Department of Audit, 21st September, 1914.

e.1.1.1

## APPENDIX A.

## ADVANCES TO TREASURER.

## STATEMENT OF AMOUNTS TO BE RECOVERED, 1913-14.

Account.	Amount.	Total.	Recoverable from—	Account.	Amount.	Total.	Recoverable from—
CONSOLIDATE				CONSOLIDATE	D REVENUI	E ACCOUNT	
	£ s. d.	£ s. d.			£ s. d.	£ s. d.	
Melbourne Harbour Trust-Con- struction of Dredge		786 17 11	Victorian	Brought forward	******	9,152 3 11	
			Government.	Immigration Joint Department		367 8 1	New SouthWales and Victorian
Commerce Act		168 17 9	Commonwealth Government.	Public Service Board, Salaries	166 13 4		Governments.
Union of South Africa	2,332 2 4		ci o i o i minenti i	Parliamentary Representatives allowances	700		
Straits Settlements Government	487 0 9			Passage Money, &cS. Dale	16 0 0		
Mauritius Government	1,240 15 1			,, ,, ,, E. Mills	0 10 0		
Hongkong Government	87 2 8			Motor Car Account, L.V.D. a'Pice	313 10 10		
Federated Malay States	487 13 7			Panama Pacific Exhibition	1,318 15 10		
Ceylon Government	80 0 4			Junee Water Supply	1,186 18 8		
Dublin Metropolitan Folice	24 0 0					3,009 8 8	Varicus sources.
		4,738 14 9	Imperial Government		£	12,529 0 8	
Stamp Exchange Account	6 12 11						
Paymaster, Treasury	1,200 0 0						
Rental of house for Lady Parkes	18 15 0						
				OTHE	R ACCOUN	TS.	
Salaries :			C. Nardan S. A.	Closer Settlement Account.	£ s. d.	£ s. d.	
Government Printer	302 8 4			Expenses in connection with			
Lands Department	33 15 0			Sundry Estates		1,053 11 5	Closer Settle- ment Account
Stock and Brands Department	35 8 4						
State Children's Relief Depart- ment	91 13 4		a yest	Public Works Account.			
Police Department	284 0 0			Newcastle Hospital Isolation Ward	511 16 0		
Public Health Department	166 13 4						
Shipping Master	117 10 0			Treasury Building-			
Attorney General	268 11 0			Additional accommodation for			
Public Works Department	398 19 7			Premier Staff	159 13 2		
Labour and Industry Depart-				Construction of Roads, Water Conservation, &c	2,921 13 9		
ment	108 6 8			Purchase of Deniston House,			
Immigration Department	425 0 0	1		Ryde, for Convalescent Home.	500 0 <b>0</b>		
and the same		3,457 13 6	Various			4,093 2 11	Publ Work Account.
A CONTRACTOR OF			Departments.				
Carried forward		9,152 3 11		ENIT DIV	Total £	17,675 15 0	
		,,,,,,,,,,,,,,,,,,,,,,,,,,,,,,,,,,,,,,,					

5793-2 A

#### AUDITOR-GENERAL'S

#### APPENDIX B.

Surcharges RAISED under the 47th Section of the "Audit Act, 1902."

	REV	ENUE, &c., B	ECOVERED, 1913-14.						
Chief Secretary :	£ s. d.	£ s. d.	Minister for Public Works :	£	8.	đ.	£	э.	. 18
Head Office	500	Contention in	District Works Officers	1,359	8	10	1,359	8	1
Government Asylums	0 1 11								
Police	1 0 0		Public Instruction :						
Hospitals generally	47 3 0	53 4 11	Schools of Arts	8	8	6	8	8	
Treasurer and Secretary for Finance and Trade:			Secretary for Mines :						
Customs Department, for Navi- gation Department	212 7 0	Constants,	Head Office-Royalty	0	2	7			
Pastoral Occupation	13 6 5		Mining Registrars	12	-4	9			
Conditional Purchases	286 2 0	1975			1		12	7	
Sydney Shipping Master	7 19 0	519 14 5	Department of Agriculture :						
			Fruit Inspectors	2	18	4			
Chief Commissioner for Rallways and Tramways.		66 10 0	Stock Inspectors	1	16	2			
			Experiment Farms	0	10	0			
Department of Attorney-General and of Justice :			Pastures Protection Boards	36	4	1			
Clerks of Petty Sessions	88 12 5		Agricultural Societies	32	5	10			
Equity	1 17 6	ARE TRANS	Foresters	8	9	7	00	.4	
Births, Deaths, and Marriages	0 2 0	90 11 11	Premier :				0.0	.9	1
Secretary for Lands:			Hotel Kosciusko	8	9	1	8	9	1
Head Office	0 3 0								
Local Land Boards	5 18 6		Sydney Harbour Trust	Q	5	0	0	5	(
Land Agents	1 8 6	7 10 0	COLUMN TO COLUMN				1		
	+(	7 10 0	Total				£8,208	14	0

#### Surcharges, Industrial Undertakings Branch, 1913-14.

RE	ENUE.			EXPE	N DITU	RI	4				
Undertaking.	Surcharge Raised.	Recovered.	Waived.	Undertaking.	Raised	-	Reo	overed.	Outstand-	Walve	od.
	£ s. d.	£ s. d.	£ s. d.		£ 8.	d,	£	8, d	£ s, d.	£ s.	d.
Water Conservation and Irrigation Commission	8 16 0	, 8 16 0		State Metal Quarries	4 8			10 2		2 17	
		1,145 3 4	0 10 2	" Brick and Lime Works Building Construction						3 10 0 1	
State Timber Yards and Buildings' Workshops		27 15 3		State Timber Yards and Buildings' Workshops	5 9	4	5	9 4			
Maroubra Quarry	13 1 9			Rozello Joinery Works	63 15	0	61	9 (		2 6	1
Building Construction State Clothing Factory	and some		6 13 9 1 8 1	Water Conservation and Irrigation Commission	33 10	11	22	16 (	5 9 9 8	1 5	40
State Brick and Lime Works	131 16 8	8 131 16 8									
State Motal Quarries	27 19 1	27 19 11									
a xightina *	1,415 0 (	1,406 8 5	8 12 0	£	135 17	2	116	7 1	3 9 9 3	10 0	

## Appendices.

#### REPORT, 1913-14.

#### APPENDIX B-continued.

#### Surcharges RAISED under the 47th Section of the "Audit Act, 1902"-continued.

Check of the Parliaments       119 7       1 2 0       017         Index Secretary       310 7       310 7       1 6 10         Directo, Tamingation and Tourist Bureau       1 6 10       1 6 10	Accounting Officer.	Amount of Surcharge.	Recovered and Recredited to Vote, Revenue, or other Accounts.	Explained, Writt off, or Outstanding.
Security and Legislative         £ £ d         £ £ d         £ £ d         0 17           wise :-         -         1 19 7         1 6 10         1	Excess Dichursements Decovered 1012	-14		
Check of the Parliaments       119 7       1 2 0       017         Index Secretary       310 7       310 7       1 6 10         Directo, Tamingation and Tourist Bureau       1 6 10       1 6 10	Executive and Legislative :		£ s. d.	£ s. d
Table Secretary         3 10 7         3 10 7         3 10 7           Jenkelo, Tamigation and Tourie Bareau         3 10 7         1 6 10         3 10 7           Jenkelo, Tamigation and Tourie Bareau         2 18 8         7 11 0         4 15 2           Janetal Secretary	Clerk of the Parliaments	1 19 7	1 2 0	0 17
Initial Secretary :-         Data Secretary :-         Solid	Premier :			
Chairman, Aborigines Protection Board	Colonial Secretary :			and the second
Inspector-General of the Transe         12 13 5         0         11 17 5         {0,0         0         0         0         0         0         1<				2 +18 2 (
Materia-Lanary				1 0 13 3
Director-General of Public Health       17 16 4       12 9 0       { 2 8 3 3         Government Statistion       0 1 3       0 1 3       0 1 3         Government Statistion       1 0 11       0 1 3       0 1 3         Trade Secretary       1 0 011       0 0 1 5       8         First Commissions of Margalon       2 9 0				Same and the second
Government Statistician       0       1       3       0       1       3       0       1       3       0       1       3       0       1       3       0       1       3       0       1       3       0       1       3       0       1       3       0       1       3       0       1       3       5       5       5       5       5       5       5       5       5       5       5       5       7       1       0       15       3       5       5       5       7       3       5       5       7       5       7       3       13       0       11       0       15       0       1       11       6       1       11       6       1       11       6       1       1       6       1       <		17 16 4	12 9 0	6 2 4 1
Tode Secretary       1       0       11       0       15       8       0       5         Government Printer       4       2       4       2       4       2       4       2       4       2       4       2       4       2       4       2       5       5       5       5       5       5       5       5       5       5       5       5       5       5       5       5       5       7       6       1       0       15       8       15       6       0       7       6       0       1       15       5       7       1       14       2       7       7       3       0       1       3       0       1       3       0       1       3       0       1       3       0       1       3       0       1       3       0       1       3       0       1       3       0       1       3       0       1       3       1       1       5       1       0       1       3       1       3       1       3       1       3       1       3       1       3       1       3       1       3 <td>Government Statistician</td> <td>0 1 3</td> <td>0 1 3</td> <td></td>	Government Statistician	0 1 3	0 1 3	
Free Commissioner of Taxation       2 9 0       42 9         Government Printer       4 2 0       3 16 6         Superintendent of Nergistion       110 0       0 11 0         Manager, Berndery, Storportian Department       8 15 9       6 17 4         Superintendent of the Attorney-General and of Justice :       23 7 0       14 14 2         Cadre Secretary, Storphy Department       8 15 9       6 17 4         Superintend Store Super Department       0 1 3       0 1 3         Gattant of the Attorney-General and of Justice :       8 7 5 3 0 8       0 6         Cadre Secretary       0 1 1 4       0 1 4       0 1 4         Gattant of the Attorney-General and of Justice :       8 7 5 3 0 8       0 6         Cadre Secretary       0 1 1 4       0 1 4       0 1 4         Cadre Secretary       0 5 11       0 10 3       0 1 3         Cadre Secretary       23 0 8       16 9 11 6       0 1 4         Cadre Secretary       23 0 8       16 2 91 1       0 1 3         National Park Trast       13 6 1 1 10 10 13       0 1 3       0 1 3         Matter for Public Works :       13 6 1 2 11       13 6 1 4       40 17         Matter for Public Works :       13 8 1 2 1 1 8 6       13 8 0 2 18 0       2 18 0 2 18 0 <td>reasurer and Secretary for Finance and Trade :</td> <td></td> <td></td> <td></td>	reasurer and Secretary for Finance and Trade :			
Superinternal Air of Comparison       3 3 3 3 10 6       3 10 7       3 10 7       3 10 7       1 10 0       3 10 6       7 7         Manager, Resembed Propertian Department       3 10 1 0       0 1 3 0       1 1 10 4       2 1 10 7       1 11 10 4       1 10 4       2 1 10 7       1 11 10 4       1 10 4       2 1 10 7       1 11 10 4       1 10 4       2 1 10 7       1 11 10 4       1 10 4       2 1 10 7       1 11 10 4       1 10 4       2 1 10 7       1 11 10 4       1 10 4       2 1 10 7       1 11 10 4       1 10 4       2 1 10 7       1 11 10 4       1 10 7       1 11 10 4       1 10 7       1 11 10 4       1	Under Secretary First Commissioner of Taxation	1 0 11		
Sectedary, Sychery Harbour Trust       0 11 0       0 11 0       0 11 0         Manager, Resembled Properties       119 4       0 7 0       112         Secretary, Stores Supply Department       119 4       0 1 3       0 1 3       0 1 3         Jeld Commissioner for Railways and Tranways       23 7 0       14 14 2       119         gertines of the Attorney-General and of Justice :       7 5       3 0 8 8       0 6         Taker in Equity       0 1 4 00 1 4       0 1 4       0 1 4       0         Steriff       0 5 16       0 4 6       0 1 4       0       0         Comptroller General of Prisons       0 5 5 11       0 5 11       0 5 11       0 5 11       0 5 11         Restriff       0 5 6       0 4 6       0 1 4       0 1 4 4       0 1 4 4       0 1 4 4         Steriff       0 1 5 11       0 10 3       4 5 5       4 5 5       4 5 5         Table Secretary       22 0 6 8       16 2 111       4 1 5       4 1 5       4 1 5         Table Secretary       1 1 3 6       1 1 3 6       1 1 3 6       1 1 3 6       0 1 4 4         Restrint Computioner Jones       2 1 6 0       1 2 2 0 1 8       0 1 4 4       6 0 7       0 7 0       0 1 1 4       6 0 7 0       0 1 1	Government Printer	4 2 4		4 2 4
Control of the Attorney General and of Justice :       0       13       0       13       0       13         alloway Service Superannuation Board       0       1       3       7       0       14       14       2       7 </td <td>Superintendent of Navigation</td> <td>4 4 0</td> <td>8 16 6 0 11 0</td> <td>0 7 6</td>	Superintendent of Navigation	4 4 0	8 16 6 0 11 0	0 7 6
Control of the Attorney General and of Justice :       0       13       0       13       0       13         alloway Service Superannuation Board       0       1       3       7       0       14       14       2       7 </td <td>Manager, Resumed Properties Department</td> <td>1 19 4</td> <td>070</td> <td>1 12 4</td>	Manager, Resumed Properties Department	1 19 4	070	1 12 4
alway Service Superannuation Board       0       1       3       0       1       1       3       0       1       3       0       1       3       0       1       3       0       1       3       0       1       3       0       1       3       0       1       3       0       1       3       0       1       3       0       1       3       0       1       1       1       1       1       1       1       1       1       1       1       1	contenery, course supply Department and and an an an and an			
allway Service Superannuation Board       0       1       3       0       1       3       0       1       3         opartment of the Attorney-General and of Justice :       Inder Steretary       0       1       4       0       1       4       0       1       3       0       1       3       0       6       0       0       1       3       0       6       0       0       1       4       0       1       4       0       1       4       0       1       4       0       1       4       0       1       0       1       4       0       1       0       1       4       0       1       0       1       4       1       0       1       4       1       1       0       1       1       4       1       1       0       1       1       1       1       1       1       4       1       1       4       1       1       4       1	hiel Commissioner for Raliways and Tramways	23 7 0	14 14 2	7 9 4
Toder Secretary       8       7       5       3       0       8       0       1       4       0       1       4       0       1       4       0       1       4       0       1       4       0       1       4       0       1       4       0       1       4       0       1       4       0       1       4       0       1       1       0       1       4       0       1       1       0       1       1       0       1       1       0       1       1       0       1       1       0       1       1       0       1       1       0       1       1       0       1       1       0       1       1       1       1       0       1	tailway Service Superannuation Board	0 1 3	0 1 3	
Sherif         0         5         0         1         0         1         0         1         0         1         0         1         0         1         0         1         0         1         0         1         0         1         0         1         0         1         0         1         0         1         0         1         0         1         0         1         1         5         1         0         1         0         1         4         15         1         0         10         3         0         1         4         15         4         1         4         15         4         1         3         0         1	Department of the Attorney-General and of Justice :			
Sheriff       0       5       0       0       5       11       0       10       11       10       11       10       11       10       11       10       11       10       11       10       11       10       11       10       11       10       11       10       11       10       11       10 <td>Under Secretary Master in Equity</td> <td></td> <td></td> <td>0 6 9</td>	Under Secretary Master in Equity			0 6 9
Implementation of the second secon	Sheriff	0 5 6	046	0 1 0
creiary for Lands :       23 0 8       16 2 111         Toder Scoretary       23 0 8       16 2 111         National Park Trats       23 0 8       16 2 111         Scoretary, Western Land Board       113 6       113 6         Initer for Public Works :       485 13 4       434 1 7         Director-General       0 7 8       113 6         Offereni-Charge, State Metal Quary       0 7 8       12 3 11         Western Lindw Water Supply and Severage Board       7 10 9       7 10 9         Hanter District Water Supply and Severage Board       7 10 9       7 10 9         Holder Scoretary, Kater State Metal Chary       21 6 9       12 3 11         Superintendent, Farm Rome to Boy, Goforid       2 18 0       2 18 0         Government       20 0 19 6       6 19 0         Bounding-Out Officer, State Children's Relief Department       60 14 4       60 19 6         Trustees, National Art Gallery       0 1 11       0 1 11       1 11         After Jointaria Registrar       0 8 9       c 8 9       1 12 5 1         Trustees, National Art Gallery       0 8 9       c 8 9       1 13 1 1 1 1 1 1 1 1 1 1 1 1 1 1 1 1 1	Comptroller-General of Prisons	0 5 11	0 5 11	0 14 10
Toder Scentary       23 0 8       16 2 11       C 41 13         Scentary, Western Land Board       1 3 6       1 13 6       1 13 6         Initianal Park Trast       1 3 6       1 13 6       1 13 6         Initianal Park Trast       1 3 6       1 13 6       1 13 6         Initianal Park Trast       0 7 6       1 13 6       1 13 6         Initianal Park Meter Supply and Severage Board       0 7 7 8       1 1 1 0       1 1 1 0         Mile Instruction :-       2 1 6 9       1 2 3 11       6 1 0       1 0 7         Indice Instruction :-       2 1 6 9       1 2 3 11       6 1 1 0       1 0 7         Subder Scentary, Earn Mone tor Bory, Gorid       2 1 8 0       2 1 8 0       2 1 8 0       2 1 8 0         Subder Scentary, Earn Mone tor Bory, Gorid       0 1 1 0       0 1 1 0       0 1 1 0       0 1 1 0         Subder Scentary, Earn Mone tor Bory, Gorid       0 0 1 1 0       0 1 1 0       0 1 1 0       0 1 1 0         Bounding-Out Officer, State Children's Relief Department       60 0 1 1 4       0 1 1 1       0 1 1 1       0 1 1 1         Industry Terminet and Industry :-       0 8 9       0 8 9       0 8 9       0 8 9         Director of Labour.       0 8 9       0 8 9       0 8 9       0 1 1 1       0			0 10 0	( 4 15 7
National Park Trust       1       6       9       1       6       9         Secretary, Western Land Beard       1       1       6       9       1       13       6       11	Under Secretary	23 0 8	16 2 11	41 13 4
inister for Public Works :-       485 13 4       434 1 7         Off-error-General	National Park Trust	1 6 9	1 6 9	***********
Director-General       445 13 4       434 1 7       0       0         Metropolitan Water Supply and Severage Board       0       7 8       0       7         Mater Diritatic Water Supply and Severage Board       0       7 10 9       0       7       0       0       0       12       3       1       1       0       12       3       1       1       0       11       0       11       11       1       1       1       1       1       1       1       1       1       1       1       1       1       1       1       1       1			1 10 0	
Odf-er-in-Charge, Bate Metal Quary	Director-General	485 13 4	434 1 7	
Hanter District Water Supply and Sewerage Board       7 10 9		0 7 6		071
able Instruction :     21     6     9     10     70     9     6     10     70     9     10     9     6     10     70     9     9     9     9     9     9     9     9     9     9     9     9     9     10     9     9     6     10     0     9     6     10     0     9     6     10     0     9     6     10     0     9     6     10     0     9     10     0     9     10     0     9     6     10     0     9     6     10     0     9     10     0     11     0     111     111     111     111     111     111     111     111     111     10     111     10     111     111	Hauter District Water Supply and Sewerage Board	7 10 9	7 10 9	0 7 8
Inder Secretary       21       6       12       31       1       90       9       6       0.19       9       6       0.19       9       6       0.19       9       6       0.19       9       6       0.19       9       6       0.19       9       6       0.19       9       6       0.19       9       6       0.19       9       6       0.19       9       6       0.19       9       6       0.19       0       9       6       0.19       0       9       6       0.19       0       14       10       7       13       1       0       11       0       111       0				( 8 15 4
Bourding-Out Officer, State Children's Relief Department       60 14 4       50 19 6              {             17 13 15             17             17	Under Monadaan			1 10 7 1
Bourding-Out Officer, State Children's Relief Department       60 14 4       50 19 6              {             17 13 15             17             17	Superintendent, Industrial School for Girls, Parramatta			0 19 6
Bourding-Out Officer, State Children's Relief Department       60 14 4       50 19 6              {             17 13 15             17             17	Government Astronomer		5 0 0	
abur and Industry :	Boarding-Out Officer, State Children's Relief Department			1 +13 15
Industrial Registrar.       31 8 1       31 1 0       0 2 10         Director of Labour.       0 4 7       0 2 10       0 1         restary for Mines :       0 8 9       0 8 9       0 8 9         under Secretary       0 8 9       0 8 9       1 1 11       14 15 1         under Secretary       0 7 10       1 1 11       14 15 1       1 4 20 19         Totals	Trostees, National Art Gallery	0 1 11	0 1 11	mannin
Under Secretary         0         8         0         8         9         C         8         9           under Secretary	abour and Industry :	10000		12 0 0
Under Secretary         0         8         0         8         9         C         8         9           under Secretary	Director of Labour			
Under Secretary         0         8         0         8         9         C         8         9           under Secretary	Affeiture for Mineral			
spartment of Agriculture :-         47 11 11         14 15 1         2 17 17           Ender Secretary         Totals		0 8 9	0 8 9	
Under Secretary         47 11 11         14 15 1         1         1 2 20 19           Totals         £         820 12 11         652 7 3         168 5           stemme, Ac., Recovered         SUMMARY.         £         8         3         6         5           tense Jiaburzements Recovered         Total				6 2 17 0
Totals         £         820         12         11         652         7         3         168         5           stemme_Ac., Recovered         SUMMARY.         £	Under Secretary	47 11 11	14 15 1	1 +20 19
remme, &c., Recovered 2,0,05 2	Totals£	820 12 11	652 7 3	168 5 1
remme, &c., Recovered 2,0,05 2				
Total     56114       Total     56114       Total     56114       Total     56114       Transfers.     5415       Total     1,500	SUMMARY.			£ s. d
Total	deess Disbursements Recovered			3,615 2 1
eris of Potty Sessions 54 15 gistar General 1,500 0				
eris of Potty Sessions 54 15 gistar General 1,500 0	Ry Transfers			
gistar General	letts of Patter Cassions			54 15
	"given and A market			1,500 0 0
dustrial School for Girls, Parramatta	aunstrial School for Girls, Parramatta			2 19

• Items written off by Executive Council authority. | Items unler consideration which may be recovered.

189

#### AUDITOR-GENERAL'S

## APPENDIX C.

Authorities granted by the Governor-in-Council, under Sections 49 and 51 of Audit Act, 1902, for relief of Accounting Officers from Surcharge, and for the Allowance of Expenditure without Written Vouchers, or Vouchers defective, 1913-14.

Accour	nting Officers.	Amount.	Year of Service.	No. of Executive Minute.	Service.	Reason why Relief Granted.
				RECEIP	rs.	
Minister for Agricul	ture—	£ s. d.				
Under Secretary		1 6 0	1907-8 to 1911-12	13/57	Grafton Experiment Farm-Produce Sold	Irrecoverable.
27 77		$\begin{array}{cccc} 695 & 0 & 10 \\ 3 & 12 & 0 \end{array}$	Various. 1912–1913	$     \begin{array}{r}       14 7 \\       14 12     \end{array} $	Seed Wheat Distribution	21 31
		10 3 2	1913-1914	14/36	Hawkesbury Agriculture College - Students' Fees,	**
	sts	$\begin{array}{cccccccccccccccccccccccccccccccccccc$	1913-1914 1912-1913	13/66 14/12	Royalty on Timber	Difference between calculation Wrongly charged,
17 13 11		$\begin{array}{cccc}12&10&0\\5&0&0\end{array}$	1913–1914 1913–1914	$\frac{14/22}{14/25}$	23         33	Withdrawal of seizure, &c. Reduction in charge.
			ng long			in- management water and
Linder Secretary		26 7 6		14/19	Due as License Fee-Reversion of an Area	Irrecoverable
Water Conservat	ion and Irrigation Commis-	15 8 7	1911-1912	14/19	Rent and Water Rates on Lots-Hay	
\$1011		10 0 1	1011 1015	14/10	Irrigation Area.	"
linister for Public				-		
Director-General	******	23 15 0	1911-1912	13/54	Rent Owing-Morven Tank Public Watering Place.	"
to Deciles			DI	SBURSEM	ENTS.	
Carlos and a construction of the		( 89 1 3				Acquittances dispensed with
Carlos and a construction of the		$\left\{\begin{array}{ccc} 89 & 1 & 3 \\ 22 & 9 & 6 \end{array}\right.$	DI: 1911-1912 1912-1913	<b>SBURSEM</b> 13/60	ENTS. Immigration and Tourist Bureau—Dis- bursements by Director—Visit to London	Acquittances dispensed with
Secretary		$\left\{\begin{array}{ccc} 89 & 1 & 3 \\ 22 & 9 & 6 \end{array}\right.$	1911-1912		Immigration and Tourist Bureau—Dis-	Acquittances dispensed with
Secretary		$\begin{cases} 89 & 1 & 3 \\ 22 & 9 & 6 \\ 5 & 19 & 3 \end{cases}$	1911-1912		Immigration and Tourist Bureau—Dis- bursements by Director—Visit to London Wages—C. Wilkins, Galong-Burrowa Rail-	
Secretary	Works—		1911–1912 1912-1913	13/60	<ul> <li>Immigration and Tourist Bureau—Disbursements by Director—Visit to London</li> <li>Wages—C. Wilkins, Galong-Burrowa Railway.</li> <li>Wages—Taylor Bros., Timber, Dunedoo-</li> </ul>	
Secretary finister for Public V Director-General	Works—	5 19 3 79 4 0 3 3 10	1911-1912 1912-1913 1912-1913 1912-1913 1912-1913	13/60 13]57 13/64 14/6	<ul> <li>Immigration and Tourist Bureau—Disbursements by Director—Visit to London</li> <li>Wages—C. Wilkins, Galong-Burrowa Railway.</li> <li>Wages—Taylor Bros., Timber, Dunedoo-Coonabarabran Railway.</li> <li>Accident pay—G. Buist, Building Branch</li> </ul>	Acquittance unobtainable. "
Secretary Enister for Public V Director-General	Works—	5 19 3 79 4 0 3 3 10	1911-1912 1912-1913 1912-1913 1912-1913 1912-1913	13/60 13/57 13/64	<ul> <li>Immigration and Tourist Bureau—Disbursements by Director—Visit to London</li> <li>Wages—C. Wilkins, Galong-Burrowa Railway.</li> <li>Wages—Taylor Bros., Timber, Dunedoo-Coonabarabran Railway.</li> <li>Accident pay—G. Buist, Building Branch H. Young, "</li></ul>	Acquittance unobtainable.
Secretary finister for Public V Director-General " " " "	Works—	5 19 3 $79 4 0$ $3 3 10$ $8 11 0$ $4 9 6$ $0 15 0$	1911-1912 1912-1913 1912-1913 1912-1913 1912-1913 1912-1913 1912-1913 1912-1913	13/60 13/57 13/64 14/6 14/7 14/16 13/33	<ul> <li>Immigration and Tourist Bureau—Disbursements by Director—Visit to London</li> <li>Wages—C. Wilkins, Galong-Burrowa Railway.</li> <li>Wages—Taylor Bros., Timber, Dunedoo-Coonabarabran Railway.</li> <li>Accident pay—G. Buist, Building Branch</li> <li>"H. Young,"</li> <li>"Papers supplied—E. Hennings, Grafton to Glenreagh Railway, section 9.</li> <li>Wages certain men employed at Yanco</li> </ul>	Acquittance unobtainable. " " " "
Secretary Enister for Public V Director-General " " " " " "	Works—	5 19 3  79 4 0  3 3 10  8 11 0  4 9 6	1911-1912 1912-1913 1912-1913 1912-1913 1912-1913 1912-1913 1912-1913 1912-1913	13/60 13/57 13/64 14/6 14/7 14/16	<ul> <li>Immigration and Tourist Bureau—Disbursements by Director—Visit to London</li> <li>Wages—C. Wilkins, Galong-Burrowa Railway.</li> <li>Wages—Taylor Bros., Timber, Dunedoo-Coonabarabran Railway.</li> <li>Accident pay—G. Buist, Building Branch, H. Young, ",</li> <li>Papers supplied—E. Hennings, Grafton to Glenreagh Railway, section 9.</li> </ul>	Acquittance unobtainable. " " " "
Secretary finister for Public V Director-General " " " " " "	Works—	5 19 3 $79 4 0$ $3 3 10$ $8 11 0$ $4 9 6$ $0 15 0$ $17 11$ $83 7 2$ $62 11 7$	1911-1912 1912-1913 1912-1913 1912-1913 1912-1913 1912-1913 1912-1913 1912-1913 1911-1912 1913-1914	13/60 13/57 13/64 14/6 14/7 14/16 13/33 13/62 13/65 13/54	<ul> <li>Immigration and Tourist Bureau—Disbursements by Director—Visit to London</li> <li>Wages—C. Wilkins, Galong-Burrowa Railway.</li> <li>Wages—Taylor Bros., Timber, Dunedoo-Coonabarabran Railway.</li> <li>Accident pay—G. Buist, Building Branch, H. Young, "</li> <li>Papers supplied—E. Hennings, Grafton to Glenreagh Railway, section 9.</li> <li>Wages certain men employed at Yanco, "," by Department.</li> <li>Wages certain men employed at Railway, Dunedoo to Coonabarabran.</li> </ul>	Acquittance unobtainable. "" "" "" "" "" "" "" ""
Secretary finister for Public V Director-General " " " " " "	Works—	5 19 3 79 4 0 3 3 10 8 11 0 4 9 6 0 15 0 17 11 83 7 2 62 11 7 16 13 8	1911-1912 1912-1913 1912-1913 1912-1913 1912-1913 1912-1913 1912-1913 1911-1912 1913-1914 1912-1913 1913-1914 1912-1913	13/60 13/57 13/64 14/6 14/7 14/16 13/33 13/62 13/68 13/54 13/47	<ul> <li>Immigration and Tourist Bureau—Disbursements by Director—Visit to London</li> <li>Wages—C. Wilkins, Galong-Burrowa Railway.</li> <li>Wages—Taylor Bros., Timber, Dunedoo-Coonabarabran Railway.</li> <li>Accident pay—G. Buist, Building Branch, H. Young, "</li> <li>Papers supplied—E. Hennings, Grafton to Glenreagh Railway, section 9.</li> <li>Wages certain men employed at Yanco, "", "", by Department.</li> <li>Wages certain men employed at Railway, Dunedoo to Coonabarabran.</li> <li>Various persons</li></ul>	Acquittance unobtainable. "" "" "" "" "" "" "" ""
Secretary Einister for Public V Director-General "" "" "" "" "" "" ""	Works—	5 19 3 $79 4 0$ $3 3 10$ $8 11 0$ $4 9 6$ $0 15 0$ $17 11$ $83 7 2$ $62 11 7$ $16 13 8$ $4 4 10$	1911-1912 1912-1913 1912-1913 1912-1913 1912-1913 1912-1913 1912-1913 1911-1912 1913-1914 1912-1913 1913-1914 1912-1913 1911-1912	13/60 13/64 14/6 14/7 14/16 13/33 13/62 13/68 13/54 13/47 13/68	<ul> <li>Immigration and Tourist Bureau—Disbursements by Director—Visit to London</li> <li>Wages—C. Wilkins, Galong-Burrowa Railway.</li> <li>Wages—Taylor Bros., Timber, Dunedoo-Coonabarabran Railway.</li> <li>Accident pay—G. Buist, Building Branch "H. Young,""</li> <li>Papers supplied—E. Hennings, Grafton to Glenreagh Railway, section 9.</li> <li>Wages certain men employed at Yanco"</li> <li>"""" " by Department.</li> <li>Wages certain men employed at Railway, Dunedoo to Coonabarabran.</li> <li>Various persons</li></ul>	Acquittance unobtainable. "' "' "' "' "' "' "' "' "'
Secretary	Works—	5 19 3 $79 4 0$ $3 3 10$ $8 11 0$ $4 9 6$ $0 15 0$ $17 11$ $83 7 2$ $62 11 7$ $16 13 8$ $4 4 10$ $5 4 10$	1911-1912 1912-1913 1912-1913 1912-1913 1912-1913 1912-1913 1912-1913 1912-1913 1911-1912 1913-1914 1912-1913 1911-1912 1912-1913	13/60 13/64 14/6 14/7 14/16 13/33 13/62 13/62 13/68 13/54 13/47 13/68 13/43	<ul> <li>Immigration and Tourist Bureau—Disbursements by Director—Visit to London</li> <li>Wages—C. Wilkins, Galong-Burrowa Railway.</li> <li>Wages—Taylor Bros., Timber, Dunedoo-Coonabarabran Railway.</li> <li>Accident pay—G. Buist, Building Branch, H. Young, "</li> <li>Papers supplied—E. Hennings, Grafton to Glenreagh Railway, section 9.</li> <li>Wages certain men employed at Yanco, "," by Department.</li> <li>Wages certain men employed at Railway, Dunedoo to Coonabarabran.</li> <li>Various persons</li></ul>	Acquittance unobtainable. " " " " " " " " " " " " " " " "
Secretary	Works—	5 19 3 $79 4 0$ $3 310$ $8 11 0$ $4 9 6$ $0 15 0$ $17 11$ $83 7 2$ $62 11 7$ $16 13 8$ $4 4 10$ $5 4 10$ $13 15 7$	1911-1912 1912-1913 1912-1913 1912-1913 1912-1913 1912-1913 1912-1913 1911-1912 1913-1914 1912-1913 1911-1912 1911-1912 1912-1913 1912-1913	13/60 13/57 13/64 14/6 14/7 14/16 13/33 13/62 13/68 13/54 13/47 13/68 13/43 13/43	<ul> <li>Immigration and Tourist Bureau—Disbursements by Director—Visit to London</li> <li>Wages—C. Wilkins, Galong-Burrowa Railway.</li> <li>Wages—Taylor Bros., Timber, Dunedoo-Coonabarabran Railway.</li> <li>Accident pay—G. Buist, Building Branch, H. Young, "</li> <li>Papers supplied—E. Hennings, Grafton to Glenreagh Railway, section 9.</li> <li>Wages certain men employed at Yanco, "", "", "by Department.</li> <li>Wages certain men employed at Railway, Dunedoo to Coonabarabran.</li> <li>Various persons</li></ul>	Acquittance unobtainable. " " " " " " " " " " " " " " " " " " "
Secretary	Works—	5 19 3 $79 4 0$ $3 3 10$ $8 11 0$ $4 9 6$ $0 15 0$ $17 11$ $83 7 2$ $62 11 7$ $16 13 8$ $4 4 10$ $5 4 10$ $13 15 7$	1911-1912 1912-1913 1912-1913 1912-1913 1912-1913 1912-1913 1912-1913 1912-1913 1911-1912 1913-1914 1912-1913 1911-1912 1912-1913	13/60 13/64 14/6 14/7 14/16 13/33 13/62 13/62 13/68 13/54 13/47 13/68 13/43	<ul> <li>Immigration and Tourist Bureau—Disbursements by Director—Visit to London</li> <li>Wages—C. Wilkins, Galong-Burrowa Railway.</li> <li>Wages—Taylor Bros., Timber, Dunedoo-Coonabarabran Railway.</li> <li>Accident pay—G. Buist, Building Branch, H. Young, "</li> <li>Papers supplied—E. Hennings, Grafton to Glenreagh Railway, section 9.</li> <li>Wages certain men employed at Yanco</li> <li>",","," by Department.</li> <li>Wages certain men employed at Railway, Dunedoo to Coonabarabran.</li> <li>Various persons</li></ul>	Acquittance unobtainable. " " " " " " " " " " " " " " " " " " "
Secretary	Works—	5 19 3 $79 4 0$ $3 310$ $8 11 0$ $4 9 6$ $0 15 0$ $17 11$ $83 7 2$ $62 11 7$ $16 13 8$ $4 4 10$ $5 4 10$ $13 15 7$	1911-1912 1912-1913 1912-1913 1912-1913 1912-1913 1912-1913 1912-1913 1911-1912 1913-1914 1912-1913 1911-1912 1911-1912 1912-1913 1912-1913	13/60 13/57 13/64 14/6 14/7 14/16 13/33 13/62 13/68 13/54 13/47 13/68 13/43 13/43	<ul> <li>Immigration and Tourist Bureau—Disbursements by Director—Visit to London</li> <li>Wages—C. Wilkins, Galong-Burrowa Railway.</li> <li>Wages—Taylor Bros., Timber, Dunedoo-Coonabarabran Railway.</li> <li>Accident pay—G. Buist, Building Branch, H. Young, "</li> <li>Papers supplied—E. Hennings, Grafton to Glenreagh Railway, section 9.</li> <li>Wages certain men employed at Yanco, "" by Department.</li> <li>Wages certain men employed at Railway, Dunedoo to Coonabarabran.</li> <li>Various persons</li></ul>	Acquittance unobtainable. "' "' "' "' "' "' "' "' "' "' "' "' "'
Secretary	Works—	5 19 3 $79 4 0$ $3 310$ $8 11 0$ $4 9 6$ $0 15 0$ $17 11$ $83 7 2$ $62 11 7$ $16 13 8$ $4 4 10$ $5 4 10$ $13 15 7$ $20 13 1$	1911-1912 1912-1913 1912-1913 1912-1913 1912-1913 1912-1913 1912-1913 1911-1912 1913-1914 1912-1913 1911-1912 1912-1913 1911-1912 1912-1913 1912-1913	13/60 13/57 13/64 14/6 14/7 14/16 13/33 13/62 13/68 13/54 13/47 13/68 13/43 13/38 13/38	<ul> <li>Immigration and Tourist Bureau—Disbursements by Director—Visit to London</li> <li>Wages—C. Wilkins, Galong-Burrowa Railway.</li> <li>Wages—Taylor Bros., Timber, Dunedoo-Coonabarabran Railway.</li> <li>Accident pay—G. Buist, Building Branch, H. Young, "</li> <li>Papers supplied—E. Hennings, Grafton to Glenreagh Railway, section 9.</li> <li>Wages certain men employed at Yanco, "", "" by Department.</li> <li>Wages certain men employed at Railway, Dunedoo to Coonabarabran.</li> <li>Various persons</li></ul>	Acquittance unobtainable. "' "' "' "' "' "' "' "' "' "' "' "' "'
Secretary	Works—	5 19 3 $79 4 0$ $3 3 10$ $8 11 0$ $4 9 6$ $0 15 0$ $17 11$ $83 7 2$ $62 11 7$ $16 13 8$ $4 4 10$ $5 4 10$ $13 15 7$ $20 13 1$ $9 13 6$	1911-1912 1912-1913 1912-1913 1912-1913 1912-1913 1912-1913 1912-1913 1911-1912 1913-1914 1912-1913 1911-1912 1912-1913 1911-1912 1912-1913 1912-1913	13/60 13/64 14/6 14/7 14/16 13/33 13/68 13/54 13/43 13/43 13/38 14/16 14/31	<ul> <li>Immigration and Tourist Bureau—Disbursements by Director—Visit to London</li> <li>Wages—C, Wilkins, Galong-Burrowa Railway.</li> <li>Wages—Taylor Bros., Timber, Dunedoo-Coonabarabran Railway.</li> <li>Accident pay—G. Buist, Building Branch       </li></ul>	Acquittance unobtainable. " " " " " " " " " " " " Receipts dispensed with. " " Acquittances unobtainable.
Minister for Public V Director-General "" "" "" "" "" "" "" "" "" "" "" "" ""	Works—	5 19 3 $79 4 0$ $3 310$ $8 11 0$ $4 9 6$ $0 15 0$ $17 11$ $83 7 2$ $62 11 7$ $16 13 8$ $4 4 10$ $5 4 10$ $13 15 7$ $20 13 1$ $9 13 6$ $7 7 0$	1911-1912 1912-1913 1912-1913 1912-1913 1912-1913 1912-1913 1912-1913 1911-1912 1913-1914 1912-1913 1911-1912 1913-1914 1912-1913 1912-1913 1912-1913 1912-1913	13/60 13/57 13/64 14/6 14/7 14/16 13/33 13/62 13/68 13/54 13/47 13/68 13/43 13/38 13/38	<ul> <li>Immigration and Tourist Bureau—Disbursements by Director—Visit to London</li> <li>Wages—C. Wilkins, Galong-Burrowa Railway.</li> <li>Wages—Taylor Bros., Timber, Dunedoo-Coonabarabran Railway.</li> <li>Accident pay—G. Buist, Building Branch, H. Young, "</li> <li>Papers supplied—E. Hennings, Grafton to Glenreagh Railway, section 9.</li> <li>Wages certain men employed at Yanco, "" by Department.</li> <li>Wages certain men employed at Railway, Dunedoo to Coonabarabran.</li> <li>Various persons</li></ul>	Acquittance unobtainable. ,, ,, ,, ,, ,, ,, Receipts dispensed with. ,, Acquittances unobtainable. Receipt unobtainable.

.

Murrumbidgee Irrigation Area-Missing Receipt unobtainable. receipt-C. Martin.

State Children Relief Department-Maintenance of children.

Cottage Homes, Parramatta-provisions ... Written off.

97

Minister for Agriculture--

Chief Secretary

Minister for Public Instruction-

Commissioner, Water Conservation and Irrigation

Under Secretary .....

Under Secretary .....

7 2 4

0 2 6

3 3 2

1912-13

1912-13

1912-13

13/39

13/50

13/60

## APPENDIX D.

## Transfers of Appropriation: during 1913-14, AUTHORISED BY MINUTES OF THE GOVERNOR AND EXECUTIVE COUNCIL, under Section No. 34 of the Audit Act, 1902.

Item	A CONTRACTOR OF THE OWNER OWNER OF THE OWNER OWNE	Original		1	By Transfer from—	of itye
No.	Vote Increased.	Amount of Vote,	Increased by—	Item	1	No. of Executive Council Authority.
				No.	Vote.	Ex
18	Premier—	£	£		and the second se	
14	Immigration Dept.—Contingencies	5,176	975	15	Promoting Immigration, &c	20
	Colonial Secretary—					
44 88	Auditor General—Contingencies Burial, Destitute Children, &c	$21,009 \\ 400$	200	46	Police Contingencies	33
00	Burlai, Destitute Children, ac	400	100	96	Payments to Railways for Transmission of Destitute Persons	24
89	Maintenance, &c., for Destitute Persons		500	43	Colonial Secretary	29
95	Incidentals and Unforeseen	5,000	500	109	Royal Commission Mental Hospital	29 29
		Contraction of		$\begin{array}{c} 76 \\ 43 \end{array}$	Subsidies to Ecclesiastical Hospitals Colonial Secretary	29
		11 1 1 1 1 1		87	Support of Women and Children, &c	29
		a Million and	Server 1	74 91	Sydney Industrial Blind Institution	29 29
95	Incidentals	5,000	300	43	Grants to Benevolent Societies Colonial Secretary	29
100	Extended Leave Prior to Retirement	1,417	30	111	Municipal, &c., Representatives on Fire	
	Treasurer and Secretary - Finance and				Brigades Board, Railway Fare	32
117	<b>Trade</b> — Land and Income Tax—Contingencies	21 450	050	140	Alimetro at Cal.	0.0
121	Explosives—Contingencies	21,456 10,015	$\begin{array}{c} 250 \\ 460 \end{array}$	$\frac{146}{140}$	Adjustment of Salaries Darling Harbour Resumptions Interest	32 32
122	Shipping Master—Contingencies	3,351	20	140		32
$128 \\ 130$	Stores Supply -Contingencies	184,665	150	172	Public Trustee-Contingencies	24
130	Exchange on Remittances Interest on Uninvested Funds	25,000 200,600	$2,000 \\ 600$	146     131	Adjustment of Salaries Commission on Payments in England	32 32
139	,, on Advances by London Banks	1,000	3,150	146	Adjustment of Salaries	32
147	Grants to Retiring Officers	15,000	2,400	146	99 99	32
	Department of Attorney-General and of			149     151	Postage Stamps for Members of Parliament Sydney Branch Royal Mint	32 32
168	Justice— Judges—Contingencies	12,158	800	186	To pay Officers on Extended Leave	29
100	oudges—contingencies	12,100	800	187	Provide new positions	29 29
150		0.500	in the second second	188	Money value of Extended Leave, &c	29
172 172	Public Trustee—Contingencies	$2,700 \\ 2,700$	$     400 \\     165 $	$\frac{166}{193}$	Attorney-General & Justice-Contingencies	$\frac{24}{32}$
176	Coroners-Contingencies	4,230	400	166	Repairs and Additions Attorney-General & Justice—Contingencies	32 29
177	Petty Sessions-Contingencies	104,608	1,000	180	Public Service Board	29
				$\frac{167}{179}$	Court Reporters—Contingencies Registrar-General	29 29
184	Refunds of License Fees	690	100	191	Registrar-General ,, Purchase of Residences, Police Magistrates	29 24
185	Law Books	1,100	150	183	Expenses of Inquiries	29
$   185 \\   189 $	Legal Expenses	$1,100 \\ 7,500$	$\begin{array}{c}130\\400\end{array}$	$\frac{166}{166}$	Attorney-General & Justice-Contingencies	32 32
	Bur the point of the second se		100	193	Repairs and Additions	32 32
189		7,500	1,000	188	Money value of Extended Leave, &c	29
		Leve Street		$\frac{190}{193}$	Refund of half Fines, &c Repairs and Additions	29
an an				166	Attorney-General & Justice—Contingencies	29 29
194	Electric Light Maintenance	· 300	50	186	To pay Officers on Extended Leave	29
201	Secretary for Lands-					200
$201 \\ 215$	Lands Department—Contingencies	340,337	500	211	Postage, &c., Stamps	31
-10	Services of Police	596	9	211	37 39	31
294	Secretary for Mines— Promoting Prospecting	10,000	1,000	289	Mines Department-Contingencies	9
	Department of Agriculture	10,000	1,000	200	innes Department-Contingencies	9
299	Agriculture-Contingencies	96,684	2,500	301	Stock Brands-Contingencies	29
302	Botanic Gardens-Contingencies	12,912	150	304	Garden Palace Grounds-Contingencies	32
		1				

## APPENDIX E.

## Payments during 1913-14 Withheld from Certificates of Discharge to the Colonial Treasurer.

Head of Account,	Why withheld.	Amour	nt.	
Expenditure Suspense Account	Expended without Warrant or Ap-	£ *£334.987		d
Special Denosits Account	propriation.			-
Sydney Harbour Trust Store Advance Account	Warrant.	475 10,845		6
Metropolitan Water Supply and Sewerage Store Advance Account Wentworth Irrigation Area Account		920		03
		<b>†£</b> 12,271	18	6
Completion of Western Suburbs Sewerage, 54 Vic., No. 33	Vote not applicable	£10,953	17	4
Public Works Account. Sydney Harbour Trust-Replacement of Wharfs, &c.	Expended without Warrant or Appropriation.	*£1,240	10	4

\* Covered by Parliamentary Appropriation during the year. † Covered by Receipts and Warrants during the year.

## AUDITOR-GENERAL'S

## APPENDIX F.

## Advances made to 30th June, Overdue at date of publication of Report.

Year of	Department authorising Advance.	g	Trustees of-			Trustees.	Amou	int.
Advance.	Advance.	1	TOT	RUSTE	25			
			FROM CONSOLIDAT	ED REV	ENUE ACCOUNT.		£	s. d.
1907-8	Lands	Parks Re	ecreation Grounds, and	Ceme-	Trustees genera	11y	28	11 0
1901-6	Lightub	teries.					i inte	
1908-9			11		**			3 6
1909-10	,,				23		1,376 1,041	
1910-11	33	•• 33	, יי	1.4.7	27	· · · · · · · · · · · · · · · · · · ·		7 4
1911-12					53			10 10
1912-13	· · · · · · · · · · · · · · · · · · ·				3,2 31		000	0 0
1913-14		•• •	33					
				To	tal outstanding	t	4,828	2 5
		1	TO PUBLIC OF	FICERS	AND OTHERS.			
Year of	Department authorisi	ing Advance.			es or Accounting C	officers.	Amo	unt.
Advance.			FROM CONSOLIDA	TED BE	VENUE ACCOUNT		£	s. d
1019 14	1 Chief Secondary	Second and	Returning Officers				2,783	
1913-14	Chief Secretary .		Queen's Jubilee Fund				20	0 0
•>> >>			Maintainance and Tra	nsmissio	n of Destitute P	ersons	301	
33	Police		Constable Hamilton,	Extraditi	on of Zippora Co	ohen	. 71 150	
"	Premier	The reason of the second s	Hon. H. E. Farrar, M	E.L.C., II	dustrial Legislat	ion in New Zealand	50	
>>	Immigration		V P O'Gorman Sala	rv				13 4
>>	Labour and Indus Public Instruction		State Children Relief.	A. W.	Green		. 14	
**	Public Works		Steel, T. R.				. 1,607	14 1
>>		2010 1 1 1 1 1 1 1 1 1 1 1 1 1 1 1 1 1 1						
		and the second					5 063	1 11
					Total outstandin	g	5,063	1 11
		1	And		Total outstandir	ıg	e <u>5,063</u>	1 11
		1	FROM PUBLI	te Worl		ig	5,063	1 11
Year of	Department authorisi	ing Avance.	FROM PUBLI	to Word		ıg	£ 5,063	
Advance.	Department authorisi		Wallsend District Ho	spital'	as Account.		£ 116	s. (
Advance. 1909-10	Chief Secretary		Wallsend District Ho Nyngan Hospital Cor	ospital] nmittee	as Account.		£ 116 300	s. ( 3 0 t ) 0 (
Advance.	Chief Secretary		Wallsend District Ho Nyngan Hospital Cor Newcastle Hospital	ospital] nmittee	CS ACCOUNT.		£ 116 300 100	s. ( ; 0 ; ) 0 ( ) 0 (
Advance. 1909-10	Chief Secretary		Wallsend District Ho Nyngan Hospital Cor Newcastle Hospital Bundarra Cottage H	ospital] nmittee ospital	S ACCOUNT.		£ 116 300 100 500	s. 3 0 1 3 0 1 3 0 1 3 0 1 3 0 1
Advance. 1909–10 "	Chief Secretary """"""""""""""""""""""""""""""""""""	,,,,,,,,,,,,,,,,,,,,,,,,,,,,,,,,,,,,,,	Wallsend District Ho Nyngan Hospital Cor Newcastle Hospital Bundarra Cottage H Cootamundra District	ospital] nmittee ospital t Hospita	ACCOUNT.		£ 116 300 100  500	s. 3 0 1 3 0 1 1 0 1
Advance. 1909-10 " 1910-11 "	Chief Secretary		Wallsend District Ho Nyngan Hospital Cor Newcastle Hospital Bundarra Cottage H Cootamundra District	ospital] nmittee ospital t Hospita 	ACCOUNT.		£ 116 300 100 500 500 500 500 500	s. 3 0 0 0 0 0 0 0 0 0 0 0 0 0 0 0
Advance. 1909–10 " 1910–11 " 1911–12	Chief Secretary "" "" "" ""		Wallsend District Ho Nyngan Hospital Cor Newcastle Hospital Bundarra Cottage H Cootamundra District	ospital] nmittee ospital t Hospita , S.	as Account.		£ 116 300 500  300  200  200	s. 3 0 1 0 0 0 1 0 0 0 1 0 0 0 0 0 0 0 0 0 0 0 0 0 0 0 0 0 0 0
Advance. 1909-10 " 1910-11 "	Chief Secretary """"""""""""""""""""""""""""""""""""		Wallsend District Ho Nyngan Hospital Cor Newcastle Hospital Bundarra Cottage H Cootamundra District Casino Hospital Cootamundra Hospit	ospital] nmittee ospital t Hospit , S. al	as Account.		£ 116 300 100  300  300  200  350	s. 3 0 1 0 0 0 0 0 0 0 0 0 0 0 0 0 0 0
Advance. 1909–10 " 1910–11 " 1911–12 "	Chief Secretary """"""""""""""""""""""""""""""""""""		Wallsend District Ho Nyngan Hospital Cor Newcastle Hospital Bundarra Cottage H Cootamundra District Casino Hospital Cootamundra Hospit	ospital] nmittee ospital t Hospit t Hospit al	ACCOUNT.		£ 116 300 	s. 5 0 1 0 0 0 0 0 0 0 0 0 0 0 0 0 0
Advance. 1909–10 " 1910–11 " 1911–12	Chief Secretary " " " " " " " " " " " " " " " " " " "		Wallsend District Ho Nyngan Hospital Cor Newcastle Hospital Bundarra Cottage H Cootamundra District Casino Hospital Cootamundra Hospit Molong Hospital Hastings District Ho	ospital] nmittee ospital t Hospit , S. al spital	ACCOUNT.		£ 116 300 100 500 150 200 200 57 250 2	s. 3 0 1 0 0 0 0 0 0 0 0 0 0 0 0 0 0 0
Advance. 1909-10 " 1910-11 " 1911-12 " 1912-13	Chief Secretary		Wallsend District Ho Nyngan Hospital Cor Newcastle Hospital Bundarra Cottage H Cootamundra District Casino Hospital Cootamundra Hospit Molong Hospital Hastings District Ho	ospital] nmittee ospital t Hospit , S. al spital	ACCOUNT.		£ 116 300 100 500 150 200 200 57 250 2	s.     0       3     0       0     0       0     0       0     0       0     0       0     0       0     0       0     0       0     0       0     0       0     0       0     0       7     15       0     0
Advance. 1909-10 " 1910-11 " 1911-12 " 1912-13 1913-14	Chief Secretary " " " " " " " " " " " " " " " " " " "		Wallsend District Ho Nyngan Hospital Cor Newcastle Hospital Bundarra Cottage H Cootamundra District Casino Hospital Cootamundra Hospit Molong Hospital Hastings District Ho	ospital] nmittee ospital t Hospita , S. al spital	ACCOUNT.		£ 116 300 300 300 300 300 3500 3500 3500 3500 3500 3500 3500 3500 	B.       C         3       0       E         0       0       C         0       0       C         0       0       C         0       0       C         0       0       C         0       0       C         0       0       C         0       0       C         0       0       C         0       0       C         0       0       C         0       0       C
Advance. 1909-10 " 1910-11 " 1911-12 " 1912-13 1913-14	Chief Secretary " " " " " " " " " " " " " " " " " " "		Wallsend District Ho Nyngan Hospital Cor Newcastle Hospital Bundarra Cottage H Cootamundra District Casino Hospital Cootamundra Hospit Molong Hospital Hastings District Ho	ospital] nmittee ospital t Hospita , S. al spital	ACCOUNT.		£ 116 300 300 300 300 300 3500 3500 3500 3500 3500 3500 3500 3500 	s.       6         3       0       5         0       0       0         0       0       0         0       0       0         0       0       0         0       0       0         0       0       0         0       0       0         0       0       0         0       0       0         0       0       0
Advance. 1909-10 " 1910-11 " 1911-12 " 1912-13 1913-14	Chief Secretary " " " " " " " " " " " " " " " " " " "		Wallsend District Ho Nyngan Hospital Cor Newcastle Hospital Bundarra Cottage H Cootamundra District Casino Hospital Cootamundra Hospit Molong Hospital Hastings District Ho Broken Hill	ospital] nmittee ospital t Hospita , S. al.  spital ,	ACCOUNT.		£ 116 300 300 300 300 300 3500 3500 3500 3500 3500 3500 3500 3500 	B.       C         3       0       E         0       0       C         0       0       C         0       0       C         0       0       C         0       0       C         0       0       C         0       0       C         0       0       C         0       0       C         0       0       C         0       0       C         0       0       C
Advance. 1909-10 " 1910-11 " 1911-12 " " 1912-13 1913-14 "	Chief Secretary " " " " " " " " " " " " " " " " " " "		Wallsend District Ho Nyngan Hospital Cor Newcastle Hospital Bundarra Cottage H Cootamundra District Casino Hospital Cootamundra Hospit Molong Hospital Hastings District Ho Broken Hill	ospital] nmittee ospital t Hospit t Hospit al al spital " "	Total outstandir	ng	£ 116 300 100 100 100 200 200 255	B.       C         3       0       E         0       0       C         0       0       C         0       0       C         0       0       C         0       0       C         0       0       C         0       0       C         0       0       C         0       0       C         0       0       C         0       0       C         0       0       C
Advance. 1909-10 " 1910-11 " 1911-12 " 1912-13 1913-14 "	Chief Secretary	sing Advance.	Wallsend District Ho Nyngan Hospital Cor Newcastle Hospital Bundarra Cottage H Cootamundra District Casino Hospital Cootamundra Hospit Molong Hospital Hastings District Ho Broken Hill FROM GENE	ospital nmittee ospital t Hospita , S. al spital ,, spital ,, spital ,,	Total outstandin	ng	£ 116 300 100 100 300 300 200 250 3,000 £ 5,52: Amo	s. 6 0
Advance. 1909-10 " 1910-11 " 1911-12 " " 1912-13 1913-14 "	Chief Secretary	sing Advance.	Wallsend District Ho Nyngan Hospital Cor Newcastle Hospital Bundarra Cottage H Cootamundra District Casino Hospital Cootamundra Hospit Molong Hospital Hastings District Ho Broken Hill	ospital nmittee ospital t Hospita , S. al spital ,, spital ,, spital ,,	Total outstandin	ng	£ 116 300 100 100 300 300 200 250 3,000 £ 5,52: Amo	s.       6         3       0       6         0       0       0         0       0       0         0       0       0         0       0       0         0       0       0         0       0       0         0       0       0         0       0       0         0       0       0         3       15       15
Advance. 1909-10 " 1910-11 " 1911-12 " 1912-13 1913-14 " Year of Advance.	Chief Secretary	sing Advance.	Wallsend District Ho Nyngan Hospital Cor Newcastle Hospital Bundarra Cottage H Cootamundra District Casino Hospital Cootamundra Hospit Molong Hospital Hastings District Ho Broken Hill FROM GENE	ospital nmittee ospital t Hospita , S. al spital ,, spital ,, spital ,,	Total outstandin	ng	£ 116 300 100 500 300 200 350 255 256 3,000 £ 5,523 Amo 1,58	s.       6         0       0       6         0       0       0       0         0       0       0       0         0       0       0       0         0       0       0       0         0       0       0       0         0       8       1

## APPENDIX G.

## RAILWAYS LOAN ACCOUNTS-ABRIDGED ACCOUNT CURRENT.

From date of commencement of the Account in 1910 to 30th June, 1914.

Particulars of Receipts.	Amount.	Particulars of Expenditure.	Amount.
<b>Receipts</b> —         Proceeds of sale of         Funded Stock (in         Sydney)       under         Loan       (Railways)         Act, No. 4 of 1910.         1917       Stock         1919       Stock         1923       Stock         Your       266,093         1942-62       Stock         Total       £	£ s. d. 1,997,459 17 2 2,791,913 16 0 4,789,373 13 2	Net Expenditure —         Duplications —         Main Suburban Line         Southern Line         Western Line         Northern Line         South Coast Line         Rolling Stock         Balance carried forward to 1914-15         Total	£ s. d. 33,189 19 7 939,471 19 3 594,708 3 22 778,112 12 5 1,003,159 11 8 3,348,642 6 1 434,724 3 1 1,006,007 4 0 4,789,373 13 2

193

## APPENDIX H.

Reconciliation of the totals of Capital, Working Expenses, and Earnings, 1913–14, of the Railways and Tramways, as quoted in the Report of the Chief Commissioner, with the Audited Statements of he Treasurer :—

Capital Account—Railways and Tramways.		
Railways, Railway Commissioners' Report, page 14 Tramways ,, ,, ,, ,, 21	£61,264,869 7,628,653	£68,893,522
Less		
Outstanding Claims-Sundry Creditors, 30th June, 1914	61,410	
Amounts paid from Consolidated Revenue and other Accounts-Non-Interest		
Bearing	769,247	
Net Amount overcharged on various Lines of Construction	20,548	
		851,205
As per Auditor-General's Report (page 167)		£68,042,317

Working Expenses—Railways and Tramways.		
Vorking Expenses, Railway Commissioners' Report, page 1	£7,078,853	1.5 %
Add-	100	
Amount expended from Treasurer's Advance Account	182	- 0-0 00-
Less-		7,079,035
Outstanding Claims, Sundry Creditors, 30th June, 1914	11,844	
Wages, not charged at Treasury until 1914-15	10,835	22,679
		£7,056,356
Add—		a secondario -
Outstanding Claims, Sundry Creditors, 30th June, 1913, included in Public Accounts, 1913-14	41,135	
Credits on account of Sales treated by Treasury as Revenue Receipts- Credited at Treasury, 1913-14	20,215	
Amount on account of services performed for private persons-Sundry Debtors	3,645	1
Repayments, not credited at Treasury until July, 1914	1,605	
,, taken by Treasury to credit of Consolidated Revenue Account,		
Unclassified Receipts	613	67,213
As per Auditor-General's Report (page 167)		£7,123,569

W

## Earnings-Railways and Tramways.

Earnings-Railway Commissioners Report, page 1	,	£9,676,405
I css-		
Outstandings-Sundry Debtors, 30th June, 1914	£233,158	
Earnings taken to credit by Treasury in 1912-13, by Commissioners in		
1913-14	28	
Refunds-		
Amount paid by Treasury £61,579		
,, passed by Commissioners		
	532	
and the second	100 - 100 - 100 - 100 - 100 - 100 - 100 - 100 - 100 - 100 - 100 - 100 - 100 - 100 - 100 - 100 - 100 - 100 - 100	233,718
		£9,442,687
Add-		n and a second
Outstandings-Sundry Debtors, 30th June, 1913, included in Revenue Receipts		
1913-14, by Commissioners in 1912-13	209,736	
Credits on account of sales taken by Treasury as Revenue Receipts, by Com-		
missioners to Credit of Working Expenses	20,215	
Repayments taken by Treasury to credit of Revenue, by Commissioners to		
Working Expenses in 1912-13-Sundry Debtors	12,238	010 100
		242,189
As per Auditor-General's Report (page 167)		£9,684,876

## APPENDIX I.

## APPENDIX I.

## RECEIPTS AND EXPENDITURE OF CLOSER SETTLEMENT ESTATES.

-	Receipts.		3	Expen	diture.		· Links	Rem	arks.
-		1			Deal	Charlie	Total	Overdue In at 30th J	nstalments
	Estate.	Amount.	Estate.	Area Purchased.	Purchase Money.	Contingent Expenses.	Expenditure at 30th June, 1914.	No.of Pur- chasers.	
	Boorabil	£ 1,548	Boorabil	a. r. p. 8,716 3 0	£ s. d. 17,433 10 0	£ s. d. 861 12 11	£ s. d. 18,295 2 11	••••	£ 
	Bibbenluke	6,019	Bibbenluke	16,090 1 3	60 338 10 2	2,080 12 10	62,419 3 0	6	710
	Boree Creek	11,515	Boree Creek	17,000 0 0	61,385 1 0	692 6 9	62,077 7 9	16	3,345
	Brookong	6,701	Brookong	11,996 0 0	42,170 0 0	6,967 7 3	49,137 7 3	12	1,517
	Cole Park and Malton	1,970	Cole Park and Malton	3,131 0 17	14,089 19 7	279 4 6	14,369 4 1	3	59
	Coreen and Back Paddock	24,400	Coreen and Back Paddock	37,779 0 30	140,000 0 0	1,504 12 9	141,504 12 9	22	3,344
	Crowther	5,875	Crowther	10,563 1 24	52,200 10 <b>3</b>	3,354 12 5	55,555 2 8	13	1,808
	Everton	2,886	Everton.	6,475 2 0	19,426 10 0	1,436 0 11	20,862 10 11	6	662
	Gobbagombalin	73,100	Gobbagombalin	61,865 3 0	207,560 0 0	2,995 12 10	210,559 12 10	89	10,997
	Gunningbland	4,801	Gunningbland	12,404 0 0	37,212 0 0	374 18 9	37,586 18 9	7	1,873
	Hardwicke	4,262	Hardwicke	6,141 0 34	26,100 3 0	465 14 6	26,565 17 6	3	189
	Larras Lake	7,421	Larras Lake	11,537 3 0	53,830 0 0	6,472 17 9	60,302 17 9	5	528
	Maharatta	8,534	Maharatta	20,066 2 21	72,189 17 5	1,638 11 10	73,828 9 3	5	438
	Marrar	28,728	Marrar	26,607 2 0	68,777 0 0	789 2 3	69,566 2 3	15	1,302
	Mungery	16,767	Mungery	55,158 2 15	115,878 0 11	4,979 12 5	120,857 13 4	10	1,803
-	Myall Creek	55,594	Myall Creek		138,866 0 2	5,708 7 3	144,574 7 5	30	2,895
	Nangus	3,053	Nangus		29,818 13 0	150 14 7	29,969 7 7	9	1,304
	North Logan	7,865	North Logan			4,808 19 11	59,270 8 2	8	1,054
	Peel River		Peel River		405,416 6 6	36,329 8 2	441,745 14 8	3 38	3,398
	Piallaway and Walhallow		Piallaway and Walhallow .			1,763 15 9	63,744 4	19	1,598
	Pine Ridge		Pine Ridge			957 4 4	29,747 13	) . 3	273
	Richlands		Richlands				35,543 10	7 17	1,024
			Sunny Ridge				7 49,453 1	3 10	1,371
	Sunny Ridge		Tibbereenah					8 43	1,692
	Tibbereenah	30,065	Tuppal						4,827
	Tuppal	1.1.1.1	Walla Walla					1 26	2,847
	Walla Walla		Wandary						358
	Wandary		Warrah						3,419
	Warrah		Improvement Leases, &c., re-		5	and and a start of the			
	Improvement Leases, &c., re- sumed under Closer Set- tlement Act, 74 of 1912)	829	Improvement Leases, &c., re- sumed under Closer Set- tlement Act, 74 of 1912	227,409 0	0 69,980 17	5 2,251 1	4 72,231 18	9	
		£ 493,795		911,915 2 2	3 2,612,471 17	3 110,839 12	3 £2,723,311 9	6 487	54,635
	A CALLARD	-			+		- Bernard Bern	1	

Department of Lands, Sydney, 31st July, 1914.

# APPENDIX J.

195

## APPENDIX J.

Public Works Account—Net Expenditure.

From date of commencement of Fund to 30th June, 1914.

Head of Service.	Construction.	Renewals.	Total.
TATE UNDERTAKINGS-	£ s. d.	£ s. d.	£sc
Business—			
Railways and Tramways-		ALAN - AND BUR AND	concess offers
Railways (opened and unopened for traffic)	264,773 6 2		a to the place.
Tramways (opened and unopened for	05 005 19 0		
traffic)	25,895 13 6	••••••	and the second second
	290,668 19 8		and the second
Water Supply and Sewerage-			Contraction of the
Metropolitan Water Supply	121,788 0 5	133,258 5 2	States and
Metropolitan Sewerage	18,824 17 1	34,708 19 1	all and the second second
Hunter District Water Supply and Sewerage	15,000 0 0	785 1 10	Land Dall & Log
Sewerage	10,000 0 0		
	155,612 17 6	168,752 6 1	and the second second
Sydney Harbour Trust		147,382 2 0	
Sydney Harbour Irust		141,002 2 0	annorth "
Total Business	446,281 17 2	316,134 8 1	Range Co.
			averagely . The
Industrial—			
State Clothing Factory	6,943 13 6		and the second second
Uhr's Point Timber Yard and Depôt	35,419 15 3	•••••	Pro de la constante
State Motor Garage—Glebe	2,000 0 0		
Total Industrial	44,363 8 9		
Total Industrial	11,000 0 0	••••••	and shall be a real
Other—		Arransis and	a contraction of the
Water Conservation, &c		Contraction of the second	and the second second
Barren Jack Dam and Northern Murrum-		- series of the stores of	anneall.
bidgee Irrigation	179,316 3 7		Charling A. S. S. S.
Water and Drainage Trusts, &c	103,973 3 5	9,779 8 5	TAD MARKED
	283,289 7 0	9,779 8 5	
	283,289 7 0	9,779 8 5	
New Public Abattoirs, Homebush Bay	218 12 6		
Country Towns Water Supplies	77,134 13 6	90 7 0	
Country Towns Sewerage	42,655 17 7	43t	
Housing Board-			
Construction of Roads, &c., "Dacey"	0.000 10.0		
Garden Suburb	6,692 19 9		
Observatory Hill Resumed Area	98,800 13 8	••••••	
Total Other	508,792 4 0	9,869 15 5	
Total State Undertakings	999,437 9 11	326,004 3 6	1,325,441 13
ISCELLANEOUS-			a manufaction of the
Public Buildings and Sites -		Contraction of the	
Justice-	000 000 70	2	
Police Buildings, Court-houses, &c	203,300 19 2 271 11 10	7,011 16 6	
Gaols New Police Barracks, Redfern	2,374 11 10 14 355 10 4	1,013 6 10	
No. 4: 19 1 - 1 - 1: " (G-1	14,355 10 4	2,440 12 11	
Female Penitentiary	128,833 1 11	2,110 12 II	
Girls Industrial School	3,869 3 7	306 9 8	
	352,733 6 10	10,772 5 11	
Lands	0.055.75.7	The second s	
Pilliga Scrub	8,377 17 7	•••••	
Purchase of Wire Netting, Pastures Protection Boards	4,002 4 1	State of the second	
	13,657 14 3	••••••	
Forestry	10,007 14 0		
	26,037 15 11		
Carried forward $\pounds$	378,771 2 9	10,772 5 11	
Carried forward £	999,437 9 11	326,004 3 6	1,325,441 13

## AUDITOR-GENERAL'S

## APPENDIX J—continued. Public Works Account—Net Expenditure—continued.

rubic works Account-	- MAY FILMMANNA	- DBH	
Head of Service.	Construction.	Renewals.	Total.
	£ s. d.	£ s. d.	£ s. d.
Brought forward	999,437 9 11	326,004 3 6	1,325,441 13 5
MISCELLANEOUS—continued.		a contractor	- and and the second
Brought forward	378,771 2 9	10,772 5 11	and the second
Public Buildings and Sites—continued.		- at-Mahan a	The shares and
Educational and Scientific-	1 0 000 TG	Service A subscription	and the state of the
National Library University of Sydney	27,899 8 1 139,102 7 6		and the second second
Agricultural Colleges	129,146 19 9		
Public School Buildings, &c	534,775 16 4	201,311 12 3	And Develope
Mining Museum Technical and Educational Institutions	$\begin{array}{rrrrrrrrrrrrrrrrrrrrrrrrrrrrrrrrrrrr$	1,622 6 3	Aler int
Australian Museum	25,268 4 9	1,022 0 0	Surger and the state
National Art Gallery	10,825 16 3		the state of the s
Bureau of Microbiology	2,685 7 9		
New Zoological Gardens-Toronga Park Public Instruction Store-room	4,000  0  0  0  479  1  7	•••••	T
Teachers' Training College	5,011 12 7		The St. St. Barrie .
Accommodation for State Children at	and the state of t	******	
Gosford	4,999 15 5		
Conservatorium of Music	8,383 16 9	202.933 18 6	and the second
Charitable Institutions-	1,015,997 18 6	202,933 18 6	The Manual Land
Metropolitan, Country and Suburban	001 100 1	950 0 0	
Hospitals Inebriates' Home	201,186 1 4 3,902 8 8	350 0 0	a martin contract
Royal Alexandra Hospital	13,000 0 0		the state of the
Consumptive Hospitals	20,257 14 6		
David Berry Hospital	9,837 16 11 21.272 10 7	400 0 0	- 75-00
Coast Hospital Rawson Seamen's Institute	21,373 10 7 1,000 0 0	400 0 0	
Institutions & Hospitals for the Insane	196,131 9 8	495 16 8	Large Martin
Ormond House	437 16 10	9.400 4.11	ALSO LANGTON
Benevolent Asylums Waratah Benevolent Home	$\begin{array}{rrrrrrrrrrrrrrrrrrrrrrrrrrrrrrrrrrrr$	2,400 4 11	
Infants' Home	500 0 0		
State Children's Relief	2,671 1 11	··········	A STREET WATER
Pennant Hills Cottage Homes Church of England Immigration Home	$\begin{array}{cccc} 20 & 1 & 11 \\ 226 & 2 & 1 \end{array}$	••••••	
Children's Home, Parramatta		0 14 10	
	567,909 16 1	3,646 16 5	- Surea Note
Fire Stations	78,289 14 1		
Recreation-	100 500 5 5	3 14 3	
Public Parks Centennial Park Improvements	102,532 5 7 3,128 2 10	$\begin{array}{cccccccccccccccccccccccccccccccccccc$	
Botanic Gardens Improvements	5,659 1 2		
Domain Improvements	1,995 2 11		3
Mount Kosciusko Hotel, &c Thredbo River Accommodation House	55,747 6 11 451 5 9		CONTRACT OF STREET
Jenolan Caves	9,893 16 1	5 14 0	alline scies.
Newcastle Beach Improvements	2,414 6 2		and the second s
Bondi Beach Improvements	5,609 3 8 90,000 0 0		
Resumption of Foreshores Yarrangobilly Caves	$\begin{array}{cccccccccccccccccccccccccccccccccccc$		111 11 11
The state of the second	280,030 11 1	2,475 11 2	Call Contraction of the
Administrative Establishments-			
Police and Prisons Department Crown Law Offices	$\begin{array}{rrrrrrrrrrrrrrrrrrrrrrrrrrrrrrrrrrrr$	58 0 0	
Lands Offices, Orange and Kempsey	7,562 15 2		
Lands Department, Head Office	1,240 14 10	1,600 5 0	ALL
Treasury Registrar-General	$\begin{array}{rrrrrrrrrrrrrrrrrrrrrrrrrrrrrrrrrrrr$	$\begin{array}{c ccccccccccccccccccccccccccccccccccc$	- State of the sta
Public Works Department	$\begin{array}{cccccccccccccccccccccccccccccccccccc$	431 3 0	all the state of the second
Chief Secretary		410 0 0	The second second second
Board of Health—Head Office Public Instruction			and service of
Public Instruction Newcastle Works Offices	557 7 9 4,874 17 6		
	97,403 9 6	7,599 10 4	
Carried forward £		227,428 2 4	
Carried forward £		326,004 3 6	1,325,441 13 5
			Contraction of the second

## REPORT, 1913-14.

## APPENDIX J—continued.

Fublic Works Account-Net Expenditure-continued.

Head of Service.	Construction.	Renewals.	Total.
Brought forward	£ s. d. 999,437 9 11	£ s. d. 326,004 3 6	£ s. d. 1,325,441 13 5
MISCELLANEOUS-continued.		020,004 0 0	1,020,771 10 0
Brought forward	2,118,402 12 0	227,428 2 4	un harden and
Public Buildings and Sites—continued.	-,,		Philippine and a
Sundry Works and Services—			
Government Stores Government Printing Office	700 0 0	24.400 0.11	Markan Strategy
Explosives		$\begin{array}{c ccccccccccccccccccccccccccccccccccc$	
, Motor Launches	1.000 0 0		
Government Architect's Workshops, King-street	071 10 1		
Testing House, Lithgow	5,097 3 1	Anterior Gastro	
Board of Health-Disinfecting Station	5,097 3 1 703 5 1		
Royal Naval House			
Morgue Parliament House	DE DE FERTE	6,372 15 8	BALL-MAR SAL
Compensation, Mining Purposes	1.099 18 9	1.11.11.11.1.1	
Purchase of diamonds for diamond drills		1,460 10 5	and the second
Fisheries, Oil Launches ,, Nurseries	210 10 7		
., Mount Kosciusko Fish	100 0 5	20 1 0	an and the operation of the
Hatchery	$128_0$ 3		a the state of the second
Lord Howe Island, Visiting Magis- trate's Residence			and the second second
State Governor's Residence	36,212 5 0	10000000000	
", ", Country Residence	802 12 7		
Old Government House, Parramatta Aborigines—Purchase of Sites, &c	$ \begin{array}{cccccccccccccccccccccccccccccccccccc$	3,972 1 8	
Navigation-Cottages at Moruya	1,534 5 0		
", Oil Launch	823 10 11		
", New Moorings, Newc's'le ", New Boiler and Propeller	972 5 4		
for "Ajax"		1,786 16 11	
" Motor Launches for New-			
,, Motor Launches, Sydney	$ \begin{array}{cccccccccccccccccccccccccccccccccccc$		
", ", Clarence			
" New Boiler for Launch		AL 25 10	a product of the state of the
"Nea" " Tug Boat, Clarence River	2,500 0 0	312 18 10	
". New Waiting Room-	2,000 0 0		
Newcastle Pilots	969 1 6		
,, Life Boats Vaucluse House	$\begin{array}{cccc} 940 & 0 & 0 \\ 594 & 2 & 10 \end{array}$		
Old Naval Stores	4,583 0 4		
Scheyville Labour Farm	700 0 0		
Motor Garage and Workshops Public Works Department Store	1,454 19 8		
Advance Account	30,000 0 0		
Electrical Workshops	16 15 0		S STORES STORES
Daimler Motor Car Fumigating Chambers	$\begin{array}{cccc} 618 & 0 & 0 \\ 5,945 & 1 & 10 \end{array}$		With the second second
a unigating Chambers	$\begin{array}{c} 3,345 & 1 & 10 \\ \hline 161,977 & 17 & 0 \end{array}$	48,456 0 9	PLEASE STATISTICS OF
Total Public Buildings and Sites £	2,580,380 9 0	275,884 3 1	marin explored
Roads and Bridges—	Marrie	CONTRACTOR D	PARA PRIVER MARINE
Roads Bridges	$\begin{array}{c ccccccccccccccccccccccccccccccccccc$	$\begin{array}{cccccccccccccccccccccccccccccccccccc$	
Punts, Ferries, and Launches	13,044 6 10	$\begin{array}{c ccccccccccccccccccccccccccccccccccc$	
Roads of Access to Crown Lands	117,255 3 2		
Grants to Shires and Municipalities		215,073 3 1	
Harbours and Rivers Navigation—	441,672 0 8	321,650 19 4	
Improvements to Harbours and Rivers	502,014 17 3	9,655 14 4	14-14-14
Wharves, Docks, Appliances, &c	189,461 1 7	11,502 2 7	
	691,475 18 10	21,157 16 11	Chemper and
Total Miscellaneous $\dots$ £	3,713,528 8 6	618,692 19 4	4,332,221 7 10
Total State Services (carried for-		ATT BAT THE	
ward) £	4,712,965 18 5	944,697 2 10	5,657,663 1 3

197

Appendices.

## AUDITOR-GENERAL'S

## APPENDIX J-continued.

Public Works Account-Net Expenditure-continued.

Head of Service.	Construction.	• Renewals.	Total.
Brought forward	£ s. d. 4,712,965 18 5	£ s. d. 944,697 2 10	£ s. d. 5,657,663 1 3
COMMONWEALTH SERVICES— Government Dockyard, Cockatoo Naval Station, Rushcutter's Bay Admiralty Victualling Stores Naval Captain-in-Charge—Residence Spectacle Island—Ordnance Stores	$\begin{array}{rrrrrrrrrrrrrrrrrrrrrrrrrrrrrrrrrrrr$	······	
Speciality Island	149,417 13 1	•••••	149,417 13 1
Grand Total £	4,862,383 11 6	944,697 2 10	5,807,080 14 4

## APPENDIX K.

# ABRIDGED ACCOUNT CURRENT-PUBLIC WORKS ACCOUNT.

From date of commencement of the Account in 1906 to 30th June, 1914.

FTOM	date of commence		1	T	
Particulars.	Amount.	Head of Service.	Construction.	Renewals.	Total.
Receipts— Amount appropriated from Consoli- dated Revenue Account and directed by Parliament to be paid to Public Works Account	£ s. d. 2,765,065 0 0	Net Expenditure— State Undertakings— Business— Railways and Tramways Metropolitan Water Supply and Sewerage Hunter District Water Supply and Sewerage Sydney Harbour Trust	£ s d. 290,668 19 8 140,612 17 6 15,000 0 0 	£ s. d. 167,967 4 3 785 1 10 147,382 2 0 316,134 8 1	£ s. d.
		Industrial— State Clothing Factory State Timber Yard and Depôt, Uhr's Point State Motor Garage, [ Glebe	$\begin{array}{c} 6,943 \ 13 & 6 \\ 35,419 \ 15 & 3 \\ 2,000 & 0 & 0 \end{array}$		762,416 5 3 44,363 8 9
Two-thirds of the net Proceeds of the Sale of Crown Lands, exclusive of interest on purchase money,— less 20 per centum of such proceeds for cost of administration and other charges		Other— Water Conservation— Barren Jack Dam and Nor- thern Murrumbidgee Irri- gation Scheme Water and Drainage Trusts, &c	44,363 8 9 179,316 3 7 103,973 3 5 218 12 6 119,790 11 1 6,692 19 9 98,800 13 8	90 7 0	
			508,792 4 0 999,437 9 11	9,869 15 8 326,004 3 0	
Net proceeds of Sale of Land under Section 4 of the Public Instruction Act of 1880	1	Miscellaneous— Public Buildings and Sites Roads and Bridges Harbours and Rivers Navigation	441,0/2 0 0	8 321,650 19 0 21,157 16 1	$\begin{array}{c}1\\4\\1\\4\\4,332,221&7&10\end{array}$
		Commonwealth Services Government Dockyard, Cockatoo Defence Works	$\begin{array}{c} 117,385 11 \\ 32,032 1 1 \\ \hline 149,417 13 \end{array}$	0	149,417 13 1
Public Schools Property Fund	£ 6,025,867 11	Balance carried forward to 1914-1			4,481,639 0 11 5,807,080 14 4 218,786 16 9 £ 6,025,867 11 1

## 199

## APPENDIX L.

Appropriations for Loan Services and Transactions thereon, to 30th June, 1914.

	Appropriat	ione	Net Expend	lituro	BALA	NCES.
Service.	Acts of Parlia		30th June,	ti .	Written off.	Retained for Expenditure, 30th June, 1914.
State Undertakings: — Business Industrial Other			$(2) \\ \pounds \\ 92,550,704 \\ 534,065 \\ 7,632,839 \\ (2)$	16 6	$\begin{array}{ccccccccc} \pounds & {\rm s.} & {\rm d.} \\ 10,835,033 & 1 & 8 \\ 805 & 12 & 6 \\ 250,790 & 12 & 0 \end{array}$	$\begin{array}{ccccccccc} \pounds & \text{s. d.} \\ 2,037,680 & 2 & 1 \\ 110,050 & 9 & 8 \\ 178,367 & 2 & 3 \end{array}$
Miscellaneous	$\frac{114,130,337}{14,011,260}$	$\begin{array}{ccc} 5 & 10 \\ 5 & 2 \end{array}$	100,717,610 12,615,871		$\begin{array}{cccccccccccccccccccccccccccccccccccc$	$\begin{array}{rrrrrrrrrrrrrrrrrrrrrrrrrrrrrrrrrrrr$
Commonwealth Services Public Works, Queensland	$\begin{array}{r} 128,141,597\\ 4,274,047\\ 74,761\end{array}$	7 3	113,333,482 3,959,913 49,855	9 3	$\begin{array}{rrrrrrrrrrrrrrrrrrrrrrrrrrrrrrrrrrrr$	2,492,623 9 2
Renewals-Loans	$\frac{132,490,405}{21,304,504}$		117,343,251 19,170,934		$\begin{array}{rrrrrrrrrrrrrrrrrrrrrrrrrrrrrrrrrrrr$	2,492,623 9 2 2,798 0 0
Total£	153,794,909	18 3	136,514,185	5 3	14,785,303 3 10	2,495,421 9 2

## RECONCILIATION.

### With Appropriation.

Column (1)

Total Appropriations under Acts of Parliament	£	s. d	£ s. c 153,794,909 18	d. 3
Appropriations, as per Public Debt Statement (page 132) Add Reappropriations to other services	154,221,447 278,662			
Deduct Loans, 1842 to 1855, not included	154,500,109 705,200			
Total Appropriations under Acts of Parliament, as above			£153,794,909 18	3

## With Expenditure.

## Column (2).

			arturo, oom o	une, 1914					36,514,185	
Net	amount of Lo	oans raised	l, as per Pub	lic Debt Statement (pag		 . d.	130,412,992 18	0		
Add	Treasury Bil	lls raised f	or Loan Servi	ces, 55 Vic. No. 7	3,983,077	1 9			Contraction of the	
,,	,,	"	,,	Act No. 46 of 1899	3,972,506 6	6 6				
,,	,,	>>	,,	Act No. 10 of 1900	986,564 10	0 0				
,,	"	22	,,	Act No. 94 of 1902	3,964,044 9	) 5				
,,	,,	29	,,	Act No. 14 of 1903	249,684 7	7 6				
,,	,,	,,	3 9	Act No. 8 of 1904	1,901,928 15	5 0				
,,	>>	,,	,,	Act No. 31 of 1904	239,100 0	) ()				
	23		,,	Act No. 36 of 1905						
				Act No. 19 of 1907	1,247,812 10	) ()				
"	, ,	>>	""	Act No. 19 of 1907 ) Act No. 43 of 1910	400 107 10	0 (				
39	"	29	,,		499,127 10					
3.3	,,	,,	,,	Act No. 25 of 1911	1,996,502 10					
39	<sup>21</sup>	, ?? ,	1 00 17	Act No. 57 of 1912	3,478,888 15	5 0				
"				c. No. 17, and made	1 000 10					
	good from	Consolida	ated Kevenue		175,838 13	5 1				
	8000 11011		A REAL PROPERTY OF A REAL PROPERTY OF		and the second s		00 00 0 0 F 0	-		
			and the second				22,695,075 8	3		
,,,			and the second	eneral Loan Account			22,695,075 8 4,577,588 18			
,,			and the second	eneral Loan Account		 	4,577,588 18	5		
,,	Debit Balan	ce, 30th J	une, 1914, G			-	4,577,588 18			
"	Debit Balan	ce, 30th J	une, 1914, Go , 55 Vic. No.	7	4,000,000 (	-	4,577,588 18	5		
" Less	Debit Balan	ce, 30th J	une, 1914, Go , 55 Vic. No. Act No. 46	7 of 1899	4,000,000 C 4,000,000 C	- ) 0 ) 0	4,577,588 18	5		
	Debit Balan Treasury Bil	ce, 30th J ls retired	une, 1914, Go , 55 Vic. No. Act No. 46 Act No. 10 c	7 of 1899 of 1900	4,000,000 C 4,000,000 C 1,000,000 C	- ) 0 ) 0 ) 0	4,577,588 18	5		
,,	Debit Balan Treasury Bil	ce, 30th J ls retired	une, 1914, Go , 55 Vic. No. Act No. 46 Act No. 10 c Act No. 94 c	7 of 1899 of 1900 of 1902	4,000,000 C 4,000,000 C 1,000,000 C 4,000,000 C	- ) 0 ) 0 ) 0	4,577,588 18	5		
"" ""	Debit Balan Treasury Bil	ce, 30th J ls retired ,,	une, 1914, Ge , 55 Vic. No. Act No. 46 Act No. 10 Act No. 94 Act No. 14	7 of 1899 of 1900 of 1902 of 1903	4,000,000 0 4,000,000 0 1,000,000 0 4,000,000 0 250,000 0		4,577,588 18	5		
,, ,, ,,	Debit Balan Treasury Bil ''	ce, 30th J ls retired ,, ,,	une, 1914, Go , 55 Vic. No. Act No. 46 Act No. 10 Act No. 94 Act No. 14 Act No. 8	7 of 1899 of 1900 of 1902 of 1903 of 1904	4,000,000 C 4,000,000 C 1,000,000 C 4,000,000 C		4,577,588 18	5		
)) )) )) \$3	Debit Balan Treasury Bil '' '' '' ''	ce, 30th J ls retired ,, ,, ,, ,,	une, 1914, Ge , 55 Vic. No. Act No. 46 Act No. 10 Act No. 94 Act No. 14	7 of 1899 of 1900 of 1902 of 1903 of 1904	4,000,000 0 4,000,000 0 1,000,000 0 4,000,000 0 250,000 0	- 0 0 0 0 0 0 0 0 0 0 0 0	4,577,588 18	5		
)) )) )) )) )) ))	Debit Balan Treasury Bil '' '' '' ''	ce, 30th J ls retired ,, ,, ,, ,, ,,	une, 1914, Go , 55 Vic. No. Act No. 46 Act No. 10 Act No. 94 Act No. 14 Act No. 8	7 of 1899 of 1900 of 1902 of 1903 of 1904	4,000,000 0 4,000,000 0 1,000,000 0 4,000,000 0 250,000 0 1,902,900 0 240,000 0	) 0 ) 0 ) 0 ) 0 ) 0 ) 0 ) 0	4,577,588 18	5		
<ol> <li>, ,</li> <li>, , ,</li> <li>, , , , , , , , , , , , , , , , , , ,</li></ol>	Debit Balan Treasury Bil "" "" "" ""	ce, 30th J ls retired ,, ,, ,, ,, ,, ,,	une, 1914, Go , 55 Vic. No. Act No. 46 Act No. 106 Act No. 94 Act No. 14 Act No. 8 Act No. 31 Act No. 36	7 of 1899 of 1900 of 1902 of 1903 of 1904 of 1904 of 1905	4,000,000 0 4,000,000 0 1,000,000 0 4,000,000 0 250,000 0 1,902,900 0	) 0 ) 0 ) 0 ) 0 ) 0 ) 0 ) 0	4,577,588 18	5		
<ol> <li>) )</li> </ol>	Debit Balan Treasury Bil '' '' '' '' '' '' '' ''	ce, 30th J ls retired ,, ,, ,, ,, ,, ,, ,, ,,	une, 1914, Go , 55 Vic. No. Act No. 46 Act No. 10 Act No. 94 Act No. 14 Act No. 8 Act No. 31 Act No. 36 Act No. 19 Act No. 19	7 of 1899 of 1900 of 1902 of 1903 of 1904 of 1904 of 1905 of 1907}	$\begin{array}{c} 4,000,000 & 0\\ 4,000,000 & 0\\ 1,000,000 & 0\\ 4,000,000 & 0\\ 250,000 & 0\\ 1,902,900 & 0\\ 240,000 & 0\\ 1,250,000 & 0\\ \end{array}$	) 0 ) 0 ) 0 ) 0 ) 0 ) 0 ) 0 ) 0	4,577,588 18	5		
<ol> <li>) )</li> </ol>	Debit Balan Treasury Bil "" "" "" ""	ce, 30th J ls retired ,, ,, ,, ,, ,, ,,	une, 1914, G , 55 Vic. No. Act No. 46 Act No. 10 Act No. 94 Act No. 14 Act No. 31 Act No. 36 Act No. 36 Act No. 19 Act No. 25	7 of 1899 of 1900 of 1902 of 1903 of 1904 of 1904 of 1905 of 1907}	$\begin{array}{c} 4,000,000 & 0\\ 4,000,000 & 0\\ 1,000,000 & 0\\ 4,000,000 & 0\\ 250,000 & 0\\ 1,902,900 & 0\\ 240,000 & 0\\ 1,250,000 & 0\\ 2,000,000 & 0\\ \end{array}$	) 0 ) 0 ) 0 ) 0 ) 0 ) 0 ) 0 ) 0	4,577,588 18	5		
<ol> <li>, ,</li> <li>, , , , , , , , , , , , , , , , , , ,</li></ol>	Debit Balan Treasury Bil """"""""""""""""""""""""""""""""""""	ce, 30th J ls retired ,, ,, ,, ,, ,, ,, ,, ,, ,, ,,	une, 1914, G , 55 Vic. No. Act No. 46 Act No. 10 Act No. 94 Act No. 14 Act No. 31 Act No. 36 Act No. 36 Act No. 19 Act No. 25 Act No. 57	7 of 1899 of 1900 of 1902 of 1903 of 1904 of 1904 of 1904 of 1905 of 1907 of 1911 of 1912	$\begin{array}{c} 4,000,000 & 0\\ 4,000,000 & 0\\ 1,000,000 & 0\\ 250,000 & 0\\ 250,000 & 0\\ 240,000 & 0\\ 1,250,000 & 0\\ 2,000,000 & 0\\ 750,000 & 0\end{array}$		4,577,588 18	5		
> >       > >	Debit Balan Treasury Bil "" "" "" "" "" "" "" "" "" Immigration	ce, 30th J ls retired """"""""""""""""""""""""""""""""""""	une, 1914, G , 55 Vic. No. Act No. 46 Act No. 10 Act No. 94 Act No. 14 Act No. 31 Act No. 36 Act No. 36 Act No. 19 Act No. 25 Act No. 57 res, 1842-185	7 of 1899 of 1900 of 1902 of 1903 of 1904 of 1904 of 1905 of 1907 of 1911 of 1912 5	$\begin{array}{c} 4,000,000 & 0 \\ 4,000,000 & 0 \\ 1,000,000 & 0 \\ 250,000 & 0 \\ 250,000 & 0 \\ 240,000 & 0 \\ 1,250,000 & 0 \\ 2,000,000 & 0 \\ 750,000 & 0 \\ 705,200 & 0 \end{array}$		4,577,588 18	5		
<ol> <li>,</li> <li>,</li></ol>	Debit Balan Treasury Bil '' '' '' '' '' '' '' '' '' '' '' '' ''	ce, 30th J ls retired "" "" "" "" "" "" "" "" "" "" "" "" ""	une, 1914, G , 55 Vie. No. Act No. 46 Act No. 10 Act No. 94 Act No. 14 Act No. 31 Act No. 36 Act No. 36 Act No. 36 Act No. 25 Act No. 57 res, 1842-185	7 of 1899 of 1900 of 1902 of 1903 of 1904 of 1904 of 1905 of 1907 of 1911 of 1912 5	$\begin{array}{c} 4,000,000 & 0\\ 4,000,000 & 0\\ 1,000,000 & 0\\ 250,000 & 0\\ 250,000 & 0\\ 1,902,900 & 0\\ 240,000 & 0\\ 1,250,000 & 0\\ 2,000,000 & 0\\ 750,000 & 0\\ 705,200 & 0\\ 67,364 & 15\end{array}$		4,577,588 18	5		
<ol> <li>,</li> <li>,</li></ol>	Debit Balan Treasury Bil '' '' '' '' '' '' '' '' '' '' '' '' ''	ce, 30th J ls retired "" "" "" "" "" "" "" "" "" "" "" "" ""	une, 1914, G , 55 Vie. No. Act No. 46 Act No. 10 Act No. 94 Act No. 14 Act No. 31 Act No. 36 Act No. 36 Act No. 36 Act No. 25 Act No. 57 res, 1842-185	7 of 1899 of 1900 of 1902 of 1903 of 1904 of 1904 of 1905 of 1907 of 1911 of 1912 5	$\begin{array}{c} 4,000,000 & 0 \\ 4,000,000 & 0 \\ 1,000,000 & 0 \\ 250,000 & 0 \\ 250,000 & 0 \\ 240,000 & 0 \\ 1,250,000 & 0 \\ 2,000,000 & 0 \\ 750,000 & 0 \\ 705,200 & 0 \end{array}$		4,577,588 18	5 8		

Net amount of Loan Expenditure, 30th June, 1914, as above ...... £136,514,185 5 3

£

s. d.

s. d.

£

## AUDITOR-GENERAL'S

## APPENDIX M.

General Loan and Railways Loan Accounts—Net Expenditure. From commencement of Loan Accounts to 30th June, 1914.

Head of Service.	Amount. Total.			
Part & March States and Annual	£ s. d.	£ s. d.	£ s. d.	
STATE UNDERTAKINGS	£ s. d.	æ s. u.		
Railways and Tramways— Railways (opened and unopened for traffic)	63.565.559 12 11		A COLOR OF THE REAL	
From Harbours and Rivers,	FER MAN 31 C			
&c., Votes	$\begin{array}{rrrrrrrrrrrrrrrrrrrrrrrrrrrrrrrrrrrr$			
Tramways (opened and unopened for traffic)		72.338.546 3 0		
Water Supply and Sewerage-	1	72,338,546 3 0		
Metropolitan Water Supply (in opera- tion and under construction)	6,582,073 17 7			
Metropolitan Sewerage (in operation and under construction)	6,059,862 19 11	12,641,936 17 6	in the line of the	
Hunter District Water Supply (in opera- tion and under construction)	536,528 12 11	12,011,000 11 0		
Hunter District Sewerage (in operation	and all a			
and under construction)	400,489 7 1	937,018 0 0		
Sydney Harbour Trust—	- anarian - in	13,578,954 17 6		
From Trust's Votes		Contraction of the second second		
", Public Works' Votes ", Darling Harbour Wharves Re	-			
sumptions	. 3,165,789 13 0	6,633,203 13 5	92,550,704 13 11	
Government Dockyard, Newcastle		162,277 3 5		
Rozelle Joinery Works State Brickworks—		65,017 4 2		
Homebush Bay-Establishment				
", ", To provide means o delivery	13,306 18 9	Contraction of		
Botany-Establishment		and micharity	The spinster of	
"," To provide means of deliver State Metal Quarries—	01.002 2 1	- 105,751 14 5	and a program	
Kiama No. 1	10.432 0 2	and the second	and a state of the state of the	
,, ,, 3 ···	$\begin{array}{c ccccccccccccccccccccccccccccccccccc$			
New Steamer	I OF OME	46,843 14 0		
State Line Quarry-Establishment		$\begin{array}{ c c c c c c c c c c c c c c c c c c c$		
State Clothing Factory—Establishment Uhr's Point Timber Yard and Depôt		$ \begin{array}{c ccccccccccccccccccccccccccccccccccc$		
State Cement Works State Quarry, Maroubra		5,976 11 7		
State Bakery State Monier Pipe and Reinforced Concret		9,085 0 0	and here in	
Works		$ \begin{array}{c ccccccccccccccccccccccccccccccccccc$		
		4,696 3 2	534,065 16 6	
OTHER-		A second second		
Water Conservation and Irrigation— Barren Jack and Northern Murrun	a-			
bidgee Irrigation	$\begin{array}{c ccccccccccccccccccccccccccccccccccc$	3,920,359 10 9		
		41,679 15 1		
New Public Abattoirs-Homebush .		$\begin{array}{c ccccccccccccccccccccccccccccccccccc$		
Housing Board—	00000 0 0	a starting to a strong of		
Housing Fund (Dacey Garden Suburb). Observatory Hill Resumed Area	. 1,224,671 0 3		3 North States	
Country Towns Water Supply (in oper	a - 1,646,375 0 8			
tion and under construction) Country Towns Sewerage (in operation	1,010,011		A REAL PROPERTY	
and under construction)	288,913 16 9	1,959,200 17	7,632,839 15 3	
THE REAL PROPERTY OF THE REAL			£100,717,610 5 8	
Carried forward				

2. privensived

# Appendices.

201

## APPENDIX M-continued.

# General Loan and Railways Loan Accounts-Net Expenditure-continued.

Head of Service.			An	nount.			Total.	
D 1/2 2	£	s.	d.	£	s.	d.	£	s.
Brought forward	•• ••••••					194	100,717,610	5
ISCELLANEOUS.				Sources			MANGINIAM	88
Public Buildings and Sites— Justice—				an an aller		and,	and principal	
Court-houses, Police-stations, and Lock				1.1.1.1.1		ap i	Columnian E	
uns	599 010	8	2	1 and the				
Gaols	188 141			1		Nes.	-11 in white	
Mounted Patrol Barracks (Sydney and	d	1.	-	1			Para Barriero	
Country Districts)	. 15,729		5	1 . A Read		100		
New Police Barracks, Redfern New Water Police Court and Watch	. 22,000	0	0	and the				
house, Sydney	9,483	6	11					
Central Police Court-Site and Buildings	78,000		0	1 Same				
Supreme Court	0.070	6	6	hland in sh		in it		
Law Offices, Chancery Square			0					
Steam Launch, Water Police Penitentiary for Females			0	1.1.1.		1		
Juvenile Reformatories	10.010		29					
Site and Buildings, Boys' Reformatory	8,295		10		1979) 1979)	3		
Trial Bay Prison	33,411		4	S Samons		1		
		13	OR I	957,961	16	5		
Lands—Ordinary— Blockholders' Loan Fund	0.000	-		and suffer		Fin		
Loan to Pastures Protection Boards for	2,000	0	0					
purchase of wire-netting for destruc-			-					
tion of rabbits	57 732	2	7			1		
Thinning-out and Improving Forest Re-	a a							
serves and Crown Lands	234,988	11	6					
				294,720	14	1		
Closer Settlement-						1		
Purchase Myall Creek Estate	139,000	0	0			1		
Acquisition of Land-Grant	650,000		0					
Educational and Scientific-		-	-	789,000	0	0		
Sydney University	941 547	9						
Public Schools	241,547 1,133,973		9 8			1		
High Schools	39,242		8					
Sydney Grammar School—Purchase of	A PARA		Ū.					
Site	25,000	0	0					
Technical Colleges and Technological Museums	110 000	9	0			1		
Agricultural Colleges, Farms, and Viti-	119,682	3	6			1	tation a first	
cultural Stations	121,400	1	7					
School of Mines-Metallurgical and	Tail and	-						
Assay Works Free Public Library			1				a a pharmy di	
Mitchell Library	24,994 1		5					
Observatory			0			1		
Australian Museum			6					
National Art Gallery	68,673 1		ı					
Board of Health-	and a start of the		1					
Instruments and Fittings for New Bacteriological Laboratories	1,500	0 (					C. College	
Farm Home for Boys, Gosford	5,829 1					1	and the second state	
Charitable Institutions, Hospitals, and In-				1,875,792	3 5			-
stitutions for the Insane				duration.	-			1
Lunatic Asylums—Kenmore, Gladesville, &c	107 100	-						
Benevolent Asylums-Liverpool, Newing-	407,189	1 1						1000
ton, and Rookwood	72,182 1	8 1				1		1
State Children's Relief Department_	,102 1	- 1						- 1
Purchase "Ormond House"	5,800	0 0	)					
· · · · · · · · · · · · · · · · · · ·	astrong the second		-					
			-		-Nyprin	1	diana	
Carried forward £	485,171 19	9 2	3 7	,917,474 1		-		

## AUDITOR-GENERAL'S

## APPENDIX M—continued.

General Loan and Railways Loan Accounts—Net Expenditure—continued.

Brought forward       #	Head of Service.		Am	Total.		
Public Building and Sites-continued. Asylum, Destitute Children				£ s. d. 3,917,474 13 11		
Asylum, Destitute Children	Public Buildings and Sites-continued.				rozici rznani	
Coast Hospital					a management of the	
Sydney do         63,601 16       9         Prince Altred Hospital        20,699 7       3         North Shore do        20,099 7       3         North Shore do         20,000 0       0         Childres' do              Warstab Benevolont Home              Warstab Benevolont Home              Recreation            748,765 0       0         The Stations             748,765 0       0         The Stations             748,765 0       0         The stations             748,765 0       0       0         The stations             748,765 0       0       0         The stations				Section and the section of the		
Pirnce Affred Hospital $85,639$ 12 8         Paramata do $20,000$ 0         North Shore do $80,039$ 7.3         North Shore do $80,039$ 7.3         Newcastle do $80,939$ 7.3         Contry Hospital $30,932$ 15         Waratah Benevolent Home $14,461$ 4         Tottage Homes—State Children $4,999$ 7.3         Fire Stations $4,999$ 7.3         Patanical Gardens $5500$ 0         Datanical Gardens $5500$ 0         Public Baths, Woolomooloo Bay $2,642$ 19         Genemical Caves—Accommodation Home $2,2612$ 19         Maratapobly Caves do do $20,283$ 19         Yarangobly Caves do do $200$ 17         Marewether Beach Improvements $550$ 0         Nerewether Beach Improvements $500$ 0         North Steyne do do $2000$ 0         North Steyne do do $2000$ 0         Marcwether Beach Improvements $354$ 13 5         South Steyne do do $2000$ 0         North Steyne do do $2000$ 0         Marcwether Beach More $27,791$ 17 3         Stamgo Mice $11200$ 0					and address of the last	
North Shore $0$			the second s		and the second second	
Newcastle       do       South 10 - 3 (5000 0 - 0)         Cuitty Hospitals		1		all addition to		
Children's       do (for Sick Ohildren)       5,000 0 0       0         Country Hospitals						
Country Hospitals			5,000 0 0	the second second	and the seaf of	
Cottage Homes—State Children       4,999       3       7         Tottage Homes—State Children       4,999       3       7         Fire Stations         748,765       0       0         Recreation          70,645       6       10         Domain           70,645       6       10         Poroline Baths, Woolloomooloo Bay <td< td=""><td>Country Hospitals</td><td>2</td><td></td><td>Contraction and the second</td><td>a president and a state</td></td<>	Country Hospitals	2		Contraction and the second	a president and a state	
Fire Stations					and second second	
International Recretation       S50       0         Botanial Gardens         5512       17       9         Public Baths, Woolloomooloo Bay         2,642       19       6         Centennial Park-Buildings and Improvements         2,642       19       6         Jenolan Caves       do         2,642       19       6         Varnangobily Caves       do         2,642       19       6         Wombeyan Caves       do         2,642       10       6         Mornel Accommodation House          2,043       17       0         Merewether Beach Improvements          20       0       0         Neweastle       do       do         2000       0       0         Bohai       do       do           11       1         Bondi       do       do             11       1 <td></td> <td>-</td> <td></td> <td></td> <td></td>		-				
Domain             15,512       17       9         Public Baths, Woolloomooloo Bay          2,642       19       6         Centennial Park       Buildings and Im.       113       14       6       20,283       19       4         Jenolan Caves       Accommodation House          113       14       6         Vombeyan Caves       do       0       1,433       8       4         Varrangobily Caves       do       0       1,437       2       11         Kurnell Accommodation House           200       0       0         Merewether Beach Improvements					and the second second	
Public Baths, Woolloomooloo Bay       2,642 19       6         Centennial Park-Buildings and Improvements       113 14       6         Jenolan Caves-Accommodation House       20,283 19       4         Womboayan Caves       do       1,233 8.4         Yarangobilly Caves       do       1,497 2.11         Morewether Beach Improvements	Domain			Constanting and	all realized	
Centennial Park—Buildings and Improvements       113       14       6         Jenolan Caves—Accommodation House       20,283       19       4         Wombeyan Caves       0       0       1,497       2       11         Kurnell Accommodation House          20,283       19       4         Wombeyan Caves       0       00       1,497       2       11       14       11 </td <td></td> <td>~</td> <td></td> <td>A MARKEN AND A SAME</td> <td>A STATE OF THE PARTY OF THE</td>		~		A MARKEN AND A SAME	A STATE OF THE PARTY OF THE	
$\begin{array}{c ccccccccccccccccccccccccccccccccccc$	Public Baths, Woolloomooloo Bay	-	2,042 19 0	-	A COMPANY AND A COMPANY	
$\begin{array}{rrrrrrrrrrrrrrrrrrrrrrrrrrrrrrrrrrrr$			113 14 6		and the second second	
Wombeyan Caves do       do       1,233       8       4         Yarrangobilly Caves do       do       1,497       2       11         Kurnell Accommodation House        600       0       0         Dawes' Point Reserve        240       17       0         Merewether Beach Improvements        505       0       0         Newcastle       do       do        200       0         Newcastle       do       do        505       0       0         Bohly       do       do        200       0       0         North Steyne do       do        5255       18       7         Coogee       do       do        1,250       0       0         Maroubra       do       do        1,250       0       0         Maroubra       do       do        1,250       0       0         Maroubra       do       do        111       1       1       5         Public Parks          27,910       17       5       11 <td>Jenolan Caves-Accommodation Hou</td> <td></td> <td>20,283 19 4</td> <td>Period Barris</td> <td>and the second</td>	Jenolan Caves-Accommodation Hou		20,283 19 4	Period Barris	and the second	
Kurnell Accommodation House	Wombeyan Caves do do			B. M. S. P. S. M.	and a straight of	
Numer Point Reserve        240       17       0         Merewether Beach Improvements        550       0       0         Neweastle       do         550       0       0         Neweastle       do          550       0       0         Bondi       do       do           550       0       0         Bondi       do       do </td <td>Yarrangobilly Caves do do</td> <td></td> <td></td> <td>A SAME TO SALES</td> <td></td>	Yarrangobilly Caves do do			A SAME TO SALES		
$\begin{array}{c ccccccccccccccccccccccccccccccccccc$					and the states of the	
Newcastle       do       do $367$ 10 10         Bondi       do $39$ 12 2 $2$ Shelly       do $39$ 12 2 $2$ Shelly       do $200$ 0 $0$ Kavard's Bay do       do $200$ 0 $0$ North Steyne do       do $200$ 0 $0$ North Steyne do       do $200$ 0 $0$ North Steyne do       do $200$ 0 $0$ Marcoubra $do$ $0$ $111$ 1         Bronte       do $11770$ 10 $3$ Katoomba Baths $\dots$ $17700$ 10 $3$ Katoomba Baths $\dots$ $17700$ 10 $3$ Naree Baths $\dots$ $17700$ 10 $3$ Katoomba Baths $\dots$ $17700$ 10 $3$ Norce Baths $\dots$ $27791$ 17 $3$ Stamps Office-BathOffices $27,901$ 70 $3$ $27,907$ 18         Mines Department, and Crown Law $16,261$ 3 $6$ Police, and Prisons Department $16,261$ 3 $6$ $n$ $0$		10.00			a superior and	
$\begin{array}{c ccccccccccccccccccccccccccccccccccc$						
Edward's Bay do do $2,000 0 0$ North Steyne do do $2,719 5 5$ South Steyne do do $2,000 0 0$ Little Coogee do do $2,000 0 0$ Little Coogee do do $1,200 0 0$ Maroubra do do $1,200 0 0$ Moree Baths $1,770 10 3$ Katoomba Baths $253 4 10$ Public Parks $253 4 10$ Treasury Buildings $253 4 10$ Treasury Buildings $253 4 10$ Treasury Buildings $27,791 17 3$ Stampo Office – Building and Site $12,000 0 0$ Board of Health Offices $9,006 7 11$ Registrar General's Offices $27,907 18 4$ Mines Department $11 1 1 5$ Justice Department $12,000 1 0$ 0 0 0 0 1 1 1 1 1 1 1 1	Donia			1 Martin Martin		
North Steyne do       do $2,719 - 5 - 5$ South Steyne do       do $5,265 + 18 - 7$ Coogee       do $2,000 - 0 - 0$ Little Coogee       do $1,200 - 0 - 0$ Maroubra       do $111 - 1$ Bronte       do $1,250 - 0 - 0$ Maroubra       do $1,11 - 1$ Bronte       do $1,250 - 0 - 0$ Maroubra       do $1,770 - 10 - 3$ Katoomba Baths $\dots \dots $	NICH J					
South Steyne do       do $5265$ $18$ $7$ Coogee       do $2,000$ $0$ $0$ Little Coogee       do $2,000$ $0$ $0$ Maroubra       do $0$ $111$ $11$ $11$ Bronte       do $0$ $1,770$ $00$ $3$ Katoomba Baths $\dots$ $1,770$ $00$ $3$ Stamps Office $\dots$ $253$ $410$ $59,717$ $511$ Administrative Establishments— $12,900$ $0$ $0$ $59,717$ $511$ Morinal Secretary's and Public Works $152,9218$ $7$ $0$ $111$ $15$ Justice Department $\dots$ $12,900$ $0$ $174,934$ $12$ $9$ <td></td> <td></td> <td></td> <td></td> <td>and the second second</td>					and the second second	
Coogee       do $\dots$ $2,000 \ 0 \ 0 \ 0$ Maroubra       do $\dots$ $1,200 \ 0 \ 0$ Maroubra       do $\dots$ $1,250 \ 0 \ 0$ Moree Baths $\dots$ $\dots$ $1,250 \ 0 \ 0$ Moree Baths $\dots$ $\dots$ $1,770 \ 10 \ 3$ Katoomba Baths $\dots$ $\dots$ $1,770 \ 10 \ 3$ Katoomba Baths $\dots$ $\dots$ $253 \ 4 \ 10$ Offices $\dots$ $\dots$ $27,791 \ 17 \ 3$ Stamp Offices $\dots$ $\dots$ $27,907 \ 18 \ 4$ Mines Department $\dots$ $11 \ 1 \ 1 \ 5$ Justice Department, and Crown Law $006 \ 7 \ 11$ Administrative Establishments $11 \ 1 \ 5$ Justice Department, and Crown Law $11 \ 1 \ 5$ Justice Department $\dots$ $174,344 \ 12 \ 9$ " $0$ $0 \ 1 \ 6261 \ 3 \ 6$ $16,923 \ 3 \ 4$ Lands Department $\dots$ $16,261 \ 3 \ 6$ $16,923 \ 3 \ 4$ Lands Department $\dots$ $16,923 \ 3 \ 4$ $16,923 \ 3 \ 4$ Sundry Works and Services $\dots$ $20,317 \ 12 \ 3$	roren acojac	1000	5,265 18 7			
Maroubra       do       do       1 <th1< th=""> <th1< td=""><td>Coogee do do</td><td></td><td></td><td>-</td><td>a station and</td></th1<></th1<>	Coogee do do			-	a station and	
Binotic       do       1,250       0       0         Moree Baths         1,770       10       3         Katoomba Baths         584       13       5         Public Parks          584       13       5         Public Parks           59,717       5       11         Administrative Establishments—          253       4       10         Administrative Establishments—          253       4       10         Administrative Establishments—          253       4       10         Administrative Establishments—          27,791       17       3         Stamps Office—Building and Site          11       1       5         Justice Department          11       1       5         Justice Department          11,825       0       0         "						
Monce Baths         1,770 10 3 584 13 5 253 4 10         Monce Baths         584 13 5 253 4 10         Public Parks         253 4 10         Administrative Establishments— Colonial Secretary's and Public Works       59,717 5 11         Moree Baths         257,791 17 3 3         Stamps Offices         27,791 17 3 9,006 7 11         Registrar-General's Offices            Justice Department            Justice Department            Justice Department         11 1 5         Justice Department         174,344 12 9         "          16,923 3 4         "          28,186 1 2         Public Instruction Department             Veryor's Offices             "              Justice Department	1111101011			Right No. 9		
Katoomba Baths         584 13 5       5         Public Parks         253 4 10       59,717 5 11         Administrative Establishments—       Colonial Secretary's and Public Works       159,218 7 0       59,717 5 11         Offices         27,791 17 3       53         Stamps Office—Building and Site        12,000 0 0       0         Board of Health Offices        9,006 7 11       1         Registrar-General's Offices        11 1 5          Justice Department         11 1 5         Justice Department, and Crown Law       0ffices        174,344 12 9         "         174,344 12 9          "         18,825 0 0          "          16,923 3 4         "           516,169 1 0         "           516,169 1 0         Public Instruction Department           516,169 1 0         Sundry Works and Services— </td <td>101000</td> <td></td> <td>1,770 10 3</td> <td>ANTE MARTINE</td> <td></td>	101000		1,770 10 3	ANTE MARTINE		
Administrative Establishments—       59,717 5 11         Administrative Establishments— $59,717 5 11$ Colonial Secretary's and Public Works $159,218 7 0$ Treasury Buildings $27,791 17 3$ Stamps Office—Building and Site $12,000 0 0$ Board of Health Offices $9,006 7 11$ Registrar-General's Offices $27,907 18 4$ Mines Department $11 1 5$ Justice Department, and Crown Law $16,261 3 6$ Police, and Prisons Department $42,693 8 4$ Lands Department—Head office $174,344 12 9$ "       "         Offices $28,186 1 2$ "       "         Nordulary, Sydney and Neeropolis Railway Stations $12,548 13 7$ Nortuary, Sydney and Neeropolis Railway Stations $12,548 13 7$ Noyal Mint $10,740 0 0$		100	$584 \ 13 \ 5$			
Administrative Establishments— Colonial Secretary's and Public Works Offices       159,218       7       0         Treasury Buildings         27,791       17       3         Stamps Office—Building and Site         27,791       17       3         Stamps Office—Building and Site $27,791$ 17       3         Stamps Office—Building and Site $9,006$ 7       11         Registrar-General's Offices $27,907$ 18       4         Mines Department         11       1       5         Justice Department         174,344       12       9         "          1825       0       0         "           16,923       3       4         Sundry Works and Services—	Public Parks		253 4 10		*	
Offices         159,218       7       0         Treasury Buildings         27,791       17       3         Stamps Office—Building and Site        9,006       7       11         Registrar-General's Offices        9,006       7       11         Registrar-General's Offices         27,907       18       4         Mines Department          11       1       5         Justice Department          16,261       3       6         Police, and Prisons Department         174,344       12       9         "          18,825       0       0         "          16,923       3       4         Sundry Works and Servic	Administrative Establishments-	ala		and the second	and strate at	
Treasury Buildings $27,791$ $17$ $3$ Stamps Office—Building and Site $12,000$ $0$ $0$ Board of Health Offices $9,006$ $7$ $11$ Registrar-General's Offices $27,907$ $18$ $4$ Mines Department $27,907$ $18$ $4$ Mines Department $11$ $1$ $5$ Justice Department, and Crown Law $0$ $16,261$ $3$ $6$ Police, and Prisons Department $174,344$ $12$ $9$ "       "       Offices $174,344$ $12$ $9$ "       "       Offices $174,344$ $12$ $9$ "       "       " $16,923$ $3$ $4$ Lands Department $16,923$ $3$ $4$ "       "       " $20,317$ $12$ $3$ Mortuary, Sydney and Necropolis Railway Stations       " $12,548$ $13$ $7$ Royal Mint <td></td> <td></td> <td>159,218 7 0</td> <td></td> <td></td>			159,218 7 0			
Stamps Office—Building and Site12,00000Board of Health Offices12,00000Board of Health Offices $12,000$ 00Board of Health Offices $12,000$ 00Registrar-General's Offices $27,907$ $18$ Mines Department $27,907$ $18$ Justice Department $11$ 1Justice Department $11$ $15,261$ $3$ Offices $27,907$ $18$ Justice Department $11$ $15,261$ $3$ Justice Department $11$ $15,261$ $3$ Justice Department $11$ $15,261$ $3$ $18,2693$ $8$ $1,2525$ $0$ $1,2523$ $4$ $1,2548$ $13,7$ $13,2548$ $13,77$ $13,2548$ $13,77$ $18,2548$ $13,77$ $13,2548$ $13,77$ $13,2548$ $13,77$ $13,2548$ $13,77$ $13,677$ $13,677$ <th colspa="&lt;/td"><td></td><td></td><td>27,791 17 3</td><td></td><td>and and the second</td></th>	<td></td> <td></td> <td>27,791 17 3</td> <td></td> <td>and and the second</td>			27,791 17 3		and and the second
Board of Health Offices        9,006       7       11         Registrar-General's Offices        27,907       18       4         Mines Department        11       1       5         Justice Department         11       1       5         Justice Department         11       1       5         Justice Department         11       1       5         Justice Department, and Crown Law       16,261       3       6         Police, and Prisons Department        42,693       8       4         Lands Department—Head office        174,344       12       9         "       "       Offices, Grafton, and       1,825       0       0         "       "       Local Land Board's,       1,825       0       0         and District Surveyors' Offices       "       28,186       1       2         Public Instruction Department        "       20,317       12       3         Mortuary, Sydney and Necropolis Railway Stations       "       12,548       13       7         Royal Mint	Stamps Office—Building and Site	1	12,000 0 0		and the second second	
Mines Department $11$ $1$ $5$ Justice Department, and Crown Law Offices $16,261$ $3$ $6$ Police, and Prisons Department $42,693$ $8$ $4$ Lands Department—Head office $174,344$ $12$ $9$ ""Offices, Grafton, and Goulburn $1,825$ $0$ ""Local Land Board's, and District Surveyors' Offices $28,186$ $1$ Public Instruction Department $16,923$ $3$ $4$ Sundry Works and Services— Parliament House $20,317$ $12$ $3$ Mortuary, Sydney and Necropolis Railway Stations $12,548$ $13$ $7$ Royal Mint $10,740$ $0$ $0$	Board of Health Offices				and the second second	
Mines DepartmentJustice Department, and Crown Law OfficesOffices16,26136Police, and Prisons Department $42,693$ 84Lands Department—Head office $174,344$ $12$ 9""Offices, Grafton, and Goulburn $1,825$ 00""Local Land Board's, and District Surveyors' Offices $28,186$ $1$ $2$ Public Instruction Department $16,923$ $3$ $4$ Sundry Works and Services— Parliament House $20,317$ $12$ $3$ Mortuary, Sydney and Necropolis Railway Stations $12,548$ $13$ $7$ $516,169$ $1$ $0$ Government House $10,740$ $0$ $0$ $0$ $0$						
Offices          16,261       3       6         Police, and Prisons Department         42,693       8       4         Lands Department       Head office        174,344       12       9         ,       ,       Offices, Grafton, and       1,825       0       0         ,       ,       Local Land Board's,         16,923       3       4         Public Instruction Department         16,923       3       4         Sundry Works and Services       20,317       12       3       516,169       1       0         Mortuary, Sydney and Necropolis Railway Stations         11,677       0       1       0         Koyal Mint         10,740       0       0       0	Instice Department and Crown I				1	
Police, and Prisons Department $\dots$ $42,693$ $8$ $4$ Lands Department—Head office $\dots$ $174,344$ $12$ $9$ ""Offices, Grafton, and Goulburn $1,825$ $0$ ""Local Land Board's, and District Surveyors' Offices $1,825$ $0$ ""Local Land Board's, and District Surveyors' Offices $28,186$ $1$ $2$ Public Instruction Department $\dots$ $16,923$ $3$ $4$ Sundry Works and Services— Parliament House $\dots$ $\dots$ $20,317$ $12$ $3$ Mortuary, Sydney and Necropolis Railway Stations $12,548$ $13$ $7$ $11,677$ $0$ $1$ Government House $\dots$ $\dots$ $10,740$ $0$ $0$ $0$						
Lands Department—Head office. $174,344$ $12$ $9$ $1,825$ $0$ $1,825$ $0$ $0$ $1,825$ $0$ $0$ $1,825$ $0$ $0$ $28,186$ $1$ $2$ Public Instruction Department $16,923$ $3$ $4$ Sundry Works and Services— $20,317$ $12$ $3$ Parliament House $12,548$ $13$ $7$ Nortuary, Sydney and Necropolis Railway Stations $12,548$ $13$ $7$ $10,740$ $0$ $0$	Police, and Prisons Department		42,693 8 4			
Goulburn $1,825$ $0$ $0$ "       Local Land Board's, and District Surveyors' Offices $28,186$ $1$ $2$ Public Instruction Department $28,186$ $1$ $2$ Sundry Works and Services $16,923$ $3$ $4$ Parliament House $16,923$ $3$ $4$ Mortuary, Sydney and Necropolis Railway Stations $12,548$ $13$ $7$ $516,169$ $1$ $0$ Royal Mint $11,677$ $0$ $1$ $0$	Lands Department—Head office		174,344 12 9			
"Local Land Board's, and District Surveyors' Offices veyors' Offices28,18612Public Instruction Department Sundry Works and Services— Parliament House Mortuary, Sydney and Necropolis Railway Stations Royal Mint Government House28,1861216,9233420,31712312,54813711,6770110,74000			1.825 0 0			
and District Surveyors' Offices       28,186       1       2         Public Instruction Department       16,923       3       4         Sundry Works and Services —       20,317       12       3         Parliament House         20,317       12       3         Mortuary, Sydney and Necropolis Railway Stations        12,548       13       7         Royal Mint         11,677       0       1         Government House         10,740       0	Local Land Boar		12,000 0 0			
Public Instruction Department        16,923       3       4         Sundry Works and Services—         20,317       12       3         Parliament House          20,317       12       3         Mortuary, Sydney and Necropolis Railway Stations         12,548       13       7         Royal Mint          11,677       0       1         Government House          10,740       0       0	and District S	Sur-			in the state of	
Sundry Works and Services —       20,317 12 3         Parliament House          Mortuary, Sydney and Necropolis Railway Stations       12,548 13 7         Royal Mint          Government House          Image: Construction of the second sec						
Parliament House         20,317       12       3         Mortuary, Sydney and Necropolis Railway Stations         12,548       13       7         Royal Mint          11,677       0       1         Government House         10,740       0       0			16,923 3 4		)	
Mortuary, Sydney and Necropolis Railway Stations       12,548       13       7         Royal Mint         11,677       0       1         Government House         10,740       0       0	Sundry Works and Services—		20.317 12			
way Stations          12,548         13         7           Royal Mint           11,677         0         1           Government House           10,740         0         0	Mortuary, Sydney and Necropolis B			A MARKEN SCO		
Royal Mint           11,677         0         1           Government House           10,740         0         0	way Stations					
Government House 10,740 0 0	Royal Mint					
Carried forward £ 55,283 5 11 5,312,771 7 8 100,717,610 5	Government House		10,740 0 0			
	Curried forward	£	55,283 5 1	1 5,312,771 7	8 100,717,610 5	
	Carrieu forward	2	00,000 0 1			

## REPORT, 1913-14.

# Appendices.

203

## APPENDIX M-continued.

## General Loan and Railways Loan Accounts-Net Expenditure-continued.

Londrar Mount and Hallways L	and moodune.	5-110	L' Expenditure-oc	munueu.
Head of Service.		Am	nount.	Total.
	£	9 1	e	1 0 1
Brought forward	×× 0.00	s. d. 5 11		d. £ s. d. 8 100,717,610 5 8
MISCELLANEOUS—continued.	. 00,200	0 11	0,012,771 7	0 100,111,010 0 8
Public Buildings and Sites—continued.	1			
Sundry Works and Services—continued	1			and the second second
"Hill View," Governor's Country Resi	-		A PARTY AND	and the second
dence	800	0 0		· ·
Central Electric Light Station - Plant. &c	11 556			
Governor Phillip's Statue—Foundation	s 997 1			
Buildings, Martin-place	10 1			and the second
Mercantile Explosives — Purchase o	f	т		
Launch	614	7 4	North States	
Board of Exports-Increased facilities	, OII	, T	A CONTRACTOR OF THE OWNER	
for handling Grain, &c.	1.874	2 0		
Compensation, Sale, or Lease, Mining Act	5 150		Land Barrish Salar	
Land, Neild Avenue, Paddington, Act	3,100	0 0	THE NEW MUS	
No. 23 of 1909		0 0	A CONTRACTOR OF THE	
Waterside Workers' Institute	0.000			
Royal Naval House	4.750	0 0		
Government Printing Office, Building and	1,100		•	A market program at
Machinery	The state was needed and	9 0		
Colonial Stores		$   \frac{9}{0}   \frac{0}{0} $		
Land, Phillip and Bridge streets		$ \begin{array}{ccc} 0 & 0 \\ 0 & 0 \end{array} $	A DECEMBER OF	
Board of Health-Disinfecting Station,	20,000	0 0		
and Machinery		3 9	A DESCRIPTION OF THE OWNER	
Motor Garage, and Timber Yard, Cum-	1,404	5 9		A show we have a second of
berland Street	201 1	6 1	A CONTRACT LANG	
Electrical Workshops	391 1			and the second s
New Store Depât at Teichhault		5 5	101015 10	S.Mannard S.
rea store Depot at Leichnardt	6,987	7 0	194,915 10 3	
Harbours and Rivers Navigation-	1			_ 5,507,686 17 11
Improvements to Harbours and Rivers	3 706 994 1	5 9		0
Wharfs, Docks, and Appliances, &c	1,816,817	5 3		The state of the second
, and reprances, ac	1,010,017	0 10	5 502 710 5 -	all're mare a
Less transferred to Sydney Harbour Trust			5,523,742 5 1	
fully fully fill bour frust	• ••••••••	•	901,430 11 2	
Roads and Bridges—				4,622,311 13 11
Roads—Ordinary			149 001 5 0	
Bridges	•••••••••	•	142,921 5 3	
Punts	••••••••	•	1,699,050 10 3	the second second
	*********	•	20,657 4 8	1 869 690 0 0
Darling Harbour Wharves Resumptions-				1,862,629 0 2
(Balance transferred to Sydney Harbour				
Trust, &c.)-Miscellaneous				53,314 7 7
Immigration				
Total State Services			********	569,930 0 0
COMMONWEALTH SERVICES	**********		·····	113,333,482 5 3
Construction of Telegraph and Telephone				The constant of the former
lines	1,297,582 7	1		THE REAL PROPERTY IN
Post and Tolograph Off	1,257,362 7 464,262 7	$\begin{vmatrix} 1\\ 3 \end{vmatrix}$		property and the start.
Fortifications and Defense West	1,457,536 0		/	1 11 K
Lighthouses	144,288 5			and and a stand of and
Customa Buildinga	48,879 7			The Providence of the second
Ougranting Buildings	40,079 7 18,098 13			Partition of the second
Quarantine Buildings, &c				ALL SALES
Government Dockyard—Cockatoo	502,816 8	5		A SIL IN A SILVER AND A
Naval Victualling Stores, Darling Har-	26 150 0	0		and the second
bour	26,450 0	0		
PUPLIC WODKS OUTPUSS			3,959,913 9 3	
PUBLIC WORKS, QUEENSLAND (prior to				
separation from New South Wales		•		
on 10th December, 1859)-				
Public Works and Buildings	29,455 15	4		
Harbours and Rivers	5,585 13	2		
Roads and Bridges	14,814 0	0		A She was a second
And the second se			49,855 8 6	
		-		4,009,768 17 9
				.,,
Total, all Works, and Services			e e	117,343,251 3 0
RENEWAL OF LOANS			•••••• æ	
			*******	19,170,934 2 3
Grand Total				100 514 105 5
utanu i Utal see ,		- x - 16	•••••• £	136,514,185 5 3

### APPENDIX N.

### DEFAULTERS, 1913-14.

Name.	Position.	Department.		Defleiency.	Punishment or Result.
Traine.	rosition.	Departament.	Amount.	Repaid.	
Berry, Harold	Night Officer, Bankstown.	Railways	£ s. d. 196 1 9	Guarantee Fund, £7 15s. 11d. from salary due, £88 5s. 10d.	Warrant issued but not executed.
Higgins, Jos	Conductor	Tramways	22 0 9	written off. £2 6s. deducted from wages due, £19 14s. 9d. to be written off.	Sentenced to 12 months' imprison- ment.
Ryan, P. J	Assistant Crown Lands Agent, &c., Bathurst.	Lands	237 8 11	Paid from Treasury Guarantee Fund.	Sentenced to 18 months' imprison- ment; suspended under First Offenders Act. Dismissed.
Scott, R. S. H		Aborigines Protec- tion Board.	<b>3</b> 2 11 10	Deducted from money due.	Sentenced to 6 months' imprison- ment : suspended under First Offenders Act.
Dowd, J. V		Lands	4 1 5	Amount repaid	Dismissed.
Reidy, W	Timekeeper, Mus- wellbrook to Merriwa Railway Construction.		629	£1 10s. from arrears of salary, £4 12s. 9d. from Treasury Guarantee Fund.	Deceased.
Bishop, E. P		Wellington Hospital	102 14 7		Sentenced to 6 months' imprison- ment; suspended under First Offenders Act.
Seale, A. R	Paymaster, D.W.O. Newcastle.	Works	1,327 4 9	Restitution made	Dismissed, but no further action taken.
Watts, W. P		Works	16 7 1	Restitution made	

# APPENDIX O.

# COUNTRY TOWNS WATER SUPPLY AND SEWERAGE WORKS.

## INSTALMENTS OUTSTANDING ON 30th JUNE, 1914.

	Capital Debt	Prin	cipal.	Annual Repa Instalm		Over	due Instalm	ents.
Municipality.	as Gazetted.	Paid off to 30th June, 1914.	Outstanding at 30th June, 1914.	Amount Payable.	Due Date.	Interest.	Principal.	Total.
S. F. March 1		WAT	ERWORKS.					
Albury         Armidale       Original works         Balranald       Original works         Bathurst       Original works         "       Additional ,         Berry       Original ,         Bowral       Bowral         Cobar       Further additional works         Corowa       Additional plant         "       Further additional works         Gundgai       Original works         "       Additional ,         Gunnedah       Hillgrove         Junee       Junee         Moss Vale       Mudgee         Mudgee       Additional works         Murwillumbah       Warren         Warren       Original works         Wentworth       Totals       ź	$517  14  0 \\ 3,969  3  4 \\ 4,000  0  0$	$\begin{array}{cccccccccccccccccccccccccccccccccccc$	$\begin{array}{cccccccccccccccccccccccccccccccccccc$	$ \begin{array}{cccccccccccccccccccccccccccccccccccc$	31 Dec 30 June 31 Dec 31 ,, , , , , , , , , , , , , , , , , ,	$\begin{array}{cccccccccccccccccccccccccccccccccccc$	$ \begin{array}{c} \pounds \   {\rm s.} \   {\rm d.} \\ 439 \   6 \   {\rm d.} \\ 378 \   {\rm l.l} \   4 \\ 189 \   {\rm l.2} \   5 \\ 118 \   {\rm l0} \   2 \   5 \\ 0 \   15 \   7 \\ 7 \   6 \   4 \\ 375 \   4 \   3 \\ 355 \   8 \   1 \\ 26 \   11 \   3 \\ 13 \   16 \   7 \\ 13 \   16 \   10 \\ 15 \   8 \   9 \\ 400 \   15 \   5 \\ 162 \   5 \   9 \\ 400 \   15 \   5 \\ 162 \   5 \   9 \\ 400 \   15 \   5 \\ 162 \   5 \   9 \\ 183 \   1 \   0 \\ 7 \   12 \   11 \\ 130 \   7 \   2 \   11 \\ 130 \   7 \   2 \   11 \\ 26 \   10 \   5 \\ 184 \   10 \   4 \\ 252 \   18 \   16 \   2 \\ 184 \   10 \   4 \\ 425 \   2 \   1 \  1 \\ 4 \   4 \   8 \   9 \\ 7 \   8 \   9 \\ 111 \   17 \   6 \\ \end{array} $	$\begin{array}{cccccccccccccccccccccccccccccccccccc$
Total Overdue, 30th June, 1914					£	26,572 4 0	3,491 6 9	80,063 10 9
	-	SEWEI	RAGE WORK	KS.				
Hay Original works Parramatta	£ s. d. 22,040 6 5 66,010 9 4	£ s. d. 237 14 2	£ s. d. 22,010 6 5 65,772 15 2	£ s. d. 796 19 6 2,386 17 10	27 Oct 31 May	£ s. d. 3,954 19 10 1,702 0 11	$ \begin{array}{cccccccccccccccccccccccccccccccccccc$	£ s. d. 4,186 7 9 1,786 17 10
Totals£	88,050 15 9	237 14 2	87,813 1 7	3,183 17 4				F 072 5 7
Total Overdue, 30th June, 1914	*****	****		* * * * * * * * * * * * * * *	· · · · · · · · £	5,657 0 9	316 4 10	5,973 5 7

205

# APPENDIX P.

# WATER TRUSTS.

# (Transferred on 1st July, 1913, to Commissioner for Water Conservation and Irrigation.)

Instalments Outstanding on 30th June, 1914.

		Pri	ncipal.	Instalments Pa	vable	0	
Trust.	Gazetted Debt.	Paid off to	Outstanding	How	Jab10.	Overdue Instal	ments.
		30th June, 1914.	at 30th June, 1914.	payable. Ai	nount.	Interest. Principal.	Total.
Algudgerie Creek Weir Wate	£ s. d.	£ s. d	£ s. d.	£	s. d.	£ s. d. £ s. d	£ s. d.
Trust	742 10 (	121 14 4	620 15 8	Quarterly 1	4 9 10	642858	
Baroma Bore Water Trust .	3,741 11 9	170 12 1	<b>3,</b> 570 19 8	do 5	5 13 9	71 4 4 40 3 2	2 111 7 6
Boobora Bore Water Trust .	4,515 16 9	379 16 11	4,135 19 10	do 6'	7 4 3	41 7 2 25 17 1	67 4 3
Bourbah Bore Trust	. 1,194 7 6	73 15 2	1,120 12 4	do $\dots \begin{cases} 12 \\ *28 \end{cases}$	$\left\{ \begin{array}{ccc} 7 & 15 & 6 \\ 3 & 0 & 0 \end{array} \right\}$	$\left.\begin{array}{c} 20\ 10\ 6\\ 178\ 17\ 9\end{array}\right\}_{105\ 14\ 9}$	305 3 0
Bullatale Creek Water Trus	t 2,107 11 10	177 5 0	1,930 6 10			19 6 1 12 1 3	31 7 4
Collymongle Bore Water Trus	Barrie Ross	•••••••••	1,023 14 6	do 2		$\begin{array}{c ccccccccccccccccccccccccccccccccccc$	173 19 3
Condobolin West Weir Wate Trust	r 691 14 7	62 3 4	629 11 3	11.000	5 11	6 5 11 4 0 0	10 5 11
Euraba Bore Water Trust- Additional Works	132 0 0	791	124 10 11	do 1	19 4	1 4 11 0 14 5	1 19 4
Four Posts Bore Water Trust- Additional Works	108 2 11		108 2 11	do 1	12 3	3 4 11 1 11 8	4 16 7
Kiga Bore Water Trust— Original Works	5,658 3 1	997 8 8	4,660 14 5	do 84	4 4 4	46 12 2 37 12 2	
Additional Works	195 5 11	16 9 1	178 16 10			10     12     2     3,     12     2       1     15     9     1     2     5	84 4 4 2 18, 2
Little Merran Creek Water Trust	3,329 8 0	65 10 7	3,263 17 5			35 2 2 34 0 0	
Lyndhurst Water Trust	233 19 11	36 4 8	$197 \ 15 \ 3$	do 3	9 8	1 18 10 5 0 6	99 2 2 6 19 4
Munna Munna Bore Water Trust	1,138 10 0		1,138 10 0	do { 16			
Mungyer Bore Water Trust- Original Works	3,858 16 2	437 5 5	3,421 10 9			9 0 0 ) 4 4 4 23 4 4	
Three Corners Bore WaterTrust	1,530 4 4	412 5 10	1,117 18 6 H				57 8 8 289 18 4
Tycannah Bore Water Trust	3,142 12 5	375 0 10					93 11 0
Walgett Bore Water Trust- Original Works	2,409 0 9	393 0 10	2,015 19 11			$ \begin{array}{cccccccccccccccccccccccccccccccccccc$	
Welbondonga Bore Water Trust—				(*19	0 0 1	900)	
Additional Works	305 17 3	22 4 11	283 12 4	do 41	1 0 2	2 16 9 1 14 3	4 11 0
Totalsf	36,059 7 8	3,748 6 9 3	2,311 0 11	686	0 6		
		Total overdue	e 30th June, 191		£ 923	0 5 640 19 5 1,5	63 19 10
and the second s						1,0	10 10

\* Instalment on account of water supplied by the Crown to the Trust.

# APPENDIX Q.

### MISCELLANEOUS SERVICES

ON WHICH REPAYMENTS BY INSTALMENTS ARE MADE.

## Amounts outstanding on 30th June, 1914.

Service.	Date of Advance.	Amount Advanced.	Annual Repayments.	Authority, and Source of Payment.	Instalme Principal and Due to 30th June, 1914.	Interest-	Balance of Principal outstanding on 30th June, 1914.	Particulars.
Cost of construction of Dam across Queen Charlotte Vale Creek, at Caloola. L. Edgley.	1899	$\begin{array}{cccccccc} \pounds & \text{s. d.} \\ 572 & 16 & 2 \\ 80 & 0 & 0 \\ 138 & 9 & 8 \end{array}$	£ s. d. 31 18 6 payable half- yearly.	Revenue Votes, Works Depart- ment.	£ s. d. 424 1 3	£ s. d. 235 2 6	£ s. d. 718 9 8	Agreement to pay 5 per cent. on cost of construction (allowed at £718 9s. 8d.), fixed at £31 18s. 6d. per annum, payable half-yearly.
Improvements to Sydney Sports Ground—Trustees.	<pre>9th June, 1902 19th ,, 1903</pre>	$1,000  ext{ 0 } 0  ext{ 0 } 0  ext{ 500 } 0  ext{ 0 } 0$		Revenue Votes, Works Depart- ment.	$1,000  ext{ 0 } 0  ext{ 0 } 0  ext{ 500 } 0  ext{ 0 } 0$		$1,000  ext{ 0 } 0  ext{ 0 } 0  ext{ 500 } 0  ext{ 0 } 0$	Trustees agree to repay £1,500 in such amounts as may be possible after meet- ing working expenses, commencing 1st September, 1912.
Goodwood Island and Iluka Ferry approaches, Har wood Shire Council.		287 0 0	57 8 0	Public Works Account.	172 4 0	114 16 C	172 4 0	To be paid off in five years, without interest.
Pilliga Shallow Bores Nos. 1, 2, 3.	, 30th Oct., 1912	. 481 10 0	55 0 0	Public Works Account.	82 10 0	22 10 0	481 10 0	Quarterly instalments of £1 5s. to be paid by each of eleven settlers till bores taken over by Trust under Water and
Bowning Tank, R. Stear and J. and D. Pegrem.	r 24th June, 1910	60 0 0	580	Public Works Account.	27 0 0	21 12 0	0 47 5 2	Drainage Acts, 1902-6. To be paid off in fifteen years; 4 per cent. interest.
Board of Fire Commis sioners, additions to stations, &c.		4,989 3 5		Public Works Account.	763 19 3	450 14 10	017,947 5 9	To be paid off when loan is arranged; $3\frac{1}{2}$ per cent. interest from dates of advances.
Wentworth Irrigation Area advances to settlers.	, 27th August, 1912, to 27th June, 1913. 25 June, 1914	1,000 0 0 1,000 0 0	·····	Revenue Vote, Agriculture Dept.	89 6 3	76 2	3 1,980 0 0	To be paid off between 1st January, 1915, and 30th June, 1919; 5 per cent. interest.
Shallow Bore, Narrab District, H. Goulter.	ri 16th June, 1913	120 10 0	24 2 0	Revenue Vote, W. C. & I. Com	. 24 2 0	12 1	0 108 9 0	To be paid off in five years by half-yearly instalments, without interest.
Shallow Bore, Narrab District, F. G. Ison.	ri 30th June, 1914	143 2 6	28 12 6 and collection fee £1 p.a.		. 14 16 3		143 2 6	To be paid off in five years, by half-yearly instalments, without interest.

### MISCELLANEOUS SERVICES

# ON WHICH REPAYMENTS BY INSTALMENTS ARE MADE-continued.

Amounts outstanding on 30th June, 1914—continued.

	Service.	Date of	Amount	Annual	Authority, and	Instalm Principal an	ents of d Interest—	Balance of Principal	
		Advance.	Advanced.	Repayments.	Source of Payment.	Due to 30th June, 1914.	Paid to 30th June, 1914.	outstanding on 30th June, 1914.	Particulars.
Shallow Distri worth	ct, W. G. Illing.	27th Feb., 1914	£ s. d. 197 9 11	£ s. d. 39 10 0 and collection fee £1 p. a.	Revenue Vote, W. C. & I. Com.	£ s. d. 20 5 0	£ s. d.	£ s. d. 197 9 11	To be paid off in five years by half-yearly instalments, without interest.
	v Bore, Narrabri ct, F. A. Cant.	12th Nov., 1913	112 11 5	22 10 4	Revenue Vote, W. C. & I. Com.	22 10 4		112 11 5	To be paid off in five years, by half-yearly instalments, without interest.
	Bore, Narrabri, ct, J. C. Finn.	5th Nov., 1913	136 15 10	27 7 2	Revenue Vote, W. C. & I. Com.	27 7 2		136 15 10	To be paid off in five years, by half-yearly instalments, without interest.
Road,	Municipalities of — chhardt	25th March, 1914	16,929 12 2	523 1 4	Public Works Account.	523 1 4			To be paid off in seven yearly instalments, without interest.
	nandale ersham			686 3 10 1,209 5 2	······	686 3 10	686 3 10	16,243 8 4	

Appendices. 207

# APPENDIX R.

### DRAINAGE TRUSTS.

Instalments outstanding on 30th June, 1914.

		Prir.	cipal.	Instalment	s payable.	Outst	anding Instalm	ients.
Trust.	Gazetted Debt.	Paid off to 30th June, 1914.	Outstanding at 30th June, 1914.	How payable.	Amount.	Interest.	Principal.	Total.
	£ s. d.	£ s. d.	£ s. d.		£ s. d.	£ s. d.	£ s. d.	£ s. d.
Belongil Swamp Drainage Trust	1,496 0 0	44 14 6	1,451 5 6	Quarterly	22 5 4	14 10 3	7 15 1	22 5 4
Big Swamp Drainage Trust	5,597 12 8	• •••••••	5,597 12 8	do	. 88 15 7	728 3 4	490 6 3	1,218 9 7
Brundee Swamp Drainage Trust	980 11 4	32 9 3	948 2 1	do	. 21 14 5	37 17 5	5 11 4	43 8 9
Curl Curl Lagoon Drainage Trust	4,125 0 0		4,125 0 0	do	. 61 7 11	<b>342</b> 4 0	300 9 0	642 13 0
Cudgera Drainage Trust	3,439 19 11		3,439 19 11	do	. 51 4 0	137 1 11	67 14 1	204 16 0
Grahamstown and Camp Vale Swamps Drainage Trust	14,317 14 (	5 8 <b>0</b> 6 11 0	13,511 3 6	do	. 213 2 1	135 2 3	77 19 10	213 2 1
Lavender Swamp Drainage Trust		3	1,296 9 8	do	. 17 16 2	82 13 8	41 19 6	124 13 2
Moobal and Crabbe's Creek Swamp Drainage Trust		7	9,208 7 7	do	. 137 1 2	536 7 9	323 0 4	859 8 1
Nelson's Plains Drainage Trust	150 0 8	5 107 2 8	6 42 18 (	do	. 4 11 8	3 0 8 7	4 3 1	4 11 8
Newrybar Swamp Drainage Trust	11 495 10 4	ß	11,435 10 (	do	. 170 4 1	567 17 (	) 283 3 (	5 851 0 5
North Casino Swamp Drain- age Trust	5,506 10	9	5,506 10 \$	do	. 81 19 2	2 46 8 10	401 1 (	3 447 10 4
Robb Drainage Trust	760 4 4	4 18 16 4	741 8 (	) do	11 6 3	3 78	3 3 18 (	) 11 6 3
Shark Swamp Drainage Trust	3,111 15	1 185 5 10	) 2,926 9 ;	3 do	. 46 6 4	4 59 15	9 125 9 (	0 185 4 9
Totals	61,425 16	9 1,194 19	60,230 17	5				
Total over	iue 30th June,	1914			•	2,695 19	0 2,132 10	5 4,828 9 5

# Appendices.

## REPORT, 1913-14.

209

# APPENDIX S.

Comparative Statement of Balances of STORES, &c., ON HAND AT LAST and PREVIOUS STOCK-TAKINGS, as disclosed by the Returns of the various Departments, supplied in terms of the Audit Ac

Department.		1912-13.	1	1913-14.		
-Separemente.	Date of Stock-taking	Value of Stock.	Date of Stock-taking.	Value of Stock.	Increase.	Decrease.
is Excellency the Governor :		OVERNMENTAI £ s. d. 6 7 8	1	£ s. d Return not fur		£ s. 6 7
xecutive and Legislative :— Legislative Assembly Parliamentary Library Parliamentary Standing Committee Legislative Council Total, Executive and Legislative	Mar. 31 ,, 31 ,, 31 ,, 31	5 10 2	Mar. 31 ,, 31 ,, 31 ,, 31 	31 14 2 1 7 9 2 15 5 22 17 5 58 14 9		1 1 4 2 1 15 6 19
Auditor-General Police Hospitals for Insane. Reception House, Darlinghurst Inspector-General of Insane Master-in-Lunacy Coast Hospital Abattoirs. Government Asylums	,, 28 Mar. 31	2,824 10 8	Mar. 31 ,, 31 ;, 31 Feb. 28 ,, 28 Mar. 31 Dec. 31 Mar. 31 Dec. 31 Mar. 31 Mar. 31 ,, 31 ,, 31 ,, 31 ,, 31 ,, 31 ,, 31	$\begin{array}{rrrrrrrrrrrrrrrrrrrrrrrrrrrrrrrrrrrr$	1,096 16 10         296 15 0         27 15 2         29 0 7         760 4 11         13 19 2         563 7 10         270 12 11         3,058 12 5	16       7         0       4         21       11         1       2         2       13         26       12         1       2         26       12         1       2         69       12
Stamp Duties         Land and Income Tax         Government Printer         Navigation         Resumed Properties         Explosives         Stores Supply Committee         State Clothing Factory         J         Total, Treasurer and Secretary for         Finance and Texdo	une 30	$\begin{array}{cccccccccccccccccccccccccccccccccccc$	,, 31 June 30 Mar. 31 June 30	31 14 11 7 3 5 26 14 4 27,820 15 8 3,486 6 1 767 4 8 337 4 5 19,911 5 10 3,954 16 2 56,343 5 6	6 1 6 10,849 2 11 1,465 4 8  64 5 3 4,427 6 10  16,912 1 2	8 8 10 3 2 6  191 19 11  3,706 4 0 3,909 15 3
District Court District Court Prisons generally Court of Industrial Arbitration	de Labour ar. 31	5 17 9 7 16 11 14,175 15 11 and Industry. 26 15 8	,, 31	$87   7   5 \\ 9   11   0 \\ 17   8   7 \\ 6,288   5   1 \\ 22   1   5 \\ 6,424   13   6$	3 13 3 9 11 8 2,112 9 2  2,125 14 1	55 1 9  4 14 3 59 15 0
Total Secretary for Level	, 31 	317 5 2	,, 31 	4,206       16       7         322       7       3         4,529       3       10         0,296       18       10		200 19 2 200 19 2

### APPENDIX S-continued.

Comparative Statement of Balances of STORES, &c., ON HAND, &c.-continued.

L'Externa de la company		1912-13.	1	913-14.		Destruction
Department.	Date of Stock-taking.	Value of Stock.	Date of Stock-taking.	Value of Stock.	Increase.	Decrease.
Brought forward (Governmental)		£ s. d. 82,540 7 6		£ s. d. 100,296 18 10	£ s. d. 22,010 1 4	£ s. d 4,253 10 (
inister for Public Works : Government Dockyard (Ledger Balance only)		rred to Common	wealth.			
General Depôt (Murray-street) (Ledger Balance only) Architect's Yard (Ledger Balance only) Stationery, &c.	" 31… June 30…	$\begin{array}{cccccccccccccccccccccccccccccccccccc$	Mar. 31 ,, 31 June 30 Mar. 31	$\begin{array}{cccccccccccccccccccccccccccccccccccc$	$ \begin{array}{cccccccccccccccccccccccccccccccccccc$	15,662 0 56,131 8
Railway Construction (Ledger Balance only) Newcastle District Works Office (Ledger Balance only) Ballina (Ledger Balance only)	,, 31	26 0 0	,, 31 ,, 31	14,490 6 7 820 11 3	14,464 6 7 	81 5
Long Bay Penitentiary		213,209 11 5	,, 31	36 15 0 166,341 0 5	25,006 2 11	71,874 13 1
Total, Public Works Department						]
ublic Instruction :	, 31 Mar. 31 , 31 , 31 , 31 , 31 , 31 , 31 , 31	$\begin{array}{cccccccccccccccccccccccccccccccccccc$	", 31 ", 31 ", 31 ", 31	$\begin{array}{cccccccccccccccccccccccccccccccccccc$	$\begin{array}{cccccccccccccccccccccccccccccccccccc$	44 8
Total, Public Instruction		E 16,805 18 10		£ 22,637 2 8	5,881 13 3	50 9
Labour and Industry :— Labour Depôt—Randwick Government Agricultural Training Farm (Pitt Town) Scheyville State Labour Bureau—Head Office Industrial Registrar. Chief Inspector of Factories Examiner, Gas Act	, ,, 31 ,, 31. ,, 31.	313 4 4 24 7 6	,, 31 ,, 31	$\begin{array}{cccccccccccccccccccccccccccccccccccc$	$\begin{array}{c} & & & & \\ & & & & \\ & & & & \\ & & & & $	24 2 14 5
Total, Labour and Industry		£ 530 17 7	· · · · · · · · ·	£ 575 4 2	82 15 1	38 8
Secretary for Agriculture : — Head Office. Hawkesbury Agricultural College. Wollongbar Experiment Farm Wagga Vagga Experiment Farm Bathurst Experiment Farm Bathurst Experiment Farm Cowra Experiment Farm Vanco Experiment Farm Vanco Experiment Farm Vanco Experiment Farm Nyngan Demonstration Farm Hunter Valley Viticultural Station Howlong Viticulture Station Stock and Brands Branch Botanic Gardens Nursery Garden, Campbelltown Government Domains Garden Palace Grounds Centennial Park Sundry other Farms Forestry Department Total, Agriculture.	· , , 31. ·	$\begin{array}{cccccccccccccccccccccccccccccccccccc$	$\begin{array}{cccccccccccccccccccccccccccccccccccc$	$\begin{array}{cccccccccccccccccccccccccccccccccccc$	$\begin{array}{c} 15 12 5 \\ 0 1 8 \\ 129 2 1 \\ \hline \\ 7 3 8 \\ 29 17 8 \\ 29 17 8 \\ 29 17 8 \\ 14 0 2 \\ 401 2 2 \\ \hline \\ 8 1 1 \\ 3 2 11 \\ \hline \\ 4 15 0 \\ 10 6 7 \\ \hline \\ 0 \\ \hline \\ 0 \\ \hline \end{array}$	5 11 5 11  18 0  28 7 31 15  2 1 62 14 23 11
Secretary for Mines : Head Office	Mar. 31	20 19	3   Mar. 31	25 10	5 4 11 2	2
Total, Governmental		£ 314,923 1	1	£ 292,142 16	8 53,608 18 10	0 76,389
The factor is a start of the second		NESS UNDER				
				1,484,197 7	9 528,787 12	0
Chief Commissioner for Railways :	Mar. 31		the second se			
Railways and Tramways (Ledger Balances) Metropolitan Board of Water Supply a Sewerage	na ,, 31	42,004 15	2 ,, 31	43,603 13		
Railways and Tramways (Ledger Balances) Metropolitan Board of Water Supply a Sewerage Hunter District Water Supply and Sewera Beard	na ,, 31 ge ,, 31		4 ,, 31	5,901 7	8 163 18	4
Railways and Tramways (Ledger Balances) Metropolitan Board of Water Supply a Sewerage	na ,, 31 ge ,, 31 ,, 31	42,004 15 5,737 9	4 ,, 31 7 June 30	5,901 7	$\begin{array}{c}8 & 163 & 18\\1 & 2,115 & 2\end{array}$	4

Ner.

### APPENDIX T.

### VALUE OF PLANT.

On hand, 31st March, 1914, in Departments other than Business and Industrial Undertakings.

(As disclosed by returns furnished under Treasury Regulation No. 85.)

Department.	Value.	Department.	Value.
Premier         Immigration and Tourist Bureau         Colonial Secretary         Police         Master in Lunacy         Bureau of Statistics         State Hospitals and Asylums         Hospitals, etc., for Insane         Aborigines' Protection Board         Fisheries.         Dental Board         Total         Total         Stores Supply Committee.         Explosives         Government Printing Office         Resumed Properties Department         Navigation         Total         Department of the Attorney-General and of Justice         Comptroller-General of Prisons         Minister for Public Works         Railway Works         District Works Offices         Water Supply         Sewerage         Sundry Works         Tranways         Total	$\begin{array}{c} & \\ & 43,839 & 9 & 0 \\ & 487 & 18 & 10 \\ & 850 & 0 & 0 \\ & 14,234 & 6 & 10 \\ & 84,836 & 5 & 7 \\ & 10,637 & 19 & 4 \\ & 6,199 & 19 & 0 \\ & 150 & 0 & 0 \\ \hline & 161,235 & 18 & 7 \\ & & & & \\ \hline & & & & \\ & & & & \\ & & & &$	Public Instruction—         Furniture Workshops.         Hurlstone Agricultural High School         Technical Education Branch.         Technological Museum         Girls' Industrial School, Parramatta.         Gosford Farm Home for Boys.         Mittagong Farm Home (Live Stock)         National Art Gallery         Total.         Labour andğindustry—         Labour Depôt, Randwick         Labour Farm, Scheyville         Gas Examiner's Office         Total         Department of Agriculture—         Experiment Farms         Hawkesbury Agricultural College         Botanic Gardens, &c.         Inspectors of Stock         Director of Forests         Miscellaneous         Total         Grand Total	$\begin{array}{c} \pounds \text{ s. d.} \\ 2,854 5 7 \\ 970 6 7 \\ 30,046 9 5 \\ 1,215 5 11 \\ 1,832 14 11 \\ 435 12 6 \\ 1,242 13 0 \\ 1,184 14 2 \\ \hline 39,782 2 1 \\ \hline \\ 2,946 0 0 \\ 5,530 2 3 \\ 876 12 0 \\ \hline \\ 9,352 14 3 \\ \hline \\ 9,352 14 3 \\ \hline \\ 46,603 5 6 \\ 17,669 17 9 \\ 2,815 5 11 \\ 2,259 0 9 \\ 1,550 2 6 \\ 2,045 2 0 \\ \hline \\ 72,942 14 5 \\ \hline \\ 1,126,879 6 10 \\ \hline \end{array}$

## APPENDIX U.

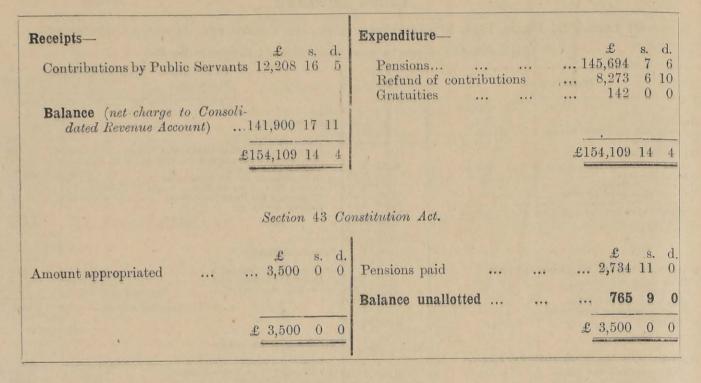
PENSION LIABILITY at 30th June, 1914.

Account.	Authority.	Payable from—	New Pensions.	Lapsed Pensions.	Annual Rate as at 30th June, 1914.
Public Service Superannuation Ac-	Act No. 8 of 1903	Consolidated Revenue Fund	£ s. d. *8,451 15 10		£ s. d. 141,399 17 0
4th Schedule—Superannuated Officers (Schedule 8).	Act No. 32 of 1902	",	Nil.	195 8 4	2,644 10 0
" Judges	Act No. 35 of 1900 and Act No. 32 of 1902.	· "	. Nil.	Nil.	3,610 0 0
" Supplement—Military Officers and Widows of Pilots.	And Street B. Commission	"	. Nil.	200 0 0	432 7 6
Schedule C-Stipends to Clergy	Constitution Act	,,,,,,,,,,,,,,,,,,,,,,,,,,,,,,,,,,,,,,,	. Nil.	Nil.	350 0.0
Superannuation Act Repeal Act of 1873.	36 Vic. No. 29	y	. Nil.	Nil.	116 11 0
Police Superannuation and Reward Fund.	Act No. 28 of 1906	and balance from Consolidated	, 6,974 0 5 1	4,136 9 6	54,648 19 10
Sir Henry Parkes' Family Grant	60 Vic. No. 3	Revenue. Consolidated Revenue Fund	. Nil.	30 0 0	150 0 0
Grant to Mrs. J. R. Dacey	Annually voted	,,	. 100 0 0	Nil.	100 0 0
Supplement to Schedules-Other Pensions and Allowances.	»» ···	,,	. Nil.	65 0 0	405 12 6
Anothe and Anowances.		Total	8 15,525 16 3	14,246 16 0	203,887 17 10

\* Exclusive of amount payable by the State on account of persions to officers who were transferred to Commonwealth.

† Exclusive of those returned as "lapsed' by the Commonwealth.

## Public Service Superannuation Fund, 1913-14.



Police Superannuation and Reward Fund, 1913-14.

Receipts— Deductions from Salaries of Police Force, Fines, &c	35,063	0	6 0	Gratuities £ s. d. Miscellaneous £ s. d. Funeral Expenses and Medical Fees 147 17 6 Refunds of Fines 100 1 11 Refunds of Money and Proceeds of Sales, &c. 16 0 0	£ 57,785 3,298 263 661,347	1 11 19	
Balance brought forward from 1912–13	. 2,799 £67,862		8	Balance carried forward to 1914-15		4	Ę

# Government Railways Superannuation Account, 1913-14.

	Receipts— Balance from 1912-13 Deductions from salaries and emoluments of Officers Proceeds of Policies Refund of insurance premiums on re- transferred policies Refunds of gratuities, &c	61,116 213 5	8 7 7 16	0	Expenditure— Pensions Refunds of Deductions Gratuities Medical Fees, &c. Proceeds of Policies Salaries of Secretary and Actuary Life Insurance Premiums on Policies transferred by Officers to the Chair- man of the Board	$1,322 \\ 3,078 \\ 17 \\ 127 \\ 116$	$     \begin{array}{r}       3 \\       4 \\       0 \\       12 \\       13 \\       13     \end{array} $	1
Balance carried forward to 1914-15 53,782 18								

.

## APPENDIX U-continued.

### PENSIONS.

### ACTUAL PAYMENTS DURING 1913-14.

Under the Constitution Act :         Supreme Court Judges </th <th>£ 2,012 2,734 350</th> <th>11</th> <th>d. 0 0 0</th>	£ 2,012 2,734 350	11	d. 0 0 0
4th Schedule—Under Supplementary Acts :	1,475	16	8
Annual Appropriations :       Widows of Pilots <t< td=""><td><math>50 \\ 444 \\ 535</math></td><td><math>0\\11\\12</math></td><td><math display="block">\begin{array}{c} 0\\11\\6\end{array}</math></td></t<>	$50 \\ 444 \\ 535$	$0\\11\\12$	$\begin{array}{c} 0\\11\\6\end{array}$
Public Service Superannuation Act—No. 8 of 1903— Special Appropriations£133,485 11 1 12,208 16 5Contributions from Officers	145,694	7	6
Superannuation Act Repeal Act of 1873 Sir Henry Parkes Family Grant	$\begin{array}{c}116\\236\end{array}$	11 1	$\begin{array}{c} 0 \\ 7 \end{array}$
Police Superannuation and { Accumulated Funds£27,78517Reward Fund{ Special Appropriation30,00000Government Railways Superannuation Act—Accumulated Funds	57,785 53,155	$\frac{1}{6}$	7 10
Total Pensions paid during year       Paid from Consolidated       £       s.       d.         1913-14         Paid from Contribute        171,441       5       9	£264,590	10	7

tions ... 93,149 4 10)

#### GRATUITIES.

(

From Consolidated Revenue Account :-

Annual Appropriation Act, 1913–14 :	£	3.	à.
Railways and Tramways	8,988	15	5
Public Works	620	16	1
Gratuities and Provisional Allowances-Members and Relatives			
Imperial and State Contingents, South Africa and China (portion			
to be recovered)	676	8	7
Other gratuities provided under Appropriation Act, or paid from			
Advance to Treasurer	23,414	17	2
Under Special Act :	,		
Public Service Superannuation Act, 1903	142	0	
From Accumulated Funds :			
Police Superannuation and Reward Fund	3,395	11	9
Government Railways Superannuation Account	3,078	4	6
	0,0,0		
Total Gratuities paid during 1913–14	240,316	12	6
Total Gratuines paid during 1910-17 2	10,010	10	0

	Sommin, 1010	у-дт.		
	Revenue.	Contributions.	Total.	
Pensions Gratuities	£ s. d. 171,441 5 9 33,842 17 3	£ s. d. 93,149 4 10 6,473 16 3	£ s. d. 264,590 10 7 40,316 13 6	
Total, 1913–14 £	205,284 3 0	99,623 1 1	304,907 4 1	

### SUMMARY, 1913-14.

### APPENDIX V.

### Cases submitted during 1913-14 by Auditor-General under SECTION 15 of Audit Act, 1902, to the ATTORNEY GENERAL and CROWN SOLICITOR, and the OPINIONS obtained thereon.

#### CASE No. 1.

Conditional Purchases-Improvements.

Sir,

Department of Audit, Sydney, 26 September, 1913.

I have the honor to request that you will be good enough to furnish me with your advising in the following matter :---

Section 12 of Act 53 of 1912 provides that the value of Improvements shall be payable to the Crown per annum."

In the event of the applicant selecting to pay yearly it seems to me that the intention of the Act is that the payments be made in advance (as is the case with payments on account of instalments of purchase money and interest) and consequently, that the due date of the first instalment of improvements shall be the same as if the applicant elected to pay in full, viz: "within three months after the determination of such value by the Local Land Board."

I have, &c.,

The Crown Solicitor.

Sir,

JOHN VERNON,

Auditor-General.

Crown Solicitor.

Crown Solicitor's Office, Sydney, 1 October, 1913. I am in receipt of your letter of 26th September last, asking for my advice in regard to Section 12 of the Crown Lands (Amending and Declaratory) Act, 1912.

The section provides that the value of certain improvements shall be payable "within three months after the determination of such value by the Local Land Board, or at the option of the applicant for such holding as aforesaid by not more than four equal yearly instalments, inclusive of interest at the rate of four per centum per annum."

I am now asked to advise whether, in the case of the applicant exercising his option to pay by instalments, the first instalment is payable within three months of the determination of the value by the Local Land Board.

In my opinion the first instalment is payable at the end of twelve months from the Local Land Board's determination of the value,

I have, &c., JNO. V. TILLETT,

The Auditor General.

#### CASE No. 2.

Subject :-- Non-residential Conditional Purchases Appraisements under the Crown Lands (Amendment) Act, 1899.

Sir.

Department of Audit, Sydney, 6 November, 1913.

I have the honor to submit for perusal the accompanying file of papers, in which it will be seen that the Crown Solicitor, in giving an opinion as to the liability in respect of the purchase money of the holder of a Non-residential Conditional Purchase after appraisement, states that :---

The liability is double the capital value appraised by the Board.

whilst Mr. Cannaway, K.C., has given an advising on the same question to the effect that :--

The capital value appraised by the Board represents the full liability.

This Department relies on the legal advice given by the Crown Law Office, and therefore intends, unless directed otherwise, to follow the advising of the Crown Solicitor. Will you be so good as to bring the matter under the notice of the Honorable the Attorney-General.

I have, &c.,

JOHN VERNON,

Auditor-General.

The Crown Solicitor.

Subject :- Non-residential Conditional Purchases Appraisements under the Crown Lands (Amendment) Act, 1899.

Sir,

Crown Solicitor's Office, Sydney, 30 June, 1914. With reference to your communication of the 6th November last, relating to the above matter, I have the honor to inform you that I have, as requested, submitted the question to Mr. Attorney-General Hall, a copy of whose advising thereon will be found herewith.

The papers which accompanied your letter are also returned.

The Deputy Auditor-General.

1 have, &c.

JNO. V. TILLETT, Crown Solicitor.

#### **REPORT**, 1913–14,

### APPENDIX V—continued.

# Copy opinion of the Attorney-General.

### 26 June, 1914.

Appendices.

# Question of liability in respect of purchase money of the holder of a non-residential Conditional Purchase.

With regard to the question raised by the Auditor-General in the attached papers, I am of opinion that the holder of a non-residential conditional purchase, who has applied for re-appraisement under the Crown Lands Act of 1899, and has had the capital value of his land determined by appraisement at a lesser sum than that fixed under section 47 of the Act of 1884, is not called upon to pay a higher sum than that appraised by the Board, less the sum paid and appropriated as purchase money on such conditional purchase.

It would appear impossible to give a full meaning to the language of section 1, subsection 4, of the Act of 1899, which provides that "the balance of purchase money due on a conditional purchase after any such determination shall be the value so determined," and at the same time hold that the provisions of the earlier Act in force, providing that the price to be paid by a non-residential conditional purchaser is to be double that payable by a residential holder. The scheme of the Act of 1899 would appear to contemplate the right of every man, no matter what price might have been originally fixed on his land, to have this price reappraised, and, providing he were thereafter prepared to fulfil the conditions of residence laid down in the later Act, guarantee that he would not be called upon to pay more than the true value of the land as fixed by reappraisement.

There is nothing in the Act to limit its benefits to land previously taken up under residential conditions.

#### DAVID R, HALL,

Attorney-General.

#### CASE No. III.

Department of Audit, Sydney, 30 December, 1913.

### Destination of Fines imposed by the Public Service Board on Officers of the Public Service under the Public Service Act.

As the Treasury appears disinclined to follow the advising of the Crown Solicitor, which has been ootained by the Treasury on two separate occasions, and to share the views held by this Department (which are in accord with the legal advisings) the matter might now be brought under the attention of the Attorney-General with a view of further and independent opinion being obtained.

The blank-cover communication of the Auditor-General of 28th May last, which will be found in the accompanying file of papers, states the case briefly from the standpoint of this Department, the words referred to being as follows :-...

. the salary must be earned and payable before the fine can be satisfied ; therefore, so far as the payment on account of salary was concerned, the operation was final; such being the case, it was manifestly wrong to replace the amount to the Salary Vote, the proper destination of this and similar credits being to the account 'Other Fines, &c., Revenue.'

The foregoing quotation is intended to convey that the fine is not a saving in salary, but that the salary owing was drawn against as a convenient medium of adjustment of the fee.

As it is desirable that the question be settled early, the Auditor-General will be pleased if the case be brought under the attention of the Honorable the Attorney-General at your earliest convenience.

The Crown Solicitor, Sydney.

J. VERNON,

Auditor-General.

Crown Solicitor's Office, Sydney, 6 February, 1914.

Subject :- Disposal of Fines inflicted under the Public Service Act.

With reference to your communication of 30th December last, relating to the above matter, I have the honor to inform you that I have, as requested, submitted the question to Mr. Attorney-General Hall, a copy of whose advising thereon will be found herewith.

Papers herewith.

Sir,

The Auditor-General, Sydney.

I have, &c., JNO. V. TILLETT,

Crown Solicitor.

Crown Solicitor's Office, Sydney, 6 January, 1914.

MEMORANDUM. - Re Disposal of Fines inflicted under the Public Service Act.

The question in this matter is whether fines imposed under the "Public Service Act, 1902," should be treated as credits to the Salary Vote or as revenue and paid to the Vote "Other Fines, &c., Revenue.

The matter is submitted for the opinion and direction of the Attorney-General.

The question was first raised in 1896, when Mr. Crown Solicitor Colquhoun, in an opinion dated 18th April, 1896 (with the enclosed papers), advised that the Fines and Penalties Act did not apply to such fines, and that the Public Service Act itself made no appropriation of same. He was consequently of the opinion that the fines imposed by the Public Service Board were in reality only deductions from

salary, and were not the subject of appropriation. This opinion has been acted on by the Treasury ever since, and such action has caused friction between the Treasury and the Audit Office. The Audit Office contends that "the salary must be earned and payable before the fine can be satisfied; therefore, so far as the payment on account of salary was concerned, the operation was final; such being the case, it was manifestly wrong to replace the amount to the salary vote, the proper destination of this and similar credits being to the account 'Other Fines, &c., Revenue.'"

### APPENDIX V-continued.

The matter was submitted for my opinion, which I gave on 10th June last (with papers). In such opinion I upheld the contention of the Audit Office. I considered that the contention of such Department was sound, and that the deduction made by the paying officer was only a convenient means of collecting the fine. The salary itself had been earned, and was payable. I advised that as a matter of book-keeping the fines should not be credited to the Salary Vote.

The Comptroller of Accounts at the Treasury, however, is not inclined to follow such advising, He has written two or three memoranda, in which he lays particular stress on the fact that I was not asked to advise on "book-keeping." He evidently overlooks the fact that the book-keeping and the legal aspects are bound up together. On 30th July last I confirmed my previous opinion, but the Treasury refuses to follow same, and the Audit Office has asked that the matter be placed before the Attorney-General for his opinion.

S. 64 and S. 20 (2) of the "Public Service Act, 1902,) and Regulations 13, 46 (b), 380, 285, 291, 214, 307, and 188 are the only Sections and Regulations dealing with the question of fines.

JNO. V. TILLETT, Crown Solicitor.

Fines imposed under the "Public Service Act, 1902," should be treated as credits to the vote "Other Fines, &c., Revenue."—WALTER BEVAN, Assistant Law Officer, 24/1/14. Submitted.—J.L.W., Under Secretary, 24/1/14. I concur in the opinions expressed by the Crown Solicitor, and Assistant Law Officer. Advise accordingly.—D.R.H., 2/2/14.

#### CASE No. IV.

Department of Audit, Sydney, 13 June, 1914. Stamp Duties (Amendment) Act, 1914.

Sir,

I have the honor to request that you will be so good as to advise me whether the Commonwealth Government is liable, under the Stamp Duties (Amendment) Act, 1914, to affix duty stamps to their receipts on account of services rendered to the State.

I have, &c., F. A. COGHLAN,

Deputy Auditor-General.

The Crown Solicitor.

Crown Solicitor's Office, Sydney, 16 June, 1914.

Re Stamp Duties (Amendment) Act, 1914.

Sir,

I have the honor to acknowledge receipt of your communication of the 13th instant, asking to be advised whether the Commonwealth Government is liable, under the Stamp Duties (Amendment) Act, 1914, to affix duty stamps to their receipts on account of services rendered to the State; and in reply I have to advise that the Stamp Acts do not impose any obligation upon the Crown, and that the Commonwealth Government is not therefore liable to affix duty stamps to receipts issued by it. See the decision of the High Court of Australia in the Commonwealth v. the State of New South Wales, 3 C.L.R., 807.

I have, &c., JNO. V. TILLETT,

Crown Solicitor.

The Deputy Auditor-General.

#### CASE No. V.

Department of Audit, Sydney, 20 June, 1914.

Re Stamp Duties (Amendment) Act, 1914.

Sir, I have the honor to request that you will have the goodness to advise me whether "General Orders to pay moneys into a bank or to a collector" are liable to stamp duty under the Stamp Duties (Amendment) Act, 1914.

The Crown Solicitor.

I have, &c., F. A. COGHLAN,

Deputy Auditor-General.

Crown Solicitor's Office, Sydney, 22 June, 1914.

Re Stamp Duties (Amendment) Act, 1914.

Sir, I have the honor to acknowledge receipt of your communication of the 20th instant hereon, and in reply beg to advise that in my opinion "General Orders to pay moneys into a bank or to a collector" are not liable to stamp duty under the Stamp Acts.

I have, &c., JNO. V. TILLETT,

Crown Solicitor.

APPENDIX W.

216

The Deputy Auditor-General.

### APPENDIX W.

### DACEY GARDEN SUBURB.

BALANCE-SHEET for 12 Months ending 30th June, 1914.

LIABILITIES.		ASSETS.
Lapital£ s. d.	£ s. d. 95,000 0 0	£ s. d. £ s. d. Cottages at cost
Sundry Creditors—		Land utilised
Tenants 16 0 0		Storm-water Channel 10,911 3 4
Interest 2,556 16 10		Levelling Site, Road Making, &c 12,457 14 1
Rates, &c 20 6 1	Statistica and	Miscellaneous improvements 148 18 7
Contingencies 49 13 5		Funded Stock 100 0 0
Lands Department 1,105 0 0		Sundry Debtors-
	3,747 16 4	Tenants 38 14 0
Sinking Fund in respect of cost of buildings,	402 17 10	Rates
Balance	1,309 2 7	Interest
a strange and the second strange has		Housing Fund Capital Account
		Housing Fund Revenue Account 3,502 8 5
a data a data da		A CARACTER AND A CARACTER
	£100,459 16 9	£100,459 16 9

### PROFIT AND LOSS ACCOUNT.

1914.	£	s.	d.	1913. £ s. d.
June 30 Rates	337	16	6	July 1 Balance from last year
Insurance	41	9	4	1914. June 30 Rent
Management	68	5	1	Interest
Interest	1,984	13	6	
Sinking Fund	305	6	1	
Upkeep of Lawns	129	19	5	
Repairs and Maintenance	6	0	7	
Balance	1,309	2	7	
			-	
1 1 1 1 1 1 1 1 1 1 1 1 1 1 1 1 1 1 1	£4,182	13	1	£4,182 13 1
			_	

The Board have decided to appropriate £486 11s. 2d. of the above profit to the Reserve for Repairs and Maintenance, leaving £822 11s. 5d. to be carried forward.

We have examined the Books and Accounts, and hereby certify that the above Balance-sheet correctly exhibits the transactions of the Board as shown therein.

Department of Audit, 18th August 191

18th August, 1914.

J. McKERN. F. GRIBBEN.

# APPENDIX X<sup>1</sup>.

# BALANCE SHEETS, &c., IN CONNECTION WITH STATE UNDERTAKINGS.

# STATE BRICKWORKS AT HOMEBUSH BAY.

GENERAL BALANCE as at 30th June, 1914.

LIABILITIES.	Land-23 acres 2 roods 1,539	s. d. £ s. d. 5 0
General Loan Account— Establishment Votes.	Less Depreciation at 3 <sup>1</sup> / <sub>3</sub> per cent. per annum 119	14 5 
£ s. d. £ s. d. Expenditure as per Treasury 63,811 13 0 Add unrecouped payments 93 7 2	Plant and Machinery—At cost       19,648         Less Depreciation at 7½ per cent.       1,760	13 7
63,905 0 2 Delivery Votes. Expenditure as per Treasury 13,306 18 9	Patent Kiln No. 1—At cost	
Working Accounts. Consolidated Revenue Account 155 15	Patent Kiln No. 2—At cost	
Special Deposits Account. Credit Balance as per Trea- 1,367 14 10	Patent Kiln No. 3—At cost	$\begin{array}{c ccccccccccccccccccccccccccccccccccc$
Add deposit not credited 42 18 6	Less Depreciation at 2½ per cent. per annum to date	2,987 17 9
Deduct— Interest on Overdraft £1. 4 2	Less Depresention at 21 per cent.	$ \begin{array}{cccccccccccccccccccccccccccccccccccc$
Unrecouped Payments £1,496 12 6 Interest on Capital £2,432 4 9	Less Depreciation at 21 per cent.	$\begin{array}{cccccccccccccccccccccccccccccccccccc$
One-third of 1 per cent. on Loan£257 1 3 4,187 2 8 2,776 9	A Lass Depreciation at 21 per cent.	4 1 10 10
Sundry Creditors         1,883 10 8           As per Purchase Ledger         1,883 10 8           ,, Sales Ledger         80 15 11           ,, Sales Ledger         1,964 6	Patent Kiln No. 7-At cost. (In-	$\begin{array}{cccccccccccccccccccccccccccccccccccc$
Suspense Account— Delivery Repairs accrued 32 12 5 93 12 0	Open Kilns (4)—At cost	2 15 8 2 0 8
Wages       ,,        728       8       7         Salaries       ,,        19       10       0         General Expenses       ,,        5       4       0	Down-draught Kilns (4) —At cost 3,842 Less Depreciation at 2½ per cent.	$\begin{array}{c} \hline & & & \\ \hline & & & \\ \hline 2 & 4 & 1 \\ \hline & & & \\ \hline \\ \hline$
Profit and Loss Accounts— Balance from 1912–13 1,583 11 11 Less Interest charged in Pro-	per annum to date	$\frac{3}{4}$ $\frac{3}{9}$ $\frac{3}{7}$ $\frac{3}{834}$ $\frac{4}{4}$ 0
fit and Loss Accounts in excess of actual payment. 752 19 10	per annum to duto	$\begin{array}{cccccccc} 0 & 6 & 1 \\ \hline 3 & 16 & 8 \end{array}  704 & 3 & 6 \\ \end{array}$
830 12 1 Trading Profit 1913-14£4,053 8 8	Juck No. 2 In the store at 21 per cent.	4 11 3 819 5 5
Less Holiday Wages £1,414 7 2 	Jown-draught Stask 11 per cent.	$ \begin{array}{cccccccccccccccccccccccccccccccccccc$
	Patent Kiln Tramway—At cost 91	5 12 1
	Open Kiln Tramway—At cost	872 10 9 75 11 11
	per annum to date	2 7 0 73 4 11
Last strain and a strain of the strain of the	Less Depreciation at 5 per cent.	26 5 7 78 2 11
	Berrer Sub-station—At cost	$\begin{array}{cccccccccccccccccccccccccccccccccccc$
	Less Depreciation at 2½ per cent. per annum to date	9 9 5 315 8 7
	Less Depreciation at 21 per cent.	$\begin{array}{cccccccccccccccccccccccccccccccccccc$
	Whari at Homebush buy	1,934 12 0 99 1 11
	per annum to date	$\begin{array}{cccccccccccccccccccccccccccccccccccc$
Carried forward £84,796 6	7	

## APPENDIX X<sup>1</sup>—continued.

# STATE BRICKWORKS AT HOMEBUSH BAY-continued.

GENERAL BALANCE as at 30th June, 1914-continued.

LIABILITIES.	ASSETS.	1 1 1 1 1 -			
£ s. d. Brought forward 84,796 6 7		£ s. d.	£ 53,635		ċ
	General Buildings at Works—At cost Less Depreciation at 3 per cent.	7,315 /9 5			
	per annum to date	320 7 7	6,995	1	1
	Office Building at Works—At cost Less Depreciation at 3 per cent. per annum to date	286 18 1 15 0 3			
	Depot Building at Glebe—At cost	1,263 2 10	271	17	1
	Less depreciation at 3 per cent. per annum to date	49 19 5	1,213	3	
	Loose Plant, Barrows, and Tools—At	688 19 5	-,	Ū	
	Less depreciation at 15 per cent. per annum to date	211 12 5	477	7	
	Electric Cranes—At cost Less depreciation at 10 per cent	804 16 4	111		
	motor Lorries (6)—At cost	117 4 2 5,455 16 5	687	12	
	Less Depreciation at 20 per cent. per annum to date	2,569 6 11			
	Punts (4)—At cost Less Depreciation at 10 per cent.	1,682 19 2	2,886	9	1
	per annum to date	376 11 4	1,306	7	1(
	Tram Track from Yard to Wharf—At cost Less Depreciation at 2½ per cent.	1,568 3 4			
and the second second second second second	per annum to date	89 10 11	1,478	12	1
	Boxes for Carrying Bricks—At cost Less Depreciation at 5 per cent. per annum to date	1,534 5 8 180 4 5			
	Motor Car (Wolseley)-At cost	500 0 0	1,354	1	6.0
	Less Depreciation at 40 per cent. per annum to date	300 0 0	000	0	
	Office FurnitureAt cost Less Depreciation at 10 per cent.	196 9 2	200	0	0
in the second	per annum to date	29 8 9	167	0	5
and the second of the second sec	As per Sales Ledger Suspense Account—	••••••	10,071	5	8
	Unexpired insurance premium Rates paid in advance	$\begin{array}{rrrrrrrrrrrrrrrrrrrrrrrrrrrrrrrrrrrr$	00	~	0
	Stock on Hand—as per certificates— Stores and materials at Homebush	1,235 12 2	22	5	0
	,, at Depôt Stationery Unfinished bricks	$\begin{array}{rrrrrrrrrrrrrrrrrrrrrrrrrrrrrrrrrrrr$			
	Finished bricks	535 3 1	4,029 1	1	2
£84,796 6 7		£	84,796	6	7

We have examined the Books and Accounts of the State Brickworks at Homebush Bay, and hereby certify that the above Balance-sheet fully discloses the financial state of the Undertaking at 30th June, 1914, as shown by the books, vouchers, and other documents.

The stocks of bricks, and the stores and materials at the depôt were sighted at 30th June; the stocks at Homebush Bay are covered by the certificates of the responsible officers.

J. McKERN, Principal Auditor, &c. F. GRIBBEN.

Department of Audit,

Sydney, 7th August, 1914.

# APPENDIX X<sup>1</sup>—continued. STATE BRICKWORKS AT HOMEBUSH BAY.

MANUFACTURING ACCOUNT for twelve months ended 30th June, 1914.

MANUFACTURING ACCOUNT IOF twee	ve montens ended both sund, 1911.
1913. £ s. d, £ s. d.	1914. £ s. d. £ s. d.
June 30. To partly manufactured	June 30. By Bricks on hand, partly manufactured, viz. —
bricks on hand, viz.— Partly burnt 890,75022s 979 16 6	Partly burnt 1,437,700-22s. 1,581 9 5
Green 300,250—16s 240 4 0 1,220 0 6	2,007 4
1914.	1,969,900
June 30. To Wages	By Bricks manufactured and transferred to Trading Account, viz.
,, Manufacturing Charges, viz.—	27,110,056 @ £1 6s. 10.16d. per M 36,391 1 1
Coal	
Explosives	
Oils and Greases 268 3 6	
Stores	
Carriage	
Rates and Water 39 15 0 8,752 14 1	
To Depresiation, viz	
General Buildings 164 12 0 Open Kilns (4) 34 12 9	
Down-draught Kilns (4) 8 0 1	
Patent Kilns (6) 439 18 1 Stacks (3) 40 14 6	
Plant and Machinery 941 9 3	
Improvements & Excavations 150 17 6 Land 51 6 2	
Patent Kiln Traniway 22 7 5	
Open Kiln Tramway 1 17 7	
Loose Plant, Barrows and	
Tools	
Railway Siding 2 15 4	
1,959 10 0	
£38,398 6 7	£38,398 6
Trading Account for twelve	months ended 30th June, 1914.
the second	1914. Lune 20 By Sales viz - £ s. d. £ s.
1913. £ s. d. £ s. d. June 30. To stock of bricks on hand	Government, 20,271,859 37,738 7 2
1914.	General Pub-
June 30. To Manufactured bricks transferred Manufac-	
turing account 36,391 1 11	25,374,676 50,186 2 2 ,, Sundry Transfers—
" Delivery Expenses from Yard to Depot—	For Construc-
Wages 1,887 15 1	$\begin{array}{cccccccccccccccccccccccccccccccccccc$
Towage	Stock on Hand-
	Bricks in yard 295,800-31/- 458 9 9 Bricks at depôt 41,442-37/- 76 13 4
2,783 12 6 Depreciation on—	535 3
· Wharf	
Boxes 76 14 3 Cranes 55 15 0	
Punts	
Tram track	4
" Delivery Expenses from	
Depot to Jobs— Wages 1,144 2 10	
Oils and Greases 819 4 3	A REAL PROPERTY AND A REAL
Repairs	A CONTRACTOR OF THE OWNER OF THE
Rent of Wharf and rates 179 12 4	A second and a s
Insurance 183 12 2	
Tyres 334 7 3 Power 19 13 3	the second in the second state of the second state
General Expenses 49 1 8	and the second state of th
Cartage 30 12 9 3,535 4	0
" Depreciation—	The second s
Motor Lorries 1,091 3 3 Depôt Building (pro-	in the second second in the second of the second second
nortion) 25 5 4	
1,116 8	
Delivery Fynances ner	
" Delivery Expenses per Rail—	and the second sec
Rail- Wages 1,274 15 7	
Rail—	4
Rail— Wages1,274 15 7Depreciation on Siding5 10 9,, Balance being Gross—1,280 6Profit transferred to5 000 12	
Rail         1,274         15         7           Wages          1,274         15         7           Depreciation on Siding         5         10         9           "Balance being Gross         1,280         6	6

1.

### REPORT, 1913-14.

#### 221

# APPENDIX X<sup>1</sup>—continued.

# STATE BRICKWORKS AT HOMEBUSH BAY.

PROFIT AND LOSS ACCOUNT for twelve months ended 30th June, 1914.

1914. £ s. d. £ s. d.	1914. f a d
June 30.	£ s. d. June 30.
To Working Expenses—	By Gross Profit transferred from Trading Account 7,333 13 6
Salaries of Office and Management 1,051 15 4	-5 The first
Stationery 120 15 0	Contraction of the second second second
Insurance on Motor Car 17 5 2	a stand of the second second second second
General Expenses 322 0 5	A 1 SA TOT
	A DESCRIPTION OF A DESC
" Depreciation—	
Motor Car	
Office Furniture 18 0 2	
Depôt Building 12 12 7	
230 12 9	
" Interest on Construction Capital 1,958 3 7	
" One-third of 1 per cent. on Loan Capital 257 1 3	and the second s
,, Delivery Expenses-	
Salaries of Office and Management 261 13 2	
Interest on Delivery Capital	a state of the sta
Balance being net profit 2,639 1 6	an and an
£7,333 13 6	£7,333 13 6

# PROFIT AND LOSS ACCOUNT.

z.

					-
1913.	£ s. d.	1914.	£	8.	d.
July 1To balance brought down	1,583 11 11	June 30By interest charged in Profit and Loss Accounts in excess of actual pay-			
	AND STREET	ment		19	10
	-	" balance carried down	830	12	1
1914.	1,583 11 11		1,583	11	11
June 30To balance down	830 12 1	June 30.—By net profit from Trading during	2		
,, ,, carried down	1,808 9 5	1913–14	2,639	1	6
4					
	£2,639 1 6		£2,639	1	6
we can be share a star it is		July 1By balance	£1,808	9_	5-

### APPENDIX X2.

# STATE BRICKWORKS AT BOTANY.

GENERAL BALANCE as at 30th June, 1914.

LIABILITIES. Capital Accounts. Loan Votes Establishment—	ASSETS. Land- At cost
Loan votes Establishment £ s. d. £ s. d Expenditure as per Treasury 26,920 12 9 Add Vouchers unrecouped 98 16 2	$\begin{array}{c} \begin{array}{c} Less \text{ Depreciation at } 2\frac{1}{2} \text{ per} \\ \text{cent. per annum} \\ \end{array} \\ \begin{array}{c} 34 & 5 & 0 \\ \end{array} \\ \begin{array}{c} 1,335 & 16 & 8 \end{array} \\ \end{array}$
27,019 8 11 Delivery Votes— Expenditure as £ s. d.	At cost 16,159 16 8 Less Depreciation at 10 per cent. per annum 1,481 6 4
per Treasury 1,712 9 11 Add unrecouped Vouchers 30 5 5	General Buildings— At cost Less Depreciation at 3 per
<u>1,742 15 4</u> Special Deposits Account 28,762 4 Credit Balance as per Treas-	3 cent. per annum 112 11 6 Yard Tramway— 3,639 19 11
$\begin{array}{c} \text{ury.} & 121 \ 14 \ 2 \\ Add \ \text{deposit not credited} & 3 \ 10 \ 0 \\ \hline 125 \ 4 \ 2 \end{array}$	$\begin{array}{c} Less \text{ Depreciation at } 2\frac{1}{2} \text{ per} \\ \text{cent. per annum} \\ \hline \end{array} \begin{array}{c} 13 & 3 & 10 \\ \hline \end{array} \begin{array}{c} 562 & 8 & 6 \end{array}$
Deduct— £ s. d. Interest 1,465 7 2 One-third of 1 per	Loose Plant and Tools—       167 4 10         At cost       167 4 10         Less Depreciation at 15 per       25 1 8         cent. per annum
cent. on L o a n Capital 95 8 10 Unrecouped	Office Furniture— At cost
Vouchers 2,490       18       6 $4,051$ 14       6 $3,926$ 10	4 Cent. per annum 4 1 0 36 13 1 0 Office Building at Works (Incom-
Suspense Account— Wages accrued	plete)       124 7 7         Improvements and Excavations—       4,618 3 9         At cost       4,618 3 9         Less Depreciation at 5 per       124 7 7
Sundry Creditors— As per Sales Ledger 28 1 6	3 cent. per annum 211 13 4 Boxes for Carrying Bricks— 202 10 5
,, Purchase Ledger $1,227  9  4$ 1,255 10	10       At cost
	Cranes—         169         2         4           At cost         10 per         8         9         1           cent. per annum         8         9         1         160         12         3
	Tram Track from Yard to Pier— Less Depreciation at $2\frac{1}{2}$ per 31 10 1
	Suspense Account         1,228 14 2           Rates prepaid         8 0 6
	Stock on hand—As per certificates—         42 17 1           Stores         31 4 0           Stationery         31 4 16 1           Finished bricks         725 8 7           934 5 9
And the second s	Sundry Debtors—         464         0         4           As per Sales Ledger         30         6         7           ,,         Purchase Ledger         494         6         11
	Profit and Loss Account_1           Net Trading Loss to 30th June, 1914           Add Holiday Wages   5,850 11 2 142 19 9 5,993 10 11
£34,042 13	<u>6</u> £34,042 13 6

WE have examined the books and accounts of the State Brickworks at Botany, and hereby certify that the above Balance-sheet fully discloses the financial state of the undertaking at the 30th June, 1914, as shown therein.

The values of the Stocks on hand at that date are covered, as to quantities and values, by the certificates of the responsible officers.

Department of Audit,

J. MCKERN, Principal Auditor, &c. F. GRIBBEN.

11th August, 1914.

### REPORT, 1913-14.

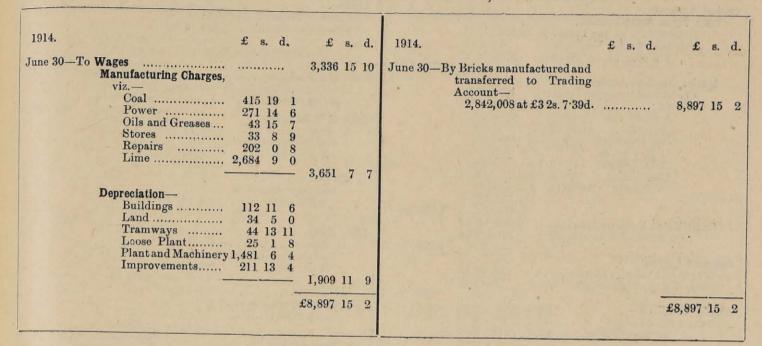
Appendices.

223

# APPENDIX X<sup>2</sup>—continued.

## STATE BRICKWORKS AT BOTANY.

MANUFACTURING ACCOUNT TO 30th June, 1914.



### TRADING ACCOUNT to 30th June, 1914.

1914. June 30—To	Purchases transferred from Manufacturing Account Cartage	635 5	$   \begin{array}{c}                                     $	£ ,897 166	s. d. 15 2 5 11	Sales Stock of finished Bricks—189,163 at £3 16s. 8·39d. Balance, being Loss transferred to Profit and Loss Account	£ 5,466 725 3,889	8	d. 1 7 9	
	Cranes			17 081	7 4 8 5	£	10,081	8	5	

### PROFIT AND LOSS ACCOUNT to 30th June, 1914.

1914.		£ s. d.	1914.	£ 8. d.
June 30-To	Loss on trading	3,889 2 9	June 30-By Balance, viz.,	£ s. d.
	Working Expenses—         356 14 7           Salaries         356 14 7           General expenses         78 2 )           Rates         29 12 1           Stationery         37 19 7	502 8 3	Net Trading Loss         5,850         11         2           Add         Holiday         142         19         9           Wages	5,993 10 11
	Depreciation— Office furniture 4 1 6 Motor car 37 2 5	41 3 11		
	Interest— On Capital 1,361 17 8 ,, Delivery Capital 103 9 6 One-third of 1 per cent. on Loan			
	Capital 95 8 10	1,560 16 0		
1914.		5,993 10 11		
July 1-To B	alance :	£5,993 10 11	Ē	5,993 10 11

3

## APPENDIX X<sup>3</sup>. STATE LIMEWORKS AT TAREE AND BOTANY.

GENERAL BALANCE as at 30th June, 1914.

£

534

s. d.

6 8

164 6 3

225 2 9

6,512 17 5

190 9 10

4 5

0 4 68

156

38 7 5

2,625 14 9

289 4 6

1,463 5 6

912 5 6

4,198 10 7 £19,409 17 8

apital Accounts— £ s. d. £ s. d.	Land— £ s. d.	£ s. d.
Loan Votes, Establishment. Expenditure as per Treasury 12,402 5 11	1 acre at Botany 260 0 0 15 acres at Taree 300 0 0	560 0 0
Add unrecouped Vouchers 1 5 4 Transfer to be effected 570 7 6	Less Depreciation to date	
Special Deposits Account	Plant and Machinery Less Depreciation at $7\frac{1}{2}$ per cent.	187 15 8
Credit Balance as per Treasury 137 1 11 Deduct :	per annum	23 9 5
Interest on Capital £607 16 6 One-third of	General Buildings—         At Botany         Less Depreciation at	
l per cent. on Loan Capital 41 6 10 Unrecouped	3 per cent 1 19 1 At Taree	69 0 6
Vouchers 3,483 14 8 4,132 18 0	Less Depreciation at 3 per cent	150 0 0
Consolidated Revenue Account         2,076         9 11           Less transfer to be effected         570         7         6	Lime Kilns—	156 2 3
Suspense Account—	At Botany	
Wages and Salaries accrued	At Taree	,876 15 9
Sundry Creditors— As per Sales Ledger	Less Depreciation at 5 per cent	636 1 8
", Purchase Ledger	Kiln Tramways— At Botany	
the second second second second	At Botany $138$ 4 9 Less Depreciation at $2\frac{1}{2}$ per cent 3 9 1	
	At Taree 58 10 3	134 15 8
1 × 2 ·	$\begin{array}{c c} Less \text{ Depreciation at} \\ 2\frac{1}{2} \text{ per cent } 2 \ 16 \ 1 \end{array}$	55.14 2
The second second second second second second	Loose Plant and Tools— At Botany	
· · · · · · · · · · · · · · · · · · ·	Less Depreciation at 15 per cent 14 11 10	82 13 10
	At Taree 103 3 11 Less Depreciation at	02 10 10
	15 per cent 29 13 4	73 10 7
	Dam at Taree— Less Depreciation at $2\frac{1}{2}$ per cent.	71 8 9
E 12020 h	per annum	3 8 5
	Office Furniture— Less Depreciation at 10 per cent.	42 12 8 4 5 3
		2,739 18 1
· · · · · · · · · · · · · · · · · · ·	Less Depréciation at 2 <sup>1</sup> / <sub>2</sub> per cent. per annum	114 3 4
5 . 3	Signalling Apparatus— Less Depreciation at $2\frac{1}{2}$ per cent.	301 16 0
	per annum	12 11 6
1 1 and a second dist. A SI 111 and a second dist. A SI 111 and a second dist.	<b>Rolling Stock</b> — Less Depreciation at $7\frac{1}{2}$ per cent.	918 0 0 114 !5 0
Et et autorite	per annum Preliminary Expenses re Cotton Trial—	
	Sundry Debtors—	
	Stock on Hand (as per certificates)— At Taree—Explosives and Stores Lime and Limestone	$\begin{array}{c} 12 \ 12 \ 10 \\ 346 \ 15 \ 3 \end{array}$
	At Botany—Coal	$\begin{array}{cccccccccccccccccccccccccccccccccccc$
	Lime and Limestone	
	Net Trading Loss to 30th June, 1914	4,099 4 7
	Add Holiday Wages	J. Miles
£19,409 17	Q	

We have examined the books and accounts of the State Lime-works at Taree and Botany, and hereby certify that the above Balance Sheet fully discloses the financial position of the undertaking at 30th June, 1914. The Stocks on hand at that date are covered by certificates of the responsible Officers as to quantities and values. J. MCKERN, Principal Auditor. F. GRIBBEN.

dicon.

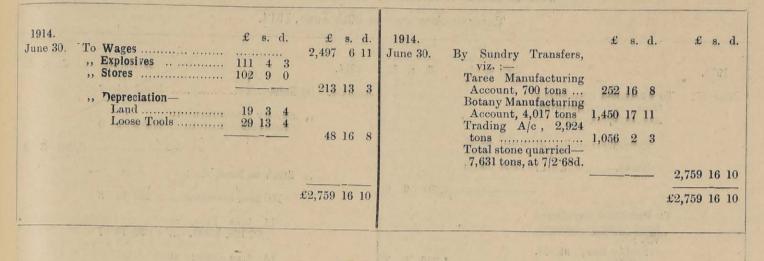
Department of Audit, 7th August, 1914.

1

### APPENDIX X<sup>3</sup>—continued.

# STATE LIME WORKS AT TAREE AND BOTANY.

QUARRYING ACCOUNT at Taree for twenty-three months ended, 30th June, 1914.



# STATE LIME WORKS AT TAREE AND BOTANY.

MANUFACTURING ACCOUNT at Taree for six months ended 30th June, 1914.

		Contraction of the second s
1914. June 30. <b>To Purchases</b> transferred from Quarry Account,	Es. d. £s. d.	1914. £ s. d. June 30. By Lime manufactured and
viz. :700 tons at 7s. 2.68d		transferred to Trading Account, viz. :312 tons at £2 3s. 2.99d
,, Repairs 5 ,, Depreciation, viz.— Lime kiln	$ \begin{array}{cccccccccccccccccccccccccccccccccccc$	manufactured, viz. :38 tons at £1 10s 57 0 0
Buildings Plant and Machinery 2	$     \begin{array}{rrrrrrrrrrrrrrrrrrrrrrrrrrrrrrrrr$	
t's company and the second sec	$\begin{array}{cccccccccccccccccccccccccccccccccccc$	£731 13 9

### STATE LIME WORKS AT TAREE AND BOTANY.

MANUFACTURING ACCOUNT at Botany for period ending 30th June, 1914.

1914. June 30.	£ s. d. £ s. d To <b>Purchases</b> transferred from Quarry Account, viz.:-4,017 tons at	1914. £ s. d. June 30. By Lime manufactured and transferred to Trading Account, viz. :2, 142
	7s. 2.68d.       1,450 17 11         ,, Wages       1,865 16 8         ,, Manufacturing       1,865 16 8         Charges, viz.       764 11 4	tons at £3 ls. 4 10d 6,569 l5 5 ,, Lime on hand, partly manufactured— 104 tons at £2 l0s
	Freight       1,700       18       7         Railage       636       7       0         Repairs       21       1       7         Oils and Greases       5       2       8	,, Limestone on hand— 200 tons at £1 0s. 0.72d 200 12 0
n I	Power 14 15 10 ,, <b>Depreciation</b> on Lime kiln 309 6 0 Buildings 1 19 1	
	Iramway       3       9       1         Loose plant       14       11       10         Trucks       114       15       0         Siding       126       14       10	
		£7,030 7 5

# APPENDIX X<sup>3</sup>—continued.

# STATE LIME WORKS AT TAREE AND BOTANY.

TRADING ACCOUNT to 30th June, 1914.

1							Line has a second of the second second
1914.		£s	. d.	£	s. d.	1914.	£ s. d. £ s. d.
June 30.	To Purchases transferred					June 30.	By Sales 3,565 14 2
1.2.3	from Manufacturing Accounts, viz. :						,, Sundry transfers to Botany Brickworks 2,684 9 0
	Botany	6,569 1	5 5				6,250 3 2
Lan av per	Taree	674 1	3 9			No.	" Stock on hand, viz.:
1. Sansie			-	7,244	92	21.25	700 tons limestone 252 16 8
	To <b>Purchases</b> transferred from Quarry Account, viz. :						14 tons lime, at £2 12s. 1.48d 36 18 7
	2,924 tons, at 7s. 2.68d.		• •	1,056	2 3		15 tons lime, at £3 10s. 2.59d 52 4 5
	To Wages	1,001	1 5			N. A.S. A.D	341 19 8
TRACT	,, Stores	219	3 0				,, Balance, being Loss
1.	,, Cartage	180 1	8 5				transferred to Profit and Loss Account 3,109 11 5
*	-			1,401	2 10	a the	
							£9,701 14 3
10.00.25				£9,701	14 3	18-3-5	20,101 14 0
				-		1	

PROFIT AND LOSS ACCOUNT to 30th June, 1914.

1914. June 30. To Loss on Trading trans- ferred	£ s. d. £ s. d.	1914. £ s. d. £ s. d. June 30. By <b>Balance</b> , being— Net Loss on Trading 4,099 4 7
"Working Expenses—		Add Holiday Wages 99 6 0
Salaries of Office and Management	256 0 5	4,198 10 7
Stationery	29 14 9	ALL REAL PROPERTY AND A REAL PROPERTY A REAL PROPERTY AND A REAL P
General Expenses	135 8 8	
Rates (proportion)	7 16 9	
	429 0 7	
", Depreciation on-		
Office Furniture	4 5 3	
Land at Botany	6 10 0	Contraction of the second s
	10 15 3	
,, Interest on Capital and Overdraft	607 16 6	
One-third of 1 per cent. on Loan Capital	41 6 10	
-	649 3 4	
		and the second
	• 4,198 10 7	a state of the second
July 1. To Balance	£4,198 10 7	£4,198 10 7
		2

227

### APPENDIX X4.

# STATE METAL QUARRIES.

BALANCE SHEET for Year ended 30th June, 1914.

Capital Account£ s. d. ± s. d.	ASSETS.
Lean Votes Expenditure       47,132       7       11         Sundry Creditors       5,643       12       9         Profit and Loss Account       5,643       12       9         1912-13, as adjusted       4,332       18       7         Net Trading Profit, 1913-14,       5,715       17       0	S.S. "Kjama"       £ s. d. £ s. d.         Land, No. 2 Quarry, Kiama       7,219 6 9         Land, No. 3 Quarry, "       4,480 3 7         Land and Residences, "       2,827 8 7         Plant and Tools, "       907 8 4         Hores       5,816 8 1
Net Trading Profit, 1913-14, Port Kembla 1,590 12 7 11,639 8 2	Horses,       ,,
Less interest on $\pounds$ s. d. Capital 1,508 13 3 One-third of 1 per cent. on Loan Capital	", Pt. Kembla 4,464 17 8 Plant and Tools, ", 3,166 8 3 Railway Siding, ", 3,297 2 3 Buildings, &c., on Wharf, Sydney 55 1 8 Office Fittings and Furniture 208 9 6
Suspense Account— Estimated interest due on resump- tion money not yet determined,	Sundry Debtors       203       9       0         Sundry Debtors       45,564       0       9         Deposit on Contract       8,727       9       0         Stocks on hand :       10       0       0         General Stores       954       4       3
from 13th March, 1912, to 30th June, 1914 301 5 0	Metal       354 4 3         Metal       347 16 3         Coal       138 15 0         Stationery       10 0 0         Stamps       8 3 6
	Cash at Treasury :       1,458 19 0         Consolidated Revenue       2,833 11 8         Special Deposits       4 8         Less A/cs Unrecouped 1,110 2 11
A CARLER AND A CARLE	Cash at Bank New South Wales       3,688       1       9         Suspense Account—Unexpired insurance       6,687       19       10
	Cost of Collision, s.s. "Dunmore"       304       9       8         Duty on Locomotives       62       14       0
£63,051 17 8	£63,051 17 8

We have examined the Books and Accounts of the State Metal Quarries at Kiama and Port Kembla, and hereby certify that the above Balance-sheet fully exhibits the financial position of the Undertaking at 30th June, 1914, as disclosed therein.

The Stock at the several quarries, steamer, and office have been certified by the Manager as to values.

J. McKERN, Principal Auditor. F. GRIBBEN.

Department of Audit, 20th August, 1914.

## STATE METAL QUARRIES.

No. 1 QUARRY, KIAMA.

TRADING ACCOUNT for Year ended 30th June, 1914.

To Stocks on hand 30th June, 1913       £ s. d.       £ s. d.       936 6 7         Quarry Working—       936 6 7         Wages       9,881 8 4         Repairs and Renewals       916 0 1         Sundries (Coal, Forage, &c.)       5,099 12 2	£ s. d. £ s. d. By Sales of Metal— Government Departments 18,644–18–6 Councils and Firms
Delivery Charges	Less Cartage from Wharfs, &c 121 5 3
Wages£2,622 3 3 Providoring 322 19 10 Repairs 595 0 0 Stevedoring 4,127 12 6 Sundries(Coal,	Sale of Bags, Old Stores, &c.       255 15 3         Freights carned by S.S. "Kiama"       373 7 0         Rents       152 15 7         Stocks on hand—       152 15 7
&c	Quarry—General Stores         642         6         10           Metal         219         7         6           Stamps         5         2         10
&c 1,891 15 11	S.S. "Kiama"— General Stores 16 10 2 Coal at Kiama
Rates, Municipal         16,147         5         0           Gross Profit.         169         5         4           9,458         2         8	
£42,608 0 2	£42,608 0 2

# APPENDIX X<sup>4</sup>—continued.

# STATE METAL QUARRIES.

No. 1 QUARRY, KIAMA.

PROFIT AND LOSS ACCOUNT for Year ended 30th June, 1914.

To Administration Expenses— Office rent	£ s. d. 14 11 7 796 2 8	£	s. (	d.	By Gross profits from trading	£ s. d. 9,458 2 8
Stores and stationery Stamps, telephones Travelling expenses Sundries and audit fees	$\begin{array}{cccccccccccccccccccccccccccccccccccc$	1,126	11 12	80		
Exchange on cheques Holiday Wages — Quarry S.S. "Kiama"	394 8 1	407		5		
Insurance Depreciation Estimated interest on resumed lands Net profit	·····	718 1,382 100 5,715	9 0	2500		
T TO BE SHERE WERE		£9,458	2	8		£9 <sub>2</sub> 458 2 3

# No. 2 QUARRY, PORT KEMBLA.

TRADING ACCOUNT for Year Ended 30th June, 1914.

Quarry Working—£ s. d.Wages762 6 4Repairs and renewals292 5 11Spalls1,772 13 5Sundries, coal, &c.440 18 1Delivery Charges—Railway freightsRoss profit		1. 954	By Sales of Metal—       £ s. d.         Government departments       4,489 3 1         Councils and firms       4,502 14 4         Less cartage from Railway       11 7 4         Stocks in Hand—       295 7 1         General stores       128 8 1         Stamps       0 7 6	4 - 5
	£9,404 13	6		£9,404 13 6

# No. 2 QUARRY, PORT KEMBLA. PROFIT AND LOSS Account, for year ended 30th June, 1914.

To Administration Expenses— Office rent	$\begin{array}{cccccccccccccccccccccccccccccccccccc$	£ s. d.	£ s. d. By Gross profit from trading 2,657 17 4
Sundries Exchange on cheques Holiday wages Insurance Depreciation Net profit		$\begin{array}{rrrrrrrrrrrrrrrrrrrrrrrrrrrrrrrrrrrr$	£2,057 17 4

# PROFIT AND LOSS ACCOUNT-Accumulated.

£ s. (	d.	£	s.	d.	£ s. d. £ s. d. By Balance, 1912-13 4,332 2 3
To Interest on Capital— Kiama Quarry 1,181 14 Port Kembla Quarry 326 18	1.	508	13	3	Overcharge Loan Redemption 10 4 4,332 18
Consolidated Revenue— <sup>1</sup> / <sub>3</sub> of 1 per cent. on Loan Capital— Kiama Quarry	0				Kiama5,715 17 0Net trading profit No. 2 Quarry, Port Kembla1,590 12 77,306 9
Balance down		156 974			£11,639 8
	£11,	,639	8	2	

.

## APPENDIX X<sup>5</sup>.

¥.

### ROZELLE JOINERY WORKS.

BALANCE SHEET at 30th June, 1914.

	LIABILITI	100					ASSETS.
	Loan Capital Account at 30th June,	£ s,	d.	£	8.	d.	$\pounds$ s. d. $\pounds$ s. dPlant, machinery, and tools425 0 0
	1914	65,017 4	2				Office furniture 12 9 6
	Add additional capital	1,094 1	7	ee 111	~	0	Wharf buildings 425 0 0
	Sundry Creditors-	1.11		66,111	9	9	Vehicles         60         0         0           Land         3,761         3         3
	Purchase Ledger	1,229 11					Stock-in-trade (estimated)—
	Trade ,,	21 8	8	1,250	19	8	Timber         100         0         0           Stationery, &c.         4         0         0
	Suspense Account			268		5	
	Interest payable to Treasury Reserve for bad and doubtful debts			3,016		1	Sundry debtors (less estimated dis-
	Sinking Fund Account - due to	••••••		274	11	+	counts)— Trade Ledgers 14,705 15 3
	Consolidated Revenue Fund at						Purchase ,, 136 6 9
	30th June, 1914	••••••		216	14	5	Private ,, 11,333 19 9
							26,176 1 9
							Less transferred to capital 444 10 0
						1	25,731 11 9
						1	On hand (petty cash)
							Bank N.S. Wales,
		•					Rozelle (net balance) 1,134 2 3
						1	Add amount
						1	transferred to capital 27 10 0
						1	
							Special deposits-
							Treasury 18,419 16 4 Add amount
1							transferred
							to capital 1,511 1 7
						1	Special deposits-Bank N.S. 19,930 17 11
1						8	Wales, Rozelle 2,260 11 6
							Deposit, S. and S. Timber Association
							Suspense Account
1							Net accumulated loss to 30th June, 1914 17,108 13 5
			£	71,138	12	8	£71,138 12 8
							1,1,100 12 0
1							

We have examined the Books, Accounts, and Vouchers of the Rozelle Joinery Works, and hereby certify that the above Balance sheet exhibits a full and correct statement of the financial affairs of the Undertaking at the 30th June, 1914.

Dated at Sydney, this 26th August, 1914.

- 1

F. GRIBBEN, C. W. P. CLIFFORD, Department of Audit.

### **ROZELLE JOINERY WORKS.**

TRADING and MANUFACTURING ACCOUNT for year ended 30th June, 1914.

To Stock on hand       £ s. d. £ s. d.         , Purchases       56,034 12 9         , Duty and Landing Charges       39,539 10 10         6,183 10 2       45,723 1 0	£ s. d. £ s. d. By Sales— For Cash
,, Manufacturing Wages       8,660 5 1         ,, Mill Expenses       355 12 1         ,, Balance—Gross Profit       10,410 13 1	85,991 10 7 Less- Returns and Allowances 1,026 0 6 Freight 196 3 9 1,222 4 3
£121,184 4 0	., Steck destroyed in Fire       84,769       6       4          36,314       17       8           100       0         £121,184       4       0

229

# APPENDIX X<sup>5</sup>—continued.

١ .

# ROZELLE JOINERY, WORKS.

PROFIT AND LOSS ACCOUNT for year ended 30th June, 1914.

	12		1	
	£ s	. č	1.	£ s. d.
To Discounts	1,530	17 ]	10	By Gross Profit from Trading Account 10,410 13 1
,, Salaries and Wages	6,689	2	9	,, Net Loss for year ended 30 June, 1914 7,997 9 4
" Printing and Stationery	163	19	9	
,, Repairs and Maintenance	465	3	10	
" Travelling Expenses	81	11	3	
,, Horse Feed and Shoeing	401	12	5	
"Fire Insurance	1,274	15	4	
,, Cartage Outward	1,469	9	3	
,, Rent, Rates, and Taxes	848	0	3	
", Commission	684	11	2	
,, Postage and Telegrams	72	16	8	
,, Accident Insurance	364	6	1	
,, General Expenses	359	6	6	
", Plant and Machinery	92	12	7	
,, Horses, Vehicles, and Harness	486	9	11	
,, Bad Debts	256	17	10	
", Depreciation	712	0	4	
" Interest	2,372	14	2	
" Sinking Fund	81	14	6	
				±18,403 2 5
£	18,408	2	5	£18,403 2 0

# ACCUMULATED Profit and Loss Account.

£ s. d. To Loss on Trading, year ended 30 June, 1914 7,997 9 4 ,, ,, by Fire 12,632 16 5	£ s. d. £ s. d. By Profit to 30 June, 1913
£20,630 5 9	£20,630 5 9

230

### REPORT, 1913-14.

231

# APPENDIX X<sup>6</sup>. STATE CLOTHING FACTORY.

BALANCE SHEET, 30th June, 1914.

Sindakten Sindaki, Sotan Sune, 1914.								
Capital Account— £ s. d. £ s. d.	ASSETS.							
Loan	T 1 0. 0. 0.		s. d.	£ s	. d.			
Public Works Fund 6.943 13 6	Buildings 6,182 8 11	5,200	0 0					
Special Deposits 47 4 0	Less Deprecia-							
Consolidated Revenue 475 0 4	tion at 3 p.c. 278 4 3							
Expenditure Suspense Account 110 5 0		5,904	4 8					
Colonial Treasurer 12,776 2 10								
Expenditure Suspense Account 16,762 0 9	Less Deprecia- tion at 5 p.c. 34 17 0							
Less transferred to Capital	tion at 5 p.c. 34 17 0	429 1	с <i>г</i>					
Account 110 5 0	Electric Motors and	429 1	0 0					
Interest due to C. 1 . 1 m 16,651 15 9	Fittings 296 11 2				1			
Interest due to Colonial Trea- surer, and Sinking Fund 955 13 11	Less Deprecia-							
Sundry Creditors	tion at 10 p.c. 44 9 8	~~~						
0,11/ 0 0	Plant 281 3 6	252	1 6					
	Less Deprecia-							
	tion at 10 p.c.							
	and 20 p.c 80 14 4							
The second s	Thematter	200 9	) 2					
	Furniture							
	tion at 5 p.c.,							
	$7\frac{1}{2}$ p.c., and							
	10 p.c 35 3 7							
		316 2	2 3					
	Cash Accounts—			12,302 14	0			
A CONTRACTOR OF	Working Account, Treasury 3,284 13 6							
	Treasury 3,284 13 6 Add transferred							
	to Capital A/c. 47 4 0							
	3	,331 17	6		1			
	Working Account,		Y -		-			
	Bank of N.S.W. 1,	,192 2	2					
A REAL PROPERTY AND A REAL	Collections A/c. Bank of N.S.W.	0 -						
	Dank 01 11.0, 1V.	2 7	3	1 500 0	11			
	Sundry Debtors			4,526 6 6,336 17	8			
	Stock			11,580 9				
and the second	Profit and Loss Account			754 7				
£35,500 15 11								
	and the second sec		£	35,500 15	11			

We have examined the books and accounts of the State Clothing Factory, and hereby certify that the above Balance Sheet correctly exhibits the financial position of that Undertaking, as disclosed therein, at 30th June, 1914. The value of the stock has been duly certified by responsible officers. J. McKERN, Principal Auditor. Department of Audit, 22nd August, 1914.

	TRADING ACCOUNT.	r. onibbilit.
£ s. d. To Stock on hand 1st July, 1913 , Purchases 18,985 12 8 Less Discount 158 17 2	£ s. d. £ s. d. By Sales 13,202 5 1 ,, Stock on h	£ s. d. 31,678 6 10 11,580 9 11
" Salaries & Wages " Power and Light " General Expenses " Depreciation	$\begin{array}{cccccccccccccccccccccccccccccccccccc$	
", Gross Profit to Profit and Loss Account	$\begin{array}{c ccccccccccccccccccccccccccccccccccc$	
To Stock on hand lst July, 1914		£43,258 16 9
	PROFIT AND LOSS ACCOUNT.	
1914.         June 30—To Administration	166 12 11 938 5 3	fross Profit from Trading Account 1,298 5 7
" Balance Profit 1913-14 1913.	$ \begin{array}{cccccccccccccccccccccccccccccccccccc$	£1,298 5 7
July 1—To Balance Add Depreciation omitted Less Interest over-	788     2     7       0     2     10       788     5     5	Profit, 1913-14         15 18 5           alance carried forward         754 7 5
charged	$\frac{17 \ 19 \ 7}{\pounds 770 \ 5 \ 10}$	£770 5 10
July 1 To Balance	£754 7 5	

### APPENDIX X7.

# STATE MONIER PIPE AND REINFORCED CONCRETE WORKS.

BALANCE SHEET for Period ended 30th June, 1914.

A R R REAL PROPERTY AND A	ASSETS.
LIABILITIES.	
Capital Account—	Property Accounts— £ s. d. £ s. d.
£ s. d. £ s. d.	Land 6,500 0 0
Loan Account 16,000 0 0	Factory Buildings 4.010 12 3
Expenditure Suspense Ac- 10,000 0 0	Factory Plant
count, No. 2.	Office Furniture, &c
Special Deposits Account 411 5 1	16,361 10 6
Sundry Creditors 26,411 5 1 S22 13 3	Sundry Debtors
Dunuly Olounolo	Cash Accounts—
Daux of Hew Douth Wales, field office, by and the	Bank of New South Wales 32 18 0
Buspense Accounte	Office Cash
Reserves for Renewals-	Stamps 1 15 6
Factory Buildings 167 2 1 Factory Plant	
A MONTH I MANAGEMENT AND A	38 14 4
Office Furniture, &c 18 17 2 569 13 10	Treasury, Special 24 17 1
Treasury, Sinking Fund Contribution	Deposits Acc.
Profit and Loss Account	Add Transfer to 411 5 1
Pront and Loss Account	Capital.
and the second	$436 \ 2 \ 2 \ 436 \ 2 \ 2$
	474 16 6
and the second	Suspense Account
	Orange Sewerage Contract 68 3 6
	Stock Accounts-
The second	Stock Stationery, &c 127 6 0
A second s	Stock Factory Trading 9,709 11 5
A CONTRACTOR OF A CONTRACTOR OF A CONTRACTOR	9,836 17 5
The lite of the second s	200,000 0 0
£30,399 6 8	£30,399 6 8

We have examined the Books, Accounts and Vouchers of the State Monier Pipe and Reinforced Concrete Works, and hereby certify that the above Balance Sheet exhibits a full and correct statement of the financial affairs of the Undertaking at the 30th June, 1914.

Dated at Sydney this 14th July, 1914.

Department of Audit.

FACTORY TRADING ACCOUNT for Period ended 30th June, 1914.

February 2 — To Value of Stock purchased from G.F. Company Jane 30—To Purchases Wages	£ s. d.	£ s. 10,085 19 3,705 13 1,716 1	1	By Rent         £ s. d.           Sales         10,229 0 9           Stock at 30th June, 1914         9,709 11 5
Repairs, &c.— Factory Plant Factory Buildings	53  7  7 $1  14  7$	55 2	2	
Expense Accounts— , Factory Expense General Expense Balance being Gross profit	417 6 6	1,039 0 3,345 5		
		£19,947 2	2	£19,947 2 2

PROFIT AND LOSS ACCOUNT for Period ended 30th June, 1914.

To Administration Expenses Advertising Discount Interest due to Treasury Balance, being Net Profit	£ 380 26 37 363 2,538	6 1 8	d. 0 10 4 6 9	By Gross Profit, Factory Trading		
	£3,345	5	5	· · · · · · · · · · · · · · · · · · ·	£3,345	5 0
To Reserves for Renewals: Factory Plant £ s. d. Satisfies and the second se			- ITT	By Balance being Net Profit	£2,538	89
Office Furniture, &c	569 53	6	8	and the set of the second seco		
Balance carried forward	1,915 £2,538			T OT TE	£2,538	8, 9
CT AL AINS				The second secon	In the	1

J. MCKERN, F. GRIBBEN,

## APPENDIX X8.

### STATE BAKERY.

BALANCE SHEET at 30th June, 1914.

LIABILITIES.	ASSETS.
£ s. d. £ s. d. £ s. Capital 9,137 2	
Sundry Creditors 463 17	
Expenditure, Suspense Accounts 2,755 14 7	Less Depreciation
Less Transferred to	Plant 1,702 2 2 5,486 11 10
Capital 52 2 2 2,703 12 5	Less Depreciation
Less Credit Balance, Special Deposits	Motor Lorry
Account 1,620 17 9 1,082 14	Less Depreciation
Suspense Account 49 9	Cash on hand
Interest due to Treasury 137 13	Sundry Debtors
Children David Contail at	Suspense Account
· · · · · · · · · · · · · · · · · · ·	Stocks on hand
and the state of the second	Profit and Loss—Net Loss
£10,901 3	£10,901 3 5

We have examined the Books, Accounts, and Vouchers of the State Bakery, and hereby certify that the above Balance-sheet exhibits a full and correct statement of the financial affairs of the Undertaking at the 30th June, 1914.

Dated at Sydney, 31st August, 1914.

STATE BAKERY.

TRADING ACCOUNT for period ended 30th June, 1914.

Purchases	£ 2,348	s. 9	d. 0	£ s. d. 2,325 11 7
Wages	430	5	2	Stocks on hand
Cartage	74	10	0	Gross loss 114 3 9
Motor spirit	43	13	9	
Fuel and light	99	6	8	and the second
Repairs and maintenance	77	16	10	
Depreciation	193	12	11	
	£3,267	14	4	£3,267 14 4

PROFIT AND Loss Account for period ended 30th June, 1914.

To Administration	£ s. d. 61 17 0 1 6 8 17 19 5 32 7 2 1 10 9	By Rents       £ s. d.         55 12       3         ,, Net loss       347 11
<ul> <li>" Rates and taxes</li> <li>" Sinking Fund contribution</li></ul>	$\begin{array}{cccccc} 6 & 0 & 0 \\ 30 & 5 & 8 \\ 137 & 13 & 7 \\ 114 & 3 & 9 \\ \pounds 403 & 4 & 0 \end{array}$	±403 4 0

233

Appendices.

F. GRIBBEN,C. W. P. CLIFFORD, Department of Audit.

# APPENDIX Xº.

# BUILDING CONSTRUCTION-INDUSTRIAL UNDERTAKING.

BALANCE SHEET at 30th June, 1914.

LIABILIT	IES.		ASSETS.
	£ s. d.	£ s. d.	£ s. d. £ s. d.
Capital Sundry Creditors		7,107 1 4	Plant, Tools, &c
Less transfers to Capital		31,182 14 9 375 1 9	Office Furniture, &c
Reserves—         Depreciation on Plant, Tools,         &c.         Accidents to Workmen         Accrued liability for Annual         Leave         Against possible liability on         adjustments with Depart-         ment of Public Works, &c         Profit and Loss Account—         Credit Balance		3,650 0 0 3,757 11 10	Stocks on hand—       514 6 10         Building material       194 17 0         Postage stamps       194 17 0         Postage stamps       2 0 11         Railway stamps       16 14 3         727 19 0         Sundry Debtors —         Completed works       27,203 2 9         Works in progress       2,809 3 3         30,012 6 0         Cash—       2,809 3 3         At credit in Collections Account       766 7 1         Special Deposit       Account, as per       £ s. d.         Treasury       15,914 18 1         Less unrecouped       13,162 13 10         vouchers       2,680 9 6         count       2,680 9 6         5,432 13 9       6,199 0 16         £46,072 9 4

We have examined the books and accounts of this Undertaking, and hereby certify that the above Balancesheet correctly shows its financial position at the 30th June, 1914, as disclosed therein.

J. McKERN, F. GRIBBEN,

Department of Audit.

7th September, 1914.

# BUILDING CONSTRUCTION-INDUSTRIAL UNDERTAKING.

TRADING ACCOUNT, 1st October, 1913, to 30th June, 1914.

	Cox	MPLE	TED	Works. '			
£ s. (	d. £	s. (	d.		£	s.	d.
				Completed Work as per Accounts rendered	80,861	5	2
			1				
	- 70,030	1	8				
	10,831	3	6				
	£80,861	5	2		£80,861	5	2
			1				
		ORKS	IN	PROGRESS. Work performed to 30th June, 1914	188,754	11	1
				work performed to both ound, tore that			
107,364 17				and the second of the second			
	— 175,585	12	7				
	13,168	18	6	and the second states and	£188 754	11	1
	£188,754	11	1		2100,10		-
	35,789 2 34,240 19  68,220 15 107,364 17	£ s. d. £ 35,789 2 1 34,240 19 7 	£ s. d. £ s. 35,789 2 1 34,240 19 7 70,030 1 	£ s. d. £ s. d. 35,789 2 1 34,240 19 7 70,030 1 8 	35,789       2       1         34,240       19       7	$ \begin{array}{c ccccccccccccccccccccccccccccccccccc$	$\begin{array}{c} \pounds & \text{s. d.} & \pounds & \text{s. d.} \\ 35,789 & 2 & 1 \\ \hline 34,240 & 19 & 7 \\ \hline & & & \\ \hline $

235

### APPENDIX X<sup>9</sup>--continued.

# BUILDING CONSTRUCTION-INDUSTRIAL UNDERTAKING-continued.

PROFIT AND LOSS ACCOUNT for period ending 30th June, 1914.

											1
T		£ s. d.	£	s. d		The descent	£	s. d.	£	s.	d.
S	alaries of Management, Superin- tending and Clerical Staffs		9,092	1 10	0	Balances from Trading Accounts Completed Works	10,831	3 6			
0	ffice General Expenses-					Works in Progress	13,168	18 6	24,000	2	0
	Stationery Travelling expenses	$\begin{array}{cccccccccccccccccccccccccccccccccccc$				Proportion of Management, etc.,					
	Postages and telegrams	215 3 7				against Maroubra Quarry In- dustrial Undertaking			300	0	0
	General	74 14 4	806	4 :	5	dustrial Ondertaking					
0	flice rent	********	261	15 (	0						
S	undry Trading Expenses— Horse Feed and Stable Account	27 4 7									
	Yard Expenses	77 16 4									
	Sundries	5 4 8	111	5	7						
	Accident Pay	347 13 5 $3.842 \cdot 8 0$									
	Public Holiday Pay	$3,842 \cdot 8  0 \\ 1,788  15  6$						*			
	lick Leave Pay	12 4 1	5,991	1	0						
N	Aotor Account		151	16	6						
	Plant, etc., upkeep meterst due to Treasury		$   \begin{array}{r}     103 \\     375   \end{array} $	4	$\frac{1}{9}$						
	Reserves-		010	-							
	Depreciation on Plant Accidents to Workmen	$\begin{array}{cccccccccccccccccccccccccccccccccccc$									
	Accrued Liability for Annual	4,000			-						
	Leave Possible Liability on Adjustments	1,400 0 0									
	with Department of Public	050 0 0			1					9	
	Works, etc.	250 0 0	3,650	0	0		-				
	Balance carried forward		3,757	11 1	10						
		· .	£24,300	2	0				£24,300	2	0
1					-					-	-

## APPENDIX X10.

# MAROUBRA QUARRY INDUSTRIAL UNDERTAKING.

BALANCE-SHEET at 30th June, 1914.

LIABILI	TIES. £ s. d.	£ s. d.	ASSETS.	£ s. c	l. £ s	. d.
Capital Sundry Creditors Less transferred to capital Depreciations— Buildings and Improvements Machinery, Plant, etc Developments, etc	$\begin{array}{cccccccccccccccccccccccccccccccccccc$	9,726 8 7 1,957 7 2	Buildings and Improvements Machinery. Plant, Tools, Etc., as per Inventory and Valuation at 30th June, 1914 Development and Roadmaking Stocks at 30th June, 1914 Sundry Debtors	1		8 9 4 1
Interest due to Treasury Contribution to Sinking Fund Profit and Loss Account— Credit balance	····	$\begin{array}{rrrrrrrrrrrrrrrrrrrrrrrrrrrrrrrrrrrr$		701 5 1 5 0 5	3 3	4 5
		£13,278 2 1			£13,278	2 1

We have examined the books and accounts of this Undertaking, and hereby certify that the above balance sheet correctly shows its financial position at the 30th June, 1914, as disclosed therein.

Department of Audit, 14th September, 1914.

TRADING ACCOUNT, for period ending 30th June, 1914.

Purchases Wages Motor Charges and Cartage Plant and Tool Maintenance, &c Road Maintenance, &c Electric Power Grease, Oils, &c General Trading Expenses Balance to Profit and Loss Acco	 ···· ···	$2,560 \ 1 \\ 11,485 \\ 356 \\ 326 \\ 58 \\ 85 \ 1 \\ 51 \\ 32 \\ 2584 \\$	$\begin{array}{c} 7 & 10 \\ 0 & 10 \\ 3 & 10 \\ 8 & 1 \\ 2 & 2 \end{array}$	Sales Stock at 30th June, 1914	£ s, d. 16,744 12 5 750 4 1
		£17,494 1	6 6		£17,494 16 6

J. MCKERN. F. GRIBBEN,

## APPENDIX X<sup>10</sup>—continued.

### MAROUBRA QUARRY INDUSTRIAL UNDERTAKING,

PROFIT AND LOSS ACCOUNT, to 30th June, 1914.

To Insurances Telephones Stationery		58 8	s. 10 18 5	7 0	£	s.	d.	By Balance from Trading Account	 £ s. d. 2,584 1 2
Superintendence and Clerica To Accident Pay	l	300	0	0	397	14	2		
Public Holiday Pay Annual Holday Pay		394 158			592				
To Interest due to Treasury Contribution to Sinking Fun To Depreciation against Buildin Improvements	d gs and	153	3	0	257 19	15 18			
Machinery Plant, &c Developments, &c		HOR	18	5	996	7	5		
To Balance Carried Forward	•••				320 £2,584	4	7		£2,584 1 2

### APPENDIX Y.

#### Report of the Public Accounts Committee.

Sir. The Treasury, New South Wales, Sydney, 22nd July, 1914. I have the honor to forward herewith, for inclusion in your Annual Report, a printed copy of the First Report and Minutes of Evidence of the Public Accounts Committee of the current I have, &c., C. R. CHAPMAN, Parliament.

The Auditor-General, Sydney.

Secretary to Public Accounts Committee.

#### FIRST REPORT OF THE PUBLIC ACCOUNTS COMMITTEE OF THE TWENTY-THIRD PARLIAMENT: TOGETHER WITH MINUTES OF EVIDENCE.

THE Public Accounts Committee, appointed by the Legislative Assembly on the 3rd April, 1914, under the provisions of section 16 of the Audit Act, 1902, with power, inter alia, to-

Inquire into and report to the Legislative Assembly upon all expenditure by a Minister of the Crown made without Parliamentary sanction or appropriation,

sat on the 9th April, 1914, for the purpose of inquiring into the following matters of unauthorised expenditure referred to them, viz. :---

CONSOLIDATED REVENUE ACCOUNT, 1912-13.

		ļ	Amount.	1	Total.								
Premier-								•		£ s. d		£s	. d,
Miscellaneous Serv			1.4		1 10 1		<b>GL 1</b>					0.075 1	- 0
Towards prom Colonial Secretary—	oting in	nmigra	ation ai	nd Ad	ivertisi	ing the	State	 £	s. d.			9,655 1	5 6
T 1. G 1								26,534	Contraction of the local distance of the loc				
Contingen								5,207	Sec. 22				
											8		
Public Health-Co	intingen	icies	***						]		4		
State Hospitals an	d Gover	nment	Asylu	ms fo	or the I	nfirm-	-Conti	ngencies		6,225 13	7	10 100 1	0 7
Treasurer and Secreta	ny for F	Ninona	n and T	Prodo							-	42,106 1	6 /
Sydney Harbour T	rust_C	Inance	rencies	raue-	_				1000	1,701 1	7		
Stores Supply Dep	artment	t-Cor	tingen	cies	2				***		3		
Miscellaneous Ser	rices-												
Interest on U									various	1			
Accounts	in the t	empor	ary po	ssessi	on of t	he Gov	ernme	nt		16,501 6 1	0		
all i f amminimum f	Della		I The								-	29,185 1	1 8
Chief Commissioner f Railways, working	or hallw	vays al	nd Ira	mway	/s—			c					
Salaries									0 0				
								£ 49.483	s. d.				
			***					49,483	3 11				
Contingencies			• • • •	 	•••	•••	:	and the second se	3 11	432,681 15	4		
Contingencies Tramways, workin	 ng exper	 nses—			•••	••• 	: 	49,483 383,198 	$     \begin{array}{c}       3 11 \\       11 5 \\      \end{array} $	432,681 15	4		
Contingencies Tramways, workin Salaries	 ng exper 	 nses— 		•••		···· *	 	49,483 383,198 	$     \begin{array}{c}       3 & 11 \\       11 & 5 \\       - \\       15 & 2     \end{array} $	432,681 15	4		
Contingencies Tramways, workin	 ng exper 	 nses— 	•••• • •••					49,483 383,198 	$     \begin{array}{c}       3 & 11 \\       11 & 5 \\       - \\       15 & 2     \end{array} $				
Contingencies Tramways, workin Salaries Contingencies	ng exper	 nses— 						49,483 383,198 	$     \begin{array}{c}       3 & 11 \\       11 & 5 \\       - \\       15 & 2     \end{array} $		4	510 460 1	0 7
Contingencies Tramways, workin Salaries Contingencies Minister for Public V	ng exper  Works—	 nses— 	···· ···	 		•••		49,483 383,198 8,154 78,633	$ \begin{array}{cccccccccccccccccccccccccccccccccccc$			519,469 1 14.670 1	
Contingencies Tramways, workin Salaries Contingencies Minister for Public V Metropolitan Boar	ng exper  Works—	 nses— 	···· ···	 		•••		49,483 383,198 8,154 78,633	$ \begin{array}{cccccccccccccccccccccccccccccccccccc$			519,469 1 14,670 1	
Contingencies Tramways, workin Salaries Contingencies Minister for Public V	ng exper  Works—	 nses— 	  upply a	 		•••	  itinger	49,483 383,198 8,154 78,633 	$ \begin{array}{cccccccccccccccccccccccccccccccccccc$	86,788 3			
Contingencies Tramways, workin Salaries Contingencies Minister for Public V Metropolitan Boar Public Instruction—	ng exper  Works—	 nses— 	···· ···	 		•••		49,483 383,198 8,154 78,633	3 11 11 5 15 2 8 1 	86,788 3 	3		
Contingencies Tramways, workin Salaries Contingencies Minister for Public V Metropolitan Boar Public Instruction— Salaries	ng exper  Vorks— rd of Wa	nses—  ater Si	  upply a 	  and So 	  ewerag 	  e—Cor 		49,483 383,198 8,154 78,633 	3 11 11 5 15 2 8 1 	86,788 3 	3	14,670 1	
Contingencies Tramways, workin Salaries Contingencies Minister for Public V Metropolitan Boar Public Instruction— Salaries	ng exper  Vorks— rd of Wa	nses—  ater Si	  upply a 	  and So 	  ewerag 	  e—Cor 		49,483 383,198 8,154 78,633 	3 11 11 5 15 2 8 1 	86,788 3 	3	14,670 1 21,753	99

237

### APPENDIX Y-continued.

### LOANS EXPENDITURE SUSPENSE ACCOUNT, 1912-13.

Service,													he 1 13.
Murrumbidgee Irrigation Area-											£	s.	d.
Construction of Works under th	ie "Ba	rren J	ack Da	am and	Mur	rumbid	gee Ca	nals C	onstruct	tion	109,995	8	5
Act, 1906," and "Murrumbi	idgee Ir	rigatio	n Act,	1910,	-furth	er sum	•••	•••			183,655		10
- Acquisition and Disposal of Land Compensation in respect of land r	i for Set	for th	le Purp	truction	of B	urriniu					100,000	19	
further sum	esumed					urringa		stuge .			10,908	18	8
Railways—													
Additions to Railway Lines, Stat	ions, ar	nd Buil	dings.	and for	other	purpos	ses				37,006	8	9
Cost of duplicating portions of	Main 1	Trunk	Lines	of Rai	lway,	and ot	her wo	rks in	connect	tion	1. 14 States	-	0
therewith								111	111	444	75,337	16	7
Sydney Harbour Trust-							-			3-1	11 440	10	C
Towards Construction of Works	general	ly, and	for the	e Impro	ovemen	t of the	e Port-	-furtl	ier sum		11,445	12	6
Railway Construction-											0 0 0 0	5	8
Wagga Wagga to Tumbarumba-		r sum		1944	1.1.1	***					9,833 49,456	52	
North Coast Railway-further su						***		1.1.4	***		315	2	4
Glenreagh to Dorrigo-further su	ım		+ 5 4		1.1.1	2.2.2		•••			10,002	õ	-
Parkes to Peak Hill-further sur				111	110					***	6,508	7	6
Muswellbrook to Merriwa-furth	ier sum	1		1.1.1			* * *				8,485		
Galong to Burrowa-towards											8,366		
Forbes to Stockinbingal-further		***	***								5,814	3	
Dunedoo to Coonabarabran—furt											307		7
City Electric Railway-towards	***										4,870		11
Finley to Tocumwal-towards	100	111				***		· ···			8,910		
Moree to Mungindi-further sun											51		1
Wyalong to Cudgellico-towards Burren Junction to Coonabarabra	n tou	anda		1.1.1							471	18	11
Tramway Construction—	an—00 w	arus											
Tramway Construction— Tramways generally—further su	m										2,738	6	6
Water Supply—					-					1			14
Country Towns Water Supplies-	-further	r sum					2.0	17	- ann		28,460	0	1
Sewerage Construction—	i ui ui ui u	L DUUL											
Country Towns Sewerage and Sta	ormwat	er Cha	nnels-	-furthe	r sum		1				42	4	5
Newcastle Sewerage-further su	m										155	5	8
Metropolitan Board of Water Supply	7 and Se	ewerage	e—									-	
Water Supply-General Reticula	tion, In	nprove	ments,	&cf	urther	sum	111				16,087	9	
Sydney Water Supply-Amplific	ation-	further	r sum	1444	122			• • •		4.1	4,412	8	
Sewerage—Construction and Ver	itilation	1 of Se	werage	genera	lly-fu	arther s	sum		•••		15,150		
Botany Dams-Land Resumption	ns										22,794	-7	9
Industrial Undertakings-								x		2		F	10
State Joinery Works, Rozelle				***		***					53,550	9	10
										£	685,134	4	5
Total								244	1414.4	7.75	000.134	4	

## RAILWAY STORE SUSPENSE ACCOUNT, 1912-13, £123,854 18s. 9d.

Having considered the written explanations submitted by the Departments concerned, and examined the Accountant of the Chief Secretary's Department and the Comptroller of Accounts of the Treasury, the Committee agreed to report as follows :---

#### (1) Premier's Department.

During November, 1912, Cabinet decided upon a modification of the policy of assisted immigration, which involved, among other matters, the restriction of the nomination system, so that nominations were available only to members of the immediate family. Although this modification in the system ultimately reduced the expenditure from the Immigration Vote very considerably, it was during the financial year 1913-14 that this reduction was felt, rather than during the financial year 1912-13, which is explained by the fact that—at the time of the modification—there were heavy liabilities outstanding in respect of nominations previously effected. As a result of the modification, the sum of  $\pounds 60,000$  only was appropriated by Parliament; but in February, 1913, it became apparent that the vote was quite inadequate, and claims to the extent of  $\pounds 9,655$  15s. 6d. were charged to "Expenditure Suspense Account," during the balance of the financial year.

### (2) Police-Salaries and Contingencies.

The amount appropriated for salaries for the year ended 30th June, 1912, was £412,107, but, owing to an increase of sixty-five in the strength of the Police Force, and an all-round increase of one shilling a day in the pay of the Police, the amount required for the payment of salaries for the year ended 30th June, 1913, was estimated at £469,710. When the Estimates for 1912-13 were under consideration it was decided by the Premier that each Department which utilised the services of the Police should pay for such services, and the estimated cost thereof (£40,204) was deducted from the estimated amount required for salaries, and a sum of £429,506 only was provided. When, however, claims were made on other Departments for work performed by the Police, it was found that these claims could not be collected, and the amount actually provided on the Estimates was overdrawn to the extent of £26,534 13s. 7d.

The overpayment of £5,207 17s. 1d. on Contingencies is explained by the high cost of forage, rations, and farriery, in addition to which  $\pounds 1,823$  2s. 3d. had to be paid for insurance of Government buildings in respect of which only  $\pounds 1,000$  was provided.

### (3) Public Health-Contingencies.

The contributing causes of the excess under this heading are :—Claims unpaid at end of the previous financial year £1,100; estimate of the Department being cut down by £1,250; extra amount to the extent of £600 paid as moiety of Municipal Council Sanitary Inspectors' salaries; excessive price of provisions; and abnormal number of patients in the Coast Hospital caused by epidemic of diphtheria.

(4)

### (4) State Hospitals and Government Asylums for the Infirm-Contingencies.

This excess is accounted for by the daily average number of inmates being 150 greater than the average for the previous year, the increased cost of food supplies, and the reduction of the amount originally asked for by  $\pounds 2,000$ .

#### (5) Treasury.

When the estimates for the year 1912–13 were prepared, interest at the rate of  $2\frac{1}{2}$  per cent. per annum was estimated to be required for the period 1st July to 27th December, 1912, on a deposit of £750,000 lodged by the Commonwealth Government, but the deposit was renewed for twelve months from the date of maturity at 4 per cent. per annum, and in addition to this, a deposit of £200,000 at 4 per cent. per annum was accepted from the Commonwealth Bank on 30th April, 1913, the interest on which fell due on 30th June, 1913. These additional items of interest, which could not be foreseen—as it was not known when the Estimates were prepared that the Commonwealth Government intended to renew the deposit or that the Commonwealth Bank would offer £200,000 on deposit—account for the excess.

#### (6) Sydney Harbour Trust.

The excess of  $\pounds 1,701$  1s. 7d. in respect of Contingencies is due to costs incurred in the search for the dredge "Manchester" lost during her passage from New Zealand. Increased wage and advance on prices of material, together with the fact that certain urgent works which were pushed along vigorously absorbed more money than was anticipated, accounts for the excess of  $\pounds 11,445$  12s. 6d. on Loan Services.

#### (7) Stores Supply Committee.

The excess of  $\pounds 10,983$  3s. 3d. is due to the Estimates of the Stores Supply Committee having been reduced by  $\pounds 17,084$ .

#### (8) Railways and Tramways.

The Estimates-in-Chief for 1912-13 provided for £4,390,829 to cover the Working Expenses of the Railways, and £1,474,121 for the Tramways, making a total of £5,864,950, or an increase of £442,864 on the cost of the previous year. The actual expenditure, however, exceeded the amount provided by £519,469 18s. 7d., made up of—Railways £432,681 15s. 4d., and Tramways £86,788 3s. 3d. The increased amount expended is due to extra cost of June Store Issues, charged at Treasury in month of June in order to provide funds on the Store Advance Account, which practically caused thirteen months' issues instead of twelve to be debited within the year, representing a difference of £116,004; extra relaying or renewing of rails and repairs to permanent-way; extra repairs to station buildings, car sheds, and electrical way appliances; extra wages of drivers, firemen, and cleaners, &c.; extra cost of coal, coke, and water ; extra cost of repairs and renewals of carriages and waggons, extra cost of working the Traffic Branch of the Railways (including compensation); extra wages of tram electrical drivers and conductors, &c.; and extra cost of compensation in connection with the Tramways.

The excess of £37,006 8s. 9d. in connection with additions to Railway Lines, Stations, and Buildings, and for other purposes (Loans), is accounted for by increasing business demanding the provision of additional facilities.

The item of £75,337 16s. 7d. in connection with duplication expenditure is accounted for by the fact that the duplication of the main portions of the railway system being a matter of importance and urgency, the work was pushed forward as rapidly as possible, with the result that the balance on the Railway Loan Account of £2,000,000, voted by Parliament in August, 1910, was insufficient to meet the payments for wages and materials up to 30th June, 1913, and, as the new vote of £3,000,000 was not assented to by Parliament until September, 1913, the excess expenditure was provided from "Loans Expenditure Suspense Account," with the consent of the Colonial Treasurer, who undertook to provide £100,000 per month to carry on the duplication work, without interruption, until the new vote of £3,000,000 was sanctioned.

The item of £123,854 18s. 9d., charged to Railway Store Suspense Account, was necessitated by the Floating Advance of £830,000 being insufficient to meet payments in respect of increased purchases of materials demanded by the increasing business of the Department. The Advance, however, was increased by £170,000 under the Supply Bill for the months of July and August, 1913, and the amount debited to Suspense Account was cleared in July last.

#### (9) Public Works Department.

(a) State Joinery Works.—These works were purchased at a cost of £63,550 5s. 10d. from the Railway Commissioners who had acquired them by way of resumption in connection with the construction of the Flemington to Belmore and Wardell Road to Glebe Island and Darling Island Railways. The Minister for Public Works proposed to include this amount on the Loan Estimates for 1912–13, but to meet Treasury requirements the proposed provision was reduced to £10,000 towards the cost. Payment of the balance of £53,550 5s. 10d. was the subject of arrangement between the Chief Railway Commissioner and the Treasury, and, in order to relieve the Railway Capital Account of the charge, the Colonial Treasurer approved of the temporary provision of the amount from the Loans Expenditure Suspense Account in June, 1913. To recoup this latter account provision has been made on the Loan Estimates for the current financial year.

(b) Railway and Tramway Construction, Water Supply and Sewerage Construction, £144,789 13s. 1d.— Owing to certain Loan Votes proving insufficient, notably for Railways and Country Towns Water Supplies, the Colonial Treasurer provided £200,000 to be afterwards adjusted from Loan Votes, and of this amount £144,789 13s. 1d. was expended.

#### (10) Metropolitan Board of Water Supply and Sewerage.

The excess of £14,670 19s. 9d. is accounted for by reduction of the Board's<br/>Estimates by ....£5,000Repairing damage caused by abnormally heavy storms, March-April, 1913 ...£5,000Increased wages due to Wages Board Award ......2,500Additional pumping expenses to keep up supply during the summer of 1912-132,500

£15,000

(11)

## (11) Murrumbidgee Irrigation Scheme.

The estimates of £980,000 submitted in connection with Burrinjuck Dam in the Murrumbidgee Irrigation Areas were reduced to £350,000, and nothwithstanding that every effort was made to reduce expenditure, without actual breach of contract, it was impossible to avoid excess expenditure to the extent of £293,650 10s. 3d. over the amount appropriated.

# (12) Department of Public Instruction.

The excess of £9,512 9s. 4d. on salaries is due to the extraordinary number of promotions by classifications of teachers, 582 cases in all, and which accounted for increases totalling £6,000; the increased number of teachers employed in connection with the opening of new schools; the opening of new schools is the opening of new schools in the opening of new schools is the opening of new schools in the school of teachers. subsidised schools to meet the extension of education to sparsely populated districts; and the operations of the Minimum Wage Clause.

The excess of £12,240 12s. 7d. on contingencies is accounted for by the large increase in the number of removals of teachers, involving additional travelling expenses; urgent and necessary repairs and improvements to schools, and a further extension of school-furniture works; extra cleaning allowances under Wages Board Award; extension of cookery instruction; and the inadequacy of the Technical

Your Committee after carefully considering the evidence, are of opinion that all the items of increased expenditure are justifiable.

### Sydney, 9th April, 1914.

GEORGE BLACK. Chairman.

# PROCEEDINGS OF THE COMMITTEE.

THURSDAY, 9 APRIL, 1914.

#### Members Present :---

Mr. G. Black, in the Chair.

### Mr. T. S. Crawford.

The Committee met in No. 1 Committee Room, Parliament House.

On the motion of Mr. T. S. Crawford, seconded by Mr. W. C. Grahame, Mr. G. Black was elected Chairman. Statements of explanation in connection with the Premier's Department-Police, Public Health,

State Hospitals, and Government Asylums for the Infirm—read and considered. Mr. T. H. Neely (Accountant, Chief Secretary's Department), sworn, and examined.

Witness withdrew

Statement of explanation in connection with the Treasury Department read and considered.

Mr. A. P. Pearson (Comptroller of Accounts, The Treasury), examined. Witness withdrew.

Statements of explanation in connection with the Sydney Harbour Trust, Stores Supply Committee, Railways and Tramways, Public Works Department, Metropolitan Board of Water Supply and Sewerage, Water Conservation and Irrigation Commission, and the Department of Public Instruction, read and

Chairman to report to Parliament, but to submit Report for concurrence of members of the Committee before signature and presentation to the House.

# MINUTES OF EVIDENCE TAKEN BEFORE THE PUBLIC ACCOUNTS COMMITTEE.

THURSDAY, 9 APRIL, 1914.

Present :---

### Mr. G. Black, in the Chair.

## Mr. T. S. Crawford.

Mr. W. C. Grahame.

Mr. W. C. Grahame.

1. Chairman.] The business of this meeting is to inquire into various items of unauthorised expenditure of the different Departments during the financial year 1912-13, and the Secretary has obtained written explanations which I propose he shall read, the first of which relates to the Premier's Department. 

"Premier : Miscellaneous Services :

"Towards Promoting Immigration and Advertising the State, £9,655 15s. 6d.

"The circumstances surrounding the Immigration movement are such as to render practically impossible any regulation of the expenditure for any one year other than that imposed by the administration of the immigration policy. So long as the nomination system—which is responsible for a large portion of such expenditure—is in operation, its benefits must be extended to any person whose nominees are able to comply with the Regulations then in force. As soon as a nomination is effected, the Government becomes liable for the prescribed contribution, as a nomination is effected, the Government becomes hable for the prescribed contribution, which is actually met when the shipping account in respect of the passage of the nominee is charged to the Immigration Vote by the Treasury. It is the usual experience that a period of about eight months elapses between the date of effecting the nomination and the date of charging the Government contribution to the Vote. It will thus be perceived that when the provide the Immigration of the amount actually available for the Immigration Estimates are passed—say in December—and the amount actually available for the Immigration Vote is ascertained, there must of necessity be numerous commitments which, if faith is to be kept, must be met within the financial year, irrespective of what the voted amount may be. The shipping accounts (involving, as they do, several thousands of pounds) must be paid punctually; otherwise hardship is imposed upon the companies, by whom the resulting loss of

interest

239

Appendices.

# APPENDIX Y-continued.

The Estimate for the Immigration Vote is prepared with the utmost care, interest is borne. and with due regard to liabilities which have been incurred or likely to be incurred under existing conditions during the financial year. When, therefore, the proposed amount is cut existing conditions during the financial year.

- down, payments in excess of Parliamentary appropriation become practically inevitable. "The experiences of the financial year 1912–13 may be taken as an exemplification of the foregoing remarks. During November, 1912, the Cabinet decided upon a modification of the policy of assisted immigration, which involved, among other matters, the restriction of the nomination system, so that nominations were available only to members of the immediate family. Although this modification in the system ultimately reduced the expenditure from the Immigration Vote very considerably, it was during the current financial year that this reduction was felt, rather than during the financial year 1912–13. This is explained by the fact that at the time of the modification there were, as already indicated, very heavy liabilities outstanding in respect of nominations previously effected. Representations to this effect were made prior to the passing of the Estimates, it being pointed out as early as September, 1912, that, even if the nomination system were immediately discontinued, the sum required to ensure checktor exercite result. system were immediately discontinued, the sum required to cover absolute commitments would amount to  $\pounds71,000$ . Notwithstanding these representations, and probably in view of the modification of the policy, the sum of  $\pounds60,000$  only was appropriated by Parliament. It was understood at the time however, that there multiple and the policy of the sum of  $\pounds60,000$  only was appropriated by Parliament. understood at the time, however, that there would be no difficulty in obtaining funds from the Treasurer's Advance Account to supplement the Vote, if it should prove to be necessary. In February, 1913, it became apparent that, as was anticipated, the Vote was quite inadequate, February, 1913, it became apparent that, as was anticipated, the vote that quality and the Colonial Treasurer was accordingly asked to make available additional funds to the extent of  $\pounds 11,000$ . As the Treasurer's Advance Account was exhausted, claims to the extent extent of  $\pounds 11,000$ . As the Treasurer's Advance Account was exhausted, claims to the extent extent of  $\pounds 1000$ . of £9,655 158. 6d. were charged to "Expenditure Suspense Account" during the balance of the
- "It will be perceived, in view of the foregoing explanation, that the excess payment was unavoidable, having been determined by engagements which had been entered into prior to the passage of the Estimates, under the Immigration Regulations then in force. An explicit instruction was, in point of fact, received by this Bureau at the time of the modification, to the effect that faith must be kept with all persons concerned, and that there must be no repudiation of existing liabilities.

3. On the motion of Mr. Grahame, seconded by Mr. Crawford, the explanation was, accepted.

1. The following explanation by the Inspector-General of Police was then read :----

"With reference to your communication dated the 2nd instant, intimating that the Comptroller of Accounts, the Treasury, has reported that during the financial year ended 30th June, 1913, payments in excess of Parliamentary Appropriation were made in respect of this Department as

ň	ows, viz. :							£26,534 13 7	
	"Salaries	 ***	***	***		3.8.47	 	5,207 17 1	
	" Contingencies	 			•••	•••	 	0,201 11 1	
	a farmer and the second start							001 010 10 0	

- £31,742 10
- "I beg to furnish hereunder a statement showing the causes to which the excess payments in question were due :---

#### Salaries.

- "The amount appropriated for the year ended 30th June, 1912, for salaries was £412,107. Owing, however, to an increase of sixty-five (65) in the strength of the Police Force, and an all-round increase of one shilling per diem in the pay of the police, the amount required for
- the payment of salaries for the year ended 30th June, 1913, was estimated at £469,710. "When the Estimates for 1912-13 were under consideration, it was decided by the Premier that each Department which utilised the services of the police should pay for such services, and the estimated cost thereof (£40,204) was deducted from the estimated amount required for salaries (£469,710), and a sum of £429,506 only was provided.
- "When this Department came to render claims on other Departments of Public Service for work performed by the police, it was found that the amounts could not be collected, and the amount actually provided on the Estimates was overdrawn by the sum mentioned (£26,534 13s. 7d).
- "As a matter of fact, the amount actually spent by this Department for salaries was £456,041 -or £13,669 less than the amount estimated.

#### Contingencies.

"With regard to the overpayment of £5,207 17s. 1d. in respect of "Police Contingencies," this is explained by the high cost of forage, rations, and farriery, in addition to which, while a sum of only £1,000 was provided for insurance of Government buildings, the Department had to meet a charge of £1,823 2s. 3d. in respect thereof."

2. Mr. Crawford.] I would like to know the reason why the charges for police service cannot be collected from other departments. Perhaps we might examine the officer representing the Police Department. 3. Chairman.] Yes, I think we had better examine Mr. Neely.

Mr. T. H. Neely, Accountant, Chief Secretary's Department, sworn, and examined :---4. Chairman.] We want you, Mr. Neely, to explain the difficulty that is said to exist in getting a refund

in regard to the services rendered by the police to other Departments. 5. Mr. Grahame.] The Premier directed last year that the system be adopted that each Department using the services of the police should pay for such services, but from the statement just read to us, it seems that system has broken down and we want to know why? It was the first time anything of that kind

fol

#### **REPORT**, 1918-14.

# APPENDIX Y-continued.

had taken place in connection with the Police Estimates, and it was by direction of the then Premier, Mr. McGowen, that the system was initiated. Certain Departments placed amounts on their Estimates in accordance with the direction of the Premier, but when the Treasury was consulted in regard to providing the amount quoted as chargeable to that Department they took exception to it and said it could not be done, and other Departments becoming aware of this followed the lead of the Treasury. The Departments which provided for the services rendered by the police on their Estimates were the Premier's Office, the Chief Secretary's Department, Public Instruction Department, and the Department of Agriculture, and these Departments provided £18,054, leaving a balance of £22,150 not provided for, and, although it was anticipated that £40,204 would be derived from other Departments towards the cost of the police, none of that amount was really made available, owing to the attitude of the Treasury, notwithstanding that £18,054 was voted on the Estimates of some Departments.

6. Chairman.] Do you think the system unworkable? Yes, I think so in the form proposed. The only form in which it could be worked would be by putting a note on the Police Estimates of the value of 7. Mr. Grahame.] No provision for this system has been made on the present Estimates? No. 8. Chairman.] I take it this excess is, therefore, practically a matter of book keeping? Yes.

9. Mr. Crawford.] And as you have gone back to the old system, the difficulty will not arise again this year. Do you recommend that a note be subjoined to the Police Estimates? I think that would be a good way—that is, if the Government wishes to show the amount of work the police do for other Departments. You kept a note of the services rendered to other Departments by the police, did you not ? No ; the police were asked to make an estimate, and the £40,204 referred to was the result of their estimate of the services to be rendered to the other Departments, and with a view to giving effect to the proposed new scheme they then initiated a system whereby the police would keep a note of the services they rendered from time to time to other Departments, but you can see what a lot of detail work that would entail in the aggregate. Had the  $\pounds 40,204$  been collected from other Departments there would have been a saving of £13,699 on police salaries, and that amount would have been available for transfer to contingencies, and would have more than covered the excess of £5,207 there, and the Police Department would not then have had an over expenditure for the year 1912-13.

[The witness then withdrew.] The Committee decided to accept the explanation.

"The Secretary, Public Accounts Committee, The Treasury."

1. The following statement in regard to the Departments of Public Health and of Hospitals and Charities was then read :-

### "Sir,

" Sir,

" Department of Public Health,

"In response to a communication addressed to this Department by the Under Secretary, Chief Secretary's Department, requesting a written explanation in regard to payments in excess of Parliamentary Appropriation during the financial year ended 30th June, 1913, I have the honor, by direction, to forward herewith copies of statements by the Accountants to the Departments concerned, together with copy of a letter by the Director-General of Public Health on the subject, which were prepared at the time of asking for the additional funds, and which fully set out the information now

I have, &c.,

G. H. KING,

Secretary.

# " Department of Public Health, New South Wales,

"I have the lionor to submit for your information copies of reports received by me from the Accountants of the Departments of Public Health and of Hospitals and Charities, setting out the state of the Contingency Votes of the two Departments named (now amalgamated), and showing a shortage amounting in the total to £13,500, in order to complete the requirements of the Department

"The reasons given in the reports for the shortage appear to me to show clearly that the amount voted by Parliament was insufficient, largely caused by unforeseen circumstances which there

"I regret to have to make a request for the provision of more funds, but it is evidently compulsory that some steps be taken to meet the deficiency. I have, &c.,

## ROBT. T. PATON,

"The Under Secretary, Chief Secretary's Department."

Director-General of Public Health.

# Insufficiency of Funds to meet Contingency expenses.

"I have to report that the Contingency Vote for this Department will become exhausted by the end of April, and it will be necessary for at least an extra £4,500 to be provided for ordinary Departmental requirements for the remaining two months of the financial year.

mental requirements for the remaining two months of the mancial year. "The contributing causes of the shortage are:—Claims (includingthose for warded to the Treasury but not paid) unpaid at end of last financial year amounted to  $\pm 1,100$ ; estimate of the Department being cut down by  $\pm 1,250$ ; extra amount to the extent of  $\pm 600$  paid as moiety of Municipal Council Sanitary Inspectors' salaries; excessive price of provisions; and abnormal much salaries in the Coast Hospital caused by epidemic of diphtheria number of patients in the Coast Hospital caused by epidemic of diphtheria.

"The Departmental estimate when submitted was, in accordance with request, cut down to lowest limit and would have proved insufficient. No allowance was made for the abnormally high price of provisions. When calling for annual tenders the Stores Supply Department found that owing to high quotations it was inadvisable in a number of cases to accept tenders, and this Department had to either purchase in the open market or take a monthly contract; the provisions which had to be so procured were butter, forage, vegetables, potatoes, and onions. So high were the prices of these goods

that

Appendices.

that it was difficult at times to get anyone to supply; as much as  $\pounds 22$  per ton had to be paid for potatoes. Fuel also was dearer, being 4s. per ton higher than the previous year. To make matters worse, the Coast Hospital was overcrowded owing to an outbreak of diphtheria, and this necessitated increasing the hospital staff as well.

"The £600 extra for Municipal Councils consisted mainly of arrears not claimed in the previous year.

			]	E. THO	)RNT	HWAITE Acco	l, unt	ant."
Government Asylums for the Infir	mEx	penditur	e for t	he year	1912-	-13.		
alaries :	 	•••• •••		 		£29,819 132	0 3	0 7
To Sundries for expenditure						£29,951 18,286	$\frac{3}{16}$	7 1
Balance available This balance will provide for an average	on 1st 1 monthly	March v expend	 iture f	or the		£11,664	-	6
remaining four months of the year Average expenditure for the past eight	of			 		£2,916 2,285	1 17	10 1
£630 4s. 10d. $\times$ 4 = . "This represents the probable saving or		17s. 4d.				£630	4	9
Contingencies :								
By amount voted ,, repayments to 28-2-1913	 	 	•••	•••	•••	£50,800 42	0 14	
To expenditure to 28–2–1913		Total				£50,842 42,232	14 1	$\frac{1}{9}$
Balance available on 1st March			•••			£8,610	12	4

Apart from £1,206 paid on account of last year's services the average monthly expenditure to 28-2-1913 has been £5,126.

$\pounds 5,126 \times 4 =$	amount	requ	ired for	rema	inder of	the	year,	000 501	0	0
namely :					•••			£20,504 8.610	0	0
Amount available			•••	•••	•••	•••		0,010		0
Shortage								£11,894	0	0

"As there will be a surplus of at least  $\pounds 2,000$  to spare on the Salaries Vote, the amount to be provided by the Government to make up the deficiency will be £9,894, say £9,000.

"The increased expenditure from the Contingencies Vote is accounted for partly in consequence of the daily average number of inmates being 150 greater than the average for last year, and partly in consequence of the increased cost of food supplies, &c.

"The Women's Wing at Waterfall Sanatorium will carry an average number of about 60 throughout the yea

60 at an estimated cost of $\pounds 47 = \dots \dots \dots$ 90 ordinary patients at an estimated cost of $\pounds 25 =$	   	£2,820 2,250			
		£5,070	0	0	

Butter rose as high as 149s. per cwt. in the early part of the year, and gradually receded to 107s. about five months later. It is still being purchased in the open market (a contract not being deemed advisable).

The price of meat is higher all round, was considerably dearer at Waterfall for six months, and in consequence no contract was accepted until 1-1-1913.

Onions and potatoes have advanced to such an extent that only short-dated contracts have been entered into.

Forage has also cost considerably more than it did last year.

The amount asked for originally by the Department was cut down by £2,000.

A. LAKE. Accountant."

2. The Committee regarded the explanation as satisfactory.

1. The following explanations relating to the Sydney Harbour Trust were then read :----Payments from Consolidated Revenue Account, without Parliamentary Appropriation, during the financial year ended 30th June, 1913, £1,701 1s. 7d.

"This excess was caused by an abnormal increase in unforeseen expenses, being cost incurred in the search for the dredge 'Manchester' est during her passage from New Zealand.

Payments

"Sa

"C

E

Payments from Loan Expenditure Suspense Account on account Loan Services, without Parliamentary Appropriation, during the financial year ended 30th June, 1913, £11,445 128 6d.

"Increased wages and advance on price of material are largely responsible for this excess, together with the fact that certain urgent works, which were pushed along vigorously, absorbed more money during the period than was anticipated."

2 The explanations were accepted by the Committee.

1. The following statement in regard to the Stores Supply Committee was then read :-

Payments in excess of Parliamentary Appropriation for year ended 30th June, 1913.

- "The Departmental Estimates for the year were reduced by £17,084, and in March, 1913, when the Vote was found to be practically exhausted, the Honourable the Treasurer, upon a report by the Comptroller of Accounts, and a recommendation by the Under Secretary for Finance and Trade, approved of the sum of £12,800 being provided from the Treasurer's Advance Account, in anticipation of the Departmental Vote being supplemented before the end of the year by the transfer of savings on other Votes.
- "Out of the amount of £12,800 so provided, the sum of £10,993 9s. 9d. was expended, which, however, was afterwards reduced by £10 6s. 6d. wrongly charged to this Department in a London account, bringing the actual expenditure to £10,983 3s. 3d., as shown by the Treasury."

2. The Committee decided to accept the explanation.

1. The following explanation was then read of the excess expenditure by the Treasury in respect of interest on uninvested cash balances at the credit of various accounts in the temporary possession of the Government :-

- "When the Estimates for the year 1912-13 were prepared, interest at the rate of  $2\frac{1}{2}$  per cent. per annum was estimated to be required for the period 1st July to 27th December, 1912, on a deposit of £750,000 lodged by the Commonwealth Government. "This deposit was renewed for twelve months from date of maturity (27th December, 1912), with
- interest at rate of 4 per cent. per annum.
- "In addition to this amount, a deposit of £200,000 at 4 per cent. per annum was accepted from the Commonwealth Bank on 30th April, 1913, the interest on which fell due on 30th June, 1913.

"The amount of interest which was not provided for on the vote was therefore :----

"Commonwealth Government-Interest on £750,000, at 4 per cent., from 27th

December, 1912, to 30th June, 1913 ... "Commonwealth Bank—Interest on £200,000, at 4 per cent, from 30th April, 1913, £15,410

to 30th June, 1913 ... .... ... ... ... ... ... 1,170

> Total ... ... ... £16,580 ....

"This additional interest could not have been foreseen, as it was not known at the date the Estimates were prepared that the Commonwealth Government intended to renew the deposit, neither was it anticipated that the Commonwealth Bank would offer £200,000 on deposit.

2. Chairman.] I think we should have some further information in regard to this item, particularly as to whether the money was used or whether it was allowed to lie idle at the Treasury. Perhaps we had better examine the Comptroller of Accounts.

# Mr. A. P. Pearson, Comptroller of Accounts, The Treasury, examined :---

3. Chairman.] We want you to give us some further information in regard to the item of £16,501 6s. 10d. interest on uninvested cash balances at the credit of the various accounts in the temporary possession of the Government. Is that word "interest" to be taken literally ?-It refers to funds deposited with the Treasury. What we term invested funds are funds invested in Stock, Treasury Bills, or Debentures; and uninvested funds are simply deposits lodged with the Colonial Treasurer. The deposit by the Commonwealth was lodged with us for a term, and provision was made to cover the interest; but subsequently the deposit was renewed, and we had consequently to pay more interest than originally anticipated. There are various other amounts lodged with us on deposit. The Savings Banks, for instance, hold deposits with us, and they are not regarded as funded or invested amounts.

4. Is it money you are using? It is simply money taken by the Colonial Treasurer when it is not convenient to raise a loan.

5. But was it merely lying in the Treasury idle and useless? It is really used to partly cover the over-drawn amount of the Loans Account. In regard to the Savings Bank, I might mention that it is required to lodge 50 per cent. of its liquid assets with the Treasury or the banks; but it cannot get interest from the banks, the money being at call, and the deposits therefore stay with us. 6. The Committee regarded the explanation as satisfactory.

1. The following statement of explanation in regard to excess Railway expenditure was then read :--

# Increased Expenditure Railways and Tramways, 1912-13.

"The Estimates-in-Chief for 1912-13 provided for £4,390,829 to cover the working expenses of the Railways, and, similarly,  $\pounds 1,474,121$  for the Tramways, making a total of  $\pounds 5,864,950$ , or an increase of  $\pounds 442,864$  over the cost for the previous year. This provided for an anticipated increase in the revenue of  $\pounds 300,000$  from the Railways and  $\pounds 170,549$  from the Tramways, or a total of £470,549. The increase in revenue, however, amounted to £268,819 from the Railways and £182,048 from the Tramways, or a total increase of £450,867, or only £19,682 less than expected.

"The actual expenditure exceeded the amount provided by £519,469 18s. 7d. made up of-Railways £432,681 15s. 4d. and Tramways £86,788 3s. 3d. 5793—2 H

"The increased amount expended in connection with the working of the Railways and Tramways during the year 1912-13, viz., £519,469 18s. 7d., was caused as follows :-

Extra cost of June Store Issues, charged at Treasury in the month of June

in order to provide funds on the Store Advance Account. This practithirteen months' issues to be debited within the year,

cally caused thirteen months issues t	0 00 1	autorited	11		the Card	
whereas provision was only made for the	cost o	f twelve	mont	hs' issue	es in	0110.001
the Estimates						£116,004
Extra relaying or renewing of rails						5,997
Extra repairs to Permanent-way						81,318
Extra repairs to Station Buildings and Car	Sheds				• • •	22,805
Extra repairs to Electrical Way appliances						7,722
Extra wages of Drivers and Firemen						45,492
Extra wages of Cleaners, &c						13,468
Extra cost of Coal and Coke						23,630
Extra cost of Water						2,595
Extra cost of Repairs and Renewals of Car	riages	and Wa	gons			49,364
Extra cost of working—Traffic Eranch Rai	lways	(includi	ng Cor	npensat	ion)	141,877
Extra wages of Tram Electrical Drivers an	d Con	ductors				16,671
Extra wages, Ticket Check, Tramways						5,664
Extra wages, ficket oncor, framways						5,819
Extra cost, Compensation, Tramways	•••	•••				
						£538,426
T 1				100		18,956

Less decreases under other heads ....

£519,470

- "It may be explained, however, that the Chief Commissioner's estimates for 1912-13, as originally submitted, asked for £6,164,950 to meet working expenses, but at the request of the Treasurer the amount was reduced by £300,000, an undertaking being given by the Treasurer to provide any additional amount that might be necessary later in the year. If this is to be allowed for, it will be seen that the amount of the Chief Commissioner's estimates was only exceeded by £219,470, and of this amount there was a special item of £116,004 for an extra month's stores issues debited to the year which certainly could not have been foreseen when the estimates were prepared. The balance of the excess expenditure, viz., £103,466, was caused by increased rates of pay given to the staff by Wages Board Awards, and the operation of Clause 26 of the Industrial Arbitration Act, 1912, over and above the expected increases from these sources.
  - "Railways-

Additions to Railway Lines, Stations, and Buildings, and for £37,006 8 9

other purposes ... --- --- ---"As regards the increased cost under additions to Railway Lines, Stations, Buildings, and for other purposes (Loans) amounting to £37,006 8s. 9d., it is pointed out that the increasing business demanded the provision of additional facilities, and of the more urgent works it was necessary to carry out may be mentioned :-

		05 025
1. Extension of erecting shop at Eveleigh	••• •	£5,935
2. Provision of grain shed, sidings, weighbridge, &c., at Illabo		1,769
3. Provision of grain shed, sidings, weighbridge, &c., at The Rock		2,678
4. Twelve residences for the traffic staff at Harden		2,266
5. Lismore, additions to Station Buildings, loop siding, &c	••• •	1,721
6. Provision of boiler washing plant at Bathurst		1,726
7. Additional siding accommodation at Heathcote for storage of	coal .	2,435
8. Purchase of land for Station Yard, Alexandria	£46,8	57
Extension of marshalling siding, Auburn	7,33	33
Extension of carriage shed, Macdonaldtown	2,3	
Hatension of carriege and f		- 56,509
		075 020
		£75,039
Less partial provision made in Estimates-in-Chief		38,033
T Piter Thimsto		37,006
Excess expenditure over Estimate	***	

# "Cost of duplicating portions of Main Trunk Lines of Railways and other works

in connection therewith ... ... ... ... ... ... ... £75,337 16 7 "The duplication of the main portions of the railway system being a matter of importance and

urgency, the work was pushed forward as rapidly as possible, with the result that the balance on the Railway Loan Account of  $\pounds 2,000,000$ , voted by Parliament in August, 1910, was insufficient to meet the payments for wages and materials up to 30th June, 1913. As the new Vote of  $\pounds 3,000,000$  was not assented to by Parliament until September, 1913, the excess of expenditure over the Vote of £2,000,000 was provided from the "Loans Expenditure—Suspense Account," with the consent of the Treasurer, who undertook to provide £100,000 per month to carry on the duplication work, without interruption, until the new Vote of £3,000,000 was sanctioned.

# Railway Store Suspense Account, £123,854 18s. 9d.

"In view of the largely increasing business of the Department, necessitating a corresponding increase in the purchase of materials, the floating Advance of £830,000 was found insufficient to meet the payments that became due on account of materials imported, as well as for local purchases. In order that no delay should be made in the settlement of the latter accounts, arrangements

arrangements were made with the Treasury to debit the April London Account of £123,854 18s. 9d. (dealt with in the Treasury books in June) to a Suspense Account, pending provision by Parliament of a larger advance.

- "It may be pointed out that in the Supply Bill for the two months ended 31st August, 1913, the Advance was increased by £170,000, and the amount debited to Suspense Account cleared in July last."
- 2. Mr. Crawford.] What do they include in the item of £123,854?
- 3. Mr. Grahame.] All kinds of materials, including sleepers.
- 4. Mr. Crawford.] Does it include sleepers?

5. Mr. Grahame.] Yes, and there are hundreds of thousands of sleepers lying along the lines which are all paid for from the Stores Account.

6. Chairman.] All these railway items total £755,668.

7. Mr. Crawford.] That is a big amount, but allowance has to be made for the  $\pounds$ 300,000 reduction made by the Treasury in the original estimate.

8. Mr. Grahame.] Which leaves about  $\pounds 455,000$  to be accounted for, and then there is the thirteen months' charge instead of twelve months for the year's stores, which brings the amount down to about  $\pounds 350,000$ , so after all it is not a very large sum for a big concern like the railways.

9. Chairman.] No, and I think the excess was unavoidable.

## 10. The Committee agreed that the explanation be accepted.

Treasury Expenditure Suspense Account.-State Joinery Works, Rozelle, £53,550 5s. 10d.

- "For the purpose of constructing the Flemington to Belmore and Wardell Road to Glebe Island and Darling Island Railways, the Chief Commissioner for Railways gave notice on 13th January, 1911, of resumption of the leasehold area of 1 acre 2 roods  $19\frac{1}{4}$  perches, having frontage to Rozelle Bay, in possession of the firm of Messrs. Binns, Wadge, and Brown.
- "The firm also occupied a freehold of 2 acres 2 roods 15 perches close to, but separated from, the leasehold by Abattoir-road. On this area the timber and joinery business of the firm was conducted, the leasehold being used for wharfage purposes in connection therewith.
- "Upon the proclamation of resumption, the firm gave notice of its claim for compensation for severance, disturbance of business, and prospective loss on forced sale of plant, stock, &c.
- "Ultimately, on the report of the Railway Estate Agent, the Chief Commissioner agreed to take over the whole business as a working concern, for the following sum :— £64,420 19s. 4d. (trusting to be enabled to find a purchaser for the business, which was only acquired to avoid what were considered to be exorbitant claims for damage by severance).
- "The business was taken possession of by the Chief Commissioner on the 1st October, 1911, and, pending a sale, it was necessary to carry on the trade as usual.
- - "For 2 acres 2 roods 151 perches of land with all improvements, machinery, and plant situated thereon (including £1,000 as portion of goodwill), stock of timber, &c., in yards—£63,550 5s. 10d.

10a.		1							aller the faile		a following
Goodwill						100.00	a three	1 80 131	£1,000	0	0
Land									3,761	.3	
Buildings				-					6,163	9	2
Plant and	Machine	ry							9,101	Ĩ	4
Horses									367	10	Ō
Vehicles				· · · ·					0.01	0	0
Harness		•••							158	6	6
Office furr	niture	•••	•••		* ***				170	10	9
											1 Y
Stock, Tin	han ha			i de the					£21,013	1	0
Stock, III	uber, ac.	•••	•••	• • •	•••				42,537	4	10
			Total								
			rotar	•••	•••	. ***	•••	•••	£63,550	5	10

- The prices charged by the Chief Commissioner to the Minister for Public Works on the buildings, plant, machinery, live-stock, vehicles, and furniture were slightly in excess of the cost which the former paid to Messrs. Binns, Wadge, and Brown on resuming and taking over the business eight months previously.
- To meet the purchase money due to the Chief Commissioner, the Minister for Public Works proposed to include the amounts due on the Loan Estimates for 1912–13. To meet Treasury requirements the proposed provision was reduced to £10,000 towards the cost, which was voted in the Schedule to Industrial Undertakings £246,000 appropriated under the Loan Appropriation Act, No. 57 of 1912. This amount was paid, leaving a balance of £53,550 5s. 10d. due to the Commissioner. The question of the payment of the balance of the account was the subject of arrangement between the Commissioner and the Treasury. In order to relieve the Railway Capital Account of the charge, the Treasurer approved of the temporary provision of the amount from the Loans Expenditure Suspense Account in June, 1913. To recoup this latter account provision has been proposed on the Loan Estimates for the current year.

Appendices.

### Payments from "Loans Expenditure Suspense Account" on account of Loan Services without Parliamentary Appropriation during the financial year ended 30th June 1913 Appropriation during the financial year

Appropriation auring the fin	iancias	year en	idea 30th	h June, 1	913.				
"Railway Construction-				£	s.	d.	£	8	d.
Wagga to Tumbarumba-further sum	1			£9,833	5	8			ч.
North Coast Railway-further sum				49,456	2	7			
Glenreagh to Dorrigo—further sum				315		4	1. 1. 1.		
Parkes to Peak Hill-further sum	5.0		!:	10,002		9			
Muswellbrook to Merriwa—further sum			1.1	6,508		6			
Galong to Burrowa—towards				8,485		11			
Forbes to Stockinbingal-further sum				8,366	10	10	iter-		
Dunedoo to Coonabarabran—further su	m		110	5,814	3	4			
City Electric Railway-towards				307	16	7			
Finley to Tocumwal-towards	4.4	si.		4,870	10	11			
Moree to Mungindi-further sum				8,910	and the	0			
Wyalong to Cudgellico-towards				51	14	1			
Burren Junction to Coonabarabran-tow	wards			471	18	11			
and the state of the second					in .		113,393	16	5.
"Tramway Construction							IT IN THE R		X
Tramways Generally-further sum	1	4.12		2,738	6	6	2,738	6	6
"Water Supply-									
Country Towns Water Supplies-furthe	r sum			28,460	0	1	28,460	0	1
"Sewerage Construction—				20,100	•		20,100	v	÷
		Classe	ala						
Country Towns Sewerage and Storm further sum		Chann	els-	10		H			
	+++	***		42	4 5	5 8	107	10	14
Newcastle Sewerage—further sum	•••	•••	•••	155	Ð	8	197	10	1
				-	-		£144 789	1.9	
							+ 44 189	13	

£144,789 13

"The copies of papers attached show the circumstances under which the Hon. the Colonial Treasurer authorised the payment of £200,000 from Loans Expenditure Suspense Account. The sum of £144,789 13s. 1d. as detailed above was expended under this authority.

#### "Treasury, A. 4875, 13/6/13.

Public Works, 12/6/13, U. 13/5289-156.

Treasury Expenditure Suspense Account for Loan Works. "Owing to the exhaustion of certain Loan Votes, notably for Railways and Country Towns Water Supplies, the Treasury provided the sum of £100,000 as a Treasury Expenditure Suspense Account, to be adjusted from Votes hereafter. "Of this £100,000, debits have been passed to the extent of £91,267, leaving a balance of f8 733

£8,733.

"As this will be exhausted immediately, it is suggested that the Under Secretary, Finance and Trade, be asked to provide a further amount of £150,000 for similar purposes, especially for Railways, Tramways, and Country Towns Water Supplies. This amount is required for the remainder of June and for July. Payments therefrom in July will become a charge upon the Supply Bill, which it is presumed will be passed towards the end of that month.

"Portion of the payments from these Treasury Expenditure Suspense Accounts will be liquidated in the adjustment of the Floating Advance Accounts for this financial year, but the exact details and amounts cannot at present be stated.

#### THOMAS R. STEEL,

Accountant. 12/6/13.

"P.S.—*Re* provision of £100,000—Misc. 13/4957-156 to Acct., 4/6/13. A.A.S., 12/6/13. I shall be glad if the balance of the amount asked for at the end of last month, so far as loans are concerned, be made available, namely, £100,000. The Revenue Expenditure will not require further support.—J.D., 13/6/13. Under Secretary, Finance and Trade. Submitted for Treasurer's consideration.—J.W.H., Under Secretary, 13/6/13. Approved.—J.H.C., 13/6/13. Comptroller of Accounts, 13/6/13. Noted.—£100,000 further approved from Loans Expenditure Suprement.—A.L. 14/6/13. Comptroller of Accounts, 13/6/13. Suspense Account.—A.L., 14/6/13.

"Sir.

" Director-General.

U. 13/4564-155.

Department of Public Works, 20 May, 1913.

"Referring to the interview which I had with the Hon. the Treasurer and yourself yesterday afternoon in regard to the further provision being made for the expenditure which is being incurred in this Department on account of Loan and Revenue Votes, I have now the honor to place before you the position of affairs so far as this Department is concerned, having regard to the balances and Votes which were available at the beginning of the financial year 1912-13 and the expenditure which has taken place in that year between the 1st July and 30th April.

"The position is, as pointed out by me, that after the passing of the Estimates there was to the credit of the Department on Loan Votes and balances a sum of £2,478,885. Of this, £1,932,945 was expended up to the 30th April last, thus leaving a balance of £546,669.

"It will, therefore, be seen from the above figures that, provided the balances standing to the credit of the Loan Votes at the end of April could be operated upon as one vote for the works in hand, there would be a sufficient amount available to carry through to the end of the financial year. As, however, this cannot be done, some of the Votes must be supplemented if the works are to be continued at the present rate of progress, notwithstanding that in the cases of other Votes there will be a considerable balance unexpended at the termination of the financial period.

A month i one.

"The

"The above remarks apply more particularly to the Railway Construction and Country Towns Water Supply Votes. In the former it will be necessary to provide a sum of £150,000, and in the latter £35,000 should be made available. It is possible, too, that some of the other Votes will be a little short, and, in the circumstances, I propose that a sum of £200,000 be made available to this Department for Loan purposes, and this sum will unquestionably carry us on at the present rate of progress on the different works up to the 30th June next, leaving provision to be made after that date by means of the Supply Bill.

"As regards the Revenue Votes—a sum of £343,199 was voted. Of this, to the end of April last, £334,365 were expended, leaving a credit balance of £8,834 2s. 1d; but there are advances amounting to £27,513 6s. 10d., which would give a total credit balance of £36,347 8s. 11d. on that date. It will be seen the average expenditure is about £33,000 per month from Revenue Votes and only £37,000 are available, so that to carry the Department through to 30th June next another £30,000 or thereabouts will be required. I have, &c.,

J. DAVIS,

Director-General of Public Works.

"The Under-Secretary for Finance and Trade."

Treasurer decided on 30th May, 1913 -

"Payment £100,000 on behalf of Loan and £15,000 from Revenue."

2. The Committee decided to accept the explanation.

1. The following explanation relating to the items under the Metropolitan Board of Water Supply and Sewerage was then read :---

"The amount set down in the estimates of the Board was reduced by £5,000, and it was subsequently found that the sum provided was not sufficient to meet requirements. Application was then made for the restoration of the item of £5,000, and a request also made for provision of an additional sum to cover the following items, viz.:—

(1)	) Repairing	damage	caused	by	abnormally	heavy	storms,	March-April,	
100	1. The second se				The state of the s		the could be an entering the second	and the second	

1-1	1913, i.e.—	non mp	,	£	£
	Cleaning out sewers			1,000	
	Repairing damage to motor windings at Low-level Stations			200	
	Damage to Upper Canal and Head Works-landslips, &c.			1,500	
	Repairing break in Liverpool Main			300	
	Cleaning out Filter Media, Chatswood Sewage Outfall	•••	•••	2,000	5,000
(2)	Increased wages to 30th June, 1913, due to Wages Boar	rd Awa	rd.		5,000
	April, 1913			e.	2,500
(3)	Additional pumping expenses due to installation of boostin	g plant			
	keep up supply to Sydney and Suburbs during summer, 1912	1-13			2,500
					10.000
	dual			£	10,000

"The actual amount expended was £14,670 19s. 9d."

2. The Committee resolved that the explanation be accepted.

1. The following statement relating to the Water Conservation and Irrigation Commission was then read :---

"The late Murrumbidgee Irrigation Trust, consisting of three Ministers of the Crown—the Honorable the Minister for Works, the Honorable the Minister for Agriculture, and the Honorable the Minister for Lands—laid it down that an area of land should be made available as irrigation farms on the Murrumbidgee Irrigation Areas early in January, 1912. The farms were actually granted in July of that year. Some considerable time prior to this date, the Executive Officer of the Murrumbidgee Irrigation Trust prepared his Estimates in connection with the construction work at Burrinjuck Dam and on the Murrumbidgee Irrigation Areas. These Estimates were based on the idea of the Murrumbidgee Irrigation Trust that there would be a large rush of applicants for the first subdivision. Instructions had previously been issued for the making available of 500 farms, in order that the rush of settlers might be coped with. Taking everything into consideration, the Executive Officer was of opinion that £500,000 would be required to carry on the construction work at Burrinjuck and on the Areas, and he submitted his figures accordingly.

"The Trust also decided on a policy of resuming lands straight out from the owners, and the matter of an estimate of the probable cost of such resumptions was left in the hands of the Government Land Valuer, who supplied figures showing that  $\pounds 400,000$  would be required for land resumptions on the Murrumbidgee Irrigation Areas, and  $\pounds 80,000$  for land resumptions in connection with the Burrinjuck Dam, and these were duly submitted, together with the estimate above referred to of  $\pounds 500,000$ , for approval.

"It might be pointed out that of the 500 farms which were gazetted as being available, 200 were taken up, and these were more or less scattered about amongst the 500 blocks referred to. Provision had to be made to provide water to these blocks, and practically it meant as much work and as much expenditure to provide water to the 200, scattered as they were, as it would have meant to provide water to the 500. The late Trust were absolutely bound to provide water to the farms taken up, which meant that as far as the channelling and the structure work were concerned, the money estimated as required by the Executive Officer had to be spent. Otherwise the Crown would have been mulct in unlimited damages for breach of contract.

"A similar state of affairs existed at Burrinjuck. The Burrinjuck Dam is being constructed by Contractors who are being paid at per cubic yard of concrete work. The greater the amount of concrete work carried out by the Contractors, the greater amount of money which has to be paid, and there was no possible way of reducing the estimate in connection with this work.

"On the 6th December, 1912, the Executive Officer was written to by the Director General of Public Works, telling him that the total sum of £350,000 had been included in the Loan Vote for 1912 for Water Conservation, Irrigation, Water Supply, Sewerage, and Drainage. This amount of £350,000 was split up as follows :---

For construction of works under the Burrinjuck Dam, &c To meet compensation in respect of land resumed for construction of Burrinjuck Storage Reservoir	280,000 20,000 50,000 £350,000
and compared with the estimate of the Executive Officer and Land Valuer as follows :	£500,000 80,000 400,000 £980,000

- "On receipt of advice that the Estimates had been so largely reduced, everything that could possibly b done to reduce expenditure, without breach of contract, was done. Wherever an officer or employee could be done without, his services were dispensed with; but, as stated above, it was impossible, in view of what were in effect contracts entered into by the Government, to come down to anything like the money voted by Parliament.
- "It will be noted that in the case of the construction work, although the amount voted was exceeded by £109,995, the estimates as presented by the Executive Officer were reduced by £220,000. The difference between the two amounts represents the cost of the works which were not proceeded with when it became known to what extent the estimates had been reduced.
- "In connection with the item "Acquisition and disposal of land for settlement purposes," although the amount spent over the sum voted was £183,655 1s. 10d., on the other hand the amount voted was less than the original estimates supplied by an amount of £230,000, the difference between the the two amounts representing claims which were held over from the financial year 1912-13 to the following year.
- "The above is the only explanation which can be given in connection with the amount spent on account of Loan Services without Parliamentary Appropriation, and the figures are submitted for the consideration of the Public Accounts Committee."
- 2. The Committee decided to accept the explanation.
- 1. The following explanation relating to the items under the Public Instruction Department was then read :--

### Salaries, Excess, £9,512 9s. 4d.

"When preparing the Estimates for 1912–13, it was not anticipated that such a large number of promotions in classification and consequent increase of Teachers' salaries would take place. The extraordinary number of promotions by classifications of Teachers to classes 3B, 3A, and 2B, 582 cases in all, alone accounted for increases totalling £6,000. Other contributing causes for the increased expenditure were the opening of new schools, increased number of Teachers employed, the opening of new subsidised schools to meet the extension of education to sparsely populated districts, and the operations of the Minimum Wage Clause.

# Contingencies, Excess, £12,240 12s. 7d.

- "This excess of expenditure over the amount appropriated is accounted for by the large increase in the number of removals of Teachers, involving additional travelling expenses; urgent and necessary repairs and improvements to Schools and a further extension of School Furniture Works; extra cleaning allowances for School Cleaners under Wages Board Award, 1912; extension of Cookery Instruction. In addition to these causes, the Technical Education Vote for Contingencies, which was £5,500 less than that for 1911-12, proved inadequate, a further £2,400 being expended on urgent claims.
- "I would point out that when preparing the Estimates of Expenditure for 1912-13, it was impossible to anticipate these extraordinary requirements, and the fact that the expenditure for the last six months of the financial year exceeded that of the first six months by £17,000 (out of an excess expenditure of £21,763) proves conclusively that the excess amount expended was required for services which did not exist until some months after the estimate was prepared."
- 2. The Committee decided to accept the explanation.
- 1. Mr. Crawford.] I would suggest that the Secretary be instructed to draft a report and submit a copy to each member of the Committee for consideration prior to the report being signed by the Chairman and presented to Parliament. This course was adopted last year and may do away with the necessity for another meeting.
- 2. Mr. Grahame.] Yes, I think that is a good suggestion.
- 3. Chairman.] Very well, I will be glad if the Secretary will do so.

GEORGE BLACK, Chairman.

Sydney : William Applegate Gullick, Government Printer. -1914.