1942.

NEW SOUTH WALES.

REPORT

OF


THE AUDITOR-GENERAL UNDER THE AUDIT ACT, 1902,

FOR THE

FINANCIAL YEAR ENDED 30TH JUNE, 1942.

THE PUBLIC ACCOUNTS PREPARED BY THE TREASURER.

Wholly set up and printed in Australia, by ALFRED HENRY PETTIFER, ACTING GOVERNMENT PRINTER, SYDNEY, NEW SOUTH WALES



Wh 31697 JNB2 H 2 Smooth Pumple Risple waterwate Manella durides gloch Kepped Hilds please watch utting of pages

PUBLIC ACCOUNTS.

(FOR THE YEAR ENDED 30TH JUNE, 1942, WITH REPORT OF THE AUDITOR-GENERAL.)

The Auditor-General to The Honourable the Speaker of the Legislative Assembly.

> Auditor-General's Department, 22nd September, 1942.

The Honourable the Speaker of the

Legislative Assembly.

Sir,

In compliance with the provisions of sections 60 and 62 of the Audit Act, 1902, I have to present to you for transmission to the Legislative Assembly the accompanying copy of the Public Accounts prepared by the Colonial Treasurer, together with my certificates and report thereon.

The documents have been submitted to the State Publicity Censor who has passed them without deletion or amendment.

> I have the honour to be, Sir, Your obedient servant,

> > E. H. SWIFT,


Auditor-General.

PUBLIC ACCOUNTS.

AUDITOR-GENERAL'S REPORT, 1941-42.

TABLE OF CONTENTS.

							Fag	e
Introductory	•••				•••		7	
Financial Result, 1941-42		•••					9	
Accumulated Deficiency, Consolida	ted R	evenue	Fund				10	
Consolidated Revenue Fund							13	
D							14	
т							15	
							15	
Expenditure on War Precauti	ons ar	nd [.] Nati	onal E	mergen	cy Ser	vices	17	
Expenditure from the Vote ' Relief of Unemployment a	' Worl	ks, Gra	nts, Lo	oans an	d Adv	ances f		
Expenditure on Freight Conces for Railways for Losses					he Com 	mission	ner 19	
Contribution to the Hospital F	und						20	
Recoverable Expenditure							20	
Contribution to Miners' Pensio	on Fur	nds					21	
Family Endowment			•••				21	
Production of Charcoal for Pr	oducer	Gas	•••			•••	21	
Business Undertakings							22	
Department of Railways							22	
Metropolitan Transport Trust							22	
Newcastle and District Transp	port T	rust	•••				23	
Road Transport and Traffic F	und						24	
Maritime Services Board—Syd	dney F	Iarbour	Trust				24	
Closer Settlement Fund	•••						25	
Treasurer's Aggregate Cash Accou	nt						26	
Special Deposits Account							26	
Advances for Departmental V	Workin	ng Acco	unts a	nd oth	er Puri	ooses a	nd	
Advances to be Recovere	d Acco	ount			•••		27	
Deficiency Loans							28	
Metropolitan Water, Sewerage	and]			d—Adv			28	
Public Debt and Loan Operations						coount	29	
Loan Liability to the Common							29	
General Loan Account	•••						31	
Sinking Fund							33	
Loans Raised Under Guarant	ee of t	he Stat	е				35	
Guarantees Given by the Gov	ernme	nt					36	
General							38	5
Housing Commission							38	;
Bungendore to Captain's Flat							38	3
Finances of Irrigation Areas a	and Di	stricts					39)
London Account	•••						39)
Debts Written Off							39)
Form of the Public Accounts		•••					39)
Certificates and Statements r 1902		•••	r Sectio	on 60 o	of the A	udit A	39)
Expenditure Unauthorised in	Suspe	ense	•••				40	
Report of the Public Account							40	
Administration							40	
List of Appendices		-					41	



AUDITOR-GENERAL'S REPORT

ON THE PUBLIC ACCOUNTS PREPARED BY THE TREASURER FOR THE FINANCIAL YEAR ENDED 30th JUNE, 1942.

INTRODUCTORY.

Under the Audit Act, 1902, I am required to examine and report upon the Treasurer's Public Accounts.

The accounts and funds known as the Public Accounts include the Consolidated Revenue Fund, the General Loan Account, Special Deposits Account and the Closer Settlement Account. The form of the accounts is prescribed by the Audit Act, and the procedure for their preparation and examination and for reporting upon them is laid down by Sections 58 to 62 of that Act.

The Public Accounts as now constituted do not include the finances of the Railways and other Business Undertakings and are not a complete presentation of the State's financial position.

When the present Audit Act was introduced in 1902 the accounts of these undertakings formed part of the Public Accounts, all receipts and payments being included in the Consolidated Revenue Fund. The account of the Consolidated Revenue Fund was then a complete statement of revenue operations and the annual surplus or deficiency of the State was shown in the balance of receipts against payments of that fund. Clearly, the intention of the Audit Act, as expressed in the Sections providing for the preparation and examination of the Public Accounts in their then existing form, was that Parliament should be supplied with a statement setting out the position of the finances completely, and that this statement should be subject to audit and report by the Auditor-General.

This intention was fulfilled in the Public Accounts prepared and submitted to Parliament each financial year until 1928–29, when the finances of the Railways and other Business Undertakings were separated from the Consolidated Revenue Fund. The undertakings no longer formed part of the Public Accounts. Despite this change they were still an integral part of the State's finances and there remained the need for an annual statement of account, aggregating the operations of the various activities and giving the same complete presentation of the annual surplus or deficiency as had been given previously by the account of the Consolidated Revenue Fund.

Legislation adapting the form of the Public Accounts to the new conditions, however, was never introduced.

Modern conditions have tended towards an increase in the business activities of the State and there are a number of undertakings owned and controlled by the Government, the operations of which enter into a consideration of the general financial position. It would not be practicable to incorporate the annual results of all of these into a single statement unless the scope of the Public Accounts were elaborated and new accounting methods were designed, and it is indeed doubtful whether the delay in presenting the accounts, which would be likely to occur under any such arrangement, would be warranted. The operations of the major Business Undertakings, however, have a vital effect on the Consolidated Revenue Fund, with which they are closely interrelated, and a combination of the finances of such undertakings with those of that Fund provides a reasonably full statement of the financial position.

It is the practice of the Treasury to issue a statement after each 30th June showing the surplus or deficiency of the preceding financial year. This statement combines the finances of the Railways and other Business Undertakings and Statutory Bodies, including the Department of Main Roads, with the Consolidated Revenue Fund. In the Treasurer's Budget Papers a further statement is issued from which, however, the Department of Main Roads is excluded. A variation again occurs in the customary presentation of the Treasurer's Public Accounts in which the account of revenue receipts and payments is limited, in terms of the Audit Act, to the Consolidated Revenue Fund.

The disparity in the amount shown as the annual surplus or deficiency in each of the several statements is a cause of confusion, indicating the desirability for legislation altering the form of the Public Accounts and the adoption of a standard method of arriving at the result of operations for each year. At a later date suggestions will be made to the Government for the amendment of the Audit Act with these objectives in view.

It is proposed to deal in this report with the following :--

Consolidated Revenue Fund, Department of Railways, Metropolitan Transport Trust, Newcastle and District Transport Trust, Road Transport and Traffic Fund, Maritime Services Board—Sydney Harbour Trust.

This treatment is in keeping with the method of the Treasurer's Annual Budget Statement.

It will be seen that two large public utility undertakings, viz., the Metropolitan Water, Sewerage and Drainage Board and the Hunter District Water Board are not included. The funds of these undertakings originally formed part of the Public Accounts, but the undertakings are now set up under the control of autonomous bodies administering their own funds which, unlike the Railways and other activities shown above, are no longer incorporated in the Treasurer's Cash Account. The funds controlled by the Department of Main Roads are also excluded. The receipts of that Department are derived from special taxation and are set aside to meet expenditures on the construction and maintenance of roads. Obviously it would be misleading to include any balance of receipts available only to meet specific expenditures, as part of the general surplus of the State.

The Audit Act prescribes that the Public Accounts are to be submitted to me by the Colonial Treasurer within six weeks of the close of each financial year and to be transmitted, within a further six weeks, to the Legislative Assembly, accompanied by my report thereon. The statutory time limitation whilst affording full scope for the audit and examination of the Public Accounts, precludes a complete review of the Railway Department and the other Business Undertakings shown above. The audit of the accounts of these undertakings has, however, been advanced to such a stage as to permit verification of the results of operations for the year.

FINANCIAL RESULT, 1941-42.

The combined operations of the funds and undertakings referred to in the introduction to this report, as shown by the Public Accounts and the accounts of the undertakings, resulted in a surplus of £885,720 12s. 8d.

Fund or Undertaking.			Surp	olus.	-	
		1000	£	s.	d.	
Consolidated Revenue		1.2	 402,897	7	0	
Department of Railways			 203,898	19	5	
Metropolitan Transport Trust			 19,412	4	4	
Newcastle and District Transport Trust			 7,428	13	5	
Road Transport and Traffic			 *			
Maritime Services Board—Sydney Harbour Trus	t		 252,083	8	6	
			885,720	12	8	

* Receipts equal Payments.

The Consolidated Revenue Fund is an account of cash receipts and payments. With the exception of the Road Transport and Traffic Fund, which is a medium for the receipt and disbursement for prescribed purposes of certain motor traffic fees, the accounts of the remaining activities are compiled on an income and expenditure basis. Debt charges consisting of Interest, Exchange and Sinking Fund are met primarily from the Consolidated Revenue Fund which is recouped by the Business Undertakings for their proportion of the charges. No allowance has been made in the above statement for debt charges met from Consolidated Revenue Fund in 1941–42 and also taken into the accounts of the undertakings as a liability to that fund at the close of the year. The amount involved is $\pounds4,703$ 12s. 1d.

The year was noteworthy for buoyant revenues. Governmental receipts reached a record high level, and earnings of the Railways and other Transport systems were enhanced as a result of the increased volume of traffic due to war and other conditions.

The major Business Undertakings made recoupments in full to Consolidated Revenue Fund of interest and other capital charges, and all showed surpluses during the year, in some cases after making substantial provision for accruing maintenance and for other reserves.

The demands of the war for man-power in the fighting services and for defence and other essential work caused a steep decline in unemployment figures and a corresponding reduction in the amount of expenditure required for relief measures. An analysis of the Public Accounts discloses considerable expenditure on or directly related to the State's war effort, but in the aggregate, Governmental expenditure proper was less than that for either of the two preceding years.

As the year progressed it became evident that a surplus was likely. In the final result the State was able, after making its contribution to the Sinking Fund in full, to declare a surplus on the year's operations, the first, except for small amounts in 1936–1937 and 1937–1938, for many years.

There seems to be some misconception as to what is meant by the annual, or as it sometimes is referred to, the "budget" surplus or deficiency of the State. The tendency is to confuse the declared annual result with the aggregate position, and an impression appears to exist that, when a surplus is declared, there is then an excess of cash which can be availed of in financing new expenditure or in reducing taxation. It is true in the case of the Consolidated Revenue Fund—where the annual result is arrived at on the basis of receipts and payments—that the cash position of the fund is improved during the year by the amount of the surplus. This improvement, however, can only be viewed in its proper perspective in its relation to the accumulated position of the fund. The surplus for 1941-42 served only to effect a minor reduction in the amount of £37,875,576 brought forward as the accumulated deficiency at the commencement of the year.

THE ACCUMULATED DEFICIENCY, CONSOLIDATED REVENUE FUND.

The inclusion in the annual Budget Papers of the Treasurer of a statement, showing the result of the operations for the year of the Consolidated Revenue Fund and Business Undertakings combined, is not accompanied by any presentation of the accumulated position of the State compiled on similar lines.

The position of the Consolidated Revenue Fund is shown in the Account Current of the fund on pages 2 and 3 of the Public Accounts. No such statement covering the various undertakings as disclosed by their separate balance-sheets, appears in the Public Accounts.

At 30th June, 1942, the accumulated deficiency of the Consolidated Revenue Fund amounted to £37,051,716 11s. 10d. The table which follows sets out the position of the fund at the close of each of the years during which this deficiency has accumulated. The amounts shown as at 30th June, 1940 and 1941, include the balances of the Unemployment Relief and Social Services Funds, these services having been separated from the Consolidated Revenue Fund in 1939-40 and 1940-41.

Year.	Annu	Accumulated	
1041.	Surplus.	Deficiency.	Deficiency.
1928-29	£ 593,169*	£	£
1929-30		1,379,263	1,379,263
1930-31		2,874,264	4,253,527
1931-32			17,506,874
1932-33		3,640,450	21,147,324
1933-34		3,779,036	24,926,360
1934-35	******	2,540,002	27,466,362
1935-36		2,293,086	29,759,448
1936-37		465,920	30,225,368
1937-38	* * * * * * * * *	418,556	30,643,924
1938-39	******	2,895,258	33,539,182
1939-40†	*******	2,567,730	36,106,912
1940-41†		1,347,702	37,454,614
1941-42	402,898		37,051,716

* Surplus distributed \pounds 327,129 to Railways and Tramways Fund and \pounds 266,040 to Family Endowment Fund.

† Includes Unemployment Relief Fund and Social Services Fund terminated and transferred to Consolidated Revenue Fund at 1st July, 1941.

At various stages in the past the finances of the State have been marked by a continuing deficiency on the Consolidated Revenue Fund which generally has been funded. A deficiency of $\pounds 4,923,725$ at 30th June, 1928, was dealt with in this manner.

The present deficiency was incurred mainly as a result of the adverse financial conditions experienced by the State in the years immediately following this funding. Not only was the depression of these years responsible for a heavy fall in the public revenues, but the measures undertaken by the State to ameliorate the conditions resulted in large additions to the "dead weight" debt, the cost of which remains a burden on present day revenues, and will continue so for many years. A similar burden arises from the Interest and Sinking Fund charges on loans raised to make good the cash shortage brought about by the deficiency.

Any review of the accumulated position of the State would be incomplete if it failed to take into consideration a number of payments which, although they were not charged to the Consolidated Revenue Fund, must nevertheless be regarded as in the nature of losses. These payments which occurred some years ago, were met by advances from the Treasurer's General Cash Account and are shown as withdrawals from the account "Advances for Departmental Working Accounts and Other Purposes and Advances to be Recovered" (vide pages 152 and 153 of the Public Accounts).

Details are :--

	£	s.	d.
Advances to the Commissioner for Railways to meet Debt			
Charges, years 1929–30 and 1930–31	6,800,000	0	0
Advances to the Family Endowment Fund, years 1928-29,			
1930–31 and 1931–32	2,498,983	16	1
Advances to the Unemployment Relief Fund, year 1930-31	42,446	3	0
Advances to Government Tourist Bureau to meet Interest			
and other Charges, years 1930-31 and 1931-32	25,449	1	3
	£9,366,879	0	4
	· · · · · · · · · · · · · · · · · · ·		

The total of the payments should be regarded as an additional deficiency of the State to be added to that shown by the Consolidated Revenue Fund.

The result of operations of the Consolidated Revenue Fund each year is influenced largely by the ability of the various Business Undertakings, Crown Corporations and Statutory Bodies to recoup charges for Interest, Exchange and Sinking Fund met on their behalf. The most important contributor in this respect is the Department of Railways.

In the following table recoupments by the Department of Railways for Interest and Exchange are shown for the period commencing 1st July, 1928 (at which date the Railway finances were separated from the Consolidated Revenue Fund), to 30th June, 1942.

Year.	I	nterest and Exchang	ge.
ı car.	Due.	Paid.	Owing.
	£	£	£
1928 - 29	6,150,000	6,150,000	
1929 - 30	6,420,643	3,570,643	2,850,000
1930 - 31	7,527,715	3,327,715	4,200,000
1931 - 32	7,832,758	3,067,765	4,764,993
1932 - 33	7,496,057	4,421,050	3,075,007
1933 - 34	7,028,020	4,198,020	2,830,000
1934 - 35	6,480,470	5,100,470	1,380,000
1935 - 36	6,506,000	5,631,000	875,000
1936 - 37	6,182,005	6,182,005	
1937 - 38	6,050,000	6,050,000	
1938 - 39	6,050,000	5,442,000	608,000
1939-40	6,040,000	6,040,000	
1940-41	6,138,010	6,138,010	
1941 - 42	6,127,621	6,127,621	
			£20,583,000

As shown, recoupments have fallen short of the amount due by $\pounds 20,583,000$. Of this amount $\pounds 13,783,000$ forms part of the accumulated deficiency of the Consolidated Revenue Fund, and the balance, $\pounds 6,800,000$, has been met by advances from the Treasurer's General Cash Account, as explained above.

The accumulated deficiency was also affected by the deferment under statute of Railway sinking fund contributions which did not commence until 1st October, 1937, and by arrears of recoupments after that date. At 30th June, 1942, such arrears amounted to £1,122,000 0s. 0d.

Year.	Due.	Paid.	Owing.
$1937-38\\1938-39\\1939-40\\1940-41\\1941-42$	£ 530,000 747,000 800,000 871,850 936,719	£ 530,000 425,000 871,850 936,719	£ 747,000 375,000 £1,122,000

The obligation of the Department of Railways to meet arrears of charges for Interest, Exchange and Sinking Fund does not appear to have been pressed. Whilst the financing of some portion of these charges is an inevitable burden on the Consolidated Revenue Fund—that is, the general taxpayer—when earnings of the railways are insufficient to meet them, it would appear only reasonable that some recoupment of arrears to Consolidated Revenue Fund might be expected when Railway finances are in a position to permit of such a course.

CONSOLIDAT	red	REVE	ENUE FUND.		
Overdraft Balance at 30th June, 1941			£ s.	d. £ 37,875,576	s. d. 3 4 2
Less— Credit Balance of the Unemploy Fund as at 30th June, 1941—th the Consolidated Revenue Fund	ransfer	cred to	481,991 2 I	11	
Add— Overdraft Balance of the Social So as at 30th June, 1941—transfe Consolidated Revenue Fund		to the	61,028 17	7 420,962	2 5 4
Overdraft Balance at 1st July, 1941, porating Unemployment Relief Services Funds	after and	Social		37,454,613	3 18 10
Receipts during the year 1941–42 Payments during the year 1941–42	···· ···		31,037,862 18 30,634,965 11	8 8	
Surplus for the year			•••••	402,897	770
Overdraft Balance at 30th June, 1942		••	••• •••	£37,051,71	6 11 10

The Unemployment Relief Fund and the Social Services Fund were terminated during the year and the net credit balance of the two funds at 30th June, 1941, £420,962 5s. 4d., was transferred to the Consolidated Revenue Fund. Transactions of the Consolidated Revenue Fund on its own account resulted in a surplus of £402,897 7s. 0d. The accumulated deficiency was thus reduced by £823,859 12s. 4d.

Expenditures previously charged to the Unemployment Relief and Social Services Funds were met in 1941-42 from the Consolidated Revenue Fund. In the table following, which comprises revenue receipts and payments for the past four years, Unemployment Relief and Social Services transactions are combined with the Consolidated Revenue Fund for the years 1939-40 and 1940-41, in which separate funds were maintained for these activities.

	1938–39. (a)		1939–40 (b)).	1940-41. (b)	1941–42. (<i>a</i>)
Receipts. Commonwealth Contribution Taxation Land Revenue Receipts for Services Rendered General Miscellaneous Receipts	£ 2,917,411 17,474,661 1,525,604 1,716,592 2,787,793	$\begin{array}{cccccccccccccccccccccccccccccccccccc$	£ 2,917,411 (c)19,796,226 1,513,636 1,795,840 2,531,493	$\begin{array}{ccc}18&10\\9&8\end{array}$	$\begin{array}{cccccccccccccccccccccccccccccccccccc$	£ s. d. 2,917,411 0 0 22,270,551 10 1 1,475,670 19 11 1,564,526 17 0 2,809,702 11 8
£	26,422,062	6 1	28,554,608	8 9	30,204,274 11 9	31,037,862 18 8
Payments. Salaries and Payments in the Nature of Salary Departmental Maintenance and Working Expenses. Other Services Losses on Developmental Railway Lines Interest Exchange Sinking Fund	9,172,833 2,865,143 8,389,960 800,000 5,941,384 697,378 1,450,619	$ \begin{array}{cccc} 2 & 6 \\ 17 & 0 \\ 0 & 0 \\ 17 & 3 \\ 18 & 11 \\ 1 & 10 \\ \end{array} $	$10,544,902 \\800,000 \\5,675,103 \\864,522 \\1,207,942$	$ \begin{array}{cccccccccccccccccccccccccccccccccccc$	$\begin{array}{rrrrrrrrrrrrrrrrrrrrrrrrrrrrrrrrrrrr$	9,691,262 19 11 2,827,864 17 11 9,735,465 2 1 800,000 0 0 5,681,481 4 9 868,747 2 5 1,030,144 4 7 30,634,965 11 8
-	29,317,320	11 6	31,122,338	- +	31,551,976 9 4	30,634,965 11 8
Result.	0.005.050	~ ~	0 205 500	10 7	10/5501 15 5	
Deficiency£ Surplus£	2,895,258		2,567,729			402,897 7 0

(a) Consolidated Revenue Fund. (b) Consolidated Revenue Fund, Unemployment Relief Fund and Social Services Fund. (c) Includes Unemployment Relief Tax and Social Services Tax.

Receipts in 1941-42 increased by £833,588 6s. 11d. and payments decreased by £917,010 17s. 8d., an improvement of £1,750,599 4s. 7d. compared with the previous year in which a deficiency of £1,347,701 17s. 7d. was incurred.

The finances for 1941-42 had not to meet payments on a number of services to the same extent as in past years. Family Endowment, upon which £1,337,489 7s. 2d. was expended in 1940-41, was taken over by the Commonwealth at 1st July, 1941, and is no longer an expense of the State. Expenditure on Food Relief decreased from £1,370,699 11s. 3d. to £584,868 2s. 7d., and the cost of other Unemployment Relief Services was less compared with 1940-41.

On the other hand, new charges had to be met in Commonwealth Pay Roll Tax, £258,398 4s. 9d., contribution in respect of Fixed Property, Plant and Stocks under the National Security War Damage to Property Regulations, £60,070, and contribution to the newly constituted Miners' Pension Fund £56,250. War Precautions and National Emergency Services expenditure amounted to £935,173 19s. 3d.

Review of Receipts.—In the following table the principal items of receipts are compared for the years 1940–41 and 1941–42.

Public Accounts, 1941-42.	Receipt.	1940-41.	1941-42.	Increase,	Decrease.
page. 4 4 4 4 4 4 4 5 and 6 6 6 7 8 9 9 9 9 9 9 9 9 9 9 9 9 10 9 and 11 14 Various	Contribution by the Commonwealth Government under the Financial Agreement Income Tax Stamp Duties Probate Duties Racing Revenue Licenses Entertainments Tax Land Revenue Mining Revenue Pilotage, Harbour and Light Dues Fees Grain Elevators Forestry Revenue Lotteries Repayment of Part of Employers' Contribution to State Superannua- tion Board. Government Tourist Bureau Miscellaneous Interest Receipts Repayments to Credit of Votes, Pre- vious Years Contribution by Commonwealth Gov- ernment towards Cost of Rail Passes issued to Members of De- fence Forces Miscellaneous Items	$\begin{array}{cccccccccccccccccccccccccccccccccccc$	$ \begin{array}{cccccccccccccccccccccccccccccccccccc$	£ s. d. 240,370 3 5 459,591 0 8 67,298 12 9 3,465 11 9 71,558 13 9 16,089 4 1 41,778 2 2 97,997 5 7 116,000 0 0	£ s. d.
	£	30,204,274 11 9	31,037,862 18 8	Net Inc £833,588	

* Includes Unemployment Relief and Social Services Taxes, £8,917,620 13s. 6d.

War conditions were responsible for increases in receipts from Forestry and Grain Elevators and decreases in Racing Revenue and Government Tourist Bureau collections. Land Revenue was lower due to adverse seasonal conditions and the general downward trend in receipts from alienations. This decrease was almost offset, however, by higher revenues from mining, principally from coal royalties.

Receipts from Fermented and Spirituous Liquors, included in the amount shown for Licenses, increased by £65,746 1s. 5d.

The amount of £815,895 received from Lotteries is the proceeds of eighty-two lotteries completed during the year as against eighty-four in 1940-41 and eighty-seven in 1939-40.

Repayments to the Credit of Previous Years' Votes include £100,000 repaid by the Rural Bank. This amount was provided from the Social Services Fund in 1940-41 for the establishment of an agency in the Government Agency Department

14

of the Bank to provide homes for munition workers and others engaged in war production. As the agency was not proceeded with the amount was repaid to the Treasury and taken into the Consolidated Revenue Fund as a receipt for 1941-42.

As shown in the tabulation, receipts for 1941-42 included £116,000 received from the Commonwealth Government as contribution towards the cost of rail passes issued to members of the Defence Forces. Expenditure on this service was £317,043 8s. 9d. provided from votes under the heading of the Treasurer. The amount of £116,000 treated as a receipt should be regarded as a reduction in the cost of the service.

Income Tax.—The Unemployment Relief and Social Services Taxes were discontinued during the year and a new Income Tax Act provided for the collection of Income Tax as from the 1st November, 1941, by deductions to be made by employers from the earnings of employees. Unemployment Relief and Social Services Taxes which had been deducted in this manner in accordance with the old legislation during the period 1st July, 1941, to 31st October, 1941, were to be applied towards the liability of taxpayers for income taxation under the new enactment in respect of income earned during 1940–41. In the cases of those not so liable, or where the liability was less than the deductions, refunds were to be made by the Taxation Commissioner.

All taxes collected during the year including arrears of Unemployment Relief and Social Services Taxes at 30th June, 1941, were merged as Income Tax, the total collections amounting to £16,935,928 16s. 7d. This amount is made up of the proceeds of group deductions, sales of stamps and assessments.

The amount of tax for which assessments had not been issued at the close of the year was abnormally large. The Commissioner of Taxation has explained, however, that this was unavoidable, having regard to the tremendous volume of work required as the result of changes in legislation, and to staff difficulties. The number of assessments issued in the financial year was greatly in excess of that of any previous year.

According to information in the books of the Department of Taxation, unpaid assessments of tax at 30th June, 1942, totalled £1,676,833 19s. 3d., as shown following :—

					£	s.	d.
Tax assessed and unpaid at 30th J	une, 1	941			955,222	18	8
Assessments issued 1941–42			••••	•••	16,356,736	19	11
Assessed Tax payable Assessments collected, 1941–42		 £15,60			17,311,959	18	7
Assessments written off, 1941-42		a statement burgers	2,370	4			
			li	 	15,635,125	19	4
Tax assessed and unpaid at 30th J	une, 1	1942			£1,676,833	19	3

Detailed accounts in support of this statement have not yet been completed by the Department of Taxation and the amounts shown therein are subject to audit.

Review of Expenditure.—In accordance with the Audit Act, expenditure is shown in the Public Accounts classified and arranged in the same form and under the same divisions as used in the Appropriation Act. Itemized details follow the form of the Treasurer's Annual Budget Papers.

The adoption of a standard basis of comparison from year to year is rendered difficult by changes in the headings under which expenditure is voted, by transfers of expenditure from one fund to another and by alterations of description and classification. For purposes of comparison it is necessary to recast the information shown in the Public Accounts.

In the statement which follows, expenditure for 1941-42 has been re-arranged and compared with previous years on the lines adopted in past reports.

16

Expenditure arranged according to Objects-

Expenditure arranged according to Objects—					
Salaries and Payments in the Nature of Salary	1937-38.	1938-39.	1939-40.	1940-41.	1941-42.
Salaries and Payments in the Nature of Salary— Salaries, Temporary Assistance and Allowances	£ 8,634,713	£ 9,052,882	£ 9,258,217	£ 9,275,694	£ 9,323,445
Officers on Leave prior to Retirement	68,777	80,834	69,263	75,704	71,626
Monetary Value of Leave Payable to Dependent Relatives of Deceased Officers	10,505	11,655	17,908	16,219	15,843
Overtime Difference in pay, Officers on Military Services	25,909	27,463	22,365	25,639	46,841
£	8,739,904	9,172,834	(<i>a</i>) 9,367,753	157,511 9,550,767	233,508 9,691,263
Departmental Maintenance and Working Expenses-					
Workers' Compensation Insurance Premiums Travelling and Removal Expenses	2,317 298,757	$2,176 \\ 318,151$	27,346 309,557	$28,176 \\ 300,862$	25,832 278,882
Maintenance of Motor Vehicles, etc.	44,148	58,881	65,899	76,279	58,596
Conveyance of School Children and Teachers	$26,526 \\ 102,828$	29,008 101,435	$31,908 \\ 102,965$	$\begin{array}{c} 34,550 \\ 103,266 \end{array}$	28,427 102,313
Allowances for Uniforms to Police and Nurses Gratuities to Inmates of Public Institutions	$25,941 \\ 22,364$	26,036 22,744	26,858 23,352	29,772	29,987
Postal, Telegraphic, and Telephones	140,961	146,482	150,750	$23,526 \\ 153,552$	23,564 156,049
Stores and Stationery Plant and Equipment	469,556 162,639	487,151 209,191	$\frac{472,795}{136,856}$	479,290 145,540	473,466 178,677
Expenses in Connection with Buildings and Sites-					
Rents and Cleaning	209,429 437,973	$230,332 \\ 450,314$	235,738 292,668	$239,640 \\ 300,309$	254,402 438,814
Sewerage and Water Rates	67,315	66,666	71,940	68,371	68,463
Lighting and Heating and Fuel Provisions for Institutions	$\begin{array}{c} 98,954 \\ 237,632 \end{array}$	$ \begin{array}{r} 103,007 \\ 263,953 \end{array} $	$ \begin{array}{c} 111,650 \\ 267,143 \end{array} $	$116,941 \\ 302,070$	114,555 310,046
Maintenance of Institutions Elections, Referendums, etc.	79,993	96,831	95,381	64,640	60,528
Government Tourist Bureau and Tourist Resorts-	32,643	2,023	2,373	34,577	2,987
Stores and Provisions Rail, Motor, and other Tour Expenses	21,906 36,070	$32,393 \\ 37,628$	27,655 29, 324	20,042 33,659	23,102 32,333
Miscellaneous	198,365	180,741	179,956	159,268	166,842
Other Services—	2,716,317	2,865,143	2,662,114	2,714,330	2,827,865
Commission and Management Expenses on Government Loans	28,879	29,326	27,796	26,591	29,757
Pensions and Gratuities Employers' Contribution to the Superannuation Fund	421,694	388,516	386,107	373,304	440,871
Maintenance of Public Works and Services	$311,982 \\ 247,116$	306,893 273,777	$329,868 \\ 213,552$	$336,929 \\ 230,808$	378,108 232,578
Acquisitions, Improvements, and Resumptions of Land, Parks, etc. Grants, Contributions, and Subsidies—	14,870	13,357	6,938	5,156	5,529
Hospitals		1,020,076	1,295,092	1,285,253	1,607,422
Charitable Institutions	$13,595 \\ 241,205$	$12,742 \\ 292,708$	10,816 411,022	15,552 357,472	15,584 377,993
Educational and Scientific	125,230	133,395	140,426	143,362	160,767
Co-operative Societies Training of Apprentices	7,896	197,545	36,863 191,138	78,568	15,799
Board of Fire Commissioners	$98,441 \\ 28,500$	109,619	118,379	122,307	131,645
Dairy Farmers' (Milk Board Suppliers)		29,900	30,900	30,900	41,175 42,590
Friendly Societies Workmen's Compensation (Broken Hill)	$70,166 \\ 50,337$	$70,116 \\ 51,672$	82,231 50,928	80,774 47,342	83,498 47,349
Other	113,524	109,297	81,780	104,200	189,644
Scholarships and Bursaries	73,436 219,605	107,468 244,915	115,809 244,822	88,872 221,895	116,438 200,152
Maintenance under Child Welfare Act	88,696	92,365	81,996	76,048	67,490
Widows' Pensions Food Relief	1,263,901	$\begin{array}{r} 630,321 \\ 1,419,836 \end{array}$	$\begin{array}{c} 630,721 \\ 1,791,222 \end{array}$	$\begin{array}{c} 609,037 \\ 1,370,699 \end{array}$	568,246 584,868
Contribution for Services of Police in connection with Food Relief			30,000	30,000	
Family Endowment Housing of the Unemployed—Grant	25,000	1,363,833	1,337,020 13,000	1,337,489 100,000	10,760 52,114
Housing of Munition and other Workers engaged in War Production Removal of Unemployed Camp, Port Kembla		23,168	1,256	100,000	256,339
Charitable Relief	143,806	171,752	207,537	167,170	75,959
Works, Grants, Loans and Advances for Relief of Unemployment and the Repayment of Loans, etc.		408,147	1,674,394	2,200,585	1,228,579
Payment to Metropolitan Water, Sewerage and Drainage Board to		THE FL		_,_00,000	1,000,019
meet Interest on Loan of £2,500,000 raised for Construction Works, and to be expended under Approved Labour Conditions	9,333				
Rail and Tram Concessions	229,992	406,593	242,431	694,364	555,052
Reimbursement of Losses, Coal Settlement Agreement	46,512	64,756	48,337	45,717	14,818
Elimination of Special Rating—Water and Sewerage Guarantees Rural Bank—Government Agency Administrative Costs	26,836 128,804	36,386 147,390	159,974	189 710	160 702
Expenses, Royal Visit and Anzac Day Commemoration	18,651	147,390	159,974	189,710	169,703
Resumption of Land—St. Andrew's Cathedral and Baptist Union of New South Wales—Act 32 of 1935	67,500	74,660	24,816	20,018	
Coronation Celebrations—New South Wales and London	3,250		· · · · · · · · · ·		
Australia's 150th Anniversary		8,799	57,809	30,520	878,677
Emergency Wheat Storage			66,744	4,501	
Rural Reconstruction—Payments to Vacating Settlers, etc To adjust in part Advances made to Railways re Interest on Capital		23,600	44,460	6,952	7,400
during 1929-30 Junee Water Supply-Accumulated deficiency on operation of				250,000	
Undertaking					34,022
Federal Pay Roll Tax Contribution in respect of Fixed Property, Plant, and Stock and					258,398
War Risks Insurance			· · · · · · · · · · · · · · · · · · ·		67,276
Producer Gas from Charcoal—Installation of Kilns and Working Expenses					177,092
Adjustment of accounts of Inoperative Industrial Undertakings, etc			205,005		
Recoverable Amounts Miscellaneous		127,006	19,000 134,713	70,637 124,081	432,005 179,768
	E 8,917,801	8,389,961	10,544,902	10,976,813	9,735,465
Special Items- Losses on Developmental Lines-Contribution to Railway Fund	E 800,000	800.000	200.000		
Interest		800,000 5,941,385	800,000 5,675,104	800,000 5,702,960	800,000 5,681,482
Exchange	. 723,421	697,379	864,522	900,431	868,747
Sinking Fund	. 778,012 E 6,877,226	1,450,619 8,089,383	1,207,943 7,747,569	906,675 7,510,066	1,030,144
(a) Included in Salaries. Grand Total		29,317,321	31,122,338	31,551,976	7,580,373
			,,,,,,,,,,,,,,,,,,,,,,,,,,,,,,,,,,,,,,,		100,000,000

Expenditure on War Precautions and National Emergency Services.— Apart from the amount voted under the estimates of the Minister for National Emergency Services, the Public Accounts for 1941-42 show a number of expenditures on War Precautions and National Emergency Services. In total, the expenditure was £935,173 19s. 3d. A classification is :—

	£	s.	d.	
Erection of Shelters, Structural Precautions, Materials for Pro-				
tection, etc	389,196	7	8	
Structural Precautions for protection of Hospitals	64,660	18	4	
Grants to Councils	103,160	0	0	
Control of Lighting	98,822	0	1	
Fire Fighting Equipment	50,259	11	11	
Supplementary Water Supply for Fire Fighting	27,000	0	0	
First Aid and Medical Equipment	31,006	10	11	
Training of Personnel and Equipment for Control Centres,				
Wardens' Posts	00 100	8	8	
Provision and maintenance of Warning Systems	21,941	3	8	
Advances to Public Works Department to meet National				
Emergency Services Expenditure '	ALL SALE LINE		0	
State War Effort Co-ordination Committee	and the second		11	
Installation of Producer Gas Units on Government Vehicles	19,112		10	
Emergency Supplies and Emergency Transport	4,966	2	8	
Civilian War Aid Emergency Services	6,028	13	3	
Sundry Services	11,631	16	2	
Administrative Expenses—				
National Emergency Services £37,447 14 7				
Emergency Supply and Emergency Trans-				
port £2,420 16 7				
	39,868	11	2	
	£935,173	19	3	

The amounts shown above do not include other expenditures directly brought about by the war, including difference in pay to officers on military service, travelling concessions to members of the defence forces and other such payments.

Expenditure from the Vote "Works, Grants, Loans and Advances for Relief of Unemployment and for other Public Works and Services".—In each year since 1932-33 the practice has been to vote an amount from revenue for unemployment relief, and expenditure from the Vote has been incurred in the carrying out of public works and in providing other services related to the relief of unemployment.

In 1941-42 an amount of £2,500,000—considerably in excess of the expenditure in any previous year—was voted as follows :—

"To provide for Works, Grants, Loans and Advances for the relief of Unemployment and for other Public Works and Services,"

the words "other Public Works and Services" being included in the description of the Vote for the first time.

While the amount spent from the Vote during the year on works, grants, etc., for the relief of unemployment was much less than in the preceding financial year—due to the vastly improved employment position—the literal interpretation placed on the Vote led to its use for a number of new items of a nature which could not have been foreseen when the Estimates were presented to Parliament.

In the normal course of events, many of the expenditures made from the Vote would, no doubt, have been treated as Expenditure Unauthorised in Suspense, following which they would have been subject to the established constitutional safeguard of inquiry and report by the Public Accounts Committee and parliamentary validation.

The expenditure of £2,481,511 9s. 2d. from the Vote appears without explanatory details in one amount in the Public Accounts (vide page 31). *8717-B

Date	aile as appropriate in the The		1	1		1		C 11 ·			
Dett	ails as appearing in the Tr	east	iry bo	oks a	are s	ho	wr		1.00001		
	Various Works corried out by the	Dee		4 . 6 10	1.12	***	1	£		d.	
	Various Works carried out by the Reafforestation	-				Wo	rks				
	TT ' LITT I				• • •		•••	255,154			
	Hospital Works	• • •			•••		• • •	30,200			
	Payments to Road Funds	• • •					•••	370,701			
	Keepit Storage Reservoir .						• • •	17,038	12	6	
	Rationed Relief Works-Depart				Gover	nm	ent				
	and Housing			•••	•••		• • •	44,364			
	Construction of Weirs on Wester			•••				11,322			
	National Emergency Services			•••	• • •			204,745		5	
	Alternative Water Supplies for F				•••		• • •	27,000		0	
	Repairs, etc., to School Buildings							24,805		7	
	Newcastle Floating Dock .						•••	47,047	15	2	
	Metropolitan Water, Sewerage					Re	lief				
	Works							10,669	3	3	
	Erection of Cottages for Munition							256,339	6	8	
	Producer Gas from Charcoal—In				ns, etc	e., a	nd				
	Working Expenses							177,091	13	11	
	Rural Bank of New South Wales										
	Soldiers' Families Housing A	gene	cy					10,000	0	0	
	Closer Settlement Agency .							2,209	10	6	
	Drought Relief Scheme .							100,000	0	0	
	Provision of Working Accounts-	-			£	s.	d.				
	Government Engineering an		hip-								
	building Undertaking .			12	0,000	0	0				
	Public Works Department),000	0	0				
	QUIL O LINE				0,000		0				
	Vanas Damas Glatin				2,000		0				
	Commission D.				0,000		0				
	Defence Works				5,000						
	Supply of Producer Gas Unit	s					0				
	11 7				,			322,000	0	0	
I	Purchase of Materials, Hutments,	etc.	, Allied	Worl	cs Cou	inci	1	45,000	0	0	
	special Grant to Sydney Universi							16,000	0	0	
								7,243	2	6	
	Child Welfare Department-Purc							250	0	0	
I	Tizcollonoona							13,199		9	
								10,100	10		
								$\pounds 2,481,511$	9	2	

A number of the charges made to the Vote resulted in the transfer of cash from the Consolidated Revenue Fund to other Funds within the Treasurer's Public Accounts, and are recoverable. Reference to the difficulties of dealing with charges of this nature, in the present state of the law, will be found in a later section of this report.

The use of a block Vote for unemployment relief works generally, might have been the most feasible method of dealing with the position which prevailed in New South Wales for a number of recent years, but with a reversion to conditions under which the demand for works of this nature is reduced to a minimum, the need for a block provision is doubtful, and, in consonance with the principle of parliamentary control of expenditure, a return to the practice of voting moneys for specific requirements should be possible.

The lack of consistency in the presentation of the Public Accounts as a result of the present practice is well exemplified by the contrast between the manner in which expenditure from this Vote is shown in one amount, and the detailed method of showing other items of expenditure, regardless of how small they might be. Thus, on the same page of the Public Accounts on which the expenditure of $\pounds 2,481,511$ 9s. 2d. is shown, there also appears an amount of 2s. 6d. which is prefaced by a full description.

Expenditure on Freight Concessions, and Contribution to the Commissioner for Railways for Losses on Developmental Lines.—As in previous years various payments were made in 1941–42 on these services, the total expenditure amounting to £918,683 10s. 4d.:—

The second s						
Particulars.	1936-37.	1937–38.	1938–39.	1939-40.	1940-41.	1941-42.
D : 14 G	£ s. d.	£ s, d.	£ s. d.	£ s. d.	£ s. d.	£ s. d.
Freight Concessions-						
Fodder and Water for Starving Stock and						
for Domestic use		6,749 17 1	193,227 15 8	44,985 11 1	315,022 9 9	40,173 9 8
Sodium Chlorate for		0,110 11 1	100,221 10 0	11,000 11 1	010,022 0 0	10,110 0 0
Destruction of Skele-						
ton Weed		79 5 5	73 13 10	49 7 2	24 16 10	3 13 8
Stud Stock		14,371 12 0	22,567 10 4	21,162 1 4	21,590 5 11	
Primary Products	139,460 15 8	68,089 19 10	50,849 3 1	36,439 9 3	50,723 16 7	44,263 9 3
Materials for Destruc-		1004 1 0				
tion of Grasshoppers		1,304 1 8	167 7 4	$325 \ 18 \ 6$	$11 \ 13 \ 3$	
Bran and Pollard Fodder for Storage for			$508 \ 4 \ 6$			••••••
Drought				191 5 10	228 5 4	199 9 10
Granite, Mudgee-Coo-				421 5 10	228 5 4	$132 \ 3 \ 10$
yal Red Granite In-						
dustry				44 8 4	11 2 2	9 0 9
Fellmongering Indus-				** ~ *		
try, Bathurst				79 12 3	122 6 10	56 14 0
Fodder to Dairymen						
in Metropolitan and				요즘, 서학생은 것을		
Newcastle Milk Zones			•••••		17,365 15 6	$13 \ 12 \ 7$
Manufacture of By-						
products from Flour Transfer of Machinery,	*******			••••••	772 7 7	776 16 1
Harvesting of						
Linseed Crop			V AND		21 17 0	
Carriage on materials,			•••••		21 11 0	
etc. forwarded to the						
Controller of Salvage					3,136 4 8	1,099 4 1
Electro Chemical Re-						
fining Co						$163 \ 4 \ 1$
Iron Ore-Colorcoat						
Process Pty. Ltd Reduction in Freights	•••••		•••••			6,095 6 5
Reduction in Freights, Craneage Charges, etc.,						
in respect of all Coal	이는 이 것을 많이 같다.					
and Coke handled con-						
sequent upon the Coal						
Settlement Agreement	61,276 16 2	46,511 9 0	64,755 15 7	48.336 11 2	45,716 13 11	12,720 5 4
-						
0 1 1 1 1	229,016 19 1	137,106 5 0	332,149 10 4	151,844 4 11	454,747 15 4 1	18,683 10 4
Contribution in respect of		and the state of the state of the				
Losses on Develop- mental Railways	800,000 0 0	800.000 0 0	800.000 0 0	000 000 0 0	000.000	
montal ivallways	800,000 0 0	000,000 0 0	800,000 0 0	800,000 0 0	800,000 0 0 8	\$00,000 0 0
Total£	1.029.016 19 1	937 106 5 0	1 132 149 10 4	951 844 4 11	1 254 747 15 40	19 692 10 4
	,,,,,,,,,,,,,,,,,,,,,,,,,,,,,,,,,,,,,,,		1,102,110 10 4		1,204,141 10 49	10,003 10 4
and the second se						

The amount of £800,000, which is provided as "Contribution to Commissioner for Railways in respect of Losses on existing or new Country Developmental Railways," is the major item of cost. This payment is made under Section 41R of the Government Railways Act, by which provision is made for a yearly contribution representing two-thirds of the amount determined as the loss on existing or new country developmental railways, to be paid by the Colonial Treasurer to the Government Railways Fund out of moneys appropriated by Parliament. The contribution is subject to a maximum of £800,000. The section of the Act mentioned requires that the portions of the Railways to be deemed to be country developmental railways shall be proclaimed in the *Government Gazette*; that the Railway Commissioner shall prepare annual estimates of the loss from operations thereon and that a Committee of Review set up by Section 41J shall investigate these and report to the Governor, by whom the probable amount of the annual loss shall be determined.

It contemplates further that, in the event of the actual loss proving less than the estimated loss, the contribution by the Treasurer shall be reduced accordingly.

In the absence of any proclamation as to the portions of the Railways which are to be regarded as country developmental lines, the machinery of the Section has not become fully operative, but annual amounts equal to the maximum provision stipulated by the Act have been appropriated by Parliament and paid to the Government Railways Fund. Contribution to the Hospital Fund.—The amount voted as contribution to the Hospital Fund for 1941-42 was $\pounds1,176,508$ but an additional $\pounds361,047$ charged as Expenditure Unauthorised in Suspense was paid into the fund, making a total of $\pounds1,537,555$.

The amount of £361,047 was to be expended as to £269,149 by way of special grants to enable hospitals to meet deficiencies on their maintenance accounts for the year ended 30th June, 1942, £90,000 in the liquidation of government guaranteed overdrafts and £1,898 on miscellaneous services.

It has been the practice at the close of recent years to transfer an amount from Consolidated Revenue Fund to the Hospital Fund as a reserve against liability likely to mature in the following year under government guaranteed overdrafts. The payment of £269,149 at 30th June, 1942, to wipe off deficits on hospital maintenance accounts is a new feature.

Contributions to the Hospital Fund from Consolidated Revenue for the past six years have been:-

			£	s.	d.	
1936-37		 	 891,310	0	0	
1937-38		 	 1,015,435	0	0	
1938–39		 	 1,008,289	0	0	
1939-40		 	 1,261,105	11	10	
1940-41		 	 1,249,167	0	0	
1941-42	• • •	 	 1,537,555	0	0	

Recoverable Expenditure.—Payments incurred during the year in setting up departmental working accounts, and other expenditures of a recoverable nature amounted to £432,004 15s. 2d. The major items were :—

	£	s.	d.	
Departmental and other Working Accounts provided from				
the Vote "Works, Grants, Loans and Advances for				
Unemployment Relief and for other Public Works and				
Services "	367,000	0	0	
Advance to the Government Stores Department Working				
Account	44,000	0	0	
Advance for Sewerage Installation—Broken Hill Water Board	8,000			
Advances to Hong Kong Evacuees recoverable from the				
Commonwealth Government	9,535	13	8	
			-	

With a view to avoiding cross entries in the receipts and payments of the Consolidated Revenue Fund due to transactions relating to recoverable expenditures, an account was opened in 1928–29 designated "Advances for Departmental Working Accounts and other Purposes and Advances to be Recovered Account" to which payments of this nature were to be charged. It was intended that recoverable payments should be met by withdrawals from the Treasurer's General Cash Account instead of as expenditure from the Consolidated Revenue Fund, and the balance of the Advance Account at any time would represent the amount of payments outstanding.

Although the Advance Account was opened and withdrawals were made from it the account was never sanctioned by law and at present there is no legal means of providing for recoverable payments except by authority of a Vote from the Consolidated Revenue Fund or the General Loan Account.

Payments in 1940-41 and 1941-42 were charged to the Consolidated Revenue Fund thus reverting to the practice which the Advance Account was intended to avoid.

The establishment, on a legal basis, of an account from which advances of the nature of those indicated herein could be made, is eminently desirable, as the practice of charging as costs of the year advances which are recoverable and which, therefore, cannot be regarded as true expenditures, is clearly open to objection from accounting and budgetary points of view. **Contribution to Miners' Pension Funds.**—The Coal and Oil Shale Mine Workers (Pensions) Act No. 45, 1941, provides for a scheme of pensions to Coal and Oil Shale Miners or their dependants, the cost of which is to be met partly by contributions by mine owners and mine workers and partly by the State.

Contributions by the State are limited to one-fourth of the amount required each year, to meet pensions, administrative costs and for the provision of a reserve. This contribution is subject, however, to a maximum annual payment of £80,000.

Pension payments commenced from 4th January, 1942. The contribution by the State for 1941-42 amounted to £56,250, of which £40,000 was provided from a vote on the estimates of the Minister for Mines and £16,250 from Treasurer's Advance Account.

Family Endowment.—A Commonwealth scheme of Family Endowment having commenced at 1st July, 1941, endowment by the State ceased at that date. Payments totalling £10,759 17s. 1d. made in 1941-42 represented claims lodged in respect of the preceding year.

Family Endowment by the State was inaugurated by the Family Endowment Act, 1927, which came into operation on 23rd July, 1927, and payments totalling £21,515,430 18s. 1d. have been made since that date. Of this amount, £19,016,447 2s. 0d. was met from revenue sources, whilst the balance, £2,498,983 16s. 1d., having been provided from the account "Advances for Departmental Working Accounts and Other Purposes and Advances to be Recovered Account" has yet to be brought to debit as a charge on revenue.

Portion of the amount provided from revenue sources was obtained by means of a tax collected from employers on the basis of wages payments, the levying of the tax synchronising with the commencement of endowment payments. Family Endowment taxation was suspended for part of the financial year 1928-29 and finally abolished as from 1st January, 1934. The total collections from the tax, including arrears up to 30th June, 1942, amounted to £8,085,882.

Production of Charcoal for Producer Gas.—This activity was established in 1940–41 by advances provided from Loans Expenditure Suspense Account and the account "Advances for Departmental Working, etc." The advances were recouped from the Consolidated Revenue Fund in 1941–42 and all additional expenditure for the year was charged to that fund.

The total amount thus provided from Consolidated Revenue Fund was £177,091 13s. 11d. This was expended—

			£	s.	d.	
Establishment-Erection of Kilns, etc.			91,233	15	10	
Research and Experiment			5,143	0	6	
Advances to provide a Working Account			78,000	0	0	
Inspection and Supervision	•••		2,714	17	7	
		:	E177,091	13	11	

Accounts have not been kept in a manner permitting of the ready compilation of statements showing the result of operations on a Trading and Profit and Loss basis. The audit for 1941-42 is not yet complete.

A state of the second second second

Department of Railways-

Earnings of the Department of Railways for the year ended 30th June, 1942, were £27,686,332 5s. 4d. which was £4,470,721 16s. 6d. in excess of that of 1940-41 and constituted an all-time record. Working expenses amounted to £18,410,981 10s. 4d., leaving a surplus on working of £9,275,350 15s. 0d. With the addition of a contribution from Consolidated Revenue Fund towards meeting losses on developmental lines (£800,000) there was thus available a surplus for the year of £10,075,350 15s. 0d.

Of this amount, $\pounds7,090,351$ 15s. 7d. was absorbed in debt charges; $\pounds495,000$ was repaid to the Treasury in respect of an interest-free loan of $\pounds3,300,000$, made in the years 1934-35 to 1937-38, and $\pounds2,286,100$ was applied as provision for certain reserves. Deducting these various amounts, the accounts show a surplus of $\pounds203,898$ 19s. 5d., which is the figure appearing in the statement setting out the net surplus of the State for the year on page 9 of this report.

	1939–40.	1940-41.	1941-42.
	£ s. d. 19,954,850 19 6 14,155,500 1 7	£ s. d. 23,215,610 8 10 15,481,914 0 8	£ s. d. 27,686,332 5 4 18,410,981 10 4
WORKING SURPLUS £	5,799,350 17 11	7,733,696 8 2	9,275,350 15 0
Contribution from Consolidated Revenue towards Losses on Developmental Lines		800,000 0 0	800,000 0 0
AVAILABLE SURPLUS £	6,599,350 17 11	8,533,696 8 2	10,075,350 15 0
Deductions from Available Surplus— (a) Debt Charges— Interest, Exchange and Loan			
Management Expenses Sinking Fund Contribution	$ \begin{array}{cccccccccccccccccccccccccccccccccccc$	$\begin{array}{rrrrrrrrrrrrrrrrrrrrrrrrrrrrrrrrrrrr$	$\begin{array}{cccccccccccccccccccccccccccccccccccc$
Total Debt Charges £	6,868,083 13 3	7,037,645 14 0	7,090,351 15 7
(b) Instalments of Loan for Recondition- ing of Track—Repaid to Treasury	165,000 0 0	495,000 0 0	495,000 0 0
 (c) Provision for Reserves— Fire and Accident Insurance War Damage Liability Wages and Salary Commitments Accruing Maintenance of Track, 		45,100 0 0 	$\begin{array}{cccccccccccccccccccccccccccccccccccc$
Rolling Stock and Equipment and Remodelling Accommodation General Reserve — Refreshment		700,000 0 0 20,000 0 0	$1,500,000 ext{ 0 } 0 ext{ 0 } 0 ext{ 26,000 } 0 ext{ 0 } 0$
Rooms Total Provision for Reserves £	10,100 0 0	$\begin{array}{c ccccccccccccccccccccccccccccccccccc$	$26,000 \ 0 \ 0$ $2,286,100 \ 0 \ 0$
	7,043,183 13 3		
Total Deductions from Available Surplus £			
FINAL NET RESULT £	443,832 15 4 Deficiency.	235,950 14 2 Surplus.	203,898 19 5 Surplus.

RESULT OF OPERATIONS, YEARS 1939-40 to 1941-42.

Metropolitan Transport Trust-

Under this heading are included the operations of the Metropolitan Tramways and Omnibus Services.

Earnings at £4,986,879 9s. 6d., for 1941-42, exceeded working expenses (£4,215,695) by £771,184 9s. 6d. This was applied in meeting debt charges to the Treasury totalling £334,592 8s. 5d.; in writing-off £129,868 6s. 0d., representing abandoned lines, and in transfers to various reserves £287,311 10s. 9d.

The final net result for the year as shown in the accounts was thus a surplus of $\pounds 19,412$ 4s. 4d.

	1939–	40.		1940-41.		1941–	42.	
Earnings Working Expenses	\pm 4,167,636 3,701,761	0	1. 5 9	$\begin{array}{c} \pounds & s. \\ 4,451,475 & 4 \\ 3,834,138 & 19 \end{array}$	d. 8 5	$\substack{\pounds\\4,986,879\\4,215,695}$	s. 9 0	d. 6 0
AVAILABLE SURPLUS £	465,874	9	8	617,336 5	3	771,184	9	6
Deductions from Available Surplus— (a) Debt Charges— Interest, Exchange and Loan								
Management Expenses	322,935	16	4	313.886 17	7	292,537	15	1
Sinking Fund Contribution	10 100		0	41,548 10	6	42,054		4
Shiking I and contribution							10	
Total Debt Charges £	363,132	2	4	355,435 8	1	334,592	8	5
(b) Abandoned Lines (written off)	17,385	0	0	179,963 12	3	129,868	6	0
(c) Provision for Reserves— Renewals and Maintenance Holidays Accrued Fire, Accident and Compen- sation Risks — Omnibus	$1,500 \\ 35,106$		0 0	$6,500 ext{ 0} \\ 29,024 ext{ 15}$	0 5	60,500 196,730		0 11
Services	16,791	11	6	25,960 18	6	20,081	9	10
Fire Insurance—Tramways	5,000		0	5,000 0	Q	10,000		0
Total Provision for Reserves £	58,397		6	66,485 13	11	287,311	10	9
Total Deductions from Available Sur- plus £	438,914	13 1	0	601,884 14	3	751,772	5	2
FINAL NET RESULT £	26,959 Surpl		0	15,451 11 Surplus.	0	19,412 Surpl		4

RESULT OF OPERATIONS-YEARS 1939-40 to 1941-42.

Newcastle and District Transport Trust-

Earnings of the Combined Tramway and Omnibus Services were £442,532 6s. 4d. and working expenses £345,184 17s. 9d. Debt charges absorbed £48,827 19s. 1d., and an amount of £21,015 13s. 11d. was written off in respect of abandoned assets, while amounts totalling £20,075 2s. 2d. were applied to reserves.

The final net result for the year as shown by the accounts was a surplus of $\pounds 7,428$ 13s. 5d.

	1939–40.	1940-41.	1941 - 42.
Earnings	£ s. d. 300,273 0 11 269,154 17 4	£ s. d. 338,610 17 1 284,585 4 5	$\begin{array}{cccccccccccccccccccccccccccccccccccc$
AVAILABLE SURPLUS £	31,118 3 7	54,025 12 8	97,347 8 7
Deductions from Available Surplus— (a) Debt Charges— Interest, Exchange and Loan Management Expenses Sinking Fund Contribution	28,555 11 1	44,247 8 10 4,973 0 5	$\begin{array}{rrrrrrrrrrrrrrrrrrrrrrrrrrrrrrrrrrrr$
Total Debt Charges f	42,951 0 2	49,220 9 3	48,827 19 1
(b) Abandoned Assets (written off)		1,750 0 0	21,015 13 11
(c) Provision for Reserves— RenewalsHolidays AccruedFire InsuranceTotal Provision for Reservesfor second sec	$3,122 0 0 \\ 500 0 0$	$\begin{array}{c ccccccccccccccccccccccccccccccccccc$	$ \begin{array}{cccccccccccccccccccccccccccccccccccc$
Total Deductions from Available Surplus	46,573 0 2	54,911 6 11	89,918 15 2
FINAL NET RESULT	15,454 16 7 Deficiency.	885 14 3 Deficiency.	7,428 13 5 Surplus.

Road Transport and Traffic Fund-

This fund was constituted under Section 202 of the Transport Act, 1930, which prescribes that all fees payable under the Motor Traffic Acts and the Transport Act, 1930, except annual service license fees, shall be credited thereto. Amounts chargeable to the fund are—

- (a) administrative costs of the Road Transport and Traffic Department, other than those of the transport services;
- (b) expenses of any Traffic Advisory Committee;
- (c) costs of the Police Department in respect of supervision and control of road transport and traffic;
- (d) any other expenses in connection with traffic facilities including cost of acquiring or resuming land, etc.

The balance at the close of a financial year is to be paid to the Country Main Roads Fund.

It will be seen from the statement that receipts for the past three years were wholly absorbed in making the prescribed disbursements leaving no balance for transfer to the Country Main Roads Fund.

		1939–40.		1940-41.			1941-42.			
Miscollanoous Collections		£ 600,414 5,869	9	d. 6 10	£ 587,403 4,855	13	5	£ 515,233 4,211		d. 7 1
Total Receipts	£	606,283	12	4	592,258	16	5	519,444	7	8
Payments— Salaries and Administrative Expenses		142,942	10	3	159,116	12	6	159,471	19	9
Provision of Traffic Facilities, Purchase	of									
Surface Maintenance Adjoining Tram Tracks		$17,525 \\ 15,922$		3 9	$12,516 \\ 14,377$			9,171 15,774		10 8
Recoupment to Consolidated Revenue Fun for Police Services		429,892	6	1	406,247	13	10	335,026	9	5
Total Payments	£	606,283	12	4	592,258	16	5	519,444	7	8

RESULT OF OPERATIONS-YEARS 1939-40 TO 1941-42.

Maritime Services Board—Sydney Harbour Trust.—Earnings of the main services and subsidiary services (Bonds and Warehouses) controlled by the Board exceeded working expenses by £801,864 18s. 10d. Debt charges absorbed £549,781 10s. 4d., leaving a net surplus of £252,083 8s. 6d.

Operations of the Board in each year from 1933-34 have resulted in a surplus.

RESULT OF OPERATIONS-YEARS 1939-40 TO 1941-42.

Name of Contract o	-		-					-				
				1939-	40.		1940-	41.		1941-	42.	
Farnings				£		d.		s.				d.
Working European	• • •	•••	• •	1,203,226			1,150,452			1,192,627		
Earnings Working Expenses	•••	••• •	••	356,998	9	7	372,765	1	4	390,762	18	5
AVAILABLE SURPLUS		•••	£	846,228	9	6	777,687	6	2	801,864	18	10
Debt Charges—									-			
Interest and Exchange and I	Joan	Managemen	nt							and a string of		
Expenses				481,819	15	11	463,384	14	-8	477,632	6	4
Sinking Fund			••	63,210	6	7						0
Total Debt Charges		•••	£	545,030	2	6	529,664	2	3	549,781	10	4
FINAL NET RESULT		i	£	301,198 Surpli		0	248,023 Surpla		11	252,083 Surplu		6

CLOSER SETTLEMENT FUND.

The present Closer Settlement Fund commenced at 1st July, 1928, with a cash credit balance, but by 30th June, 1930, this balance had been converted into an overdraft which has since remained. At 30th June, 1942, the overdraft amounted to £543,121 18s. 4d. as against £506,875 6s. 8d. at 30th June, 1941.

The cash account of the fund forms part of the Public Accounts and the overdraft is provided from the Colonial Treasurer's General Cash Balance. Transactions for 1941-42 are shown in the Account Current on pages 106 and 107 of the Public Accounts.

By section 9 of the Closer Settlement Fund Act, 1928, an Income and Expenditure Account and Balance-sheet of the Closer Settlement Fund are to be compiled after each 30th June. According to audited statements of account for 1941-42, operations for the year resulted in a deficiency of £478,462 7s. 6d., increasing the Accumulated Deficiency of the fund to £1,703,479 12s. 0d. at 30th June, 1942.

The compilation of annual Income and Expenditure Accounts was commenced in 1938-39. Annual results since that year have been as follows :—

Year.					Result.							
						£	s.	d.				
1938 - 39				 	 	134,050	0	10	Deficiency.			
1939-40			·	 	 	120,633	4	2	"			
1940 - 41				 	 	115,133	12	6	,,			
1941 - 42				 	 	478,462	7	6	,,			

The increased deficiency in 1941-42 is attributable to the writing off of settlers' indebtedness in terms of the Crown Lands (Amendment) Act, 1941, by which the Minister is empowered to waive payment of arrears of interest and rent which had been funded or postponed in accordance with a previous enactment.

Debts waived or written-off under various authorities amounted to £376,239 8s. 3d. in 1941-42.

Interest at $3\frac{1}{2}$ % per annum is charged each year by the Treasury on the loan capital invested in the fund. Earnings are absorbed in meeting this charge, leaving no margin for the further expenses of the fund, consisting of administrative expenses, debts waived and written-off and miscellaneous costs. The losses now being experienced are reflected in the wastage of the fund's assets and in the overdraft of the cash account. It seems inevitable that continued losses will compel a review of the financial basis of the fund.

TREASURER'S AGGREGATE CASH ACCOUNT.

On pages 216 to 221 of the Public Accounts will be found a statement showing the ledger balances on the various accounts of the Treasurer at 30th June, 1942.

The statement which follows sets out the position of the accounts classified under credit or overdraft balances. The purpose of this classification is to show the extent to which funds held by or deposited with the Treasurer have been used to finance expenditures, and to bring out the relationship of the net balance of cash to the liability for deposits and other such accounts.

ACCOUNTS IN CREDIT		ACCOUNTS IN OVERDRA	FT.
Description.	Amount.	Description.	Amount.
General Loan Special Deposits Government Railways State Transport (Co-ordination) Metropolitan Transport Trust Road Transport and Traffic Newcastle and District Transport Trust Sydney Harbour Trust Miners' Accident Relief Master in Equity Master in Lunacy Public Trustee Prothonotary Registrar of Probates	$ \begin{array}{c ccccccccccccccccccccccccccccccccccc$	Consolidated Revenue Closer Settlement Advances for Departmental Working Accounts and other Purposes and Advances to be recovered Metropolitan Water Sewerage and Drainage Board Advance Grain Elevators Freight Suspense Cornsacks Purchase Suspense Amounts not transferred to the Treasurer's Public Accounts	$543,121 \ 18 \ 4$ $9,765,219 \ 16 \ 8$ $4,936,972 \ 10 \ 11$ $2,397 \ 13 \ 8$ $83 \ 8 \ 2$
Total Credit Accounts (exclusive of Deficiency Borrowings)	21,894,205 0 0 31,930,000 0 0	Total Overdraft Accountsf Excess of credit accounts over overdrafts represented by— £ s. d. Cash at Bank2,918,842 18 5 Securities2,452,984 1 11 Cash in London22,488 1 5 Remittance in transit to London1,725,000 0 0	

It will be seen from the statement that against the total accounts in credit amounting to £21,894,205, there was an aggregate of overdraft balances of £52,599,889 18s. 3d., leaving a shortage of £30,705,684 18s. 3d. To meet the position, Deficiency Loans in the form of Treasury Bills and Long Term Issues totalling £37,825,000 have been arranged. After allowing for proceeds of these loans the statement shows a net credit balance of £7,119,315 1s. 9d., of which £2,452,984 1s. 11d. is represented by securities, £1,747,488 1s. 5d. by funds remitted to London to meet commitments in that centre, and £2,918,842 18s. 5d. by cash.

A number of the accounts shown above have been referred to in separate sections of this report. Features of the remaining accounts which appear to call for comment are dealt with following.

Special Deposits Account, £17,740,029 12s. 4d. The deposits making up this total are shown in the Public Accounts (pages 98 to 102). A list of the items grouped therein as Sundry Deposits appears in Appendix 3 to this report. The total deposits increased by £1,866,998 4s. 6d. in 1941-42.

Receipts taken into the account during the year included £1,408,000 advanced by the Commonwealth Government to finance expenditure by the State on Loan Works and Services. This amount remained in the account at the close of the year pending the fixation of the terms and conditions of loan allocations by the Commonwealth for 1941-42 and the necessary authority for its payment to the General Loan Account. Amounts totalling £489,440 1s. 1d. received as repayments to Loan Votes and payable to the General Loan Account were held in Special Deposits Account at 30th June.

During the year, $\pounds 250,000$ was refunded to the State Superannuation Board in part repayment of a deposit of $\pounds 1,000,000$ made by the Board in 1938-39, thereby reducing the balance of the deposit, after allowing for previous repayments, to $\pounds 350,000$.

Other payments out of Special Deposits Account included £122,160 9s. 2d. from the Account "Public Trustee's Unclaimed Balances of Intestate Estates" being the expenditure to 30th June, 1942, on the purchase and alteration of premises for occupancy by the Public Trustee. The withdrawal was made in anticipation of legislation authorizing the use of the unclaimed balances of intestate estates in this manner.

Advances for Departmental Working Accounts and other Purposes and Advances to be Recovered Account, £9,765,219 16s. 8d. The state of the account at the close of each of the past three years was as shown following:---

	Balance at 30th June.					
	1940.	1941.	1942.			
ADVANCES.	£s.d.	£ s. d.	£ s. d.			
Governmental—						
Commissioner for Railways (1929-30)	2,850,000 0 0		2,600,000 0 0			
Do do (1930–31) Family Endowment Fund (1928–29, 1930–31 and 1931–32)			$\begin{array}{rrrrrrrrrrrrrrrrrrrrrrrrrrrrrrrrrrrr$			
Newcastle and District Transport Trust—General Fund (1937–38)		132,324 13 2	132,324 13 2			
Unemployment Relief Fund (1930–31)	42,446 3 0	42,446 3 0	42,446 3 0			
Noxious Insects Destruction Account	3,919 5 11					
Government Tourist Bureau—Interest and Other Charges (1930-31		07440 7 0	25 4 40 7 2			
and 1931–32) Advances to Public Officers for purchase of Motor-cars	$\begin{array}{c ccccccccccccccccccccccccccccccccccc$	$\begin{array}{c ccccccccccccccccccccccccccccccccccc$	$\begin{array}{cccccccccccccccccccccccccccccccccccc$			
Government Printer—Stamp Purchases	2,500 0 0	2,500 0 0 0	2,500 0 0 0 0			
Producer Gas from Charcoal		5,000 0 0				
Public Instruction—Furniture Workshops	6,000 0 0	6,000 0 0	6,000 0 0			
Resumed Properties Department		2,000 0 0 0 0 30,000 0 0	$2,000 \ 0 \ 0 \ 30,000 \ 0 \ 0$			
State Coal Mine State Controller of Salvage	30,000 0 0	1,000 0 0	$\begin{array}{cccccccccccccccccccccccccccccccccccc$			
Treasury Accountant	500 0 0	500 0 0	500 0 0			
Public Works Department—						
Leichhardt Depot		4,500 0 0	4,500 0 0			
Dyke End Dredge Repair Shop—Newcastle Hospitals' Working Account	$8,000 \ 0 \ 0$ $50,000 \ 0 \ 0$	$ \begin{array}{cccccccccccccccccccccccccccccccccccc$	50,000 0 0			
Commonwealth Government—Advances in London		25,000 0 0	25,000 0 0			
London Payments—Adjustment Account		8,536 11 7	21,295 2 8			
Public Trustee—Advances re Estates of Deceased Persons	8,147 7 7	8,847 7 7	6,556 7 7			
Railway and Tramway—Preliminary Surveys		9,703 19 3	9,703 19 3			
Stamp Duty and Other Expenses—Loans raised in London Workmen's Compensation Silicosis Fund, No. 2		2,871 5 6 2,000 0 0	$1,448 \ 18 \ 4 \\ 2,000 \ 0 \ 0$			
Technical Training of Skilled Tradesmen for Defence Services		2,000 0 0	15,000 0 0			
Defence Works-Adjustment of Advances made to State Govern-						
ment for Commonwealth Works			937 18 3			
Immobilisation of Small Craft within Eastern Command State War Effort Co-ordination Committee—Survey Party to			12,971 2 3			
Northern Territory			9.029 2 4			
Miscellaneous Minor Advances	9 2 2	79 2 2	257 4 4			
Total—Governmental£	9,901,983 8 5	9.693.241 19 7	9,727,403 8 6			
Non-Governmental— Dingo Extermination Roard of Control	900 0 0	000 10 0	128			
Dingo Extermination Board of Control Hay, Alexander—re Mount Royal Copper Mines	$\begin{array}{cccccccccccccccccccccccccccccccccccc$	$\begin{array}{cccccccccccccccccccccccccccccccccccc$	$\begin{array}{cccc} 457 & 0 & 6 \\ 2,750 & 0 & 0 \end{array}$			
Moxham, H. P. and H. C.—Advance re Bore	600 19 11	408 19 10	2,750 0 0			
National Park Trust—Advance	801 9 1	801 9 1	801 9 1			
Northern Riverina County Council-Loan in Anticipation of		2054 22 22	0.000 10 10			
Subsidy		2,274 12 11	9,002 19 10			
Subsidy	42 2 8	40.12 6	4,591 1 0			
Young District Producers' Co-operative Association Limited	4,800 17 11	$\begin{array}{rrrrr} 40 \ 13 & 6 \\ 4.289 \ 16 & 9 \end{array}$	$\begin{array}{rrrrrrrrrrrrrrrrrrrrrrrrrrrrrrrrrrrr$			
Works undertaken for Shires and Municipalities under contract of		1,200 10 0	0,100 0 1			
repayment	289 4 8	255 9 0	$220 \ 6 \ 0$			
Forbes Hospital		750 0 0	750 0 0			
Royal North Shore Hospital—Erection of Nurses' Home Sydney Hospital	$\begin{array}{cccccccccccccccccccccccccccccccccccc$	$\begin{array}{cccccccccccccccccccccccccccccccccccc$	$ \begin{array}{rrrrrrrrrrrrrrrrrrrrrrrrrrrrrrrrrrrr$			
Aborigines Protection Board-Re Assigned Annuity of Aboriginal	52 17 8	0,000 0 0	8,900 0 0			
Total—Non-Governmental	26,115 16 10	27,427 16 3	37,816 8 2			
Grand Total	9,928,099 5 3	9,720,669 15 10	9,765,219 16 8			

The principal items in the account are of long standing and have been referred to elsewhere in this report. The aggregate withdrawals have not varied greatly over a number of recent years.

New advances in 1941-42 were mainly for the purpose of financing various war activities of the State and are recoverable from the Commonwealth Government.

Deficiency Loans, £37,825,000 Os. Od. Proceeds of loans raised for deficiency purposes consist of £31,930,000 Commonwealth Treasury Bills credited to the Commonwealth Treasury Bills (Sydney) Account and £5,895,000 Long Term Issues credited to the Revenue Deficit Loans (Funding) Account.

The total decreased by $\pounds 390,000$ in 1941-42 accounted for by an increase of $\pounds 5,000$ in Treasury Bills and a decrease of $\pounds 395,000$ in Long Term Loans. The latter amount formed part of loan allocations made in prior years for deficiency purposes, but re-allocated in 1941-42 to Works and Services.

Proceeds of Long Term Loans raised for deficiency purposes are credited to the Revenue Deficit Loans (Funding) Account pending legislation authorising the funding of the accumulated deficiency of the Consolidated Revenue Fund. The raising of additional Long Term Loans to an extent sufficient to fund the present deficiency of £37,051,716 11s. 10d. must be expected to take many years and in the normal course of events a continuance of existing accounting arrangements is to be anticipated.

Metropolitan Water, Sewerage and Drainage Board—Advance Account, £4,936,972 10s. 11d.—This is the unrepaid balance of advances made to the Board from the Treasurer's General Cash during the period from April, 1925, to June, 1929.

The advances are being repaid by annual instalments of £243,314 11s. 2d. covering principal and interest, the first of which fell due in 1939.

Repayments were made by the Board to 30th June, 1942, in accordance with this arrangement.

PUBLIC DEBT AND LOAN OPERATIONS.

Loan Liability to the Commonwealth.—The term "Loan Liability to the Commonwealth" is now used to refer to what was described prior to the Financial Agreement Ratification Act of 1928 as the Public Debt of the State. The variation in the amount of the Loan Liability is the measure of the increase or decrease in the Public Debt during any year.

In 1941-42 the Loan Liability to the Commonwealth decreased by £3,880,134 16s. 8d.:-

Loan Liability to the Commonwealth at 30th Jun (Public Accounts, 1940–41, page 277)	ne, 1941— 			£ s. d. 368,974,948 7 8
Australia—	£ s.	d. £	e. d.	
Loans Raised—				State Bart Marchant
New Raisings 9. Conversion of Loans, exclusive of	5,000 0	0		
Treasury Bills 29,78 Increase in Treasury Bills for Revenue	83,430 0	0		
	5,000 0	0 - 29,883,430	0 0	
Loans Repaid—		20,000,100		
Redemptions and Conversions of Loans exclusive of Treasury Bills 29,78	33,435 0	0		
Repurchases and Redemptions by the				
National Debt Commission 55	54,780 0	0 - 30,338,215	0 0	
Decrease in Loan Liability, Australia		454,785	0 0	
Overseas—				
Loans Raised—				
Conversions of Loans		9,815,641	17 7	
Loans Repaid—	00 200 10	0		
	66,563 13	0,		
Repurchases and Redemptions by the	74 490 1	0		
National Debt Commission 3,47	74,428 1	-13,240,991	14 3	
Decrease in Loan Liability, Overseas Net Decrease in Loan Liability during 1941-	-42		16 8 	. 3,880,134 16 8

Loan Liability to the Commonwealth at 30th June, 1942 (Public Accounts, page 175) £365,094,813 11 0

No public loans were raised by the Commonwealth for State Works and Services during the year but advances totalling £1,408,000 were received from the Commonwealth and paid into Special Deposits Account. These advances are not comprised in the Loan Liability to the Commonwealth set out above.

The advances are equivalent to loan finance. Allowing for the amount received in this manner, however, the reduction in the Loan Liability is a feature of the year and an outstanding variation from the upward trend of the debt during many past years. This result was achieved largely as a result of repurchases and redemptions of securities in Australia and abroad from the National Debt Sinking Fund, considerable funds derived from contributions in the previous year having been carried forward by the National Debt Commission at the commencement of 1941-42. New Raisings :—New raisings in 1941-42, £95,000, consisted of £55,000 invested from the Port Kembla Electricity Supply Renewals Reserve and £40,000 from the Burrinjuck Electricity Supply Renewals Reserve held in Special Deposits Account. Stock maturing in 1950-56 with interest at $3\frac{1}{4}$ per cent. per annum was issued for these amounts.

Final proceeds of the Commonwealth flotation of April, 1941, of which the State's share was $\pounds 2,600,000$ were received during the year. Details of this loan were given in the report upon the Public Accounts for 1940-41. The total proceeds of the loan were accounted for as follows :—

New South Wales Share	Expenses.	Net Proceeds.	Allocation of Net Proceeds.			
of Loan.	Expenses.	Net 110cceus.	Works and Services.	Revenue Deficit (Funding).	Loan Redemption.	
£ 2,600,000	£ s. d. 6,010 0 10	£ s. d. 2,593,989 19 2	£ s. d. 1,098,889 19 2	£ s. d. 1,495,000 0 0	£ s. d. 100 0 0	

Conversions :—Loans which matured in Australia in 1941-42, totalled $\pounds 30,057,110$ of which $\pounds 273,680$ was redeemed from the National Debt Sinking Fund, leaving a balance of $\pounds 29,783,430$ to be dealt with by conversion.

Details of local conversion loans are :--

Amount	Ma	tured Loan.	Cor	version Loan.		
Converted.	Converted. Interest Maturity		Interest Rate.	Price of Issue.	Maturity Date.	
£ 6,177,000 19,150,170 3,756,260 700,000 £29,783,430	per cent. 4.06875 4 4.06875 4.2625	10th Aug., 1941 15th Nov., 1941 10th May, 1942 26th May, 1942	$\begin{cases} 3\frac{1}{4}\% \\ \pounds 1,546,224 & @ 2\frac{1}{2}\% \\ \pounds 17,603,946 & @ 3\frac{1}{4}\% \\ 3\frac{1}{4}\% \\ 3\frac{1}{4}\% \\ 3\frac{1}{4}\% \end{cases}$	Par. ,, ,, ,, ,,	15th Aug., 1950–56 15th Nov., 1946 15th Nov., 1957 15th Nov., 1950–58 15th Nov., 1950–58	

Interest savings due to the conversions will amount to £243,639 per annum.

A loan of £12,420,113 8s. 3d. bearing interest at 3% per annum fell due in London during the year and was dealt with :—

Amount.	How dealt with.
£ s. d. 2,653,549 15 3 7,480,053 13 0 2,286,510 0 0	 Redeemed from the National Debt Sinking Fund. Converted into a new loan issued at 99¹/₂ with interest at 3 per cent. per annum maturing 1st October, 1944. Taken up by the Commonwealth Bank at an issue price of 99¹/₂ with interest at 3 per cent. per annum. The face value of securities issued to the Commonwealth Bank was £2,298,000 comprised in four debentures of £574,500 each repayable at half yearly intervals, the first on 1st April, 1942.

Discounts amounting to $\pounds 49,078$ 4s. 7d. sterling, incurred in the conversion were met from the National Debt Sinking Fund. It is proposed to reimburse the Sinking Fund with the Australian equivalent of this amount, viz., $\pounds 61,531$ 16s. 7d. by three equal annual payments from Consolidated Revenue, the first commencing in 1942-43. General Loan Account.—The General Loan Account commenced operations at 1st July, 1941, with a credit balance of £2,673,437 9s. 8d. and closed with a balance of £208,034 18s. 1d. The reduction in the balance of the account, viz., £2,465,402 11s. 7d. was accounted for—

						£	s.	d.
Expenditure on Works and Services, £	4,618,41	9 11s.	0d.	(pl	us			
£204,164 1s. 11d. recouped to Loans Expe	nditure	Suspen	se Ac	ecou	nt			
for expenditure in 1940–41)						4,822,583	12	11
Stamp Duty on transfers of stock in London		•••				24,989	7	0
						£4,847,572	19	11
Less-								
Repayments of Previous Years' Expenditure		£1,460	,388	5	7			
Excess of Loan Proceeds over Loan Repayme	nts	921	,782	2	9			
1 5						2,382,170	8	4
						£2,465,402		7

Details of the transactions accounting for this decrease appear in the General Loan Account Current on pages 112 to 133 of the Public Accounts.

Appendix 4 to this report sets out the works and services upon which expenditure was incurred from General Loan Account during the year. The information appearing in the Appendix is summarized in the statement below :

Work or Service.	1937-38. £	1938-39.	1939-40.	7010 41	
	£			1940-41.	1941-42.
		£	£	£	£
Rei werze	-2,575,000	2,310,000	1.802,328	1,750,600	2,242,500
Railways Tramways		19,808	3,469		5,653
Omnibus Services		10,000	120,364		
Metropolitan Drainage and Stormwater Works		258,423	117,796	12,200	3,749
Metropolitan Meat Industry Commissioner				50,000	96,500
Hunter District Water Board					
Maritime Services Board		43.093	66,606	58,500	79,315
,, ,, ,, —New Pilot Steamer " Captain Cook "		63,750	4,464		
Electricity Undertakings Generally, including Hydro-Electric					
Scheme at Burrinjuck, Port Kembla Electricity Undertaking				Per and a seal	
and Yanco Power Station	195,518	217,983	291,053	(b) 215,043	162,501
Grain Elevator Construction		52,559	17,572	93,629	5,267
Murrumbidgee Irrigation Areas	138,316	176,401	258,276	357,508	225,664
Wyangala Storage Reservoir	3,685	1,955	407	18	
Keepit Storage Reservoir	. 523	1	44,922	140,447	130,000
River Murray Commission		90,150	46,250	20,150	13,100
Country Towns Water Supply, Sewerage and Drainage Works		583,106	298,877	150,023	97,093
Water Conservation Generally-Miscellaneous Works including	101 109	905 007	436.164	339,696	214,729
Works under the Water Act	. 404,193	385,807		539,090	
Sydney Harbour Bridge		1,474	$\begin{array}{c} 44 \\ 550,011 \end{array}$	240,171	679,701
Roads and Bridges, other than Sydney Harbour Bridge Miscellaneous Works and Improvements in Shires and Muni		1,952,327	000,011	240,171	019,101
cipalities		640,107	419,931	183,766	103,547
Improvements to Harbours and Rivers, Wharves, Docks and		040,107	110,001	100,100	100,011
Dredges (exclusive of expenditure under Maritime Service					
Board).	734,310	809,113	406,226	107,821	74,975
Government Engineering and Shipbuilding Undertaking					4,916
Newcastle Floating Dock				(a) 39	
School Buildings, Technical and Teachers' Colleges, Child Welfar	a			1	
Buildings, and University		429,677	410.635	198,284	297,519
National Library		*	*	90,514	41,369
Hospital Buildings, etc.	. 353,594	379,699	286,855	220,756	106,094
Police Stations, Court Houses and Gaols	. 19,624	32,630	9,973	12,101	13,707
Provision for Unemployment Relief from Loans	. 1	59,893	838,674	879,248	
Rural Bank of New South Wales-Government Agencies	. 10,000	95,000	195,765	(c) 120,402	
Royal Agricultural Society Commemorative Pavilions	. 143,500	11,500	•••••		
Erskineville Housing Scheme	. 35.000	34,500		5,300	
Shale Oil Undertaking		20,000	146,000		
Cheular Quay Improvements		9,896	75,072	59,170	2,081
Government Printer Working and Stores Advance Account-	-				
Supplementation				(a) 50,000	
Charcoal for Producer Gas Units—Production, Distribution an	1				
Research.				(a) 22,481	
National Emergency Services				(a) 8,649	
Miscellaneous	. 99,043	100,676	97,637	79,027	18,439
Total	£ 8,260,941	8,789,528	6,945,371	5,465,007	4,618,419

* Expenditure included under Miscellaneous.

(a) Transferred to Consolidated Revenue Fund in 1941-42. (b) £12,000 transferred to Consolidated Revenue Fund in 1941-42. (c) £10,000 transferred to Consolidated Revenue Fund in 1941-42.

Railways £2,242,500.—Loan expenditure by the Department of Railways for the past three years is shown in the statement below—

	1939–40.	1940-41.	1941-42.
Purchase of Rolling Stock, Equipment of new lines,	£	£	£
additions to lines, stations, and buildings, etc.	1,212,567	1,267,628	1,566,550
Electrification of Railway Lines	43,642		1,000,000
Duplication of Railway Lines		231,902	463,000
Construction of Country Lines	479,376	205,813	197,800
City Electric Railway	43,537	25,900	6,000
Land Resumptions and Costs	23,206	18,757	9,150
Totals £	1,802,328	1,750,000	2,242,500

Expenditure in 1941-42 on the construction of a new bridge across the Hawkesbury River, included under the heading of "Purchase of Rolling Stock, etc." amounted to £374,713 making a total of £712,551 0s. 8d. expended on the work to 30th June, 1942.

The amount shown in the tabulation for Construction of Country Lines is explained—

					£	s.	d.
Sandy Hollow to Maryvale	•••	•••	• • •		192,000	0	0
Sutherland to Cronulla	•••	•••		•••	5,800	0	0
				-	£197,800	0	0

Metropolitan Meat Industry Commissioner, £96,500.—This amount forms portion of the cost of the extension to cold storage accommodation at the Homebush Abattoirs of which one half is to be met by the Commonwealth. Payments made to the Metropolitan Meat Industry Commissioner to finance the extensions amounted to £219,000 to 30th June, 1942, but advances of £97,500 received from the Commonwealth Government had been brought to account at that date, leaving a net total expenditure of £121,500 from General Loan Account.

Maritime Services Board, £79,315 4s. 1d.—Of this amount, £79,200 was paid into the Sydney Harbour Trust Fund for capital expenditure by the Board. Expenditure from the fund was £79,139 4s. 8d., viz.—

								£	s.	d.
Jetties								18,052	14	4
gs								36,392	14	4
								11,376	13	10
								4,393	8	11
Port										
•••	•••		•••		•••			4,437	11	5
								£79.139	4	8
							1	£79,139	4	
	Port	9gs Port	98 Port	Port	Pgs 	¹ gs 	$^{1}gs \dots \dots$	$^{1}gs \dots \dots$	$\begin{array}{cccccccccccccccccccccccccccccccccccc$	$ \begin{array}{cccccccccccccccccccccccccccccccccccc$

Murrumbidgee Irrigation Areas, £225,664 7s. 8d.—Expenditure under this heading includes £173,241 5s. 2d. on alterations to Burrinjuck Dam, making a total of £742,464 4s. 2d. on this work to 30th June, 1942.

According to the books of the Water Conservation and Irrigation Commission fees and expenses paid to Consulting Engineers for services rendered in connection with the alterations were as follows :—

		p. u.
Messrs. Rendel, Palmer and Tritton, London	39 738	19 10 (Sta)
stobbio. Holidol, i almoi and illotoli, i.olidoli	00,100	13 10 (Dig.)
Messrs. Julius, Poole and Gibson, Sydney	10.138	14 10
incostis, statutes, i conce and crossen, by anoy	10,100	17 10

These amounts were paid from 1st July, 1939, to 30th June, 1942, and form part of the cost of the work stated above. Payments to the Consulting Engineers, prior to 1st July, 1939, were met from Consolidated Revenue Fund as set out in the report upon the Public Accounts for 1938-39, page 29. The fees and allowances payable to the Consulting Engineers are embodied in agreements entered into on 7th May, 1941. The agreements contain a provision for termination by either party giving three months notice.

Files at the office of the Water Conservation and Irrigation Commission show that the measures necessary to ensure the stability of Burrinjuck Dam have been under review by the Government, and following a decision to adopt alternative proposals, notice of the termination of the agreements was given to the Consultants on 25th June, 1942.

Water Conservation Generally—Miscellaneous Works including Works under the Water Act, £214,728 15s. 1d.— The various expenditures grouped under this heading were—

ea	ung were					0		ā.	£	s.	d.
	Works under the Water Act-					£		d.	£	в.	u.
	Berriquin Irrigation District					53,008	6	4			
	Deniboota Irrigation District					112,832		4			
	Jemalong Irrigation District					1,481		9			
	Wah Wah Irrigation District					538	6	8			
	Wakool Irrigation District				• • •	882		2			
	Boronga Bore Water Trust						11				
	Other Works					2,357	4	6	170 901	1	7
					-				176,384	1	
	Coomealla Irrigation Area							•	1,388	4	9
	Wentworth Irrigation Area						••	•	29	18	9
	Hay Irrigation Area					• • •	•••		259	16	8
	Hunter River Irrigation-Investigat	ions					• •	%	4,907	5	
	North-west District Water Conservat	tion-	Investig	ations				•	0,100		5
	Shallow Bores							•	28,328	19	11

Keepit Storage Reservoir, $\pounds 130,000$.—The total expenditure for 1941-42 was $\pounds 147,038$ 12s. 6d. of which $\pounds 130,000$ was charged to General Loan Account, and $\pounds 17,038$ 12s. 6d. to Consolidated Revenue Fund as shown on page 18 of this report. Operations on the work were suspended during the year.

Sinking Fund.—Transactions of the National Debt Sinking Fund for New South Wales for 1941-42 as shown on pages 202 to 205 of the Public Accounts are summarised below :—

Ba'ance held by the National Debt Commission at 1st July, 19412,522,3456Receipts—£s.d.Contributions by Commonwealth Government651,789142Contributions by New South Wales Government2,262,342147Contributions under Federal Aid Roads Act22,862100	. d. £ s. d. 1
Sundry Interest Earnings 18,268 4 8 2,955,263 3	5
Expenditure—	6
Repurchases and Redemptions— Face Value. Cost.	
£ s. d. £ s. d.	
In London 3,228,049 15 3 4,047,167 7 9	
In New York 246,378 6 0 279,511 10 1	
In Australia 513,060 0 0 515,290 9 10	
$\begin{array}{c ccccccccccccccccccccccccccccccccccc$	7 8
Balance as at 30th June, 1942	635,639 1 10
External to Financial Agreement. Balance as at 1st July 1941 400 14	4 0
	E U
Receipts— Contributions by New South Wales Government 41,924 17	7 1
42,325 11	1 1
Expenditure— Repurchases in Australia—(Face value £41,720) 41,836 19	9 7
Balance as at 30th June, 1942	488 11 6
Total Balance held by the National Debt Commission at 30th June, 1942	, £636,127 13 4

*8717-C

The face value of securities repurchased and redeemed in London or New York is shown in the table in sterling. All other amounts are expressed in Australian currency.

Substantial funds held in the Sinking Fund at 1st July, 1941, together with current contributions enabled the National Debt Commission to operate extensively during the financial year and securities of a face value of $\pounds4,029,208$ 1s. 3d. were repurchased or redeemed on behalf of the State.

The cost to the fund was $\pounds 4,883,806$ 7s. 3d. inclusive of exchange incurred on overseas remittances. The fund was thus adversely affected by the difference between face value and cost price of securities repurchased and redeemed to the extent of $\pounds 854,598$ 6s. 0d.

The average price of securities was £121 4s. 3d. per £100, compared with £98 18s. 4d. in 1940-41. In the following table the average price of overseas and local repurchases and redemptions is compared for the past eight years.

Year.	London and New York.	Australia.	Average Purchase Price.		
	£ s. d.	£ °. d.	£ s. d.		
1934 - 35	122 5 1	100 0 11	104 16 10		
1935-36	125 2 5	100 19 5	115 9 5		
1936-37	117 18 8	100 7 5	110 3 9		
1937-38	121 19 0	100 0 0	117 11 2		
1938-39	116 16 4	$100 \ 2 \ 2$	106 5 10		
1939-40	123 2 8	100 4 3	102 10 10		
1940-41	96 4 3*	100 0 8	98 18 4		
1941-42	124 10 7	100 8 6	$121 \ 4 \ 3$		

* New York only.

The contribution by the State to the Sinking Fund in 1941-42, viz., $\pounds 2,304,267$ 11s. 8d., is an increase of $\pounds 160,623$ 6s. 9d. compared with the previous year. This contribution was met: $\pounds 1,274,123$ 7s. 1d. by Business Undertakings and Statutory Bodies and $\pounds 1,030,144$ 4s. 7d. from the Consolidated Revenue Fund.

An additional amount of £13,147 1s. 7d. was paid by Business Undertakings and Statutory Bodies as arrears of recoupments of contributions for previous years and taken into Consolidated Revenue Fund as revenue under the heading of "Repayments to Previous Years' Votes". It would be an improvement in the account keeping if arrears of recoupments were dealt with in the same way as current recoupments—that is, in reduction of the amount shown as expenditure from the Consolidated Revenue Fund—thus making the annual charge for Sinking Fund contribution on the "dead weight" debt apparent in one amount in the Public Accounts.

A progressive summary of Sinking Fund transactions appears on pages 208 to 213 of the Public Accounts. Total receipts on behalf of New South Wales to 30th June, 1942, are shown at $\pounds 27,719,347$ 2s. 10d. of which $\pounds 19,451,769$ 18s. 8d., inclusive of $\pounds 29,987$ 1s. 2d. prior to the commencement of the Financial Agreement, was contributed by the State, $\pounds 7,706,782$ 3s. 11d. by the Commonwealth and $\pounds 560,795$ 0s. 3d. was derived from other sources. Securities amounting to $\pounds 24,636,536$ 15s. 1d. have been repurchased or redeemed from the fund at a cost of $\pounds 27,083,219$ 9s. 6d., including exchange on overseas remittances.

34

The increasing annual cost of the Sinking Fund is shown by the following statement, which sets out contributions by the State, including business undertakings and statutory bodies since the inception of the Financial Agreement:

In Terms of Year. Financial Agreement.		External to Financial Agreement.	Total.			
		£ s. d.	£ s. d.	£ s. d.		
1928 - 29	F	608,287 17 3		608,287 17 3		
1929-30		755,987 5 5		755,987 5 5		
1930-31		871,431 15 5		871,431 15 5		
1931-32		976,289 17 11		976,289 17 11		
1932 - 33		1,077,501 0 3		1,077,501 0 3		
1933-34		1,166,242 16 7		1,166,242 16 7		
1934 - 35		1,286,959 4 1		1,286,959 4 1		
1935 - 36		1,335,961 15 7		1,335,961 15 7		
1936 - 37		1,500,389 1 11		1,500,389 1 11		
1937-38		1,644,784 19 2		1,644,784 19 2		
1938-39		1,741,370 0 3	36,738 11 4	1,778,108 11 7		
1939-40		1,933,534 19 8	38,391 16 1	1,971,926 15 9		
1940-41		2,103,524 15 2	40,119 9 9	2,143,644 4 11		
1941-42		2,262,342 14 7	41,924 17 1	2,304,267 11 8		
	£	19,264,608 3 3	157,174 14 3	19,421,782 17 6		

Loans Raised Under Guarantee of the State.—A contingent liability exists in respect of loans raised by various business undertakings, statutory bodies and public institutions and guaranteed by the State in terms of the Acts under which they are raised.

At 30th June, 1942, the amount of guaranteed loans outstanding was £57,806,930 3s. 6d., as against £55,796,809 1s. 10d. at 30th June, 1941.

Borrower,	Authority for Guarantee.	Amount outstanding at 30th June, 1942.					
	indianty for contained.	Local Loa	Overseas Loans.				
Drainage Board. Broken Hill Water Board Hunter District Water Board Rural Bank of N.S.W Various Public Hospitals Shire of Sutherland Bega Valley County Council Clarence River County Council Northern Riverina County Council Southern Riverina County Council	 Metropolitan Water, Sewerage and Drainage Act, 1924. Broken Hill Water and Sewerage Act, 1938 Hunter District Water, Sewerage and Drainage Act, 1938. Government Savings Bank Act, 1906 Public Hospitals Act, 1929-40 George's River Bridge Act, 1925; George's River Bridge (Further Guarantee) Act, 1928. Local Government (Amendment) Act, 1939 Local Government (Amendment) Acts, 1939 and 1940 Local Government (Amendment) Act, 1939 	$\begin{array}{c} 250,182\\ 2,950,000\\ 24,663,766\\ 2,139,422\\ \\ \\ 50,000\\ 123,174\\ 190,215\\ 36,601\\ 153,134\\ \end{array}$	$\begin{array}{c} 0 & 0 \\ 1 & 10 \\ 0 & 0 \\ 2 & 8 \\ 10 & 5 \\ \cdots \\ 0 & 0 \\ 7 & 5 \\ 8 & 8 \\ 8 & 3 \\ 5 & 9 \end{array}$	£ s. d (Sterling.) 3,365,046 15 0 132,427 3 6			
Board of Fire Commissioners of N.S.W.	Local Government Act, 1919 Governor-in-Council	$1,250 \\ 57,500$	$\begin{array}{cc} 0 & 0 \\ 0 & 0 \end{array}$				
	£	54,309 ,456	5 0	3,497,473 18 6			

*Total Loans Outstanding (£305,000) reduced by Sinking Fund investments of £172,572 16s. 6d.

Claims met from the Consolidated Revenue in 1941-42 amounted to £73,348 7s. 11d., consisting of £63,840 6s. 3d., in respect of loans raised by Public Hospitals under Section 37 of the Public Hospitals Act, 1929-40 and £9,508 1s. 8d., for loans raised to finance the construction of the George's River bridge.

In addition advances of £6,728 6s. 11d. and £4,591 1s. 0d. were made from the account "Advances for Departmental Working Accounts and other Purposes and Advances to be Recovered Account" towards the repayment of loans raised by the Northern Riverina County Council and the Southern Riverina County Council respectively. These advances were made in anticipation of subsidy payable to the Councils from the Consolidated Revenue Fund to enable water supply schemes under their control to meet expenses during developmental stages. Guarantees Given by the Government.—According to records at the Treasury and the Government Agency Department, Rural Bank of New South Wales, guarantees granted under the Government Guarantees Act, 1934–1941, and the Advances to Settlers (Government Guarantee) Act, 1929–1934, amounted to £16,422,111 at 30th June, 1942.

In the table following the liability under guarantees is shown as at the close of each of the past three years.

	Î	Limit of Guarantee at	ende de la de la companya de la casa de la c jança
	30th June, 1940.	30th June, 1941.	30th June, 1942.
GOVERNMENT GUARANTEES ACT, 1934-1941. Hospitals—	£ s. d.	£ s. d.	£ s. d.
Various Public Hospitals Co-operative Building Societies—	651,242 0 0	618,552 0 0	583,702 0 0
Various Societies as shown in Appendix 6 Other Co-operative Societies and Boards—		13,849,825 0 0	14,894,825 0 0
Beelbangera Vine Growers' Co-operative Society Limited Central Western Co-operative Dairy Society Limited	18,995 0 0	30,995 0 0	30,995 0 0
Glen Davis Community Advancement Co-operative	44,741 17 7	$\begin{array}{rrrrrrrrrrrrrrrrrrrrrrrrrrrrrrrrrrrr$	4,500 0 0 6,285 0 0
Society Limited Irrigation Co-operative Societies Limited	10,000 0 0	10,000 0 0	50,000 0 0 10,000 0 0
Leeton Co-operative Cannery Limited Lisarow Fruitgrowers' Rural Co-operative Society	207 000 0 0	328,000 0 0	328,000 0 0
Limited Mid-coast Co-operative Meat Society Limited	1,250 0 0	1,250 0 0	1,250 0 0
Monaro South Coast Co-operative Meat Company Limited	************	35,000 0 0	35,000 0 0
Northern Co-operative Meat Company Limited		$\begin{array}{cccccccccccccccccccccccccccccccccccc$	63,000 0 0 30,000 0 0
Orange Producers' Rural Co-operative Society Limited. Ourimbah Bulk Loading Rural Co-operative Society	••••••	10,000 0 0	10,000 0 0
Young Cool Stores Rural Co-operative Society	1,250 0 0	1,250 0 0	1,250 0 0
Young District Producers' Co-operative Society	•••••	15,000 0 0	15,000 0 0
Limited Rural Reconstruction Board—Various Supervisors	$\begin{array}{ccccccc} 49,799 & 0 & 0 \\ 2,000 & 0 & 0 \end{array}$	$\begin{array}{cccc} 46,774 & 0 & 0 \\ 1,950 & 0 & 0 \end{array}$	48,014 0 0 1,750 0 0
New South Wales Public Service Professional Officers'	and the second second	1,000 0 0	1,750 0 0
Association, Season Ticket Organisation Public Service Association of New South Wales, Season	1,500 0 0	1,500 0 0	1,500 0 0
Ticket Organisation Maritime Services Board of New South Wales—Clerical and General Officers' Association Season Ticket	2,500 0 0	2,500 0 0	2,500 0 0
Organisation	1,250 0 0	1,250 0 0	1,250 0 0
Argosy Films Limited Cinesound Features Proprietary Limited	$\begin{array}{cccccccccccccccccccccccccccccccccccc$	$\begin{array}{c ccccccccccccccccccccccccccccccccccc$	25,000 0 0
New South Wales Division of Australian Red Cross	15,000 0 0		
Private Persons-	7,000 0 0		
Smith, J. D.—Trundle	300 0 0	300 0 0	300 0 0
ADVANCES TO SETTLERS (GOVERNMENT GUARANTEE) ACT, 1929-1934.	13,379,652 17 7	15,098,571 2 7	16,144,121 0 0
Rural Bank Borrowers	290,280 0 0	280,975 0 0	277,990 0 0
Total Contingent Liability£	13,669,932 17 7	15,379,546 2 7	16,422,111 0 0

Guarantees appear in the statement at the amounts approved by the Governor in terms of the Government Guarantees Act, 1934-41. In certain cases the amounts shown at 30th June, 1942, are subject to increase as a result of advances made in anticipation of such approval.

A guarantee of £50,000 was given in 1941-42 to secure loans to the Glen Davis Community Co-operative Society Ltd. By arrangement between the Commonwealth and the State one half of any loss under the guarantee is to be met by the Commonwealth.

The guarantee of £12,500 to Cinesound Features Proprietary Limited was discharged during the year. Of guarantees granted to three film-producing companies in 1939-40, two have now been discharged without loss to the Government.

36

According to information in files at the Rural Bank, trading operations of the several Co-operative Meat Companies, to which guarantees have been granted, have resulted in losses, the loss in the case of the Monaro South Coast Co-operative Meat Company amounting to £34,319 10s. 6d. at 30th June, 1942.

The company suspended its activities during 1941-42, but further advances are now being made by the Rural Bank to enable it to recommence operations. The advances are not subject to Government guarantee.

In view of the past trading results of the Company and the position disclosed by the balance sheet at 30th June, 1942, I deemed it desirable to invite the attention of the Commissioners of the Bank to the contingency of additional losses both to the Government and the bank in the event of further advances to the Company.

The matter is still the subject of correspondence with the Commissioners.

GENERAL.

Housing Commission.—The Housing Act which was assented to during the financial year, constituted a Housing Commission of New South Wales for the promotion of housing within the State and to carry out the provisions of the Housing Act, 1912, the Housing of the Unemployed Act, 1934-37 and the Housing Improvement Act, 1936-37.

Lending activities previously carried on by the Home Building Scheme, Building Relief and Soldiers' Families Housing Agencies of the Rural Bank are to be discontinued and the Commission is empowered to make advances on the lines of the two last named agencies.

The Act provides for the termination of the Housing Fund constituted under the Housing Act, 1912, the Homes for Unemployed Account and the Housing Improvement Account, and for the transfer of the balances to a newly constituted Housing Account, to be kept in Special Deposits. The transfers were made in 1941-42.

The balance of the Homes for Unemployed Account was augmented prior to this transfer by the receipt of an amount of £50,000 voted from Consolidated Revenue for Housing of the Unemployed, but not spent, and £2,113 17s. 0d. the unexpended portion of the vote for administration costs of the Homes for Unemployed Trust for 1941-42.

A further payment into the Housing Account consisted of £95,244 11s. 3d., part of £100,000 charged to the Treasury Vote "Works, Grants, Loans and Advances for Relief of Unemployment and for other Public Works and Services" as provision for a scheme for erecting homes for munition workers at Port Kembla.

At 30th June, 1942, the credit balance of the Account was £359,478 5s. 5d.

Bungendore to Captain's Flat Railway.—Under an agreement entered into in 1937 between the Colonial Treasurer, Lake George Mines Limited and the Lake George Mining Corporation Limited and ratified by Act No. 25, 1937, for the construction and operation of this line a payment of one-halfpenny per ton per mile is to be made by Lake George Mines Limited in addition to the usual freight rate on all goods carried over the line on behalf of the company. This payment is to be credited to a special fund at the Treasury, the moneys in which are to be applied towards meeting any deficiency on operating the line. Any surplus remaining in the fund after meeting deficiencies is to be refunded to the Company.

As receipts from the line, including the special payments lodged at the Treasury, have proved insufficient to meet working expenses the Department of Railways does not reimburse the Treasury for interest, exchange and sinking fund on the capital cost. In this manner part of the loss on operations is borne by the Consolidated Revenue Fund.

According to the books of the Department of Railways the deficiency on the line from the commencement of traffic at 7th February, 1939, to 30th June, 1941, after allowing for the special payments amounted to £22,505 10s. 1d. of which £15,200 was met from Consolidated Revenue Fund. Figures showing the result of operations for 1941-42 are not yet available. **Finances of Irrigation Areas and Districts.**—The Irrigation (Amendment) Act No. 54, 1941, assented to during the year provided for the amalgamation of the finances of the Irrigation Areas and Domestic and Stock Water Supply and Irrigation Districts of the State in a single account to be kept in Special Deposits at the Treasury. Receipts and payments of the various areas and districts will in future be incorporated in this account. Interest on Treasury capital invested in the activities which is met primarily from Consolidated Revenue Fund will be recouped to that fund to the extent of any receipts available.

This change replaces the previous arrangement by which receipts and payments of certain areas were incorporated in the Consolidated Revenue Fund, whilst others were dealt with through accounts in Special Deposits on the lines now adopted for the combined account.

London Account.—With the exception of the month of April, vouchers for London transactions were duly received and brought to account at the Treasury within the financial year. Major transactions for April were dealt with on cable advices.

Amended regulations for the control of the Government's accounts in London were issued during the year. The amendments are intended to bring the accountkeeping arrangements up to date and to extend the check exercised by the London Auditors.

Debts written off.—Debts written off in 1941-42 amounted to £113,265 15s. 0d., made up of £33,635 18s. 2d. owing to Government Departments and £79,629 16s. 10d. to the Government Agency Department of the Rural Bank. Details are given in Appendix 9.

Waivers or other form of reductions of amounts owing by Crown debtors effected under statutory authority are not included in these amounts.

Form of the Public Accounts.—As the outcome of suggestions made to the Colonial Treasurer, some of the statements in the Public Accounts appear in 1941–42 in a new form. Others have been eliminated. The volume of the accounts is substantially reduced, and information in the various accounts and statements has been arranged more concisely. It is considered, however, that the form of the accounts provides scope for further improvement.

Certificates and Statements required under Section 60 of the Audit Act, 1902.— As required by Section 60 of the Audit Act, 1902, my certificate has been attached to the various accounts and statements appearing in the Public Accounts.

Shortages of staff throughout Departments have been responsible for delays in the submission of vouchers in support of expenditure, and at 9th September, 1942, vouchers amounting to $\pounds 2,151,523$ 12s. 6d. as shown in Appendix 1, had not been received at this Department.

My certificate is given subject to the completion of the examination of vouchers as set out in the Appendix.

Other statements required of me under Section 60 of the Audit Act will be found in Appendices. Details of defective vouchers passed under authority of Sections 51 and 52 (1) of the Audit Act are shown in Appendix 2, a list of surcharges remaining unsatisfied at 30th June, 1942, or which have been removed, in Appendix 8 and particulars of suspensions or variations of statutes in Appendix 7. **Expenditure Unauthorised in Suspense.**—Expenditure incurred from the Consolidated Revenue Fund without parliamentary sanction or appropriation amounted to £1,320,167 9s. 10d. Particulars of this amount, itemized under ministerial expenditure headings, will be found in the Detail Statement of Payments, Consolidated Revenue Fund, on pages 12 to 76 of the Public Accounts. The expenditure is shown as "Payments Unauthorised in Suspense" and is subject to inquiry and report by the Public Accounts Committee in terms of Section 16 of the Audit Act, 1902.

Report of the Public Accounts Committee.—A report of the Public Accounts Committee dealing with matters arising from the Public Accounts of 1940–41 has not been furnished to me in time for inclusion with this report, pursuant to Section 16 (5) of the Audit Act, 1902. I am informed that the matters have not yet been inquired into by the Committee.

Administration.—During the year Mr. John Spence, C.M.G., B.A., LL.B., who had occupied the position of Auditor-General for thirteen years, resigned, and I was appointed in his stead as from the 6th January, 1942. Mr. Spence, during a long career in the service of the State, had filled with conspicuous distinction a number of important and responsible positions.

On the 14th August, 1942, the Department and the State suffered the loss of an officer of considerable ability and experience by the death of the Assistant Auditor-General, Mr. J. R. Moore. He had been employed in the Public Service 45 years, and had been attached to the staff of this Department since 1st February, 1911.

In his reports covering the operations of previous years since the outbreak of hostilities, my predecessor emphasised the practical impossibility of discharging completely the requirements of the Audit Act with the much diminished staff available. As will be readily appreciated, the situation in regard to the numerical strength of staff has deteriorated considerably in recent months. Actually, 34 officers are with the fighting services and 9 have been made available by way of loan to assist other Departments in connection with activities associated with the war.

Certain temporary staff has been introduced in an attempt to cope with the position but, making the fullest allowance for this, the fact is that at present the effective audit staff of the Department is only 60 per cent. of its pre-war strength.

By placing greater reliance on departmental internal checks and thus curtailing the normal work of audit, it has been possible effectively to carry out a complete audit of cash transactions. Any further decrease in staff would, however, render a continuance of this essential section of the department's work a matter of extreme difficulty, if not of impossibility.

War conditions have cast heavy burdens on the remaining members of the staff in increased volume of work and in added responsibility, and I wish to record my deep appreciation of the capable assistance they have so readily given in a period of great stress.

I have also to express my thanks to the Crown Solicitor for his advice on matters arising in the course of audit and to the Acting Government Printer for his assistance and co-operation in the printing of this report.


Auditor-General for the State of New South Wales.

Auditor-General's Department, Sydney, 22nd September, 1942.

LIST OF APPENDICES.

Jum	ber.	Page
1.	Advances made to 30th June, 1942, in respect of which accounts in adjustment had not been received at 9th September, 1942	43
	Vouchers not examined, as at 9th September, 1942, except as to Appropriations	43
2.	Payments allowed under Executive Council Minutes in terms of Section 51 of the Audit Act, 1902, where papers have been lost or destroyed	43
	Defective Vouchers passed under authority of Section 52 (1) of the Audit Act, 1902	43
3.	Special Deposits Account—Statement of Balances of the Sundry Deposits Accounts in detail as at 30th June, 1942	
4.	Statement of Operations on the General Loan Account for 1941-42 showing-(1) Loan Expenditure on Works and Services; (2) Repayments on account of Previous Years' Expenditure; (3) Net addition to Loan Expenditure	47
5.	Reconciliation of Net Expenditure from General Loan Account on Works and Services with the Loan Liability to the Commonwealth	
6.	Guarantees given by the Government under the Government Guarantees Act 1934-41, to Co-operative Building Societies Registered under the Co-operation Act 1923-1941	
7.	Statutes, the provisions of which were suspended or varied during 1941-42	52
8.	Statement showing Surcharges raised under Section 47 of the Audit Act, 1902, and remaining unsatisfied as at 30th June, 1942	53
	Statement showing particulars of Authorities granted by the Governor-in-Council for the relief of officers from Surcharges in terms of Section 49 of the Audit Act, 1902	53
9.	Authorities granted by the Governor-in-Council during 1941-42 for the writing-off of Debts due to the Crown	54
	Amounts written off during 1941–42 by the Commissioners of the Rural Bank of New South Wales under the provisions of the Government Savings Bank Act No. 48 of 1906 (as amended) and the Rural Reconstruction Board under the Farmers' Relief Act, 1932–41	
10.	Defalcations and Thefts-1941-42	56

41



APPENDIX 1.

Advances made to 30th June, 1942, in respect of which Accounts in Adjustment had not been Received at 9th September, 1942.

(Vide page 39 of this Report.)

Year of Advance.	Department Authorising Advance.	Accounting Officer.	Period Allowed for Adjustment.	Amount.	Total.	
	From (Consolidated Revenue F	und.	£ s. d.	£	ś. d.
$\begin{array}{c} 1941-42\\ 1941-42\\ 1941-42\\ 1941-42\\ 1941-42\\ 1941-42\\ 1941-42\\ \end{array}$	Local Government and Housing National Emergency Services Public Health Public Instruction Public Works Sheriff		2 weeks 30 days 30 days 30 days 30 days	$\begin{array}{rrrrrrrrrrrrrrrrrrrrrrrrrrrrrrrrrrrr$		
$\begin{array}{c} 1941 - 42 \\ 1941 - 42 \\ 1941 - 42 \\ 1941 - 42 \\ 1941 - 42 \end{array}$	State Superannuation Board Taxation Technical Education Water Conservation and Irrigation Commission.	H. Isaacs E. Noon	60 days 30 days 30 days 30 days 30 days	$\begin{array}{rrrrrrrrrrrrrrrrrrrrrrrrrrrrrrrrrrrr$	1,727,760	6 6
$\begin{array}{c} 1941 - 42 \\ 1941 - 42 \\ 1941 - 42 \\ 1941 - 42 \\ 1941 - 42 \end{array}$	Fro Local Government and Housing Public Instruction Public Works Water Conservation and Irrigation Commission.	C. Johnston C. Jenkins	30 days 30 days 30 days	$\begin{array}{rrrrrrrrrrrrrrrrrrrrrrrrrrrrrrrrrrrr$	97,248	85
$1941-42 \\ 1941-42$	Local Government and Housing New South Wales Engineering and Shipbuilding Undertaking.	P. Cashman	30 days 30 days	$\begin{array}{cccccccccccccccccccccccccccccccccccc$		
$\begin{array}{r} 1941-42\\ 1941-42\\ 1941-42\\ 1941-42\\ 1941-42\\ 1941-42\\ 1941-42\\ \end{array}$	National Emergency Services Public Instruction Public Works Taxation Technical Education Water Conservation and Irrigation	C. Johnston C. Jenkins H. Isaacs E. Noon	2 weeks 30 days 30 days 30 days 30 days 30 days 30 days	$\begin{array}{rrrrrrrrrrrrrrrrrrrrrrrrrrrrrrrrrrrr$		
1511-12	Commission.				297,721	3 10
1941-42	Railways		90 days	,	10,478	84
1941-42		itan Transport Trust G J. Kitching		•	8,564	4 11
1941-42	Commissioner for Road Transport and Tramways.		40 days		229	86
1941-42	Commissioner for Road Transport	l District Transport Tr J. Kitching		Fund.	9,521 1	2 0
	and Tramways,	Total		£	2,151,523 1	2 6

Vouchers not examined at 9th September, 1942, except as to appropriations.*

Acco	unt.					Amount	ī.	
			10. 11 100			£	8.	d.
Consolidated Revenue						1,661,344	0	0
General Loan						66,507	12	7
Special Deposits						1,921,685	10	7
Advances for Departmental Work	king Acc	ounts a	nd othe	er Purp	oses,			
and Advances to be Recover						10,688	12	8
Loans Expenditure Suspense						74,308	8	6
Government Railways Fund						1,451,165	15	0
Sydney Harbour Trust Fund		• • •	• • •			499	9	0
	Total				£	5,186,199	8	4

* The unadjusted vouchers amounting to £2,151,523 12s. 6d. shown in the preceding statement, are not included in this statement.

APPENDIX 2.

Payments allowed under Executive Council Minutes in terms of Section 51 of the Audit Act, 1902, where papers have been lost or destroyed.

NIL.

Defective Vouchers passed under authority of Section 52 (1) of the Audit Act, 1902.

Department.	Particulars.	Amo	oun	t.
Agriculture Labour and Industry and Social Services— Family Endowment Public Instruction— Child Welfare		5		7 3

APPENDIX 3.

SPECIAL DEPOSITS ACCOUNT.

Statement of Balances of the Sundry Deposits Accounts in detail, as at 30th June, 1942.

(Page 102 Public Accounts.)

(Vide page 26 of this Report).

			_		1		
	£	s.	d.	Brought forward£	£ 834 645		d.
				Diolight forward	001,010	T	1
Aborigines Protection Board-Aboriginal Station,				Commonwealth Government—continued.			
Jervis Bay, Administration Account Acclimatisation Societies—Moiety of Fees	5 303		9	Grant for the Development of the Gold Mining	9 1 90	10	C
Advances to Public Officers for Purchase of Motor	000	0	0	Industry Immobilisation of Small Craft within Eastern		19	0
Cars—Interest Suspense Account		7		Command	11,331	2	4
Agent's Commission—Suspense Account	26	1	8	Loan — Toolroom Annexe, Cardiff Railway		10	0
Agriculture Department— Advertising for Publication	70	10	0	Workshop Munition Workers' Cottages, Orange and Bath-	18,750	10	0
Chicken Sexing Examination-Purchase of				urst—Advance	140,125	8	3
Chickens	2 2,248	7	$\frac{10}{2}$	Recoup portion of Expenditure of Amalgamated		10	0
Horse Breeding Fund Potato Growers Licensing Act, 1940	974		ĩ	Taxation Departments Specific Defence Works Account	4,285 378,820		$\frac{9}{2}$
Stamp Duty on Agreements for Wheat Stacking				Specific Defence Work—Graving Dock, Garden			
Sites	$0 \\ 475$		$\frac{6}{7}$	Island	96,978		0
Suspense Account Toxaemic Jaundice Investigation		2	1	States Grants (Fertilizer) Act, 1937 States Grants (Fertilizer) Act, 1938		$ 15 \\ 0 $	
Unclaimed Salaries and Wages	129		0	Survey Mapping—Advance	30	12	3
Apple and Pear Acquisition Account	217	12	0	Wheat Industry—Stabilisation Account			11 9
Attorney-General and Justice— Unclaimed Salaries and Wages	61	9	6	Compensation Deposits—Public Roads Act, 1902 Concord War Memorial Bursary		12	
Deposits on Recognizances	859	9	0	Conservatorium of Music Trust Account	2,390	19	2
Balance of Salaries Adjustment Suspense Account	150,888	3	6	Consolidated Revenue Expenditure Suspense Account—Suspense Account		0	0
Bankruptcy Dividend Fund (Enemy Subjects)	208			Contribution towards Cost of Eradication of		U	U
Bathurst Experiment Farm, Munition Workers'	0==	-	~	Diseased Banana Areas	60	5	1
Account Bathurst Experiment Farm Trust Account	377 137		$\begin{array}{c} 0\\ 6\end{array}$	Contribution by Milk Board towards cost of Herd		16	10
Belgian Children Christmas Appeal	2,174	0	0	Contribution towards Cost of Investigation of	100 C	10	10
Belgian Relief Fund	` 4,450	0	0	Black Spot in Citrus Fruit	238	1	10
Board, Miss—Practice Book on Pronunciation for Children—Proceeds of Sale	0	2	1	Contribution towards Running Expenses of Trac- tor Mower	33	7	8
Broken Hill Proprietary Co. LtdDonation		-		Contribution towards the Running Expenses of a			0
towards Technical Education in the Newcastle	10.000		~	Nutritional Station at Glen Innes	289		7
District Broken Hill Mine Managers Association—Dona-	18,922	4	9	Cost of Cables Cotterill, G. T.—Sale of Publications Account			$\frac{2}{0}$
tion Account	1,697	0	3			0	0
	20	2	~	De Chair, Lady Enid—Special Income Tax			10
Centenary Celebrations Account Central Police Office—Deposits on Recognizances	56 725		5	David Berry Hospital—Maintenance of Patients Dental Board—Education and Research Fund			
Chapman, Mabel—Remittance to London		5		Deposits lodged for Inspection of Fruit	17	10	
Chief Secretary's Department—			0	Deposits on Exchanges of Land in Western Divi-		15	7
Stamp Duty Suspense Unclaimed Salaries and Wages		$\frac{1}{18}$	6 5	Deposits on Recognizances—Sundry Clerks of	2,407	19	'
Citizen's War Chest Fund		0		Petty Sessions, etc.	60	0	
Coal Mines in New South Wales-Expenses of	1 0/0	т	1.1	Deposits under the Lands Act—Suspense Account Du Muhn, Barbara—Workers' Compensation		$\frac{13}{10}$	
Re-opening in 1940 Commonwealth Aid to Forestry	1,263	14				10	9
Commonwealth Government—	· · · ·			Emergency Supply and Emergency Transport— Deposits on Tenders		0	0
Advance towards Technical Training of Skilled	10.990	10	0	Employees' Contribution towards State Super-		0	0
Tradesmen for Defence Purposes Australian Shipbuilding Board	10,339 19,529			annuation Fund in respect of Officers trans-		-	
Contribution towards Cost of Tobacco Investi-				ferred to Commonwealth Government Evening Continuation School Fees Account		20,255	3 7
gation	4,663	1	9		044	12	'
Contribution towards Mines Department Ex- penses in connection with the Survey of Iron				Family Endowment Department— Social Services Unclaimed Salaries and Wages		9	1
Ore Resources	161	4	2	Value of Unpresented Cheques at Credit of	0	4	4
Contribution towards Rubbery Banana Investi-	23	3	3	Drawing Accounts at 30th June, 1942	21,382		6
Contribution towards Construction of Additional	20	0	0	Farm Produce Agents Act, 1926 Fat Lamb Production Investigation Account		$\frac{11}{6}$	6
Cattle Dips and Fencing in Tick Quarantine	20.00			Federal Elections-Cleaning and Lighting of		0	0
Areas Contribution, towards Floating Dock, Newcastle	13,565 7,923			Schools	1,623	12	4
Defence Works—Adjustment of advances made	1,020	10	0	Federal Pay Roll Tax—Accounts other than Con- solidated Revenue	699	10	1
to State Government for Commonwealth		10		Forestry Commission—		10	1
Works Defence Works Account	51,210 2,506			Stamp Suspense Account		16	
Drought Relief Scheme—				Unclaimed Salaries and Wages	and the second second	3	3
Principal Account	101,612			Glen Innes Experiment Farm Account		6	6
Establishment of Lectureships in Physical	1,021	17	11	Gold and Mineral Dredging Leases—Advertising Fees Account	518	0	10
Education, Sydney University	2,139	9	9	Government Dockyard—Plant Hire	3,998		
Grant to State Council of Physical Education	969			Government Printer—		-	
Grant towards Relief of Wheatgrowers in Marginal Areas	290,000	0	0	Sale of Joint Electoral Rolls Stamp Purchase Account		16 0	
Grant for Prospecting for Minerals and En-				Government Savings Bank—		0	0
couragement of Mining	1,666	19	6	London Transactions	0	10	
Grant—Lithgow Housing Scheme for Employees of Small Arms Factory	872	7	0	London Depositors Government Tourist Bureau—Agencies Account		5 19	97
Grant under Loan (Farmers' Debt Adjustment)				Guarantee Deposits on Leases, Licenses, etc	1. 1. 1. 1. 1. 1.		
Act, 1935	140,000	0	0	Forestry Act, 1916		15	9
Carried forward£	834,645	4	7	Carried forwardf	1.549.006	8	1
	101,010	-			1,010,000	0	1
a contraction of the second second second	a danat			na ha dhanna a sha na ha sa bara a dhang batagan san a sha na kababaran na magan sa	ner de commente da		-

APPENDIX 3-continued.

							-	
£15	£	s. 0 8	100	Brought forward£2	£ s. ,710,985 l	d 1	1	
Brought forward £1,5	£5,000	0		Observatory Hill Resumed Area Account	49 13		-	
Hawkesbury Agricultural College— Trust Account	$2,041 \\ 272$		6 8					
Egg-laying Competition—Prize Fund Account Honey Marketing Board of New South Wales—in	20		1.00	Pastures Protection Boards of New South Wales				
Liquidation	20	U		Subsidy to Glenfield Veterinary Research		7		1
Contribution towards the Nurses' Homes and Chest Hospital	21	0	0	Pedigreed Stock—Assistance to Importers	201 1	L	4	
Deposit Account	1,000	0	0	Police Department— Sundry Account Unclaimed Salaries and Wages	7,143 15 36 9	5		
Hospitals and Asylums for Infirm—Inmates' Money	6,407	4	9	Part Salaries of Officers and Employees on Duty with Defence Forces		3 1		
Immigration-Dreadnought Fund Account	540	0	9	Premier's Department-				
Intermediate and Leaving Certificate Examina- tions—Supervision Fees Account	26	2	8	War Savings Certificates—Group Purchasing Scheme	0 10)	0	
a contraction of the second seco				Prisons Department— Suspense Account	37 18		9	-
Kelly, T. D.—Salary as Vice-President Metropoli- tan Water, Sewerage, and Drainage Board	326	2	9	Trust Account Unclaimed Salaries and Wages	75 (3 2	$\begin{array}{c} 0 \\ 2 \end{array}$		4
				Public Health Department—Unclaimed Salaries and Wages	183	4 1	11	1
Labour and Industry— Juvenile Migrants' Account	243	9	4	Public Instruction-	35	0	0	
Suspense Account	2,857		5	Insurance Claims—s.s. Meriones Suspense Account	32,333 1	9	73	
Lands Department—	0	0	11	Unclaimed Salaries and Wages Public Trustee—London Transactions			9	
Suspense Account	2,439 374		$\frac{1}{10}$	Public Works Department— Suspense Account	55,420 1			
Stamp Suspense Account No. 1 Lane Cove National Park—Establishment Account	$1 \\ 214$. 6 0	Unclaimed Salaries and Wages	1,512	9	1	
Literary Institute of New South Wales—Fidelity Guarantee Fund	1,318			Discuss Discuss Depletoin a Parlstein-				
Liverpool State Hospital—District Ward Dona- tion		18		Registrar in Divorce—Perlstein v. Perlstein— Costs of Service of Documents	. 0	8	10	
Loans Repayment Suspense Accounts- Bore Water Trust	935			Resumed Properties Department—Suspense Ac- count	11,695			
Country Towns Sewerage Works Country Towns Water Supply Works	1,102	4	1	Returned Soldiers' and Sailors' League—Furniture Riverina Welfare Farm—Vegetable Production	1			
Drainage Trusts		14	5	Scheme Rowe, Estate of Mrs.—Billie Foster—Remittance	. 4		7	
Railways Loan Account		10) ()	from London	. 23	7	Ð	
Road Transport and Tramways Department Water and Irrigation Trusts	351,027 189	7 15 9 16		The The West of Dellistications Assound	t 14	8	10	,
Special Relief Loans- Country Towns Water Supply Works) (Savage, Mrs. E. W.—Sale of Publications Account Settlement of Actions, Claims for Compensation	,			
Water and Irrigation Trusts Local Government and Housing Department—		8 11		etc Sheep Blowfly—Printing and Sale of Report	. 2,000	1		
Housing Suspense Account Unclaimed Salaries and Wages	100,67	$\begin{array}{c}8 & 16\\6 & 18\end{array}$		State Lotteries— Suspense Account	. 3,595			
				Unclaimed Prizes Account Unclaimed Salaries	. 6	16	0	0
Main Roads Department—	0.00			State Motor Garage—Valuation of Site Supreme Court—Library Suspense Account	. 200	18	0	8
Unclaimed Salaries and Wages Maritime Services Board of New South Wales—	2,22			Sydney Training College Fees—Trust Account—	-	9	10	0
Deposit at Call Navigation Services—	500,00			Sydney Technical College-		18	4	8
Guarantee Deposits for Rates Suspense Account	$12 \\ 1,17$			Motor Mechanics Examination Fees Trus	31			
Unclaimed Salaries and Wages Master-in-Lunacy—Sundry Patients' Account		16 1 6 6		Account Plumbers and Drainers, Examinations—Fee	es			8
Medlow Bath Township Water Supply Account Metropolitan Childrens Court—	11	.3	0 9	Unclaimed Salaries and Wages				9
Maintenance Orders Account Mines Department—	1,20	00	0 (
Salaries of Officers in London Stamps Suspense Account			$\begin{array}{c} 0 \\ 1 \end{array}$	Taxation Department— Federal Tax Deductions from Pensions paid i	in			
Montenegrin and Servian Relief Fund	10	00	0	London	69			$\frac{1}{7}$
				Thomas, Janie-Beneficiary-Bulli Disaster	9	18	8	9
National Debt Conversion Loan— Cash Refunded to Stockholders' Suspense				Treasurer's Advance Account—Suspense Account Treasury Department—Officers and Employee	es			9
Account Surplus Amount of Principal	4	$\frac{22}{17}$	$\frac{2}{15}$	on Unrestricted Military Service — Paymen of Commitments—Suspense Account	8			
National Emergency Services— Suspense Account		04	4	Unclaimed Salaries and Wages War Savings Certificates—Group Purchasin	ng			
Unclaimed Salaries and Wages Newcastle Technical College—			0 1		11	1	4	0
Chemistry Deposits Trust Account		81	11	3 Unclaimed Dividends on Investments in No.	ew			
New South Wales Banana Growers' Federation-	. 1	21	7	3 South Wales Government Securities Unclaimed Dividends on Investments in Ne	119)	3	6
New Zealand Dept. of External Affairs—Contri bution towards Research in Entomology		24		3 South Wales Government Securities	on	6 1	1	
Noxious Insects Destruction Account		376		5 Account Bank of England				-
Carried forward	£ 2,710,9	985	1	1 Carried forward		J	0	10
and the second	AN							

-

Brought forward£	£ 2,841,269	s. 0	d. 10	Brought forward£	£ 2,849,119	s. 11	d. 6
Unclaimed Dividends on Investments in New South Wales Government Securities on Account Westminster Bank Ltd.	503	6	4	Wagga Experiment Farm Trust Account Water Act, 1912–30—Value of Transferred Works Account	294		
Unclaimed Dividends on New South Wales Government Securities on account Chase National Bank—New York Unclaimed Redemption Moneys—re Investment	353	0	1	Water Conservation and Irrigation Commission— Registration Fees Account Suspense Account	$20 \\ 458 \\ 265$		1
in New South Wales Funded Stock	6,674	16	10	Trust Account Unclaimed Salaries and Wages Western Lands Board—Stamp Suspense Account Williams, D. G.—Superannuation Contribution	23,472	5 14 13	4 9 6
Vacation Swimming School—Fees Valuer-General's Department—Deposits to meet Fees for Certificates Issued	30	7 0		Workmen's Compensation (Broken Hill)— Act 1920-34—Investment of Surplus Funds Deposit on behalf of the Sulphide Corporation	12,500		
Vieusseux, Miss N£		0 11	0 6	Ltdf	114,854		

APPENDIX 4.

Statement of Operations on the General Loan Account for 1941-42, showing-

(1) Loan Expenditure on Works and Services;

- (2) Repayments on Account of Previous Years' Expenditure;
- (3) Net addition to Loan Expenditure.

(Vide page 31 of this Report.)

Work or Service.	Loan Expenditure on Works and Services, 1941-42.	Bepayments on Account of Previous Years' Expenditure.	Net Addition to Loan Expenditure, 1941-42.
Railways Metropolitan Tramways Metropolitan Water, Sewerage and Drainage Hunter District Water and Sewerage Maritime Services Board Murrumbidgee Irrigation Areas Water Conservation and Irrigation Commission—	$5,652 18 0 \\ 3,749 1 2 \\ \hline 79,315 4 1$	$\begin{array}{cccccccccccccccccccccccccccccccccccc$	$\begin{array}{cccccccccccccccccccccccccccccccccccc$
Water and Drainage Trusts, etc. Storage Reservoir at Keepit Storage Reservoir at Wyangala Wentworth Irrigation Area Hunter River Irrigation Hay Irrigation Area North-west District Water Conservation Coomealla Irrigation Areas River Murray Commission Country Towns Water Supply Country Towns Water Supply Country Towns Sewerage and Drainage Country Towns Sewerage and Drainage	$\begin{array}{cccccccccccccccccccccccccccccccccccc$	$\begin{array}{cccccccccccccccccccccccccccccccccccc$	$\begin{array}{rrrrrrrrrrrrrrrrrrrrrrrrrrrrrrrrrrrr$
New Public Abattoirs, Homebush Erskineville Housing Scheme Observatory Hill Resumed Area Rural Bank of New South Wales— Farmers' Relief Agency Rural Industries Agency Soldiers' Families Housing Hydro-Electric Schemes Port Kembla Power Station and Transmission System, etc.	203 15 11 (Cr.) 10,000 0 0 99,191 4 5 10,627 15 5	25,000 0 0 9 6 7 	$\begin{array}{c} 71,500 & 0 & 0 \\ (Cr.) & 9 & 6 & 7 \\ 203 & 15 & 11 \\ \hline \\ (Cr.) & 85,000 & 0 & 0 \\ (Cr.) & 75,000 & 0 & 0 \\ (Cr.) & 10,000 & 0 & 0 \\ 93,811 & 11 & 6 \\ 8,371 & 19 & 3 \\ \hline \end{array}$
Sydney-Port Kembla Electrical Interconnection Government Dockyards, Newcastle, and Dyke End Estab- lishment Newcastle Government Engineering and Shipbuilding Yards Yanco Power Station Yanco Power Station Yanco Power Station Yanco Power Station Public Buildings and Sites, etc.— Justice—	324 19 0 4,915 19 1 2,274 14 1 (Cr.) 12,000 0 0	134 11 11 2,593 5 5 284 15 8	$\begin{array}{rrrrrrrrrrrrrrrrrrrrrrrrrrrrrrrrrrrr$
Court Houses, Police Stations, Lock-ups, etc. Gaols New Police Barracks, Redfern New Water Police Court Supreme Court Penitentiary, Long Bay Emu Plains Prison Farm Agriculture— Veterinary Station, Glenfield	$\begin{array}{cccccccc} 4,111 & 19 & 11 \\ 398 & 15 & 9 \\ 75 & 0 & 0 \\ 0 & 8 & 6 \\ 119 & 11 & 6 \\ 802 & 18 & 8 \end{array}$	48 6 6 11 10 7	$\begin{array}{cccccccccccccccccccccccccccccccccccc$
Country Grain Elevator Construction Land—Ordinary— Migration—Land Development and Land Settlement Border Railways (Surveys) Educational and Scientific—	5,266 16 4	4 17 7 71 1 5	$\begin{array}{cccccccccccccccccccccccccccccccccccc$
Sydney University New England University College Public Schools Technical Colleges and Technological Museums Agricultural Colleges, Farms and Viticultural Stations National Library, including Mitchell Library Teachers' Training Colleges	$\begin{array}{rrrrrrrrrrrrrrrrrrrrrrrrrrrrrrrrrrrr$	362 18 4 723 7 10 2 19 9 0 3 5	$\begin{array}{cccccccccccccccccccccccccccccccccccc$
- Charitable Institutions— Mental Hospitals—New Buildings Mental Hospitals—New Buildings—Special Expendi- ture State Hospitals and Homes Child Welfare Department Subsidised Hospitals	$\begin{array}{c}\\ 7,086 \ 10 \ 8 \\ 6,024 \ 17 \ 10 \end{array}$	0 0 9 14 3 6 0 1 10	$\begin{array}{rrrrrrrrrrrrrrrrrrrrrrrrrrrrrrrrrrrr$
Carried forward $\dots $ $\begin{cases} Gross \dots \pounds \\ Credits \dots \pounds \end{cases}$	$\begin{array}{rrrrrrrrrrrrrrrrrrrrrrrrrrrrrrrrrrrr$	}1,217,080 8 5	2,501,232 7 4

NOTE.-Lô,486 transferred from Metropolitan Omnibuses to Newcastle and District Omnibus Services. * Excludes £4,500 transferred to Public Schools and £5,150 transferred to Child Welfare Department. † Repayment credited to amount transferred from Murrumbidgee Irrigation Area.

APPENDIX 4-continued.

Work or Service	Loan Expend on Works a Services, 194	and	Repayments of Account of Previ Years' Expendito	ous				
	£	s. d.	£ s.	d.	£	s.	d.	
Brought formand (Gross £	3,740,312	15 9			0.507.00			
Brought forward $\qquad \begin{cases} Gross \\ Credits \\ \\ \\ \end{bmatrix}$	22,000		}1,217,030 8	5	2,501,23	2 7	4	
Public Buildings and Sites, etc.—continued. Recreation—								
Public Baths	6,439	4 9	515 17	1	5,92	3 7	8	
Public Reserves, Parks, etc.	12,560		6,229 17	7	6,33			
Administrative Establishments-			prostant and a				6	
Colonial Secretary's and Public Works Offices Treasury Buildings	2,119				2,11		11000	
Board of Health Offices	1	14 11				1 14		
Registrar-General's Offices	129				12		11	
Lands Department—Head Office Public Instruction Department	66				6			
Department of Agriculture—New Offices	28 164				1 1 1 1 1 1 1 1 1 1 1 1 1 1 1 1 1 1 1	$\begin{array}{ccc} 8 & 18 \\ 4 & 0 \end{array}$		
Government Stores	108				10		100	
Resumed Properties Department	80				8			
Sundry Works and Services— National Fitness Camp	0 200	= 0			0.00		0	
Parliament House	30				8,29	5 5 0 0		
"Hill View," Governor's Country Residence	923					3 10		
Fisheries	9	19 3				9 19		
Government Printing Office—Building and Machinery Furniture Workshops, Drummoyne—Buildings, etc						5 0		
Electric Transmission to Hawkesbury Agricultural	0,104	14 1			3,15	± 14	1	
College			94 12	1	(Cr.) 9	4 12	1	
Establishment of Aboriginal Stations	1,726	9 10			1,72	6 9	10	
Harbours and Rivers Navigation— Improvements to Harbours and Rivers	33,114	7 2	13,527 3	8	10 59	7 9	e	
Improvements to Harbours and Rivers-Special Expendi-	55,114	1 2	13,527 3	0	19,58	7 3	6	
ture			180 7	6	(Cr.) 18) 7	6	
Wharves, Docks and Appliances, etc Newcastle Floating Dock	41,536		334 2	9	41,20	S		
Circular Quay Improvements	(Cr.) 39 2,081		450 18	6	(Cr.) 3 1,63	$\frac{9}{3}$		
Roads, Bridges and Punts—		1 0	150 10	0	1,00	, ,	0	
Roads and Bridges generally	679,701	4 10	65,681 5	0	614,01			
Roads and Bridges generally—Special Expenditure Sydney Harbour Bridge—Act No. 23, 1922				8	(Cr.) 4,84			
Miscellaneous Works to be carried out by Shires and Muni-			2,560 16	11	(Cr.) 2,56) 10	11	
cipalities	84,547	8 2	597 15	2	83,94	9 13	0	
Miscellaneous Works to be carried out by Shires and Muni-								
cipalities—Special Expenditure Public Watering Places	799	0 0	$\begin{array}{c ccccccccccccccccccccccccccccccccccc$	44	(Cr.) 1: 68:		4 8	
Advances to Shires and Municipalities under Contract for	152	0 0	40 10	*	00.	3 4	0	
Repayment and to provide for Relief of Unemployment				3	interest in the			
generally	((1) 0.010		A CONTRACTOR OF A CONTRACTOR O	7	(Cr.)148,22			
National Emergency Services Charcoal for Producer Gas Units	(Cr.) 8,649 (Cr.) 22,480				(Cr.) 8,649 (Cr.) 22,480			
Government Printer Working Account	(Cr.) 50,000				(Cr.) 22,480 (Cr.) 50,000			
Total $\begin{cases} Gross \ \pounds \\ Credits \ \pounds \end{cases}$	4,618,419		}1,460,388 5	7	3,054,865	2 6	3	
(Creaus ±	103,168	19 2		1				
Net£	4,515,250	11 10	CARLES TRACK					
and the second				1	111			

Reconciliation of figures shown in above Appendix with figures shown in the Treasurer's Public Accounts-

Loan Expenditure on Works and Services as per Statement above....... £ s. d. Add— Expenditure charged to Loans Expenditure Suspense Account, 1940-41, and transferred in 1941-42 to—

Total (Public Accounts, page 129)			-	£4.822.583	12	11
 (a) General Loan Account	204,164	1			1	1

APPENDIX 5.

Reconciliation of Net Expenditure from General Loan Account on Works and Services with the Loan Liability to the Commonwealth (vide page 29 of this Report) :---

STATEMENT A.

Loan Liability to the Commonwealth. Public Accounts folio. s. d. £ £ s. d. 175. Total amount of loan issues to 30th June, 1942 1,113,171,690 3 6 749,493,638 12 6 Total loans paid off to 30th June, 1942 - 363,678,051 11 0 175. Advances from Commonwealth, in terms of the Grafton-Kyogle to South Brisbane Railway Agreement Ratification Act, 1924 1,416,762 0 0 £365,094,813 11 0 175. Loan Liability to the Commonwealth at 30th June, 1942 Location of Loans at 30th June, 1942-197,506,999 6 6 189. Australia 155,517,948 16 4 188. London 12,069,865 8 2 188. New York £365,094,813 11 0

STATEMENT B.

Reconciliation of Loan Liability with Loan and other Expenditures at 30th June, 1942.

Expenditure	on	Works	and	Services—
-------------	----	-------	-----	-----------

		£	8.	d.	£	s.	d.
148.	From General Loan Account	336,877,333	10	-5			
175.	Construction of Grafton-Kyogle to South Brisbane Railway	1,416,762	0	0			
170-3.	Closer Settlement, in addition to expenditure from General Loan Account						
	(after deducting discount, £300 under the National Debt Conversion, 1931)	907,650		0			
170.	Advances to Settlers (Rural Bank Investment)	120,050	0	0			
	같은 것은 가슴 같은 것은 것을 많은 것을 가지 않는 것을 수가 있다. 것을 것을 수가 있는 것을 가지 않는 것을 수가 있는 것을 가지 않는 것을 수가 있다. 것을 가지 않는 것을 가지 않는 것을 수가 있는 것을 수가 있는 것을 것을 수가 있다. 것을 것을 것을 수가 있는 것을 것을 것을 수가 있다. 것을 것을 것을 것을 것을 수가 있는 것을 것을 것을 수가 있다. 것을	339,321,795	10	5			
177.	Less-Value of properties transferred to the Commonwealth	4,788,004					
111.	Less—value of properties transferred to the commonwearth	1,100,001	1.		334,533,790	18	4
*							
T	Annun and Cash Deficiencies Drouided from Loons						
r	Revenue and Cash Deficiencies, Provided from Loans-						
	Consolidated Revenue Deficiency, Funded to 30th June, 1928 (inclusive of						
1.5-	£41,909 5s. 5d. premium under the National Debt Conversion, 1931)	4,965,634	5	5			
166-7.	Provision for funding revenue deficits—	1 462 344	4	16.8.			
	1935–36	1,273,963		11			
	1938–39	1,653,826					
	1939–40	*2,149,601					
154 5		* 856,980					
174-5.	Commonwealth Treasury Bills, to meet general cash deficiency	31,930,000	0	0	42,830,006	18	10
					,000,000	10	10
T	Notation and Noratistian Evnances (15 014 140	10	
	Flotation and Negotiation Expenses. (See note A.)				17,814,140	19	3
					395,177,938	16	5
	Denti for Children Denti Comme						
1	Loans Repaid from Sinking Fund Sources. (See note B.)				30,336,521	3	6
					364,841,417	12	11
	Unexpended Balances of Loan Funds-				,,		-
133.	Credit Balance—General Loan Account	208,034	1 10	1			
100.	Balance of Expenses November, 1941—Conversion Loan not brought to	200,034	: 10	1			
	Account at 30th June, 1942	45,361	0		Y		
		10,001			- 253,395	18	1
175.	Lean Lightlity of 20th June 1049				10005 004 040		
170.	Loan Liability at 30th June, 1942				£365,094,813	11	0

* Finally allocated in 1941-42.

NOTE AEXPLANATION OF ITEM £17,814,140 19s. 3d.	£	8.	d.	£	H.	d.
Total amount of Debentures, Stock and Treasury Bills sold (page 174)	••••••		1	1,113,171,690	3	6
Less—Loans included in this figure, the proceeds of which were not credited to General Loan Account		•	+	161,434,065	3	6
Proceeds of Loans raised (page 174)	,095,266,114 45,361		9 0*	951,737,625	0	0
Less-Corresponding reduction of proceeds of loans not credited to General Loan Account (page 159)	,095,311,475 161,387,991	3 3	0	933,923,484	0	9
Expenses of Loan Flotations		•••••	. +	£17,814,140 1	9	3

NOTE BEXPLANATION OF ITEM £30,336,521 3s. 6d.			
Redemptions-	e		
Consolidated Parameter and the state	£	8.	d.
Consolidated Revenue (page 177, Note 48)	6,000,987	4	2
State Debt Commissioners (page 177, Note 48)	4,681,585	1	4

Less-Redemption of Loans, which										10,682,572	2 5	5 6
do not appear in the Recon- ciliation Statement—	Consolida Revenu			State D Commissio			Total.					
Immigration Debentures 1842-55 (part of £705,200)	£ 329,700	s. 0	. d. 0	£		. d.	£ 329,700	9, O	d.			
Act 53 Vie. No. 9, Deficiency of 1886 and previous years	2,250,000	0	0	252,884		0	2,502,884					
Act 59 Vic. No. 22, Deficiency to 30th June, 1895				1,019,562			1,174,700					
Acts Nos. 68, 1900 and 8, 1902, Deficiency to 30th June, 1900				455,179			755,179					
Act No. 30, 1905, Deficiency to 30th June, 1905				336,890			336,890					
	3,034,837	4	2	2,064,516	0	6				5,099,353	4	8
National Dalt Generation				Restarts.		_			8	5,583,219	0	10
National Debt Commissioners (page 17	7, Note 48))	••••	••••••••••••••	••••		••••••••••••••••••			24,429,421	15	1
Water and Drainage Loan Redemption	n Fund (pag	ge 1	77,	Note 48) .						148,041	14	6
Contribution from Consolidated Reven	nue Accoun	t A	ot :	36 Vic. No	. 17	(pag	e 159)		•••	175,838		
l Loans Repaid from Sinking Fund Sou	reies		•••••							£80,886,521	8	6

Page references in notes A and B are to the Treasurer's Public Accounts. * Made up of expenses to be brought to account 1942-48.

N.

Total

APPENDIX 6.

GUARANTEES given by the Government under the Government Guarantees Act, 1934-41 to Co-operative Building Societies registered under the Co-operation Act, 1923-41.

(Vide page 36 of this Rep	Vide	page	30	01	this	Re	port.)	
---------------------------	------	------	----	----	------	----	--------	--

Name of Society.	Lending Institution. Amou Guara	
	£	£
tior to 30th June, 1941 (See 1940–41 Report, Appendix 7) Various Societies		,849,82
uring 1941-42-		
Illawarra Co-operative Building Society Ltd. Kogarah and District Co-operative Building Society Ltd.	Commonwealth Bank of Australia 50,000	
(No 3)	22 23 32	
Nowcastle Co-operative Building Society Ltd. (No. 3)	······································	
Orange District Co-operative Building Society Ltd.	50,000	
(No. 2) Parkes Co-operative Building Society Ltd. (No. 2)		
Parkes Co-operative Building Society Ltd. (No. 5) Parramatta Co-operative Building Society Ltd. (No. 5)	······································	
War Workers (Metropolitan) Co-operative Building		
Society Itd (No. 1)	11 12 12 12 10 000	
Wellington Co-operative Building Society Ltd	2.2 3.2 3.2	
Western Suburbs Homes Co-operative Building Society	50.000	
Ltd. (No. 2) Puilding Society Ltd		
Zinc Corporation Co-operative Building Society Ltd.		
(No. 2) Culwulla Co-operative Building Society Ltd. (No. 2)	Australian Mutual Provident Society	
Gladesville Co-operative Building Society Ltd. (No. 2)	······································	
Bankstown Co-operative Building Society Ltd. (No. 5)	The Colonial Mutual Assurance Society Ltd 50,000	
Eastern Suburbs Co-operative Building Society Ltd	50.000	
(No. 7)	. ,, ,, ,, ,, ,, ,, ,, ,, ,, ,, ,, ,, ,,	
Home Building Co-operative Building Society Ltd		
(No. 6) Lidcombe Co-operative Building Society Ltd. (No. 5)	,, ,, ,, ,, 50,000	
Newtown-Marrickville and General Co-operative	8	
Building Society Ltd. (No. 5)	. 33 33 37	
Greater Newcastle Co-operative Building Society Ltd	The South British Insurance Company Ltd 100,000	
(No. 6)		
Northern Rivers Co-operative Building Society Ltd (No. 4)	50,000	
(No. 4) Tamworth and District Co-operative Building Society	V -	
Broken Hill Co-operative Building Society Ltd	. The Queensiand Insurance company Ltd	
Broken Hill Country Advancements Co-operative	e 25.000	
Society Ltd. Greater Newcastle Co-operative Building Society Ltd	. 57 77 27	
(No. 5)	The Dalik Of Allandiasia	1 0 1 - 0
(10. 3)		1,045,0
		4 904 9
Total to 30th June, 1942	£ 1	4,894,8

APPENDIX 7.

Statutes, the Provisions of which were Suspended or Varied during 1941-42.

(Vide page 39 of this Report.)

Details of variations and suspensions of Statutes to 30th June, 1941, have been given in previous reports. Additional matters were reported in 1941-42 as shown below :----

Audit Act, 1902, by

- (1) dispensing with acquittances for refunds of Unemployment Relief and Social Services taxes;
- (2) omitting from financial statements and Public Accounts for 1941-42 an account of moneys received and paid in London during April, 1942;
- (3) Accounting Officers ceasing to furnish attested accounts to the Auditor-General as provided in Sections 27 and 28 of the Act.

Crown Lands (Amendment) Act, 1932.

By accepting the reduced instalment on Conditional Purchases payable during 1941 as the instalment payable for the further period for which the statutory reduction of 22¹/₂ per cent. in interest rates is to operate.

Dog and Goat Act, 1898.

By waiving dog registration fees in certain cases where owners are unable to make payment.

Government Savings Bank Act, 1906 (as amended) by

- (1) granting advances from the Rural Industries Agency of the Rural Bank for the installation of producer gas units on trucks used for the collection and delivery of cream to butter factories;
- (2) granting an advance from the Irrigation Agency of the Rural Bank to assist a settler within the Berriquin Domestic and Stock Water Supply and Irrigation District to purchase pumping plant to develop his holding under irrigation and grow vegetables.

*Harbour and Tonnage Rates Act, 1920-1935.

By waiving charges in respect of the storage of sleepers for subsequent shipment to India.

Horse Breeding Act, 1940.

By suspending the provisions of the Act for one year as from 1st February, 1942.

†Motor Traffic Acts and Regulations, by

- (1) exempting from payment of registration fees and tax in respect of motor vehicles used by the Red Cross Society, the W.A.N.S., and kindred organisations where such vehicles are used solely for certain prescribed purposes;
- (2) reducing the fees charged in respect of motor traders' plates consequent upon the reduction in the tax on motor vehicles under the Motor Vehicles (Taxation) Act, 1942;
- (3) exempting from taxation, the weight of any equipment used to enable motor vehicles to be propelled by town gas, methane gas, or other substitute fuels.

Stamp Duties Act, 1920–1939.

By exempting from Stamp Duty cheques and drafts drawn on the United States Government in respect of official services both for the American Fighting Forces and Consular representatives.

Totalizator Act, 1916–1937.

By the payment of Totalizator Dividends in several instances without presentation of Totalizator tickets.

Water Act, 1912-1936, by

- (1) terminating the charge for water after 7th May, 1942-Three B. Bore Water Trust;
- (2) terminating the charge for water after 30th September, 1941—Munna Munna Bore Water Trust.

Weights and Measures (Amendment) Act, 1916.

By granting permission for the sale by retail in certain specific instances of mustard, tea, coffee, and tobacco in packages not containing standard quantities.

† Embraces Motor Vehicles (Taxation) Act, Motor Traffic Act, and Motor Tax Management Act.

^{*} Reported to Parliament, 25th February, 1942.

Statement showing Surcharges raised under Section 47 of the Audit Act, 1902, and remaining unsatisfied as at 30th June, 1942.

Department.	Amount	•	
National Emergency Services— Storeman	£ s 9 12	.2	d. 0
Public Instruction— Acting Deputy Principal, Newcastle Technical College	14	ł	6
Total£	10 6	3	6

Statement showing particulars of Authorities granted by the Governor-in-Council for the relief of Officers from Surcharges in terms of Section 49 of the Audit Act, 1902.

Department.	Particulars.	Amount.
Forestry— Clerk, Head Office	Refund of part Guarantee Deposit without authority	£ s. d. 3 8 0

APPENDIX 9.

Authorities granted by the Governor-in-Council during 1941-42 for the writing off of debts due to the Crown.

(Vide page 39 of this Report.)

Department.	Particulars.	Amount.	Total.
Agriculture— Head Office	Rental of Public Watering Places Herd Recording Fees and Legal Costs	£ s. d. 4 6 7 2 16 4	£ s. d. 7 2 11
Attorney-General and Justice— Court Reporter Prisons Divorce Court Registrar-General Sheriff	Payment for Transcript of Evidence Cost of Rail Tickets Fees Fines and Fees Forfeited Bond and Fees	$ \begin{array}{rrrrrrrrrrrrrrrrrrrrrrrrrrrrrrrrrrrr$	208 1 7
Colonial Secretary— Aborigines Welfare Board Fisheries	Rail Passes Issued and Goods Supplied Wages Due on account of Aborigine Wards Rental of Oyster Leases		64 15 2
Forestry Commission— Head Office	Royalties Rental of Occupational Permits	$\begin{array}{rrrrrrrrrrrrrrrrrrrrrrrrrrrrrrrrrrrr$	313 4 6
Labour and Industry and Social Services Head Office Social Services Homes for Unemployed Trust	Advances for Rail Fares Food Relief Assistance to Families Rent	$\begin{array}{rrrrrrrrrrrrrrrrrrrrrrrrrrrrrrrrrrrr$	6,912 6 6
Lands— Head Office	Permissive Occupancy Rentals Lease Rentals Road Permit Rentals Advances for Wire Netting Prickly Pear Destruction	$\begin{array}{c ccccccccccccccccccccccccccccccccccc$	- 1,173 13 11
Mines— Head Office	Advance for Treatment Plant Advance for Cutting Water Race Forged Endorsements on Miners' Accident Relief Cheques	1 16 8	- 1,904 1 8
Public Instruction— Head Office Child Welfare Macarthur Memorial Agricultural	Wages Overpaid Training Costs Forfeited Damage to Schools Maintenance	$\begin{array}{c ccccccccccccccccccccccccccccccccccc$	
Macarthur Memorial Agricultural High School Goulburn High School Hostel East Maitland High School Hostel	Fees Fees Fees	$\begin{array}{c ccccccccccccccccccccccccccccccccccc$	- 7,184 7 9
Public Works— Head Office	Sundry Services	. 249 11 6	
Transport— Main Roads Railways Railway Refreshment Rooms Government Tourist Bureau	Accommodation	$\begin{array}{c} 97 \ 13 \ 10 \\ 8 \ 19 \ 9 \\ 113 \ 11 \ 0 \\ 88 \ 3 \ 10 \\ 2,512 \ 17 \ 4 \\ 10,183 \ 8 \ 5 \\ 73 \ 14 \ 10 \\ 1 \ 8 \ 6 \end{array}$	
Road Transport and Tramways	Cash Lost Co-ordination Act Charges Motor Traffic Act Fines Carried forward	. 536 17 6 . 4 8 0	

APPENDIX 9-continued.

Department.	Particulars.	Amount.	Total.
Treasury— Government Insurance Office Maritime Services Board Resumed Properties Department Taxation	Rents, etc Rents and Costs	1,127 17 0	£ s. d. 31,690 18 9 1,907 5 9
	Lease Rental Electricity Charges£	$\begin{array}{rrrr} 2 \ 15 & 0 \\ 34 & 18 & 8 \end{array}$	37 13 8 38,635 18 2

Amounts written off during 1941-42 by the Commissioners of the Rural Bank of New South Wales under the provisions of the Government Savings Bank Act, No. 48 of 1906 (as amended), and the Rural Reconstruction Board under the Farmers' Relief Act, 1932-1941.

Agency.	Amou	nt.	
Building Relief	£ 222		
Advances to Settlers	6,087	7	0
Rural Reconstruction	34,147	4	9
Government Guarantee	1,040	0	9
Government Housing	3,099	10	5
Irrigation	307	5	1
Rural Industries	34,726	7	7
Total£	79,629	16	10

55

TE

di. .

5-2

1) , a 12

APPENDIX 10.

Defalcations, 1941-42.

					D	eficie	ency.	
Department.	Position.	Amou	mt]		.]	Recovered.	Remarks, Punishment, or Result.
			Amount.		nt.	Source.		
Attorney-General and Justice.	Sessions.		3		••••			Dismissed. In course of recovery from Treasury Guarantee Fund
Forestry Lands	Crown Lands Agent.	$53 17 \\ 6 12$	3 11	53 6	17 12	$\frac{3}{11}$	Restitution Restitution	Dismissed.
Main Roads Railways	Clerical Officer	$\begin{array}{ccc} 42 & 10 \\ 9 & 0 \end{array}$	0 0		0		Restitution	Awaiting trial. Sentenced to 3 months' hard labour. Released on surety Ordered to pay compensation Fined £7 on other charges.
	Relief Clerk	56	0	5	6	0	Restitution	Resigned. Convicted and ordered to pay
	Junior Porter			11	6	10	Restitution	compensation. Dismissed. Released on probation for 12 months.
ANT ALLAND	Parcels Clerk			412	0	3	Treasury Guarantee Fund.	Sentenced to 9 months' hard labour. Dismissed.
	Night Officer	4 13	4	4	13	4	Restitution	Discharged under surety to appear for conviction and sentence within 12 months.
	Junior Porter	0 7	2	0	7	2	Restitution	Bound over for 12 months. Resigned.
	Assistant Buffet Car Attendant.	12 0	0					Bound over for 2 years and make restitution at rate of £1 per
	Porter	23 9	4	23	9	4	Restitution	month from 3rd January, 1942. Discharged at Quarter Sessions. Deficiency made good. Dis- missed.
	Junior Porter	4 19	10	1	10	0	Restitution	Fined £5 and ordered to make compensation. Allowed 1 month to pay. Subsequently imprisoned on another charge.
	Kiosk Attendant	24 3	3	$3 \\ 21$			Restitution Treasury Guarantee Fund.	£3 98. 10d. written off. Admitted taking cash from sales. Not sufficient evidence to war- rant charge being made. Dis-
	Junior Porter	1 9	6	1	9	6	Restitution	missed. Fined £5 and ordered to make
	Junior Porter	1 5	6	1	5	6	Restitution	compensation. Resigned. Fined £5 and ordered to make
	Porter 1			131	0	0	Restitution	compensation. Dismissed. Sentence deferred for 2 years on sureties. Dismissed.
	Junior Porter	0 10	1	0	10	1	Restitution	Released to custody of his father till 18 years of age. Ordered to make compensation. Dis-
	Relief Clerk,	32 5	1	32	5	1	Restitution	missed. Sentence deferred for 2 years on surety. Restitution to be made. Dismissed.


Thefts, 1941-42.

Department.	Amount.	Amount Recovered.	Department.	Am	ount.	Amount Recovered.
Colonial Secretary— Aboriginal Station, Bellbrook Forestry Commission— Wagga Wagga Wallaroo National Forest Labour and Industry— Cessnock Labour Exchange Public Health— Mental Hospital, Callan Park Mental Hospital, Gladesville Mental Hospital, Morisset State Hospital and Home, Lidcombe State Hospital and Home, Liverpool	$\begin{array}{cccccccccccccccccccccccccccccccccccc$	 1 8 6 	Public Instruction— Child Welfare Public Schools, Various Technical Colleges, Various Public Works Department— Metropolitan Newcastle Country Districts Transport— Railways Railway Refreshment Rooms Government Tourist Bureau Main Roads Department Water Conservation and Irrigation Commission	$ \begin{array}{c} 12\\99\\18\\578\\54\\100\\63\\1\\0\\1\\141\\1\end{array} $	$ \begin{array}{c} 13 & 11*\\ 9 & 11*\\ 15 & 2*\\ 15 & 4\\ 4 & 11\\ 1 & 6\\ \end{array} $	

* Includes wastage.

-

1-





PUBLIC ACCOUNTS

PREPARED BY THE


TREASURER

FOR THE

FINANCIAL YEAR ENDED 30TH JUNE, 1942.

٠

*10543



PUBLIC ACCOUNTS


PREPARED BY THE

TREASURER

FOR THE

FINANCIAL YEAR ENDED 30TH JUNE, 1942.

*10543-A



PUBLIC ACCOUNTS.

1941 - 42.

PREPARED BY, THE TREASURER.

TABLE OF CONTENTS.

	PAGE.
Consolidated Revenue Fund—Account Current (No. 1)	1
Consolidated Revenue Fund—Detail Statement of Receipts, marked A	4
Consolidated Revenue Fund—Detail Statement of Payments, marked B	12
Interest Payments-Statement of Distribution over Departments	77
Exchange on Remittances—Statement of Distribution over Departments	78
Promier's Department—Expenditure on account of Advertising	79
Treasury Department—Payments on account of Departments to meet further increases in	
State and Federal Basic Wages	00
Treasury Department Statement of Payments on account of Departments to meet difference	
between Civil and Military Pay of Officers and Employces on unrestricted service with	and the second se
the Defence Forces	00
Troasury Department_Statement of Payments on account of Departments to meet difference	
between Civil and Military Pay of Officers called up for short term Military Training	01
Trogsury Department_Statement of Payments on account of Departments to meet cost	
of contributions to State Superannuation Fund in respect of Omcers caned up for short	
torm Military Training	00
Government Stores Department—Expenditure on account of Stationery, Furniture, etc., 101	
Departments generally	00
Government Stores Department — Expenditure on account of Cleaning Services for	
Dependent and a second by the second	91 92
Government Printer—Expenditure on account of Printing for Departments generally	
D	95
Maintenance etc. Electricity (fas etc. Telephone Service for Departments generally)	00
Resumed Properties Department—Expenditure on account of Sewerage, water Rates, etc.	0.0
on Covernment Properties	00
Statement of Unpaid Accounts, Consolidated Revenue Fund, at close of year, marked C	
Statement of Revenue, etc., Consolidated Revenue Fund, which had not reached Treasury	97
at close of year, marked D	90
Special Deposits Account (No. 2)	109
Trust Moneys (Insolvent Estates) Deposit Account, marked E	104
STECHEN ACCOUNTS UND OF THE STECHEN ST	105
Closer Settlement Account—Account Current (No. 4) Closer Settlement—Particulars of Ministerial Certificates and Closer Settlement Debenture	
Closer Settlement—Particulars of Ministerial Certificates and Closer Settlement (Amendment) Acts	109
The Concred Loop Account Account Current (No. 5)	111
The General Loan Account—Account Current (No. 5)	The second second
provided for by Loans	
provided for by Loans	149
Loans Expenditure Suspense Account (No. 6)	149
Government Railways Fund (No. 7)	150
Government Railways Fund (No. 7)	150
Metropolitan Transport Trust General Fund (No. 7)	150
Road Transport and Traffic Fund (No. 7)	. 150
Newcastle and District Transport Trust General Fund (No. 7)	. 150
Sydney Harbour Trust Fund (No. 7)	150
Advances for Departmental Working Accounts and other Purposes and Advances to b	and the second se
Recovered (No. 8)	
	. 151
	. 151
Grain Elevators—Freight Suspense Account (No. 8)	151
Metropolitan Water, Sewerage, and Drainage Board—Advance Account (Act No. 50, 1924	
	151
	And the second se

TABLE OF CONTENTS-continued.

Minore' Assident Delief (Descel) A de NI de 1010 110 1000 (NI 0)
Miners' Accident Relief (Repeal) Acts, Nos. 46, 1916, and 13, 1928 (No. 8) 151
Revenue Deficit Loans (Funding) Account (No. 8) 151
Statement of Payments, etc., Advances for Departmental Working Accounts, etc., marked F 152
Old Loans and General Loan Account-General Account of Receipts and Payments to 30th
June, 1942, marked G
Appendix to the Loan Liability Statement, marked H 160
Loan Liability of the State on 30th June, 1942—Statement of the particulars of the 161
Loan Liability Statement. Notes 176
Statement showing the classification of the Loan Liability on the 30th June, 1942 under
various forms of Securities, and amount maturing in London, New York and Australia
in each financial year
Due dates in chronological order of Loans maturing in London, New York and Australia
as at 30th June, 1942 191
Advances from Commonwealth Government under the Migration Agreement 196
Average Rate of Interest on Loan Moneys 197
Distribution and dates of Payment of Interest, Loan Liability, 30th June, 1942 199
Sinking Fund-National Debt Commission (Commonwealth) in Account with State of New
South Wales
Sinking Fund—Details of Contributions and Repurchases to 30th June, 1942 207
Balance Statement, showing the Ledger Balances on the Public Accounts of New South
Wales and the distribution of the same on 30th June, 1942 215
Memorandum of Payments made to 30th June, 1942, by the Bank of New South Wales and
Commercial Banking Company of Sydney Ltd., not yet transferred to the Treasurer's
Public Accounts
Statement of Loans raised by Institutions and Guaranteed by Government of New South
Wales
Consolidated Revenue Fund-Functional Classification 233

No. 1.

CASH ACCOUNT.

CONSOLIDATED REVENUE FUND.

ACCOUNT CURRENT

OF

RECEIPTS AND PAYMENTS

FOR THE

YEAR ENDED 30TH JUNE, 1942.

No. CASH THE TREASURER IN ACCOUNT WITH Account Current of Receipts and Account Current of Receipts and No. CASH ACCOUNT. THE CONSOLIDATED REVENUE FUND. Payments in the year ended 30th June, 1942.

		ount ourrent of	r receipts and	Payme	ents in the year ended sour	n June, 1942.				Cr.
Refer- ence Page.	Particulars.	AMOUNT.	Total.	Reference PAGE.	Particulars	5.	Payments under Parliamentary Authority.	Payments, Treasurer's Advance Vote, to be Appropriated.	Payments Unauthorised in Suspense.	Total.
	GOVERNMENTAL.	£ s. d.	£ s. d.		GOVERNMENTAL		£ s. d.		£ s. d	£ s. d.
4	To RECEIPTS (1st July, 1941, to 30th June, 1942) — Contribution to the State by the Commonwealth Government towards payment of Interest on the Public Debt under the Financial Agreement Ratification Act No. 14, 1928			76 12 13 17 18 19	By PAYMENTS on account of De Special Appropriations Schedules to the Constitution The Legislature Premier Minister of Transport Minister for National Emerg	Act gency Services	$\begin{array}{cccccccc} 1,264,000 & 17 & 7 \\ 39,090 & 14 & 11 \\ 44,588 & 3 & 11 \\ 106,432 & 12 & 10 \\ 76,728 & 19 & 10 \\ 78,901 & 5 & 7 \end{array}$		 	$\begin{array}{cccccccccccccccccccccccccccccccccccc$
4	Taxation	22,270,551 10 1		$ \begin{array}{c} 23\\ 28\\ 38\\ 45\\ 48\\ 49\\ 51\\ 59\\ 61\\ 62\\ 66\\ \end{array} $	Attorney-General and Minister Secretary for Lands Minister for Public Works Minister for Local Governmer Public Instruction Secretary for Mines	er of Justice nt and Housing	$\begin{array}{cccccccccccccccccccccccccccccccccccc$		$\begin{array}{cccccccccccccccccccccccccccccccccccc$	$\begin{array}{cccccccccccccccccccccccccccccccccccc$
	Land Revenue— £ s. d.			50 73 75	Services Department of Agriculture Water Conservation and Irriga		$\begin{array}{cccccccc} 1,717,696 & 0 & 0 \\ 683,706 & 14 & 0 \\ 93,290 & 9 & 0 \end{array}$	$\begin{array}{cccccccccccccccccccccccccccccccccccc$		$\begin{array}{rrrrrrrrrrrrrrrrrrrrrrrrrrrrrrrrrrrr$
5	Alienations 614,031 8 5	CORE LE X S		10	0		2,405,990 17 11		1,320,167 9 10	
6	Annual Land Revenue 861,639 11 6	1,475,670 19 11		205 29	Contributions to National Deb Under Financial Agreement Under Special arrangements	t Sinking Fund— £ s. d. 2,262,342 14 7	1			
9	Receipts for Services Rendered	1,564,526 17 0			Less Proportion borne by Statutory Bodies and Re- coupments from Other Sources (see page 205). By INTEREST ON-	1,274,123 7 1	1,030,144 4 7			1,030,144 4 7
		RICOLS		76	Debentures and Funded Stock Less Proportion borne by Statutory Bodies and Re- coupments from Other Sources (see page 77)	7,645,795 0 1				
11	General Miscellaneous Receipts	2,809,702 11 8		76 29	Treasury Bills Moneys in temporary poss Government	session of the	$\begin{array}{cccccccccccccccccccccccccccccccccccc$			$\begin{array}{ccccccccc} 4,673,386 & 2 & 11 \\ 708,955 & 8 & 5 \\ 299,139 & 13 & 5 \end{array}$
	Total	£	31,037,862 18 8				5,681,481 4 9			5,681,481 4 9
	OTHER RECEIPTS— Credit balance in the Unemployment Relief Fund as at 30th June, 1941, transferred to Consolidated Revenue Fund in terms of the Income Tax Management Act, 1941		481,991 2 ¹¹		Total OTHER PAYMENTS— Debit Balance in the Social as at 30th June, 1941, tran solidated Revenue Fund i Income Tax Management	l Services Fund asferred to Con- in terms of the	9,117,616 7 3 1	97,181 14 7 1	1,320,167 9 10	
218	,, Balance on 30th June, 1942, carried forward Grand Total		37,051,716 11 10 68,571,570 13 5		", Balance on 30th June, 1941, 1			··· ·· ·· ··· ··· ·· ·· ··· 1 ··· ···	£	61,028 17 7 37,875,576 4 2 68,571,570 13 5
				INTEREST	PAYMENTS, 1941-42-	PAID IN AUSTRALIA.	PAID IN LOND		D IN YORK	TOTAL.
				Interest on		£ s. d.	£ g.		s. d.	
				Moneys i ment	es and Funded Stock Bills n the temporary possession of the Govern-	6,073,539 6 11 521,123 13 1 299,139 13 5	5,653,019 16 187,831 15	0 592,0 4	322 0 1	£ s. d. 12,319,181 3 0 708,955 8 5 299,139 13 5
					B Interest charged in Year 1941-42£		5,840,851 11	4 592,6	322 0 1	13,327,276 4 10
	M. K. WEIR, Under Secretary and Comptroller of Accounts,	Н. Т. Т.	HOMPSON, Accountant.		Proportion borne by Statutory Bodies and Re Net Interest charge	ecoupments from Other So ed in Year 1941-42	ources (see page 77)	·····	£	7,645,795 0 1 5,681,481 4 9

	REFER- ENCE PAGE.	Particulars	•	Payment Parliand Autho	entary	Payme Treasur Advance V be Approp	er's 'ote, to		sed	Тот	L.	
		GOVERNMENTA		£	s. d.	£ 1	s. d.	£ s.	d.	£	s.	d.
	$\frac{76}{12}$	BY PAYMENTS on account of De Special Appropriations Schedules to the Constitution		1,264,000 39,090		79 1				1,264,000 39,170	17	7
	$\frac{13}{17}$	The Legislature Premier	··· ·· ···	44,588 106,432	$12 \ 10$	and the second se	$\begin{array}{ccc}1 & 4\\6 & 11\end{array}$	•••••••		45,037 119,768	$\frac{5}{19}$.3 9
	18 19 23	Minister of Transport Minister for National Emerg Colonial Secretary	gency Services	$76,728 \\78,901 \\1,729,447$			$ \begin{array}{ccc} 0 & 2 \\ 6 & 9 \\ 3 & 11 \end{array} $	482,078 10	7	90,495 582,109 1,737,141	$\frac{10}{2}$ 7	$\begin{array}{c} 0\\ 11\\ 2\end{array}$
	28 38	Minister for Public Health Treasurer	··· ··· ···	2,486,464 6,257,506		$ \begin{array}{c c} 5,536 \\ 63,528 \\ 1 \end{array} $	1 4	425,707 18 378,358 18		2,917,709 6,699,394	13	$\begin{bmatrix} 2\\6\\10 \end{bmatrix}$
	45 48 49	Attorney-General and Ministe Secretary for Lands Minister for Public Works		793,137280,040 $620,242$	5 11	$\begin{array}{c ccccccccccccccccccccccccccccccccccc$	5 7		4	802,267 284,614	8	4 6 5
	49 51 59	Minister for Local Governmen Public Instruction	nt and Housing	290,242 290,439 5,634,481		8,699	$ \begin{array}{cccc} 3 & 9 \\ 3 & 9 \\ 3 & 10 \end{array} $	34,022 2	4	661,827 299,138 5,640,096	8 14 4	5 7 2
	$\begin{array}{c} 61 \\ 62 \\ 66 \end{array}$	Secretary for Mines Minister for Forests Minister for Labour and Ind		$130,856 \\ 78,939$	$\begin{array}{ccc}1&2\\13&6\end{array}$	17,342 1 2,920	$ \begin{array}{ccc} 9 & 8 \\ 2 & 0 \end{array} $	••••••		$148,199 \\ 81,859$	$\begin{array}{c} 0\\ 15\end{array}$	10 6
	73	Department of Agriculture	••• ••• •••	1,717,696 683,706	14 0	8,125 1 5,656 1	1 6			$1,725,821 \\ 689,363$	8	$\frac{3}{6}$
	75	Water Conservation and Irrig	£	93,290 22,405,990	9 0 17 11	$\begin{array}{c} 2,035 & 3\\ \hline 197,181 & 14 \end{array}$		$\frac{\dots}{1,320,167}$ 9	10 2	95,325 23,923,340	$\frac{12}{2}$	1 4
		Contributions to National Deb	£ s. d.	1			Less.					
	205 29	Under Financial Agreement Under Special arrangements	$\begin{array}{rrrrrrrrrrrrrrrrrrrrrrrrrrrrrrrrrrrr$									
		Less Proportion borne by Statutory Bodies and Re- coupments from Other										
	1	Sources (see page 205).		1,030,144	4 7					1,030,144	4	7
	76	BY INTEREST ON— Debentures and Funded Stock Less Proportion borne by Statutory Bodies and Re- coupments from Other										
	76 29	Sources (see page 77) Treasury Bills	7,645,795 0 1	4,673,386 708,955	$\begin{array}{ccc}2&11\\8&5\end{array}$	•••••••				4,673,386 708,955	2	11 5
	29	Moneys in temporary poss Government	••• ••• •••	299,139						299,139	13	5
		Total	+	5,681,481 9,117,616	$\frac{4 \ 9}{7 \ 3}$			1 990 107 0		5,681,481	4	9
	··· C	THER PAYMENTS— Debit Balance in the Social as at 30th June, 1941, tran solidated Revenue Fund	Services Fund asferred to Con- in terms of the		1 0 1	157,101 14		1,320,167 9	105			8
		Income Tax Management				••• •••	•••		£	61,028		7
	1	" Balance on 30th June, 1941,	brought forward		 and Tot	al	•••	•••		87,875,576 88,571,570		2 5
IN	TEREST P	AYMENTS, 1941-42	PAID IN AUSTRALIA.	PAII) IN LON	DON.		ID IN YORK		TOTAL.		-
	Moneys in	s and Funded Stock Sills the temporary possession of the Govern-	$\begin{array}{ccccccccc} \pm & {\rm s.} & {\rm d.} \\ 6,073,539 & 6 & 11 \\ 521,123 & 13 & 1 \end{array}$		£ 653,019 16 187,831 15		592	£ s. d. 622 0 1			a. d. 3 0 8 5	
		Interest charged in Year 1941-42£	<u> </u>							299,139 1		
		roportion borne by Statutory Bodies and Re			840,851 1			622 0 1		13,327,276		
		Net Interest charge	d in Year 1941-42.			· · · · · · · · · · · · · · · · · · ·	•• ••••	£		7,645,795		
										5,681,481	4 9	

I HEREBY CERTIFY that the above amount represents the actual receipts and expenditure of the Treasurer on account of the Consolidated Revenue Fund during the year ended 30th June, 1942, and is in accordance with the requirements of the Audit Act, 1902, Section 58.

The Treasury, New South Wales, Sydney, 11th August, 1942.

Dr.

2

W. J. McKELL, Treasurer.

Cr.

E. H. SWIFT, Auditor-General.

STATEMENT A.

CONSOLIDATED REVENUE FUND.

Detail Statement

OF GROSS AND NET RECEIPTS IN THE YEAR ENDED 30TH JUNE, 1942, ON ACCOUNT OF THE CONSOLIDATED REVENUE FUND.

MLS I LITERAT	HEAD OF REC	CEIPT.					AMOUNT.	Total.				
	GOVERNMEN	TAL.					£ s. d.	£	8.	d.		
Contribution to the wards Payment of Agreement Ratific	INTEREST ON THE I	UBLIC	DEBT,	UNDER	FINAN		. 187 . 168 	2,917,411	0	0		
STAMP AND PROBATE I Stamp Duties	TAXATION Duties :— Less Refunds	τ. 			s. ,570 9 ,107 6							
Probate Duties	 Less Refunds	 	 		,341 10 ,589 11		1,492,463 2 10					
LAND TAX	Less Refunds				•••	•••	$\begin{array}{rrrrrrrrrrrrrrrrrrrrrrrrrrrrrrrrrrrr$	4,268,215	2	5		
Income Tax	Less Refunds			•••			$\begin{array}{rrrrrrrrrrrrrrrrrrrrrrrrrrrrrrrrrrrr$	2,136				
BETTING TAXES :	ssociations				 £ 8.	 d.	55,945 6 9	16,935,928	16	7		
Bookmakers	Less Refunds	 		31	,720 0 311 0	0	31,409 0 0					
Bookmakers (Taxat 1932	ion) Amendment A Less Refunds			82	£ s. ,374 13 6 1	6						
TOTALIZATOR TAX ACT,	1916–1937 Less Refunds	•••					$\begin{array}{rrrrrrrrrrrrrrrrrrrrrrrrrrrrrrrrrrrr$	169,722	19	3		
RACECOURSES ADMISSIO		Racing		••••		•••		112,599 10,347				
GREYHOUND RACING-	15 per cent. of Gros	s Incor	ne		••••		*********	9,833	11	9		
LICENSES :— Auctioneers, Stock a Fermented and Spiri Tobacco, Cigars, and Theatres and Public Explosives and Infla Pistols Other Licenses	tuous Liquors (inclu l Cigarettes Halls Act, No. 13,	ıding W 1908	7ine, C 	ider, ar 		r) 	$\begin{array}{rrrrrrrrrrrrrrrrrrrrrrrrrrrrrrrrrrrr$					
	Less Refunds			•••	•••		$\begin{array}{rrrrrrrrrrrrrrrrrrrrrrrrrrrrrrrrrrrr$	611,187	3	8		
ENTERTAINMENTS TAX	Less Refunds	 	···	 	•••		$\begin{array}{cccccccccccccccccccccccccccccccccccc$	150,481				
FAMILY ENDOWMENT 7	Less Refunds	···· ···	 	•••	 	•••	247 9 8 149 13 11	97	15	9		
Te	DTAL, TAXATION (SE	e page	2)			£		22,270,551	10	1		

CONSOLIDATED REVENUE FUND.

5

1	STAT	EME	NT OI	GRO	SS AI	ND N	ET RI	ECEI	PTS—continued.	
	HE	AD 01	FREC	CEIPT.					AMOUNT.	Total.
2	GOVER	NMEN	TAL—	- c ontinu	ed.				£ s. d.	£ s. d.
	LA	ND R	EVEN	UE.						
		ALIEN	ATIONS	L						
			IIIOMB	•						
AUCTIONS AND SPEC Auction Sales										
Improved Purch	ases. &c.		•••	•••	•••	•••	•••	•••	64,942 5 6	
Miscellaneous Pu	rchases					•••	•••		1,401 4 3 26,966 15 7	
Conditional Purc	hases-De	posits	and In	nproven	nents				5,939 19 8	
Do Do	Ins	stalmer	nts						492,851 0 6	
Do	Ba	lances	•••	•••			•••	•••	25,475 15 4	
	Less	Refun	ds						*617,577 0 10 3,545 12 5	
To	fal, Alien	ATION	s (see p	page 2)				£		614,031 8 5
	ANNUA	AL LAN	D RE	VENUE.						
INTEREST (only) ON	LAND CON	DITION	ALLY]	PURCHA	SED				7,638 17 5	
	Less	Refun	ds						86 3 2	Stand State State State
PASTORAL OCCUPATION	ON									7,552 14 3
Conditional Lease									199 200 10 4	
Annual Leases							•••	•••	$\begin{array}{rrrrrrrrrrrrrrrrrrrrrrrrrrrrrrrrrrrr$	
Occupation Licen	ses								4,350 16 11	
Homestead Select Homestead Farm		•••	•••		•••				21,481 8 0	
Suburban Holdin		•••	•••	•••	•••	•••			49,781 12 7	
Crown Leases	ga		•••	•••	• • •		•••	•••	5,102 18 6	
Settlement Lease	s		•••			•••	•••	•••	39,251 14 7	
Improvement Lea	ases					•••	•••	•••	25,321 2 0 319 17 8	
Snow, Inferior, an	nd Scrub I	leases							7,679 14 11	An American State
Conditional Purel	nase Lease	8	•••	•••		•••	•••	•••	2,892 5 7	
	Less	Refund	ls		•••	•••			$\begin{array}{cccccccccccccccccccccccccccccccccccc$	
	TT							-		290,785 3 11
	Wester	RN LAN	DS Dr	VISION.						
Western Leases		•••		•••					114,796 8 4	and the second second
Other Receipts-	Applicatio	n Fees,	, &c.	•••				••••	2,027 12 2	
								-	110.004	
	Less	Refund	ls	•••		•••			$\begin{array}{c ccccccccccccccccccccccccccccccccccc$	ART REPORT
								-		116,634 13 7
OTHER HOLDINGS (R	ENTS, &C.)	-								A CONTRACTOR OF A CONTRACTOR
Special Leases									62,286 12 11	the state of the s
Residential Lease							•••		675 18 4	
Church and Schoo Returned Soldiers	'Spacial I	ct, 189	7-Re	nt	•••	•••	•••		207 9 7	
Returned Soldiers Town Land, and	Week-end	Leaso	gs—Re		•••	•••	•••		880 19 11	
Road Permits			••••	•••	•••	•••	•••	•••	223 19 10	a far the state
Other Receipts			•••	•••	•••				$\begin{array}{cccccccccccccccccccccccccccccccccccc$	State State State
									1,012 10 11	B. Balland St.
	Long	Rofer	1.						97,963 2 1	And Sharphine States
	Less	Refund	18	•••	•••	•••	•••		3,866 2 1	Section States
										94,097 0 0
Ann	UAL LANI	REVE	NUE, C	arried f	orward	d		£		509.060.11 0
	ENATIONS,									509,069 11 9
ALL	SHATIONS,	carried	1 IOFWE	ard	•••	•••	•••	£		614,031 8 5
WI ON I										

STATEMENT OF GROSS AND NET RECEIPTS_continued

CONSOLIDATED REVENUE FUND.

STATEMENT OF GROSS AND NET RECEIPTS-continued TOTAL. AMOUNT. HEAD OF RECEIPT. GOVERNMENTAL-continued. s. d. £ s. d. £ LAND REVENUE-continued. 614,031 8 5 ALIENATIONS, brought forward 509,069 11 9 £ ANNUAL LAND REVENUE. brought forward MISCELLANEOUS LAND RECEIPTS :--3,814 0 6 Fees on Preparation and Enrolment of Title-deeds 14,273 12 8 • • • Survey Fees 15,333 18 10 Appraisement Fees, &c. • • • 1,556 3 7 ... Other Receipts 34,977 15 7 4,625 0 0 Less Refunds .. 30,352 15 7 MINING OCCUPATION :-16,173 10 11 Mineral Leases 549 3 1 Leases of Auriferous Lands 888 10 2 Gold and Mineral Dredging Leases 9 1,620 14 ... Miners' Rights ••• ... 128 17 6 Business Licenses 303.200 18 0 Royalty on Minerals ... ••• 1,607 5 2 Survey Fees 1,917 10 2 ... Other Receipts 326,086 9 9 7 3,869 5 Less Refunds 322,217 4 2 861,639 11 6 £ TOTAL, ANNUAL LAND REVENUE (see page 2) 1,475,670 19 11 TOTAL, LAND REVENUE (see page 2) RECEIPTS FOR SERVICES RENDERED. PILOTAGE, HARBOUR AND LIGHT RATES, HARBOUR DUES, AND FEES :-48,595 8 8 Pilotage 38,885 17 0 Harbour and Light Rates 5,907 15 0 Harbour Removal Dues ... Maritime Services Board of New South Wales-Navigation Section-799 6 6 Fees, &c. 224,023 16 10 Harbour and Tonnage Rates (Outports) •• 318,212 4 0 585 15 6 Less Refunds 317,626 8 6 1,136 9 0 Students' Fees-Hawkesbury Agricultural College and Experiment 4,228 8 0 Faims ... 5,364 17 0 312 16 5 Less Refunds 5,052 0 7 322,678 9 1 RECEIPTS FOR SERVICES RENDERED carried forward £

CONSOLIDATED REVENUE FUND.

STATEMENT OF GROSS AND NET RECEIPTS-continued.

HEAD	HEAD OF RECEIPT.									TOTAL.		
GOVERNME	NTAL	continue	ed				£	8.	d.	£	s. d.	
RECEIPTS FOR SERVI	CES RE	NDERI	ED—d	continued	•							
Brought	forward	•••	•••			£				322,678	9 1	
FEES :							- 10 100					
Registrar-General Registration of Dogs		••••	•••	•••	•••	•••	$148,409 \\ 23,535$	1	5			
Public Officers and Examinatio Department of Public Health		···· ···	•••	•••	•••	•••	6,939 2,588		$\begin{array}{c c}11\\6\end{array}$			
Inspector of Weights and Meas	ures	•••		•••	•••	•••	12,891		5			
Supreme Court— Master in Lunacy—Court	Fees, and	l Percei	ntage	Charges	to Est	tates	5,100		4			
Prothonotary Master in Equity	•••					•••	7,977 4,273					
Master in Equity Public Trustee		•••	••••	••••	••••	•••	67,644	10	8			
Registrar of Probates Registrar in Bankruptcy	· ···	•••	••••	•••	•••	•••	$23,833 \\ 203$	7	0			
Registrar in Divorce Sheriff		•••			•••	••••	$13,617 \\ 11,933$		$\begin{array}{c c} 11 \\ 3 \end{array}$			
District Courts						•••	11,631	9	4			
Courts of Petty Sessions (include Public Instruction Department	;			t Fees, d	c.)	•••	56,865		2			
Agricultural High School I Hostel and Other Fees	Fees						20,140 12,810					
Intermediate and Leaving	Certifica	te Exar	minat	ion Fees	···· ···		11,786	17	11			
Technical Education Conservatorium of Music—Stud	dents' Fe	 es	···· ···	•••	•••	•••	$65,666 \\ 1,494$					
Department of Mines Department of Labour and Ind			•••	•••	•••	•••	1,607	12	0			
Factories and Shops (Ame	ndment)						29,435					
Miscellaneous Fees Department of Local Governm	 ent and I			•••	•••	•••	1,390	16	8			
Valuation of Land Act, 19				•••	•••	•••	47,689 9,983		53			
Departm nt of Agriculture Registry of Co-operative Societ	•••	•••		··· ···		•••	3,792	3	5			
Registry of Co-operative Societ Other Miscellaneous Fees			of Fr	iendly Sc	cieties	s	$824 \\ 3,142$		$\begin{bmatrix} 2\\ 0 \end{bmatrix}$			
						-	607,211					
Less Re	funds						3,536			000 055	0 7	
MISCELLANEOUS SERVICES RENDE	CRED :					-				603,675	0 7	
Premier's Department— Hire of Film, "A Nation is 1	Built"					aux.	79	15	2			
Colonial Secretary's Departme	nt—		***									
Police—Receipts on account Recoup by Sydney Municipa						 tizens	697	0	0			
Department of Public Health-			***	***	* * *	0.9	2,263	12	0			
Head Office-Miscellaneous	Receipts		•••		··· -		4,866	0	2			
Institutions for Care of the Institutions					s in 1	ublic	11,249	14	1			
Institutions for Care of the Contribution by Common	Indigent,	Aged a	and Ir	nfirm—	lainter	nance						
of Pensioners in Insti	tutions		•••		•••		35,538	3 17	7			
Master in Lunacy's Office- Mental Hospitals							134,058	8 16	10			
Registrar General—Advertising	g Charges	3			•••			. 16				
Treasurer-												
Head Office— Charges for Searches made Receipts on account of W		plied by	···· Crov				179 2,861) 15 14				
MISCELLANEOUS SERVICE						f	192,607	7 3	4			
RECEIPTS FOR SERVICES						~	202,00		T	000.050	0	
INCOLIFIS FOR SERVICES	RENDER	ED Carl	ned f	orward	***	2	••••••			926,353	9 8	
										1×		

7

CONSOLIDATED REVENUE FUND. STATEMENT OF GROSS AND NET RECEIPTS-continued. HEAD OF RECEIPT. TOTAL. AMOUNT. £ s. d. £ s. d. GOVERNMENTAL—continued. RECEIPTS FOR SERVICES RENDERED—continued. Brought forward 926,353 9 8 £

MISCELLANEOUS SERV.	ICES RENDERE	D—contin	nued.									
	D						£	109 007	9	4		
	Brought fo	orward	•••	•••	•••	***	L	192,607	5	4		
Treasurer-continu	ed.											
Maritime Service		w South	Wales	-Nav	igatic	n Secti	ion-					
	lered to Com											
	shipping inspe											
								1,280	8	7		
Government Sto			•••				••••	1,200	0	-		
	aid by Commo		Govo	rnmon	t for	neo of	Con-					
								3,781	0	1		
	edule, &c.				•••	•••	•••	0,101	0	+		
Department of Att					Turti	Dam	:J					
	h Governmen											
	on with Comr							1 500	77	-		
30/6/1942	··· ···				····			1,500	1	1		
Department of 1	Prisons—Maint	enance of	of Pro.	hibited			s and	099	-	=	NR Same	
Others					•••	•••	•••	933		5		
Department of Lan	nds—Charges f	or Search	nes ma	ide	•••	•••	• • •	442	11	0		
Department of Pul				0.00	~							
Central Adminis							uper-	0.000	~	~	State and the	
	orks and other		neous	Servic	es			8,822	2	3		
Department of Pul	olic Instruction	1-				-	CT					
Child Welfare-	Receipts for I	Maintena	nce o	f Child	iren	under (Child			-		
								20,482	13	6		
Department of Min												
Lighterage and S		losives, d	kc.					24,305	9	3		
Department of Agr												
Charges for Dip	oing Stock, He	rd Reco	rding	and ot	her M	iscellar	neous					
Services								6,978	11	11		
Export and Imp								12,435				
Grain Elevators-								353,162	1	5		
Commission to	cover Cost	of Colle	ction	of P	remiu	ıms—G	roup					
Assurance Schen	ne, &cVariou	is Depar	tments	8				7,820	4	10		
Rents of Public W	atering Places							641	18	8		
Other Miscellaneou	is Receipts-V	arious D	epartr	nents				4,673	14	4		
	1. 1. S. 1.		- 14 mar				-					
								639,867	4	4		
	Less Refur	lds						1,693	17	0		
											638,173 7	
TOTAL RI	ECEIPTS FOR S	ERVICES	REND	ERED	(see]	($age 2$)	£				1,564,526 17	
GENER	AL MISCELL	ANEOU	S RE	CEIPT	'S.							
		ANEOU	S RE	CEIPT	'S.							
RENTS-Exclusive o	F LAND-		S RE	CEIPT	'S.							
	F LAND-		S RE(CEIPT	'S.			34,365	7	5		
RENTS-Exclusive o	F LAND-	ses	S RE(CEIPT 	'S. 			34,365 59		5 2		
RENTS—Exclusive o Government Buildi	F LAND— ngs and Premi <i>Less</i> Refun	ses	S RE(the second s			34,206 4	
RENTS—Exclusive o Government Buildi Fines and Forfeitur	F LAND— ngs and Premi <i>Less</i> Refun	ses	S RE(the second s			34,206 4	
RENTS—Exclusive o Government Buildi	F LAND— ngs and Premi <i>Less</i> Refun RES—	ses	S RE(the second s	3		34,306 4	
RENTS-Exclusive o Government Buildi Fines and Forfeitur	F LAND— ngs and Premi <i>Less</i> Refun RES— 	ses ds	S RE(••••	59	3 10	2	34,206 4	
RENTS—Exclusive o Government Buildi Fines and Forfeitur Sheriff	F LAND— ngs and Premi <i>Less</i> Refun RES— ssions	ses ds 				•••	••••	59 2,084	3 10	2	34,206 4	
RENTS—EXCLUSIVE O Government Buildi FINES AND FORFEITUU Sheriff Courts of Petty Ses Industrial Arbitrat. Transport Act	F LAND— ngs and Premi <i>Less</i> Refun RES— ssions ion Court	ses ds 	 	 		··· ···	••••	59 2,084 44,066	3 10 19 7	2	34,206 4	
RENTS—EXCLUSIVE O Government Buildi FINES AND FORFEITU Sheriff Courts of Petty Ses Industrial Arbitrat	F LAND— ngs and Premi <i>Less</i> Refun RES— ssions ion Court	ses .ds 		 		··· ···	•··· •··	59 2,084 44,066 6,481	3 10 19 7 5	2 2 9 1 6	34,206 4	
RENTS—EXCLUSIVE O Government Buildi FINES AND FORFEITUU Sheriff Courts of Petty Ses Industrial Arbitrat. Transport Act	F LAND— ngs and Premi <i>Less</i> Refun RES— ssions ion Court	ses ds 	····	····		···· ··· ···	•••• ••• •••	59 2,084 44,066 6,481 27,103	3 10 19 7 5	2 2 9 1 6	34,206 4	
RENTS—EXCLUSIVE O Government Buildi FINES AND FORFEITUU Sheriff Courts of Petty Ses Industrial Arbitrat. Transport Act	F LAND— ngs and Premi <i>Less</i> Refun RES— ssions ion Court	ses ds 	····	····		···· ··· ···	•••• ••• •••	59 2,084 44,066 6,481 27,103 4,327	3 10 19 7 5 0	2 2 9 1 6	34,206 4	
RENTS—EXCLUSIVE O Government Buildi FINES AND FORFEITUU Sheriff Courts of Petty Ses Industrial Arbitrat. Transport Act	F LAND— ngs and Premi <i>Less</i> Refun RES— ssions ion Court	ses ids 	····	····		···· ··· ···	•••• ••• •••	59 2,084 44,066 6,481 27,103	3 10 19 7 5 0 3	2 9 1 6 10	34,206 4	
RENTS—EXCLUSIVE O Government Buildi FINES AND FORFEITUU Sheriff Courts of Petty Ses Industrial Arbitrat. Transport Act	F LAND— ngs and Premi <i>Less</i> Refun RES— ssions ion Court orfeitures	ses ids 	····	····		···· ··· ···	··· ··· ···	59 2,084 44,066 6,481 27,103 4,327 84,063	3 10 19 7 5 0 3	2 9 1 6 10 4	34,206 4 83,492 7	
RENTS—EXCLUSIVE O Government Buildi FINES AND FORFEITUU Sheriff Courts of Petty Ses Industrial Arbitrat. Transport Act	F LAND— ngs and Premi <i>Less</i> Refun RES— ssions ion Court orfeitures	ses ids 	····	····		···· ··· ···	··· ··· ···	59 2,084 44,066 6,481 27,103 4,327 84,063	3 10 19 7 5 0 3	2 9 1 6 10 4		
RENTS—EXCLUSIVE O Government Buildi FINES AND FORFEITUU Sheriff Courts of Petty Ses Industrial Arbitrat. Transport Act	F LAND— ngs and Premi <i>Less</i> Refun RES— ion Court orfeitures <i>Less</i> Refun	ses ds ds	····	···· ··· ···		···· ··· ···	··· ··· ···	59 2,084 44,066 6,481 27,103 4,327 84,063	3 10 19 7 5 0 3	2 9 1 6 10 4		

4

0

3

1

8

CONSOLIDATED REVENUE FUND.

9

HEAD OF RECEIPT. AMOUNT.		TOTAL.	
GOVERNMENTAL—continued.	s. d.	£	s. d.
GENERAL MISCELLANEOUS RECEIPTS-continued.			
Brought forward f		117,798	11 4
FORESTRY— Timber Inspection Fees 6,169 Royalties, Licenses, Permits and Sales of Timber 372,286 Rents of Leases, &c. 75 Miscellaneous Receipts 2,021	5 0		
Less Amount transferred to Special Deposits Account under Section 13, Forestry Act No. 55, 1916 183,242			
Less Refunds 197,309 823	$\begin{array}{ccc} 4 & 3 \\ 4 & 5 \end{array}$	196,485	19 10
COUNTRY TOWNS WATER SUPPLY WORKS-Interest		10,529 3,409	11 10
COUNTRY TOWNS SEWERAGE WORKS—Interest		3,409	0 0
Less Refunds 139	1 3	4,403	15 10
WATER CONSERVATION AND IRRIGATION COMMISSION, ACT No. 73, 1912— Coomealla Irrigation Area—Rents, Rates, &c7,366 953 953 3,038 Gurlwaa Irrigation Area—Rents, Rates, &c3,038 6,752	$\begin{array}{c c}11 & 1\\16 & 2\end{array}$		
Less Refunds 18,111 92	$\begin{array}{ccc} 8 & 3 \\ 1 & 3 \end{array}$	18,019	7 0
DARLING HARBOUR RESUMED AREA—Rents, &c. 47,024 Less Refunds 7	7 10 3 4	47,017	4 6
STATE LOTTERIES—Amount paid to Consolidated Revenue Fund in terms of Section 4 (1), Act No. 51, 1930		815,895	
UNCLAIMED MONEYS, ACT NO. 11, 1917 5,519 Less Refunds 133	5 1 19 1	5 385	6 0
STATE SUPERANNUATION BOARD—Repayment of part of Employers' Contributions and Interest thereon, over raid to the State Superannuation Fund during the financial years 1919–20 to 1932–33		328,728	
GOVERNMENT TOURIST BUREAU COLLECTIONS96,317Less Refunds1,180		05 126	2 9
DEPARTMENT OF PRISONS-Collections from Prison Industries		95,136 62,216	2 9 0 11
REPAYMENTS TO CREDIT OF CONSOLIDATED REVENUE FUND VOTES— Previous years— £ s. d. Interest on Debentures and Funded Stock Exchange on Remittances within and beyond the State 18,827 16 2 Less Refunds 53 12 6			
Sinking Fund payments to National Debt Commission (Commonwealth) £ s. d. * 18,774 ‡ 13,147	$\begin{array}{ccc} 3 & 8 \\ 1 & 7 \end{array}$		
Miscellaneous 142,002 1 7 Less Refunds 109 1 9 141,892	19 10	230,857	16 2
GENERAL MISCELLANEOUS RECEIPTS carried forward f.		1,935,882	4 5

‡ See page 205.

CONSOLIDATED REVENUE FUND.

STATEMENT OF GROSS AND NET RECEIPTS-continued.

٠

HEAD OF RECEIPT.	AMOUNT.	TOTAL.
GOVERNMENTAL—continued.	£ s. d.	£ s. d.
GENERAL MISCELLANEOUS RECEIPTS—continued.		
Brought forward £	•••••	1,935,882 4 5
RECEIPTS ON ACCOUNT OF INTEREST MISCELLANEOUS-		
Interest on—	1510 0 0	
Treasury Fire Risks Account—Investments Daily Net Credit Balance of the Colonial Treasurer's Banking	4,542 3 3	
Accounts	22,448 14 4	simplify and the second
Commonwealth Government	3,889 7 6	And Andrewski and
Cost of Construction of Channel, Newcastle, and Value of Land acquired for establishing Iron and Steel Works at Newcastle,		and the second second second
under Newcastle Iron and Steel Works Act, No. 55, 1912 Metropolitan Water, Sewerage, and Drainage Board—Advances Miners' Accident Relief Repeal Acts, Nos. 46, 1916, and 13, 1928—	$\begin{array}{rrrrrrrrrrrrrrrrrrrrrrrrrrrrrrrrrrrr$	
Investment of Funds	2,310 0 0	
Expenditure from General Loan Account—		
Advances for Wire-netting Share of Expenditure by various Municipal and Shire Councils made out of Advances—appropriated for Country Main Roads—from		in the second second second
General Loan Account, Section 21 (2) (a), Main Roads Act No. 24, 1924	311 10 11	n mangali tana subr
Housing Fund—Dacey Garden Suburb Advances under 1923 Migration Agreement	$\begin{array}{cccccccccccccccccccccccccccccccccccc$	Contract August
Rural Bank of New South Wales-		
Rural Reconstruction Agency Building Relief Agency	$54,754 \ 10 \ 9 \\7,691 \ 17 \ 0$	
Government Housing Agency	15,800 7 10	- Contractor Low contractor
Rural Industries Agency Advances to Settlers Agency	$\begin{array}{rrrrrrrrrrrrrrrrrrrrrrrrrrrrrrrrrrrr$	State and the state of the
Home Building Scheme Agency	6,013 17 9	
Closer Settlement Agency Soldiers' Families Housing Agency	3,617 7 5 108 12 2	
Junee Water Supply-Capital Expenditure	2,491 7 3	
Ivanhoe Water Supply—Capital Expenditure Junee Water Supply—Working Capital	$\begin{array}{cccc}10&19&3\\182&2&7\end{array}$	
South West Tablelands Water Supply-Working Capital	$254 \ 19 \ 5$	Marine Contraction
Yanco Power Station—Working Capital Christmas Relief Loans—	438 4 2	
Country Towns Water Supply Works	432 13 10	Supplement in the
Advances to Municipal and Shire Councils Special Unemployment Relief Loans—	610 16 9	
Country Towns Water Supply Works Water and Irrigation Trusts	$\begin{array}{cccccccccccccccccccccccccccccccccccc$	
Advances to Municipal and Shire Councils	9,911 3 11	
Miscellaneous	25,345 18 5	Section According to
Country Towns Water Supply Works	150 19 4	
Benerembah Stock and Domestic Water Supply and Irrigation District—Capital Debt	1,559 16 10	
Advances to Municipal and Shire Councils-	1,000 10 10	0.0000000000000000000000000000000000000
Road Works Bridge Works	$\begin{array}{cccccccccccccccccccccccccccccccccccc$	
Unemployed Relief Works	1,638 1 3	
Shallow Bores—Advances to Settlers	5,036 8 0	March Street
Bridges, Public Baths, etc	$740 \hspace{0.1cm} 15 \hspace{0.1cm} 4$	
Advances to National Oil Proprietary Ltd.—in terms of National Oil Proprietary Ltd. Agreement Ratification Act No. 2, 1937	7,470 0 0	
Miscellaneous Receipts on account of Interest	2,872 1 1	
	393,331 9 7	
Less Refunds	2,696 19 6	390,634 10 1
GENERAL MISCELLANEOUS RECEIPTS carried forward f	•••••	2,326,516 14 6

CONSOLIDATED REVENUE FUND.

STATEMENT OF GROSS AND NET RECEIPTS-continued. TOTAL. AMOUNT. HEAD OF RECEIPT. £ s d £ s. d. GOVERNMENTAL—continued. GENERAL MISCELLANEOUS RECEIPTS-continued. 2,326,516 14 6 £ Brought forward ... CONTRIBUTION BY COMMONWEALTH GOVERNMENT TOWARDS COST OF 116,000 0 0 RAIL PASSES ISSUED TO MEMBERS OF DEFENCE FORCES ... 12,596 18 10 RECEIPTS UNDER THE FISHERIES ACT-Rents, Licenses, Permits, &c. SALES OF FARM PRODUCE, LIVE STOCK, REFUSE FOOD, &C .- Farms and 56,058 12 0 Institutions SALE OF GOVERNMENT PROPERTY (EXCLUSIVE OF SALES IN CARRYING ON ANY BUSINESS UNDERTAKING) NOT PAYABLE TO ANY SPECIAL ACCOUNT 18,471 8 11 OR FUND OUTSIDE OF CONSCLIDATED REVENUE FUND TRANSFERS UNDER SECTION 31 OF AUDIT ACT, 1902, AND PART BALANCES OF SPECIAL DEPOSITS ACCOUNTS NOT REQUIRED 20,572 13 5 353 5 8 Less Refunds 20,219 7 9 REPAYMENTS ON ACCOUNT OF ADVANCES FOR PURPOSES OF RELIEF OF 68,442 15 9 UNEMPLOYMENT $1 \ 0 \ 0$ Less Refunds 68,441 15 9 UNCLASSIFIED RECEIPTS-1,991 6 8 David Berry Estate-Rents, &c. Third share of Revenue from Marginal Lands Hume Reservoir... 1.382 16 7 ... State Undertaking-Government Insurance Office of New South Wales-Contributions in respect of -Stamp Duty on Policies ... 886 4 0 1,184 19 5 Fire Brigade Charges Amount representing the equivalent of State and Federal Income Tax on Net Profits for Year 1940-41 Repayments to Credit of Public Works Fund Votes-Previous years 14,988 15 4 1,442 17 7 Department of Railways—Difference between Rents received and Expenditure incurred for Rates, Repairs, &c., in connection with Properties resumed on account of the Construction of Railway Lines 5,675 5 9 Exchange on Cheques and Remittances-Miscellaneous... 2,738 2 1 2,019 3 11 State Lotteries Department-Postage on Tickets and Result Slips ... 1,410 3 10 Department of Taxation-Taxation Costs, &c. Department of Attorney-General and of Justice-8,587 16 10 Costs recovered in various Actions Pastures Protection Boards-Three per cent. Contributions under the 7,153 16 8 Pastures Protection Act Department of Public Instruction-Cookery, Manual Training, Agricultural High School Sales and other 7,447 19 9 Sales *** .** Technical Education-Bootmaking School, Woolclassing and other Sales ... 8,687 8 3 Repayments to credit of Unemployment Relief Fund Votes-19,856 16 0 102,639 10 2 1,319 16 9 Sale of Land at Glen Davis 3,425 1 9 Other Miscellaneous Unclassified Receipts 192,838 1 4 1,440 7 5 Less Refunds 191,397 13 11 2,809,702 11 8 TOTAL, GENERAL MISCELLANEOUS RECEIPTS (see page 2) TOTAL NET (GOVERNMENTAL) RECEIPTS-CONSOLIDATED £ *31,037,862 18 8 REVENUE FUND

M. K. WEIR,

Under-Secretary and Comptro'ller of Accounts. The Treasury, New South Wales,

Sydney, 11th August, 1912.

H. T. THOMPSON, Accountant.

* See page 2.

W. J. McKELL, Treasurer.

STATEMENT B.

Detail Statement

OF PAYMENTS, IN THE YEAR ENDED 30TH JUNE, 1942, OUT OF THE CONSOLIDATED REVENUE FUND, as shown in Account Current, page 3.

48		112, 45 510	wit in Accou	nt Current,	page 3.
No. of Ap- propriation.	HEAD OF SERVICE.	PAYMENTS UNDER PARLIAMENTARY AUTHORITY.	PAYMENTS, TREASURER'S ADVANCE VOTE, TO BE APPROPRIATED.	PAYMENTS UNAUTHORISED IN SUSPENSE.	TOTAL.
	SERVICES OF THE YEAR ENDED 30th JUNE, 1942.	£ s. d.	£ s. d.	£ s. d.	£ s. d.
	SCHEDULES.				
	THIRD SCHEDULE—CONSTITUTION ACT FOURTH SCHEDULE—CONSTITUTION ACT :— Pensions to Judges				12,000 0 0
				••••••	2,740 0 3
	Total, Schedules	14,740 0 3	••••••		14,740 0 3
11-	SUPPLEMENT TO SCHEDULES. THIRD SCHEDULE-COLONIAL ACTS :				-
1	Chief Justice Puisne Judges Other Pensions and Allowances	00 100 0	$\frac{\dots}{79 \ 14 \ 3}$	·····	$1,500 \ 0 \ 0$ $20,436 \ 2 \ 2$
	Total, Supplement to Schedulesf	24,350 14 8	79 14 3		
	THE LEGISLATURE.				24,430 8 11
2	SECTION-LEGISLATIVE COUNCIL.				
	SALARIES AND PAYMENTS IN THE NATURE OF SALARY				
	A1. Salaries A2. Temporary assistance	4,370 4 6		*******	4,370 4 6
	A3. Allowances	$\begin{array}{cccc} 286 & 19 & 7 \\ 75 & 0 & 0 \end{array}$	*******		
		4,732 4 1			4,732 4 1
	MAINTENANCE AND WORKING EXPENSES (OTHER THAN SALARIES)-				4,752 4 1
	B1. Subsidiary Staff Charges_				
	Workers' Compensation Insurance Premiums Tea Money B4 General Exponditure	$\begin{array}{ccc}7&7&8\\64&16&6\end{array}$			778
	Postal and Telegraphic Services				64 16 6
	Minor Expenses not elsewhere included		••••••	·····	$\begin{array}{cccc} 39 & 12 & 2 \\ 2 & 2 & 0 \end{array}$
		113 18 4			113 18 4
	Total, Legislative Council£	4,846 2 5			4,846 2 5
3	SECTION-LEGISLATIVE ASSEMBLY.				
	SALARIES AND PAYMENTS IN THE NATURE OF SALARY- A1. Salaries	10,913 16 0			in the second
	A2. Temporary Assistance	860 18 3	*******	•••••	$\begin{array}{cccccccccccccccccccccccccccccccccccc$
		11,774 14 3			11,774 14 3
	MAINTENANCE AND WORKING EXPENSES (OTHER THAN SALARIES)				
	Workers' Compensation Insurance Premiums Tea Money B4. General Expenditure— Postal and Telegraphic Semicor	$\begin{array}{cccccccccccccccccccccccccccccccccccc$			$\begin{array}{cccc} 21 & 7 & 3 \\ 99 & 9 & 6 \end{array}$
	Postal and Telegraphic Services Postage Stamps for use by Members of the Legis-	20 0 3			20 0 3
	Sundry Expenses	$\begin{array}{cccccccccccccccccccccccccccccccccccc$	375 0 0		3,071 15 6
	Committees Expenses (other than Witness' Expenses) in common	13 18 0			$\begin{array}{rrrrrrrrrrrrrrrrrrrrrrrrrrrrrrrrrrrr$
	tion with the Select Committee upon the Abattoirs and Homebush Saleyards		20 13 1		20.10.1
		3,122 4 10	395 13 1		20 13 1
	Total, Legislative Assemblyf	14,896 19 1	395 13 1		3,517 17 11
4	SECTION-LEGISLATIVE COUNCIL AND ASSEMBLY.				
-	SALARIES AND PAYMENTS IN THE NATURE OF SALAR				
-	A1. Salaries	9,185 11 6	4 11 1		9,190 2 7
	A3. Allowances	$\begin{array}{ccccccccc} 1,018 & 12 & 0 \\ 75 & 0 & 0 \end{array}$			1,018 12 0
	-	10,279 3 6	4 11 1	******	
	Carried forward£	10,279 3 6	4 11 1		
-			all's for	a seden kalen in jelen	10,283 14 7

4 THE LEGISLATURE -continued. £ s. d. £ s. d. </th <th>114</th> <th>DETAIL STATEMENT OF PAYMENTS,</th> <th>CONSOLIDA</th> <th>TED REVENU</th> <th>E FUND-con</th> <th>ntinued.</th>	114	DETAIL STATEMENT OF PAYMENTS,	CONSOLIDA	TED REVENU	E FUND-con	ntinued.
4 SECTOR—LADINATIVE CONSUL AND ARRENEX—COULD Brought forward 10,570 3 4 11 10,283 14 Mattersame BL Schulder Staff Chagges 10,570 3 4 11 10,283 14 Mattersame BL Schulder Staff Chagges 10,570 3 4 11 10,283 14 Mattersame BL Schulder Staff Chagges 10,570 3 4 11 10,283 14 Mattersame General Expeditors 11 10,570 3 6 7 11 10,570 2 7 19 14 General Expeditors Mattersame General Expeditors 11 10,107 2 7 19 11 11 10,100 15 15 15 Staffer and Parters in tern X Aring or Staffer 3 13 14 11 11 11 11,100 13 16 14 14 11 11,100 13 16 14 14 11 11,100 11 11	No. of Ap- propriation.	HEAD OF SERVICE.	PARLIAMENTARY	TREASURER'S ADVANCE VOTE, TO	UNAUTHORISED	TOTAL.
4 SECTOR - LAURENTY CONSERT AND ASSESSMENT-CONS. 4 Barnes - Longith Graved 0.279 3 6 11 10.253 14 Materrane, ADD Works Extrasses (OTHER THE ADD WORKS EXTERNATION - STATES) - STATES) 10.279 3 6 11 10.253 14 Materrane, ADD Works Extrasses (OTHER THE ADD WORKS EXTERNATION - STATES) 10.279 3 6 11 10.279 3 6 7 14 10.279 7		THE LEGISLATURE-continued.	£ 8.	d. £ s. d.	£ s. d.	£ s. d.
Bought formal 10,270 3 6 4 11 10,283 14 Mitterance Bit Shifted Start Garges Witter Concel So 7 So 7 So 7 So 7 So 7 So 7 1 So 7 11 So 7 11 So 7 10	4	SECTION-LEGISLATIVE COUNCIL AND ASSEMBLY-contd.				2 8. 0.
Mattersider and Workso Extenses (orma trackson and the order of the deglative Connect Internet Promises Internet Pr			10.970 9 0			
B1. Standard B2. Standard B3. Francet Expenditors of the House. S86 7 S86 7 B2. Choice Compensation Linearche Premium B4. Choice Compensation Linearche Premium of the House. S86 7 S86 7 B2. Choice Compensation Linearche Premium of the House of the House of the House S86 7 S86 7 B2. Choice Compensation Linearche Premium of the House S86 7 S86 7 B2. Choice Expenditure of the House S86 7 S86 7 B2. Choice Expenditure of the House S86 7 S86 7 B3. Standard Basendly A1.55 14 S86 110.07 2 7 411 110.61 13 Compensation Compensation Componence Compensation Compe			the second se		•••••	
a. Worker Compensation Insurance Pennins		DALANIES		The second second		
and or the Souther- and A secondly on the co-construct of this Selfing of the House. 27 10 7 27 10 7 Be Go and A secondly on the co-construct of this Selfing of the House. 27 10 7 27 10 7 Be Go and Materials 77 10 1 13 10 3 13 10 3 Construction 13 10 3 13 10 1 14 11 1 10 10 11 1 Sourity Expanse 11 007 2 7 4 11 1 11 001 13 Sourity Expanse 11 007 2 7 4 11 1 11 001 13 Sourity Expanse 31 38 14 11 4 11 7 2 31 38 14 11 A2. Temporary Assistance 31 38 14 11 4 11 7 2 31 38 14 11 A2. Temporary Assistance 31 38 14 11 4 11 7 2 31 38 14 11 A2. Temporary Assistance 2 2 9 2 2 0 2 2 9 31 38 14 11 Mattranspect Compassition Imamo Prominan 2 2 5 9 0 2 5 9 0 10 27 18 9 Mattranspect Compassition Imamo Prominan 2 5 9 0 2 5 9 0 10 27 18 9 10 27 18 9 Mattranspect Compassition Imamo Prominan 2 5 9 0 10 27 18 9 10 27 18 9 Mattranspect Compassition Imamo Prominan 2 5 9 0 10 27 18 9		Workers' Compensation Insurance Premiums	. 86 7 11			86 7 11
3 Anisotrophysical Control and Sections of Late Sittings 27 19 7 27 19 7 27 19 7 18 General Expeditions 13 19 3 13 19 3 13 19 3 14 13 10 14 14 14 14 14 14 14 14 14 14 14 14 14 14 14 14 14 14 14 14 14 14 14 14 14 14 14 14 14 14 14 14		Motor Hire for Members of the Legislative Conner	1			00 / 11
0 Maintengeneration Const. Howing Tree (Conf. Coke, Firmus Coart, Howing Fuel (Coke, Coke, Firmus Coart, Howing Fuel (Coke, Coke, Firmus Col, etc.)		of the House	0	and the set of the		
Fund (Color, Caller, Firsther, ord, Oil, etc.)		Maintenance of Grounds, Tennis Court Bowling			•••••	27 19 7
7 154 13 6 154 13 6 154 13 6 6 30007 Argenes 10007 2 7 4 11 1 11001 13 7 3138 14 11 11.007 2 7 4 11 1 11.001 13 8 Sectors—Pathamerary Lineary 3.138 14 11 11.007 2 7 4 11 1 11.001 13 8 Sectors—Pathamerary Lineary 3.138 14 11 3.138 14 11 3.138 14 11 3.138 14 11 9 A. Schriftes 3.138 14 11 48 17 2 3.137 12 9 9 1.007 2 7 4 11 1 3.138 14 11 9 1.007 2 7 4 11 1 3.138 14 11 3.138 14 11 10 3.138 14 11 48 17 2 3.137 12 9 10.018 19 10.027 18 9 1.027 18 9 10.02 19 9 1.027 18 9 1.027 18 9 1.027 18 9 10.02 19 9 1.027 18 9 1.027 18 9 1.027 18 9 10.02 19 9 1.027 18 9 1.027 18 9 1.027 18 9 10.03 19 10 5.25 9 0 5.26 11 9 5.26 11 9 10.04 18 0 0 8 17 2 4.104 18 0 0 11.03 19 10.10 19 10 5.766		Green and materials	19 10 9			13 19 3
5 Total, Legislative Council and Assembly		Sundry Expenses	$\begin{array}{cccccccccccccccccccccccccccccccccccc$			$\begin{array}{rrrrrrrrrrrrrrrrrrrrrrrrrrrrrrrrrrrr$
5 Total, Legislatice Council and Assembly			777 19 1			
5 SKOTON-PARLIMMENTARY LIBRARY. SALAPHE AT DATABASES IN THE NATURE OF SALARY-AL SALAPTES AT DEVELOPMENT 3,138 14 11 A2. TEMPORARY AND MORENOE EXPENSES (OTHER THAN SALAPTES) 3,138 14 11 B1. Oblications State (Charges - Workers' Compensation Insurance Premines. 2 2 0 B2. Oblications State (Charges - Workers' Compensation Insurance Premines. 2 2 0 B3. Oblications State (Charges - Workers' Compensation Insurance Premines. 2 2 0 B4. Oblications State (Charges - Workers' Compensation Insurance Premines. 2 2 0 B5. Oblications State (Charges - Workers' Compensation Insurance Premines. 2 2 0 B5. Oblications State (Charges - Workers' Compensation Insurance Premines. 2 2 0 B5. Oblications State (Charges - Workers' Compensation Insurance Premines. 2 8 11 9 B5. Ablications State (Charges - Workers' Compensation Insurance Premines. 2 8 11 9 B5. Ablications State (Charges - Workers' Compensation Insurance Premines. 0 9 6 B4. Oblications State (Charges - Workers' Compensation Insurance Premines. 0 9 6 B5. Ablications State (Charges - Workers' Compensation Insurance Premines. 0 9 6 B4. Oblications State (Charges - Workers' Compensation Insurance Premines. 0 9 6 B5. Ablications State (Charges - Workers' Charges - Workers' Compensation Insurance Premines. 0 8 46 </td <td></td> <td>Total, Legislative Council and Assembly</td> <td>11,057 2 7</td> <td>4 11 1</td> <td></td> <td></td>		Total, Legislative Council and Assembly	11,057 2 7	4 11 1		
Satarres APD PARARYS IN THE NATURE OF SALARY- Al. Salaries 3,138 14 11 48 17 2 3,138 14 11 A2. Temporary Assistance 3,138 14 11 48 17 2 48 17 MATTERNACE AND WORKING EXPENSES (OTHER THIS SALARRES) 3,138 14 11 48 17 2 3,138 14 11 MATTERNACE AND WORKING EXPENSES (OTHER THIS SALARRES) 2 2 0 2 2 0 2 2 0 Worker Components for Insurance Premiums 2 5 9 0 2 5 9 0 2 5 9 0 B. Books, Feriodicals, and Papers 1,007 18 9 1,007 18 9 1,007 18 9 J. Matheway 1,007 18 9 1,007 18 9 1,007 18 9 A. Matheway 2 8 0 0 2 29 1 4,233 1 10 Statures and Parkers in the Nature of Salary- Al Salaries 8,456 8 11 2,845 8 11 A. Salaries 8,456 8 11 2,845 8 11 2,845 8 11 A. Salaries 8,746 0 8 1,850 0 118 10 0 Maternance And Working Expenses (orang there at Salaries) 10 18 5 0 118 10 0 118 10 0 B. Ables Salary 10 18 5 0 118 10 0 118 10 0 B. Ables Salary 10 18 10 0 118 10 0 118 10 0 B. Ables Salary	5					
Al. Salarges 3.138 14 11 3.138 14 11 3.138 14 11 Al. Salarges 3.138 14 11 48 17 2 48 17 MARVIESANCE AND WORKING EXPENSES (OTHER THAN Deleves Compensation formance Premiums 2 2 3.138 14 11 MARVIESANCE AND WORKING EXPENSES (OTHER THAN Deleves Compensation formance Premiums 2 2 0 B. General Expenditures 2 0 2 2 0 B. General Expenditures 2 0 2 2 0 B. General Expenditures 2 0 2 2 0 Control - PARLAMENTARY EXPORTING STAFF. 1.007 18 9 1.007 18 9 1.003 9 1.003 9 G Sectors - PARLAMENTARY EXPORTING STAFF. S.456 8 11 1.005 9 2.20 11 2.20 11 Statation Antipe Antiperson the NATURE of SLANT A.400 8 S.456 8 11 2.80 11 9 2.80 11 9 A. Control Antiperson the NATURE of SLANT S.456 8 11 S.456 8 11 S.456 11 8 MARVERSON AND WORKING EXPENSES (OTHER THAN Networks on Payments in the NATURE of SLANT S.456 0 S.456 0 S.456 10 8 Statates are Payments in the NATURE of SLANT 101 18 0 118 10 0 <t< td=""><td></td><td>SALARIES AND PAYMENTS IN THE NATURE OF SALARY-</td><td></td><td></td><td></td><td></td></t<>		SALARIES AND PAYMENTS IN THE NATURE OF SALARY-				
MAINTERNACE AND WORKING EXPENSES (OTHER TRAN SALARIES)— 3,138 14 11 48 17 2 3,187 12 MAINTERNACE AND WORKING EXPENSES (OTHER TRAN SALARIES)— 2 2 0 2 2 0 2 2 0 Workey Compensation Listrance Premiums. Total, Parliamentary Library 2 2 0 2 2 0 2 2 0 8 Sections—Parliamentary Library 2 0 0 2 2 0 2 2 0 1005, Periodical, and Papers 1005 0 9 1005 0 9 1005 0 9 6 Sections—Parliamentary Library 4 104 4 8 48 17 2 4 243 1 10 7 Statartes and Parkers in the Natione of Salary— National States 5 56 8 11 5 56 8 11 5 56 8 11 8 Salaries Statartes 5 56 8 11 5 56 8 11 5 56 8 11 8 Salaries Statartes 5 56 8 11 5 56 8 11 5 56 9 0 9 0 4 18 0 0 13 2 6 13 2 6 14 14 18 10 0 7 Statartes are parametery Reporting Staff. 5 58 11 5 28 16 0 13 2 6 13 2 6 7 Statartes are parametery Standing Committee of Salary— Networker Compensation Insurance Premiums 0 8 8 6 0 8 8 6 0 8 8 6 7 Statartes are para		AI. Salarles	and the second s			3,138 14 11
MAINTENANCE AND WORKING EXPENSES (OTHER THAN SLARIPS) 2 2 0 0 <td></td> <td>A2. Temporary Assistance</td> <td></td> <td>48 17 2</td> <td></td> <td>48 17 2</td>		A2. Temporary Assistance		48 17 2		48 17 2
MANYERANCE AND WORKING EXPENSES (OTHER THAN Statures)- Worker' Compensation Insurance Premiums. Test Money 2 2 0 2 2 0 B. Subsidiary Staff Charges- Books, Fertoditais, and Papers 1,007 18 9 1,007 18 9 1,007 18 9 6 Stornow-Pasitametry Library 1,05 9 1,007 18 9 1,007 18 9 6 Stornow-Pasitametry Library 4 4 48 17 2 4,243 11 7 Statarms and Davaneyrs 18 THE NATURE OF SALAY- AL Statametary Library 8,456 8 11 229 11 9 8 Statarms and Davaneyrs 18 THE NATURE OF SALAY- AL Statametary Reporting Staff. 8,456 8 11 9 290 11 9 7 Statarms and Davaneyr Reporting Staff. 9 6 0 9 6 7 Statarms and Partia Works' Compensation Insurance Premiums. Statarms and Pareia Works' Compensation Insurance Premiums. Statarms and Pareia Wo				48 17 2		3,187 12 1
B1. Subsidiary Staff Charges- Workers' Compensation Insurance Premiums. Total, Parliamentary Library 2 2 0 25 9 0 25 9 0 B3. General Expenditure- Books, Periodicals, and Papers 1,027 18 9 1,027 18 9 B4. General Expenditure- Books, Periodicals, and Papers 1,027 18 9 1,055 9 B5. Science-Pantinamentary Library 4,144 4 8 48 17 2 4,243 1 Satamine AND PAYMENTS IN THE NATURE OF SATAN- A1. Satares- B4. General Expenditure- Total, Parliamentary Expension Insurance Premiums. Total, Parliamentary Reporting Staff. 5,746 0 8 8,746 0 9 6 7 Science Expenditure- Head Object 104 18 0 118 10 7 Science Expenditure Head Typewriters 13 2.6 118 10 13 2.6 7 Science Expenditure OF Satame 728 16 0 8 6 13 2.6 118 10 13 2.6 13 2.6 13 2.6 13 2.6 13 2.6 1.6 <td></td> <td>MAINTENANCE AND WORKING EXPENSES (OTHER THAN SALARIES)-</td> <td></td> <td></td> <td></td> <td></td>		MAINTENANCE AND WORKING EXPENSES (OTHER THAN SALARIES)-				
B4. General Expenditure_ Books, Periodicals, and Papers 25 9 0 25 9 0 B4. General Expenditure_ Books, Periodicals, and Papers 1,027 18 9 1,027 18 9 B4. General Expenditure_ Books, Periodicals, and Papers 1,027 18 9 1,027 18 9 B4. General Expenditure_ A1. Salaries 1,055 9 9 1,055 9 9 1,055 9 9 B5. Statemes AND PAYMENTS IN THE NATURE OF SALARY_ A1. Salaries 8,456 8 11 8,456 8 11 B1. Subsidiary Staff Charges Worker' Compensation Insurance Promiums. Tea Money 0 9 6 0 9 6 B4. General Expenditure_Hire of Typewriters. A1. Salaries 118 10 0 118 10 0 B4. General Expenditure_Hire of Typewriters on Statemes (Compensation Insurance Premiums. A1. Salaries 0 8 6 0 8 6 7 Sections—Pakiamentary Reporting Staff. A. Salaries 25 9 0 118 10 0 8 Sections—Pakiamentary Staff Charges— Worker' Compensation Insurance Premiums. A1. Salaries 0 8 6 0 8 6 7 Sections—Pakiamentary Stading Committee on Statemes and Payments Staff Charges— Worker's Compensation Insurance Premiums. A1. Salaries 0 8 6 0 8 6 8 Sections—Hexe Office. Statemes and Partices in the Nature of Salaria 14,161 5 10 14,161 5 10 8 General Expenditines 1640 13 10 15 5 8 <td></td> <td>B1. Subsidiary Staff Charges-</td> <td></td> <td></td> <td>- A States</td> <td></td>		B1. Subsidiary Staff Charges-			- A States	
10.0004, Periodicals, and Papers 1,027 18 9 10.0014, Parliamentary Library 1,027 18 9 11.0014, Parliamentary Reporting Staff. 289 11 9 11.001 118 10 11.011 Parliamentary Reporting Staff. 13 2 6 11.011 Parliamentary Reporting Staff. 13 2 6 11.011 Parliamentary Staff Charges 104 18 0 11.011 Parliamentary Staff Charges 0 8 6 11.011 Parliamentary Staff Charges 0 8 6 11.011 Parliamentary Staff Charges 0 8 6 11.011 Parliamentary Staff Charges 0 8 8 6 11.011 Parliamentary Staff		Tow Money	$ \begin{array}{cccc} 2 & 2 & 0 \\ 25 & 9 & 0 \end{array} $			
6 Total, Parliamentary Library 1055 9 1055 9 1055 9 6 SECTION—PARHAMENTARY REPORTING STAFF. SALARIES AND PAYMENTS IN THE NATURE OF SALARY— 4,194 4 8 45 17 2 4,243 1105 A1. Salaries A2. Temporary Assistance 9 9 10 229 11 9 229 11 9 9 9 1105 9 9 1105 9 9 1105 9 9 1105 9 10 105 9 10 1290 11 9 220 11 9 9 8 10 1		Dr. General Expenditure-				1 1 1 1 1 1 1
6 Total, Parliamentary Library 4,104 4 8 17 1,000 0 0 <						
6 SECTION — PARLAMENTARY REPORTING STAFF. SALANDES AND PAYMENTS IN THE NATURE OF SALARY— A1. Salaries A1. Salaries Salaries A2. Temporary Assistance Salaries SNTERANCE AND WORKING EXPENSES (OTHER THAN S.456 S 11 SNTERANCE AND WORKING EXPENSES (OTHER THAN S.456 S 11 SNTERANCE AND WORKING EXPENSES (OTHER THAN S.456 S 11 SNTERANCE AND WORKING EXPENSES (OTHER THAN 0 9 6 SNTERANCE AND WORKING EXPENSES (OTHER THAN 0 9 6 SNTERANCE AND WORKING EXPENSES (OTHER THAN 0 9 6 B4. General Expenditure—Hire of Typewriters. 13 2 6 Total, Parliamentary Reporting Staff. 13 2 6 SALARIES AND PAYMENT IN THE NATURE OF SALARY— 118 10 0 A1. Salaries Salaries of Componation Insurance Premiums 0 8 6 Stateries and Payments IN THE NATURE OF SALARY— 0 8 6 0 8 6 Norkers' Componation Insurance Premiums 0 8 6 0 8 6 Total, Parliamentary Staff Charges— 0 8 6 0 8 6 Workers' Componation Insurance Premiums 0 8 6 0 8 6 Total, Parliamentary Staff Charges— 0 8 6 0 8 6 Workers' Componation Insurance Premiums <t< td=""><td></td><td>Total, Parliamentary Library</td><td></td><td></td><td></td><td>1,055 9 9</td></t<>		Total, Parliamentary Library				1,055 9 9
SALARIES AND PAYMENTS IN THE NATURE OF SALARY- A1. Salaries S.456 8 11 289 11 9 S.456 8 11 289 11 9 A2. Temporary Assistance S.456 8 11 289 11 9 S.456 8 11 289 11 9 S.456 8 11 289 11 9 MAINTENANCE AND WORKING EXPENSES (OTHER TRAN SALARIES - Working Compensation Insurance Premiums 0 9 6 0 9 6 0 9 6 0 9 6 0 9 0 104 18 0 Total, Parliamentary Reporting Staff. S.864 10 8 S.864 10 8 S.864 10 8 Total, Parliamentary Reporting Staff. S.864 10 8 S.864 10 8 Salaries AND PAYMENTS IN THE NATURE OF SALARY- A1. Salaries 728 16 0 728 16 0 Maintresance AND WORKING EXPENSES (OTHER TRAN SALARIES) - B1. Subsidiary Staff Charges 0 8 6 0 8 6 Worker Compensation Insurance Premiums 0 8 8 6 0 8 8 6 Total, Parliamentary Standing Committee on Public Worker Sconton-Head Oprice 729 4 6 729 4 6 Salaries Soction-Head Oprice 11 449 1 4 45,037 5 3 PREMIER. Soction-Head Oprice 15 5 8 14,161 5 10 A1. Salaries 11 6 729 4 6 729 4 6 Total, Parliamentary Standing Committee of Salary- A1. Salaries 14,161 5 10 729 7 1 10 A2. Temporary Assistance 15 5 8 11 449 1 4 45,037 5	6		4,194 4 8	48 17 2		4,243 1 10
A1: Salaries S.456 8 11		the second				
289 11 9 289 11 9 3289 11 9 MAINTENANCE AND WORKING EXPENSES (OTHER THAN SALARIES) 8,746 0 8 8,746 0 8 B1. Subsidiary Staff Charges- Tes Money 0 9 6 0 9 6 Workers' Compensation Insurance Premiums. Tes Money 0 9 6 0 9 6 Total, Parliamentary Reporting Staff. 0 13 2 6 Total, Parliamentary Reporting Staff. 0 5,864 10 8 Sataries PELIC Works. 8,864 10 8 Sataries PELIC Works. 728 16 0 Maintensation Insurance Premiums 0 8 6 0 8 6 Maintensation Insurance Premiums 0 8 6 0 8 6 Maintensation Insurance Premiums 0 8 6 0 8 6 Maintensation Insurance Premiums 0 8 6 0 8 6 Maintensation Insurance Premiums 0 8 6 0 8 6 Maintensation Insurance Premiums 0 8 6 0 8 6 Total, Parliamentary Staff Charges- Worker' Compensation Insurance Premiums 0 8 6 0 8 6 Total, The Leoislature 446 14 45,037 5 3 PREMIER. Sataries 14,161 5 10 15 5 8 A6. Overtime 15,434 7 2 15,434 7 2		A1. Salaries	8,456 8 11			8 456 9 11
MAINTENANCE AND WORKING EXPENSES (OTHER THAN SALARIES)— 0.96 0.001 0.96 0.001 0.96 0.013 0.96 0.0418 0.96 0.0418 0.96 0.0418 0.96 0.0418 0.96 0.0418 0.96 0.0418 0.96 0.0418 0.96 0.0418 0.96 0.0418 0.96 0.0418 0.96 0.0418 0.96 0.0418 0.96 0.0418 0.96 0.0418 0.96 0.0418 0.96 0.0418 0.96 0.0418 0.96 0.0418 0.96 0.0418 0.0418 0.96 0.0418 0.96 0.0418 0.96 0.0418 0.96 0.0418 0.96 0.0418 0.96 0.0418 0.0418 0.0418 0.0418 0.0418 0.0418 0.0418 0.06 0.0418 0.06 0.0418 0.06 0.0618<			289 11 9			289 11 9
B1. Subsidiary Staff Charges— Workers' Compensation Insurance Premiums. 0 9 6 0 0 9 6 B4. General Expenditure—Hire of Typewriters. 0 9 6 0 13 2 6 04 18 0 9 6 104 18 0 13 2 6 104 18 0 13 2 6 104 18 0 13 2 6 104 18 0 13 2 6 104 18 10 13 2 6 118 10 0 13 2 6 118 10 0 8 8 8 8 8 8 8 8 8 8 8 8 8 18 10 0 8 18 10 0 8 18 18 10 0 18 10 0 10 13 18 10 10 13 16 18 10 10 13 16 16 18 10 10 15 16 18 18 <td></td> <td>N</td> <td>8,746 0 8</td> <td></td> <td></td> <td>8,746 0 8</td>		N	8,746 0 8			8,746 0 8
Workers' Compensation Insurance Premiums		OALANI DA				
B4. General Expenditure—Hire of Typewriters		Workers' Compensation Insurance Premiuma	0 0 0			
Total, Parliamentary Reporting Staff			104 18 0			
Total, Parliamentary Reporting Staff						13 2 6
7 SECTION—PARLIAMENTARY STANDING COMMITTEE ON PUBLIC WORKS. 3.504 10 8 SALARIES AND PAYMENTS IN THE NATURE OF SALARY— Al. Salaries 728 16 0 728 16 0 MAINTENANCE AND WORKING EXPENSES (OTHER THAN SALARIES)— Bl. Subsidiary Staff Charges— Workes' Compensation Insurance Premiums 0 8 6 729 4 6 Total, Parliamentary Standing Committee on Public Works 729 4 6 0 8 6 729 4 6 8 Total, The LeoisLature 44,588 3 11 449 1 4 45,037 5 3 8 Section—Head Office. 5 14,161 5 10 15 5 8 Al. Salaries. A2. Temporary Assistance 14,161 5 10 15 5 8 15 5 8 A6. Overtime 797 1 10 460 13 10 460 13 10 460 13 10 6 Carried forward 6 15,434 7 2 15,434 7 2		Total, Parliamentary Reporting St. d				118 10 0
PUBLIC WORKS. SALARIES AND PAYMENTS IN THE NATURE OF SALARY— Al. Salaries MAINTENANCE AND WORKING EXPENSES (OTHER THAN SALARIES)— Bl. Subsidiary Staff Charges— Workers' Compensation Insurance Premiums 0 8 Total, Parliamentary Standing Committee on Public Works Total, Parliamentary Standing Committee on Public 729 4 6 Total, The LEGISLATURE 8 Section—Head Office. SALARIES AND PAYMENTS IN THE NATURE OF SALARY— Al. Salaries. Al. Solaries. Al. Overtime Al. Overtime Carried forward	7					8,864 10 8
AIL SMARDS 728 16 0 728 16 0 728 16 0 MAINTENANCE AND WORKING EXPENSES (OTHER THAN SALARIES)— B1. Subsidiary Staff Charges— Workers' Compensation Insurance Premiums 0 8 6 0 8 6 B1. Subsidiary Staff Charges— Workers' Compensation Insurance Premiums 0 8 6 0 8 6 0 8 6 Total, Parliamentary Standing Committee on Public Works 729 4 6 729 4 6 729 4 6 Total, The Legislature £ 44,588 3 11 449 1 4 45,037 5 3 PREMIER. £ 44,588 3 11 449 1 4 45,037 5 3 PREMIER. 14,161 5 10 15 5 8 14,161 5 10 A2. Temporary Assistance 14,161 5 10 15 5 8 14,161 5 10 A3. Allowances 15 5 8 14,161 5 10 15 5 10 A6. Overtime 797 1 10 797 1 10 797 1 10 Carried forward £ 15 44 7 2 15,434 7 2		PUBLIC WORKS				
Maintenance and Working Expenses (other than SALARIES)— 0 8 0 14 0 14 0 14 0 14 0 14 0 14 14 14 14 14 14 14 14 14 14 16 10 15 15 16 15 16 15 16 15 16 15 16 15		Al. Salaries	728 16 0			700 10 0
B1. Subsidiary Staff Charges— Workers' Compensation Insurance Premiums 0 8 6 0 8 6 0 8 6 0 8 6 0 8 6 0 8 6 0 8 6 0 8 6 729 4 6 729 7 7		MAINTENANCE AND WORKING EXPENSES (OTHER THAN				728 16 0
Workers' Compensation Insurance Premiums 0 8 6		B1. Subsidiary Staff Charges-				
Total, Parliamentary Standing Committee on Public Works 729 4 6 729 4 6 Total, The Legislature 44,588 3 11 449 1 4 45,037 5 3 PREMIER. 9 9 44,588 3 11 449 1 4 45,037 5 3 8 Section—Head Office. 9 9 14,161 5 10 14,161 5 10 A1. Salaries. A2. Temporary Assistance 14,161 5 10 15 5 8 15 5 8 797 1 10 16 10 16 10 16 10 10 16 10 10 16 10 16 10 16 10 11 10 16 10 10 10 16 13 10 10 10 10 16 14 11 10 10 10 10 10 10 10 10 10 10 10 10 10 10 10 10 10<		Workers' Compensation Insurance Premiums	0 8 6			0 8 6
TOTAL, THE LEGISLATURE 123 4 6 TOTAL, THE LEGISLATURE 44,588 3 11 44,588 3 11 449 1 4 PREMIER. 45,037 5 3 PREMIER. 5 Salaries 14,161 5 10 A2. Temporary Assistance 14,161 5 10 A3. Allowances 15 5 8 A6. Overtime 15,434 7 2 Carried forward 15,434 7 2		Total, Parliamentary Standing Committee on Public Works	700			
B PREMIER. SECTION—HEAD OFFICE. 14,161 5 10 14,161 5 10 SALARIES AND PAYMENTS IN THE NATURE OF SALARY— 14,161 5 10 14,161 5 10 14,161 5 10 A2. Temporary Assistance 14,161 5 10 15 5 8 15 5 8 15 5 10 A3. Allowances 15 5 8 797 1 10 15 5 10 15 5 10 A6. Overtime 15,434 7 2 15,434 7 2 15,434 7 2						729 4 6
8 SECTION—HEAD OFFICE. SALARIES AND PAYMENTS IN THE NATURE OF SALARY— 14,161 5 10 A1. Salaries 14,161 5 10 A2. Temporary Assistance 14,161 5 10 A3. Allowances 15 5 8 A6. Overtime 15,434 7 2 Carried forward 15434 7 2			44,588 3 11 -	449 1 4	*****	45,037 5 3
SECTION—HEAD OFFICE. SALARIES AND PAYMENTS IN THE NATURE OF SALARY— A1. Salaries. A2. Temporary Assistance A3. Allowances A6. Overtime Carried forward Carried forward		PREMIER.				
A2. Temporary Assistance 14,161 5 10 14,161 5 10 A3. Allowances 15 5 8 15 5 8 A6. Overtime 15,434 7 2 15,434 7 2 Carried forward 15,434 7 2 15,434 7 2						
A2. Temporary Assistance 14,161 5 10 14,161 5 10 A3. Allowances 15 5 8 15 5 8 A6. Overtime 15,434 7 2 15,434 7 2 Carried forward 15,434 7 2 15,434 7 2	SA	AL Salaries				
A6. Overtime 797 1 10 460 13 10 797 1 10 797 1 10 460 13 10 Carried forward 15,434 7 2 15,434 7 2		A2. Temporary Assistance		4		14,161 5 10
Carried forward 15,434 7 2 15,434 7 2		A6. Overtime	797 1 10			797 1 10
Carried forward f 15434 7 9				*********		
15,434 7 2 15,434 7 2	4	Carried forward		*********		15,434 7 2
	_		15,434 7 2			15,434 7 2

DETAIL STATEMENT OF PAYMENTS, CONSOLIDATED REVENUE FUND-continued.

No. of Ap- propriation.	HEAD OF SERVICE.	PAYMENTS UNDER PARLIAMENTARY AUTHORITY,	PAYMENTS, TREASURER'S ADVANCE VOTE. TO BE AFPROPRIATED.	PAYMENTS UNAUTHORISED IN SUSPENSE.	TOTAL.
	PREMIER—continued.	£ s. d.	£ s. d.	£ s. d.	£ s. d.
8	SECTION—HEAD OFFICE—continued.				
	Brought forward £	15,434 7 2			15,434 7 2
	MAINTENANCE AND WORKING EXPENSES (OTHER THAN				Prophet als
	SALARIF5)— B1. Subsidiary Staff Charges—	15 0 0			15 8 3
	Workers' Compensation Insurance Premiums Tea Money	$ \begin{array}{cccccccccccccccccccccccccccccccccccc$	•••••		401 18 6
	B3. Transport Expenditure— Travelling and Removal Expenses Car Hire	204 18 6			$\begin{array}{cccccccccccccccccccccccccccccccccccc$
	B4. General Expenditure— Postal and Telegraphic Services	564 14 3			564 14 3
	Cables Books, Periodicals and Papers	241 13 10			$\begin{array}{cccccccccccccccccccccccccccccccccccc$
	Maintenance of Telephonette, Dictophone, and				4 0 0
	Dictograph Telephone Systems Maintenance of Accounting Machine	5 5 0			$\begin{array}{cccccccccccccccccccccccccccccccccccc$
	Press Cuttings Laundry Charges	. 14 6 0		********	$\begin{array}{rrrrrrrrrrrrrrrrrrrrrrrrrrrrrrrrrrrr$
	Minor Expenses not elsewhere included B5. Governmental Advertising				* 8,461 1 1
		10,473 12 1			10,473 12 1
	OTHER SERVICES-				
	 C1. To meet expenditure involved in Special Reports fo Cabinet or the Premier, Empire Day, Anzac Day and Armistice Anniversary Celebrations, and to cover expenses of an Unforeseen Nature specially approved by the Premier	, y . 438 15 2 y e			438 15 2
	reciprocal arrangements between the States and also the Commonwealth in respect of free ra-		116 15 1		3,016 15 1
	facilities	t	110 15 1		
	Bureau—Rent at £1 5s. per week C5. Maintenance of Anzac Memorial Building — Contri	. 60 0 0			60 0 0
	bution towards cest of cleaning, etc C6. South African Soldiers' Association—Grant fo	. 850 0 0	15 16 10		865 16 10
	Funeral Expenses. Relief of Distress, etc	. 200 0 0			200 0 0
	Royal Commission on Pensions for Coal Miners—Print ing of Evidence		484 17 1		484 17 1
	Further Royal Commission on allegations agains Police re illicit betting —Witness Expenses		5 9 0		5 9 0
	Royal Commission on ABBCO Bread Case—Printin of Evidence Returned Sailors, Soldiers and Airmen's Imperi	g 	71 12 7		71 12 7
	League of Australia—Grant for Relief of Distre- at Christmas, 1941	38	100 0 0		100 0 0
	State Funeral of late Honorable Sir Thomas Bavi	in	113 1 0		113 1 (
	A.R.P. Equipment for Treasury Building	•••	98 19 8	~	98 19 8
	STATE WAR EFFORT CO-ORDINATION COMMITTEE— Salaries, Furniture, Equipment and Plant in connection with the establishment of Co-ordination Contr Groups at Sydney, Newcastle and Wollongon and for Expenditure incidental to the activities the State War Effort Co-ordination Committ and the Control Groups, and other Groups which	ol g, of ee	5,427 4 9		5,427 4 9
	may be established Reserve Stocks of Timber for Urgent Repair an	nd			
	Restoration Work in the event of an Emergence Expenses of Investigation relating to Evacuation	of	1,145 9 7		
	Stock and Scorched Earth Policy Establishment of Alternative Controls, Structur Alterations to Treasury Verandah and Provisio	al	524 2 11		524 2 1
	of Garages		500 0 0		500 0 (
	Council, N.S.W Emergency Petrol Supplies, Auxiliary Transport		$\begin{array}{cccccccccccccccccccccccccccccccccccc$		604 8 653 8
	A REAL PROPERTY AND A REAL	4,448 15 2	2 9,861 5 4		14,310 0
	Total, Head Office	£ 30,356 14 8	5 9,861 5 4		40,217 19
9	AND REPRESENTATIVE OF THE GOVERNMENT IN T. LEGISLATIVE COUNCIL.	не			
	SALARIES AND PAYMENTS IN THE NATURE OF SALARY- (Special) Allowance to the Representative of the Gover- ment in the Legislative Council	150 0 0 nd	0		150 0
	Representative of the Government in the Legislative Council	he	0		150 0
	Legislative coulter	1 200 0			

* For allocation of this expenditure over the Departments concerned, see page 79.

No, of Ap- propiation.	HEAD OF SERVICE.	PAYMENTS UNDER PARLIAMENTARY AUTHORITY.	PAYMENTS, TREASURER'S ADVANCE VOTE, TO BE APPROPRIATED.	PAYMENTS UNAUTHORISED IN SUSPENSE.	TOTAL.
N Did	PREMIER—continued.	£ s. d.	£ s. d.	£s, d.	£. s d.
10	Section—Leader of the Opposition. Salaries and Payments in the Nature of Salary—				
	A1. Salaries	857 0 0	11 0 7		868 0 7
	A3. Allowances	74 7 10			74 7 10
		931 7 10	11 0 7		942 8 5
	MAINTENANCE AND WORKING EXPENSES (OTHER THAN SALARIES)-				
	B1. Subsidiary Staff Charges— Workers' Compensation Insurance Premiums	0 4 7			047
	B4. General Expenditure— Minor Expenses	10 3 6			10 3 6
		10 8 1			10 8 1
	Total, Leader of the Opposition£	941 15 11	11 0 7		952 16 6
11	Section—State Governor's Establishments (including Vice-Regal Residence, "Hillview" and Execu- tive Council).			а	
	Salaries and Payments in the Nature of Salary-				
	A1. Salaries	3,635 15 3			3,635 15 3
	A2. Temporary Assistance	16 15 10			$ \begin{array}{rrrrrrrrrrrrrrrrrrrrrrrrrrrrrrrrrrrr$
	A3. Allowances	$\frac{396 \ 1 \ 10}{4,048 \ 12 \ 11}$			4,048 12 11
	MAINTENANCE AND WORKING EXPENSES (OTHER THAN Salaries)	+,0+0 12 11			
	B1. Subsidiary Staff Charges— Workers' Compensation Insurance Premiums	32 13 7			32 13 7
	B2. Expenses in Connection with Buildings— Chimney Sweeping	3 12 0			3 12 0
	B3. Transport Expenditure— Car Hire Maintenance of Motor Vehicles	$\begin{array}{ccc} 9 & 0 & 0 \\ 35 & 8 & 10 \end{array}$			$\begin{array}{ccc} 9 & 0 & 0 \\ 35 & 8 & 10 \end{array}$
	B4 General Expenditure— Postal and Telegraphic Services	88 6 9			83 6 9
	Books, Periodicals, and Papers Cables	$\begin{array}{cccccccccccccccccccccccccccccccccccc$	·····	·····	$\begin{array}{cccccccccccccccccccccccccccccccccccc$
	Freight and Cartage Fuel (Coel, Coke and Firewood)	183 10 11	••••••	······	$\begin{array}{cccccccccccccccccccccccccccccccccccc$
	Rental of Refrigerator Minor Expenses not elsewhere included	$\begin{array}{rrrrrrrrrrrrrrrrrrrrrrrrrrrrrrrrrrrr$	•••••••		$\begin{array}{rrrrrrrrrrrrrrrrrrrrrrrrrrrrrrrrrrrr$
		512 2 2			512 2 2
	Total, State Governor's Establishments, &c. £	4,560 15 1			4,560 15 1
12	Section—Office of the Director of Development and of the Migration Agreement Executive Committee.				
	Salaries and Payments in the Nature of Salary-	725 3 2			725 3 2
	MAINTENANCE AND WORKING EXPENSES (OTHER THAN SALARIES)				
	B1. Subsidiary Staff Charges— Workers' Compensation Insurance Premiums			······	0 3 7
	Total, Office of the Director of Develop- ment and of the Migration Agreement Executive Committee £				725 6 9

No. of Ap- propriation.	HEAD OF SERVICE.	PAYMENTS UNDER PARLIAMENTARY AUTHORITY,	PAYMENTS, TREASURER'S ADVANCE VOTE, TO BE APPROPRIATED.	PAYMENTS UNAUTHORISED IN SUSPENSE.	TOTAL
13	PREMIER—continued. Section—New South Wales Government Offices London (including Engineer's Branch).	£s.d.	£ s. d.	£ s. d.	£ s. d
	SALARIES AND PAYMENTS IN THE NATURE OF SALARY— A1. Salaries A2. Temporary Assistance A3. Allowances	130 18 6	294 11 5 		4,405 11 5 130 18 6 728 17 5
	MAINTENANCE AND WORKING EXPENSES (OTHER THAN Salaries)	4,970 15 11	294 11 5		5,265 7 4
	B2. Expenses in Connection with Buildings— Rent and Rates	4,095 17 4		••••••	4,095 17 4
	B3. Transport Expenditure— Travelling Expenses of Engineering Inspectors	31 5 7			31 5 7
	B4. General Expenditure— Fuel, Light, Cleaning, Exhibits, Stationery, Printing, Travelling, Audit Fee and Incidentals Retaining Fees and Expenses, Legal Advisers to the State in London	1,510 17 6		x	1,510 17 6
	the State in London				$ \begin{array}{r} 15 & 0 & 0 \\ 109 & 4 & 0 \\ \end{array} $
	OTHER SERVICES- Cl. Expenses incidental to return to Sydney of Mr.	5,762 4 5			5,762 4 5
	H. A. Bland, Official Secretary in Charge, N.S.W. Government Offices, London.	. The second s			476 19 6
	C2. Repairing damage sustained by N.S.W. Government Offices, London, in Bombing Raid	73 6 10			73 6 10
	Total, New South Wales Government Óffices in London (including En- gineer's Branch) £		294 11 5	·····	550 6 4 11,577 18 1
14	SECTION-OFFICE OF THE DEPUTY PRICES COM- MISSIONER FOR NEW SOUTH WALES.				
	SALARIES AND PAYMENTS IN THE NATURE OF SALARY— A1. Salaries A2. Temporary Assistance A3. Allowances A6. Overtime	$54 \ 15 \ 2 \\ 143 \ 4 \ 8 \\ 27 \ 12 \ 1$	71 8 3	······	$\begin{array}{rrrrrrrrrrrrrrrrrrrrrrrrrrrrrrrrrrrr$
	MAINTENANCE AND WORKING EXPENSES (OTHER THAN SALARIES)-	5,038 16 9	71 8 3		5,110 5 0
	B1. Subsidiary Staff Charges— Tea Money	38 14 3			38 14 3
	B2. Expenses in connection with Buildings— Rent Cleaning	$\begin{array}{cccccccccccccccccccccccccccccccccccc$	$\begin{array}{cccc}137&7&8\\&1&14&1\end{array}$		1,662 17 8 26 14 1
	B3. Transport Expenditure— Travelling Expenses Car Allowances	$\begin{array}{cccc}129&19&4\\3&0&8\end{array}$			$\begin{array}{rrrrrrrrrrrrrrrrrrrrrrrrrrrrrrrrrrrr$
	B4. General Expenditure— Postal and Telegraphic Services Books, Periodicals, and Papers Telephone Charges Light and Heating Stores, Stationery and Printing Furniture and Fittings Maintenance of Accounting Machines and	$\begin{array}{rrrrrrrrrrrrrrrrrrrrrrrrrrrrrrrrrrrr$	$ \begin{array}{cccccccccccccccccccccccccccccccccccc$	······	$\begin{array}{cccccccccccccccccccccccccccccccccccc$
	Typewriters Laundry Expenses Freight and Cartage Minor Expenses	$\begin{array}{ccccccc} 0 & 0 & 10 \\ 0 & 18 & 0 \\ 16 & 4 & 5 \\ 2 & 15 & 0 \end{array}$	······	······	$\begin{array}{cccccccccccccccccccccccccccccccccccc$
	Total, Office of the Deputy Prices		221 3 0		2,697 6 3
	Commissioner for New South Wales£	7,515 0 0	292 11 3		7,807 11 3

17

Stortox - Acoptron-General's Deratter. Statums avD Ayramwa is run Nature or Salasy- 26,404 7 11 20,404 7 11 A1. Salasies	No. of Ap- propriation	HEAD OF SERVICE.	PAYMENTS UNDER PARLIAMENTARY AUTHORITY.	PAYMENTS, TREASURER'S ADVANCE VOTE, TO BE APPROPRIATED.	PAYMENTS UNAUTHORISED IN SUSPENSE.	Total.
15 SECTION-AUDITOR-GENERAL'S DEPARTMENT. 20,004 7 11 20,001 11 110 20,017 10 100,017 10 100,017 10 100,017 10 100,017 10 100,017 10 100,017 10 100,017 10 100,017 10 100,017 100 </th <th>Ad</th> <th>PREMIER—continued.</th> <th>£ s. d.</th> <th>£ s. d.</th> <th>£ s. d.</th> <th>£ s. d.</th>	Ad	PREMIER—continued.	£ s. d.	£ s. d.	£ s. d.	£ s. d.
SALAINE AND PAYMENTS IS THE NATCHE OF SALARY- AL. Salation 20,404 7 11 20,404 7 11 20,404 7 11 20,404 7 11 20,404 7 11 100 15 100 0 200 5 17 3 100 0 200 5 100 0 200 5 100 0 200 5 100 0 200 5 100 0 200 5 100 10 7 3 100 5 100 0 200 5 100 0 200 5 100 0 200 10 7 3 100 10	15					
A2. Temporary Assistance 679 17 3	10	SALARIES AND PAYMENTS IN THE NATURE OF SALARY-				
A3. Allowances 100 5 8 100 0 0 290 5 3 A4. Monetary Value of Retirement Laxe 2,621 18 4 2,621 18 4 2,621 18 4 A5. Overtine 140 7 8 140 7 8 140 7 8 MAINTERANCE AND WOREDS Expresses (ormen Texts Salantas) 27,460 18 0 2,721 18 4 30,217 10 10 MAINTERANCE AND WOREDS Expresses (ormen Texts Salantas) 20 4 4 4 0 4 0 B1. Subidiary Staff Charges 20 4 4 9 4 0 4 0 4 0 B2. Expenses in connection with Buildings 968 15 0 968 15 0 968 15 0 968 15 0 B3. General Expenditors 20 11 7 211 17 211 7 211 17 211 17 211 17 211 17 211 17 211 17 211 17 211 17 211 17 211 17 211 17 211 17			and the second second			26,494 7 11
A4. Monotary Value of Retirement Leave 2,621 18 4 2,021 18 4 A5. Overtime 140 7 8 140 7 8 MANTERANCE AND WORENG EXPENSES (OTHER TRANSLARES)- 27,405 18 6 2,721 18 4 30,217 10 10 MANTERANCE AND WORENG EXPENSES (OTHER TRANSLARES)- 29 4 4 4 9 6 4 9 0 B1. Subsidiary Staff Charges 29 4 4 29 4 4 29 4 4 Weights Compension lawrance Premiums 29 4 4 4 9 6 4 9 0 B2. Expenses in connection with Buildings 168 15 0 968 15 0 968 15 0 968 15 0 B3. Transport Expenditors 21 10 7 22 11 7 22 11 7 22 11 7 22 11 7 Canned Spenses not descrive included 36 10 3 3 3 58 10 3 17 3 3 17 3 3 3 Maintenace of Accounting Machines and Trypewrites 16 3 10 3 20 11 3 6 20 11 13 6 20 11 13 6 Total, Auditor-General's Department 5 30,407 12 0 2.721 18 4 35,129 10 4 4 5 4 A6. Overtime Staff 7 9 2 11 3 81 911 13 81 911 13 81 911 16 Staff 7 8 5						
MAINTERANCE AND WORKING EXPENSES (OTHER TRANSALABLES). 27,405 18 6 2,721 18 4 30,217 16 10 MAINTERANCE AND WORKING EXPENSES (OTHER TRANSALABLES). 29 4 4 4 9 6			111 1 1 1 1 1 1 1 1 1 1 1 1 1 1 1 1 1	1		1994 E.
MANTRY AND AND WORKING EXPENSES (OTHER TAX SLARES)— B1. Sublicity Staf Charges— Worker's Compensation Insurance Promiums. Twelling Staff Charges— Worker's Compensation Insurance Promiums. B2. Expenses in connection with Buildings— Twelling Staff Charges— Postal and Tolegraphic Services 29 4 4 9 6		A6. Overtime	140 7 8			140 7 8
THAN SLARING)— B1. Subsidiary Staf Charges— Workers' Compensation Insurance Premiums 29 4 4 9 6 B2. Expenses in connection with Buildings— Rent 968 15 0 968 15 0 968 15 0 B3. Transport Expenditors— Travelling Expenses 1,782 17 3 1,782 17 3 1,782 17 3 B4. General Expenditors— Travelling Expenses 21 17 22 11 7 22 11 7 B4. General Expenditors— Travelling Expenses 21 10 3 3 58 10 3 The Statistic Statis Statistic Statistic Statistic Statistic Statistic St			27,495 18 6	2,721 18 4		30,217 16 10
Workers' Compensation Laurance Premiums 29 4 4 9 4 9 4 9 4 9 4 9 4 9 4 9 4 9 1 <		THAN SALARIES)-				
Rent 968 15 0 968 15 0 B3. Transport Expenditure— Traveling Expenditure— Traveling Expenditure— Tassing Expendence 1,782 17 3 1,782 17 3 B4. General Expenditure— Tassing Expendence 1,782 17 3 1,782 17 3 1,782 17 3 B4. General Expenditure— Tassing Expendence 21 16 2 21 16 2 21 16 2 Solos, Periodicals and Papers 21 16 2 3 1 3 3 1 3 3 Mintenance of Accounting Machines and Tright and Catage 1 3 3 1 3 3 1 3 3 Minor Expenses not elsewhere included 2,011 13 6 2,011 13 6 2,011 13 6 Controls, Auditor-General's Department 2 30,407 12 0 2,721 18 4 33,120 10 4 10 Sectron—Public Service Board.* 240 19 4 33,120 10 4 A5. Allowances 17,317 9 2 17,317 9 2 17,317 9 2 A3. Allowances 13 8 19 11 138 19 11 138 19 11 17,007 8 5 17,007 8 5 17,007 8 5 17,007 8 5 B1. Subsidiary Staff Charge— Taveling and Removal Expenses 10 8 8 10 8 8 10 8 8 Taxel Dentify Expenses 100 8 8 10 8 8 10 8 8 <th></th> <th>Workers' Compensation Insurance Premiums Tea Money</th> <th></th> <th>A CONTRACTOR OF A CONTRACTOR OF</th> <th></th> <th>$\begin{array}{rrrrrrrrrrrrrrrrrrrrrrrrrrrrrrrrrrrr$</th>		Workers' Compensation Insurance Premiums Tea Money		A CONTRACTOR OF		$\begin{array}{rrrrrrrrrrrrrrrrrrrrrrrrrrrrrrrrrrrr$
Traveling Expenses 1,782 17 3 1,782 17 3 P. General Expenditore— 21 11 7 22 11 7 Protal and Telegraphic Services 32 11 7 21 10 2 Mainty Expenses 30 10 32 11 7 Mainty Expenses 30 10 33 1 Traveling Expenses 32 11 7 Mainty Expenses 33 1 Minor Expenses not elsewhere included 4 5 4 A Statute AND Parkinsys IN THE NATCHE OF SALANY— 30,407 12 0 2,721 18 4 A. Salarice 17,317 9 2 17,317 9 2 A. Salarice 10 8 8 10 1 B. Schediary Staff Charges— 240 10 4 138 19 11 B. Schediary Staff Charges— 230 7 1 1,699 16 0 B. Schediary Staff Charges— 230 7 1 230 7 1 B. Schediary Staff Charges— 230 8 7 320 8 7 B. General Stepnditu		Rent	968 15 0			$968 \ 15 \ 0$
Postal and Telegraphic Services 32 11 7 32 11 7 32 11 7 Books, Periodicals and Papers 21 16 2 21 16 2 21 16 2 Laundry Expenses 21 16 3 3 3 58 0 10 Maintenance of Accounting Machines and Typervites 13 3 3 58 10 3 58 10 3 Protal and Catage 13 3 3 3 58 10 3 13 3 16 2 Total, Auditor-General's Department 2.901 13 6 - 2.901 13 6 2.901 13 6 Section—Public Service Boards 30,407 12 0 2.721 18 4 33,129 10 4 16 Section—Public Service Boards 17,317 9 2 17,317 9 2 Al. Salaries 17,317 9 2 17,317 9 2 17,317 9 2 Al. Notaries 14 38 19 11 138 19 11 138 19 11 17,907 8 5 - 17,697 8 5 17,697 8 5 Statures 10 8 8 10 8 8 10 8 8 10 8 8 16. Section and Telegraphic Services 16 90 16 0 1,699 16 0 1,699 16 0 17,897 8 5 - 17,697 8 5 - 16,699 16 0 1,699 16 0 18. Co		Travelling Éxpenses	1,782 17 3			1,782 17 3
Typewrites 58 10 3 13 3 3 13 3 3 Minor Expenses not elsewhere included 4 5 5 4 13 3 3 Minor Expenses not elsewhere included 4 5 5 4 13 3 3 Total, Auditor-General's Department 20,011 13 6 2,011 13 6 Total, Auditor-General's Department 20,407 12 0 2,721 18 4 33,129 10 4 SECTION—PUBLIC SERVICE BOARD.* Statures AND PAYMENTS IN THE NATURE OF SALARY— 17,317 9 2 17,317 9 2 A3. Allowances 240 19 4 240 19 4 240 19 4 240 19 4 Vorkers' Compensation Insurance Premiums 138 19 11 138 19 11 138 19 11 Vorkers' Compensation Insurance Premiums 10 8 8 10 8 8 10 8 8 Trae Money 74 7 0 74 7 0 74 7 0 230 7 1 B2. Erpenses in connection with Buildings— 10 8 8 7 320 8 7 320 8 1 10 B3. General Expenditure— 230 7 1 230 7 1 230 7 1 18 10 1 Mainterance and Removal Expenses 321 11 0 31 18 10 11 8 10 1 31 18 10 1 Maintenance and Removal Expenses 320 7 1 18 10 1 18 10 1 13 18 10 1 Mintenance and Rem		Postal and Telegraphic Services Books, Periodicals and Papers Laundry Expenses	$21 \ 16 \ 2$			$\begin{array}{cccccccccccccccccccccccccccccccccccc$
Total, Auditor-General's Department £ 30,407 12 0 2,721 18 4		Typewriters Freight and Cartage	$1 \ 3 \ 3$			1 3 3
16 SECTIONPUBLIC SERVICE BOARD.* SALARDEA AND PAYMENTS IN THE NATURE OF SALARY		Total, Auditor-General's Department	The Drug of			2,911 13 6
SALARIES AND PAYMENTS IN THE NATURE OF SALARY— 17,317 9 2 17,317 9 2 17,317 9 2 A3. Allowances 240 19 4 240 19 4 240 19 4 240 19 4 A6. Overtime 138 19 11 138 19 11 138 19 11 138 19 11 IT,697 8 5 17,697 8 5 17,697 8 5 17,697 8 5 MAINTENANCE AND WORKING EXPENSES (OTHER THAN SALARIES)— 10 8 8 10 8 8 10 8 8 B1. Subsidiary Staft Charges— 10 8 8 10 8 8 10 8 8 10 8 8 Workers' Compensation Insurance Premiums 10 8 8 10 8 8 10 8 8 10 8 8 Tarea Money 74 7 0 230 7 1 230 7 1 230 7 1 230 7 1 B2. Expenses in connection with Buildings— 1,699 16 0 11 8 0 11 8 0 11 8 0 B3. Transport Expenditure— 230 7 1 230 7 1 230 7 1 12 11 1 13 11 10 B4. General Expenditure— 320 8 7 320 8 7 320 8 7 13 11 10 Maintenance and Repairs to Office Equipment 11 8 6 11 8 6 11 18 10 11 18 10 Moner Expenses net elsewhere included 18 10 1 11 18 10 1 18 10 1 18 10 1	1.6					
A1. Salaries 17,317 9 2 17,317 9 2 A3. Allowances 240 19 4 240 19 4 240 19 4 A6. Overtime 138 19 11 138 19 11 138 19 11 A6. Overtime 138 19 11 138 19 11 138 19 11 MAINTENANCE AND WORKING EXPENSES (OTHER THAN SALARIES) 10 8 8 17,697 8 5 17,697 8 5 B1. Subsidiary Staff Charges 10 8 8 10 8 8 10 8 8 10 8 8 10 8 8 10 8 8 10 8 8 10 10 8 10 10 8 10 9 16 0 10 <th>10</th> <th>and the second sec</th> <th></th> <th></th> <th></th> <th></th>	10	and the second sec				
A6. Overtime 138 19 11		A1. Salaries	17,317 9 2			17,317 9 2
MAINTENANCE AND WORKING EXPENSES (OTHER THAN SALARIES)— 17,697 8 5 17,697 8 5 B1. Subsidiary Staff Charges— Workers' Compensation Insurance Premiums 10 8 8 8 10 8 8 Tee Money 74 7 0 74 7 0 B2. Expenses in connection with Buildings— Rent and Cleaning 1,699 16 0 1,699 16 0 B3. Transport Expenditure— Travelling and Removal Expenses 230 7 1 230 7 1 B4. General Expenditure— Travelling and Removal Expenses 320 8 7 320 8 7 B4. General Expenditure— Travelling and Removal Expenses 320 8 7 320 8 7 B4. General Expenditure— Postal and Telegraphic Services 320 8 7 320 8 7 B4. General Expenditure— Removal configures 311 10 311 10 321 1 Maintenance and Repairs to Office Equipment 11 8 6 311 2 11 41 2 11 Minor Expenses not elsewhere included 18 10 1 18 10 1 18 10 1 OTHER SERVICE— Removal of Office from Government Savings Bank Building to 19 O'Connell Street 155 0 0 155 0 2794 13 7 155 0 0 2,949 13 7						
MAINTENANCE AND WORKING EXPENSES (OTHER THAN SALARIES)— 10 8 8 10 8 8 BI. Subsidiary Staff Charges— Workers' Compensation Insurance Premiums 10 8 8 10 8 8 Tea Money 74 7 0 74 7 0 74 7 0 B2. Expenses in connection with Buildings— 1,699 16 0 1,699 16 0 1,699 16 0 B3. Transport Expenditure— 10 8 8 230 7 1 230 7 1 Travelling and Removal Expenses 230 7 1 230 8 7 B4. General Expenditure— 320 8 7 33 11 10 Maintenace and Repairs to Office Equipment 11 8 6 11 8 6 Image: Provide Expenses 331 1 10 33 11 10 Maintenace and Repairs to Office Equipment 14 12 11 391 2 11 Image: Provide Expenses not elsewhere included 18 10 1 11 8 10 1 OTHER SERVICE— Removal of Office from Government Savings Bank 155 0 0 155 0 Building to 19 O'Connell Street 155 0 0 2,949 13 7						
SALARTS) B1. Subsidiary Staff Charges 10 8 8 10 8 8 10 8 8 Workers' Compensation Insurance Premiums 10 8 8 74 7 0 70 74 7 0 B2. Expenses in connection with Buildings Rent and Cleaning 1,699 16 0 1,699 16 0 1,699 16 0 B3. Transport Expenditure Travelling and Removal Expenses 230 7 1 230 7 1 230 7 1 B4. General Expenditure 78 00, 8, Periodicals and Papers 320 8 7 320 8 7 33 11 10 Maintenance and Repairs to Office Equipment 11 8 6 11 8 6 31 1 2 11 391 2 11 Minor Expenses not elsewhere included 18 10 1 18 10 1 18 10 1 18 10 1 OTHER SERVICE Removal of Office from Government Savings Bank 155 0 0 2,794 13 7 155 0 0 2,949 13 7						
Workers' Compensation Insurance Premiums 10 8 8 10 8 8 Tea Money Tea Money 74 7 0 74 7 0 B2. Expenses in connection with Buildings— 1,609 16 0 1,609 16 0 B3. Transport Expenditure— Travelling and Removal Expenses 230 7 1 230 7 1 B4. General Expenditure— Postal and Telegraphic Services 320 8 7 33 11 0 Maintenance and Repairs to Office Equipment 11 8 6 11 8 6 Fees to Examiners. 391 2 11 391 2 11 Laundry Expenses not elsewhere included 18 10 18 10 18 OTHER SERVICE— Removal of Office from Government Savings Bank Building to 19 0'Connell Street 155 0 155 0 2,949 13 7 Dottel Public Service Read 0 20 0 0 1055 0 2,949 13 7 Dottel Public Service Read		SALARIES)-				
Rent and Cleaning 1,699 16 0 1,699 16 0 1,699 16 0 B3. Transport Expenditure— Travelling and Removal Expenses 230 7 1 230 7 1 B4. General Expenditure— 320 8 7		Workers' Compensation Insurance Premiums				
Travelling and Removal Expenses 230 7 1		Rent and Cleaning	1,699 16 0			1,699 16 0
Postal and Telegraphic Services 320 8 7 320 8 7 Books, Periodicals and Papers 33 11 10 33 11 10 Maintenance and Repairs to Office Equipment 11 8 6 31 1 10 Fees to Examiners 391 2 11 11 8 6 Laundry Expenses 4 12 11 11 8 10 1 Minor Expenses not elsewhere included 18 10 1 18 10 1 OTHER SERVICE 155 0 0 155 0 Removal of Office from Government Savings Bank 155 0 0 155 0 Wilding to 19 O'Connell Street 155 0 0 155 0 Total Public Service Record 10 402 0 0 155 0 0 2,949 13 7		Travelling and Removal Expenses	230 7 1			230 7 1
OTHER SERVICE— Removal of Office from Government Savings Bank Building to 19 O'Connell Street		Postal and Telegraphic Services Books, Periodicals and Papers Maintenance and Repairs to Office Equipment Fees to Examiners Laundry Expenses.	$\begin{array}{cccccccccccccccccccccccccccccccccccc$	······	······	$\begin{array}{cccccccccccccccccccccccccccccccccccc$
2,794 13 7 155 0 0 2,949 13 7		OTHER SERVICE- Removal of Office from Government Savings Bank				
Total Dublia Service Deced						
		Total, Public Service Board£	2003 200 - 4			
TOTAL, PREMIER£ 106,432 12 10 13,336 6 11 119,768 19 9		Total, Premier£	106,432 12 10	13,336 6 11		119,768 19 9

• Salaries of Members of Board provided under "Special Appropriations," see page 75.

18

No. of Ap- propriation,	HEAD OF SERVICE.	PAYMENTS UNDER PARLIAMENTARY AUTHORITY.	PAYMENTS, TREASURER'S ADVANCE VOTE, TO BE APPROPRIATED.	PAYMENTS UNAUTHORISED IN SUSPENSE.	TOTAL.
	MINISTER FOR TRANSPORT.	£ s. d.	£ s. d.	£ s. d.	£ s. d.
17	SECTION—HEAD OFFICE.				
11	SALARIES AND PAYMENTS IN THE NATURE OF SALARY-		and the second	and a print to be	Same A sea
	A1. Salaries	$5,214 \ 10 \ 9 \\ 117 \ 19 \ 4$			$5,214 \ 10 \ 9 \\ 117 \ 19 \ 4$
	A3. Allowances A6. Overtime	25 0 0	$45 \ 16 \ 3$		70 16 3
		5,357 10 1	45 16 3		5,403 6 4
	MAINTENANCE AND WORKING EXPENSES (OTHER THAN				
	SALARIES) B1. Subsidiary Staff Charges	4 11 6			4 11 6
	Workers' Compensation Insurance Premiums Tea Money	35 19 0			$35 \ 19 \ 0$
	B3. Subsistence and Transport Expenditure Travelling Expenses	22 10 8			22 10 8
	B4. General Expenditure- Postal and Telegraphic Services	$\begin{array}{ccc} 80 & 0 & 0 \\ 12 & 0 & 0 \end{array}$	$\begin{array}{cccc} 25 & 0 & 0 \\ 0 & 16 & 2 \end{array}$		$\begin{array}{cccc} 105 & 0 & 0 \\ 12 & 16 & 2 \end{array}$
	Books, Periodicals and Papers Laundry		$ \begin{array}{cccccccccccccccccccccccccccccccccccc$		$ \begin{array}{cccccccccccccccccccccccccccccccccccc$
	Minor Expenses not elsewhere included			······	185 4 7
	OTHER SERVICES-				
	C1. To meet expenditure involved in Minor Concessions to Incapacitated Returned Soldiers	4,000 0 0	248 19 10		4,248 19 10
	C2. To meet cost of Rail, Tram and Omnibus Concessions to Totally Blinded and Incapacitated Soldiers	53,920 4 0			53,920 4 0
	C3. Purchase of Motor Lorries for use as Producer Gas Demonstration Units and Cost of Installation of Units	256 6 6			256 6 6
	C4. To meet cost of printing Rule Books for N.S.W. Railway and Tramway and Motor Omnibus and Road Transport Employees Hospital Fund				137 9 2
	Bonus for suggestion re Rail Warrants		$ \begin{array}{cccccccccccccccccccccccccccccccccccc$		$\begin{array}{ccc}1&1&0\\37&11&0\end{array}$
	Expenses of removal to A.P.A. Chambers	58,313 19 8	287 11 10		58,601 11 6
	Total, Head Office				64,190 2 5
18	Section—Emergency Supply and Emergency				
18	TRANSPORT. SALARIES AND PAYMENTS IN THE NATURE OF SALARIES—				
	A1. Salaries	$\begin{array}{cccccccccccccccccccccccccccccccccccc$			$\begin{array}{rrrrrrrrrrrrrrrrrrrrrrrrrrrrrrrrrrrr$
	A3. Allowance A6. Overtime	. 200 0 0			$\begin{array}{cccccccccccccccccccccccccccccccccccc$
	A6. Overtime	1,634 4 10			1,634 4 10
	MAINTENANCE AND WORKING EXPENSES (OTHER THAN SALARIES)		_		Contraction of the
	B1. Subsidiary Staff Charges— Tea Money	5 1 0			5 1 0
	B2. Expenses in Connection with Buildings- Rent				144 0 0
	Alterations	0 11 0			9 11 0
	B3. Transport Expenditure— Travelling Expenses	1 0 10)		1 0 10
	B4. General Expenditure— Postal and Telegraphic Services	322 3 11 5 16 4			$\begin{array}{cccccccccccccccccccccccccccccccccccc$
	Laundry Expenses Electricity Services performed by N.S.W. Traders Protectio	11 9 7			11 9 7
	Association—Despatch of Circulars re Emer	r-	3		26 6 6
	gency Supply Scheme Minor Expenses not elswere included				67 2 1
	Ommer Support	£ 592 11 \$	3		592 11 3
	OTHER SERVICES— C1. To meet half cost of, Payment of Interest, Ban charges and other expenses in the provision of financial accommodation, Storage Charges, In				
	in connection with the Emergency Supply Schem C2. To meet payment of Medical Examination, Insur	es ne 3,195 7 (3		3,195 7 6
	ance Premiums and other expenses in respect of training Emergency Lorry Drivers	D1			66 1 6
	C3. To meet cost of Installation of Producer Gas Unit on Government Vehicles	ts File Plu)	19,112 8 10
	Emergency Supply Scheme—Provision of Specie Storages of Essential Goods at Selected Centres in	al			
	N.S.W.		1,704 13 8		1,704 13 8
		£ 10,673 12 10	0 13,404 18 8	3	24,078 11 6
	Total, Emergency Supply and Emergency Transport	£ 12,900 8 1	1 13,404 18 8	3	26,305 7 7
	TOTAL, MINISTER FOR TRANSPORT	£ 76,728 19 1	0 13,766 10 5	2	90,495 10 0
L		-		A PARTY AND A PART	

No. of Ap- propriation.	HEAD OF SERVICE.	PAYMENTS UNDER PARLIAMENTARY AUTHORITY.	PAYMENTS, TREASURER'S ADVANCE VOTE, TO BE APPROPRIATED.	PAYMENTS UNAUTHORISED IN SUSPENSE.	TOTAL.
	MINISTER FOR NATIONAL EMERGENCY SERVICES.	£ s. d.	£ s. d.	£ s. d.	£ s. d.
	Salaries and Payments in the Nature of Salary-		6 400 0 0		11,126 2 7
	A1. Salaries	4,487 12 10	6,638 9 9		50 4 6
	A2. Temporary Assistance	25 4 10	24 19 8		879 15 0
	A3. Allowances	775 1 3	$\begin{array}{cccccccccccccccccccccccccccccccccccc$		3,097 3 0
	- A6. Overtime£	100 0 0 5,387 18 11	9,765 6 2		15,153 5 1
	MAINTENANCE AND WORKING EXPENSES (OTHER THAN SALARIES)				
	B1. Subsidiary Staff Charges— Workers' Compensation Insurance Premiums Tea Money	$\begin{array}{rrrrrrrrrrrrrrrrrrrrrrrrrrrrrrrrrrrr$	$\begin{array}{cccccccccccccccccccccccccccccccccccc$		$\begin{array}{rrrrrrrrrrrrrrrrrrrrrrrrrrrrrrrrrrrr$
	B3. Subsistence and Transport Expenditure— Travelling and Removal Expenses Out of Pocket Expenses—Honorary Instructors Hire of Motor Vehicles	$\begin{array}{rrrrrrrrrrrrrrrrrrrrrrrrrrrrrrrrrrrr$		••••••	$\begin{array}{rrrrrrrrrrrrrrrrrrrrrrrrrrrrrrrrrrrr$
	Maintenance and Running Expenses of Motor Vehicles				275 0 3
	B4. General Expenditure— Postal and Telegraphic Services Books, Periodicals and Papers	1,103 6 0 86 10 9			1,103 6 0 86 10 9
	Freight and Cartage Laundry Expenses	$\begin{array}{cccccccccccccccccccccccccccccccccccc$			$\begin{array}{cccc} 755 & 7 & 9 \\ 175 & 17 & 10 \end{array}$
	Administrative Expenses of Chief Wardens Administrative Expenses of Committees	4,000 0 0	1,444 16 5		$5,444 \ 16 \ 5 \\ 48 \ 6 \ 11$
	Purchase of Maps, Helios, etc Minor Expenses not elsewhere included	$\begin{array}{cccccccccccccccccccccccccccccccccccc$			$\begin{array}{cccc} 66 & 18 & 8 \\ 191 & 0 & 3 \end{array}$
	Removal of Furniture		20 3 5		20 3 5
	£	9,241 1 1	4,594 5 3		
	OTHER SERVICES— C1. Cost of Precautionary Measures prior to and during the state of War in Australia	23,000 0 0	3,804 7 8		26,804 7 8
	C2. Materials for Public Shelters, Public Buildings, Hospitals, Schools, etc.				38,400 19 6
	C3. Arm Bands and Badges and Bars for Badges	1,500 0 0			1,500 0 0
	C4. Women's Australian National Services—Grant to meet Expenses				550 0 0
	C5. Parade of National Emergency Services Personnel	24 13 2			24 13 2
	C6. Air Raid Shelters at Government House	277 0 0			277 0 0
	C7. Preparation of building for storage of Reserve Equipment	308 19 5			308 19 5
	C8. Demolition of Chimneys at the Mint and Other Sites C10. Special Assistance to Chief Warden—City of	21 0 0			21 0 0
	Sydney	150 1 2			150 1 2
	C11. Erection of Temporary Warden's Post				39 12 4
	Purchase of Sedan Car with Gas Producer Unit. Special Expenditure for the Organisation and Control of Protective Measures for the Civi	••••••	364 0 0	•••••••	364 0 0
	Control of Protective Measures for the Civil Population— Expenditure by National Emergency Services Department Expenditure by Public Works Department	3	2,601 7 8	296,223 13 8 185,854 16 11	298,825 1 4 185,854 16 11
	4	64,272 5 7	6,769 15 4	482,078 10 7	553,120 11 6
	Total, Minister for National Emergency Services	and the second	21,129 6 9	482,078 10 7	582,109 2 11

-d-

20

No. of Ap- propriation	HEAD OF SERVICE.	PAYMENTS UNDER PARLIAMENTARY AUTHORITY.	PAYMENTS, TREASURER'S ADVANCE VOTE, TO BE APPROPRIATED,	PAYMENTS UAUTHORISED IN SUSPENSE.	TOTAL.
	COLONIAL SECRETARY.	£ s. d.	£ s. d.		
20	SECTION-HEAD OFFICE.*	a si ui	£ s. d.	£ s. d.	£ s.d.
	SALARIES AND PAYMENTS IN THE NATURE OF SALARY				
	A3. Allowances	000 10 0	96 10 9		18,406 2 10
	A4. Officers on Retirement Leave A6. Overtime	594 0 0			$\begin{array}{cccccccccccccccccccccccccccccccccccc$
					69 16 3
	MAINTENANCE AND WORKING EXPENSES (OTHER THAN	19,876 6 10	96 10 9	*******	19,972 17 7
	B1. Subsidiary Staff Charges-				
	Tea Money B3. Transport Expenditure—	63 15 0			63 15 0
	Travelling and Removal Expenses B4. General Expenditure—	186 10 9			186 10 9
	Postal and Telegraphic Services	489 8 6			489 8 6
	Books, Periodicals, and Papers Maintenance of Office Accounting Machines and	75 3 2			75 3 2
	Dictophones Laundry Expenses	$\begin{array}{rrrrrrrrrrrrrrrrrrrrrrrrrrrrrrrrrrrr$			$\begin{array}{cccc} 37 & 0 & 2 \\ 12 & 19 & 6 \end{array}$
	Minor Expenses not elsewhere included	3 2 4			3 2 4
	OTHER SERVICES-	867 19 5			867 19 5
	C1. Royal Society for the Prevention of Cruelty to Animals—Grant	100 0 0			100 0 0
	1909)	128,284 0 0	3,361 0 0		
	Expenses in connection with the Control and		0,001 0 0	•••••	131,645 0 0
	Grant to Australian Hospitality Women's Service	6 4 8			6 4 8
	Association for the erection of a Hospital Hut, Queen's Square		664 0 0		001 0 0
		128,390 4 8	4,025 0 0		
	Total, Head Office£		4,121 10 9		132,415 4 8
					153,256 1 8
21	SECTION-FISHERIES AND GAME.				전에서 이것
	SALARIES AND PAYMENTS IN THE NATURE OF SALARY- Al. Salaries	14.336 4 8	404 16 5		
	A2. Temporary Assistance A3. Allowances	$\begin{array}{cccccccccccccccccccccccccccccccccccc$	494 16 5		$\begin{array}{cccccccccccccccccccccccccccccccccccc$
		14,765 9 5	404 10 5		422 19 3
	MAINTENANCE AND WORKING EXPENSES (OTHER THAN	14,705 5 5	$-494 \ 16 \ 5$		
	SALARIES)— B1. Subsidiary Staff Charges—				
	Workers' Compensation Insurance Premiums Tea Money	$ \begin{array}{ccccccccccccccccccccccccccccccccccc$			97 5 1
	B2. Expenses in connection with Buildings— Rents				7 4 6
	B3. Transport Expenditure— Travelling and Removal Expenses	6 14 0			6 14 0
	Maintenance of Motor Vehicles and Launches (Fuel only)	1,016 6 0			1,016 6 0
	Hire of Launches B4. General Expenditure	$\begin{array}{cccc} 611 & 3 & 5 \\ 9 & 12 & 0 \end{array}$		••••••	$ \begin{array}{cccccccccccccccccccccccccccccccccccc$
	Postal and Telegraphic Services Books, Periodicals and Papers	318 13 7			318 13 7
	Freight and Cartage	$\begin{array}{c ccccccccccccccccccccccccccccccccccc$			$\begin{array}{c} 9 & 17 & 8 \\ 116 & 3 & 1 \end{array}$
	Plant and Equipment	85 17 9	•••••		85 17 9
	Sheds, Hatcheries, etc	$\begin{array}{ccccccccc} 478 & 9 & 10 \\ 27 & 17 & 4 \end{array}$			$\begin{array}{cccc} 478 & 9 & 10 \\ 27 & 17 & 4 \end{array}$
	Supply of Helios Minor Expenses not elsewhere included	$\begin{array}{c ccccccccccccccccccccccccccccccccccc$			$\begin{array}{cccccccccccccccccccccccccccccccccccc$
	OTHER SERVICES-	2,833 14 8	•••••••		2,833 14 8
	Cl. Purchase of Trout Ova	16 11 4			16 11 4
	C2. Issue of Complimentary Trout Licenses to Consuls C3. Purchase of Utility Trucks, Launches and Engines	$\begin{array}{cccc} 0 & 15 & 0 \\ 2,905 & 19 & 2 \end{array}$			$\begin{array}{cccccccccccccccccccccccccccccccccccc$
	C4. Purchase of Skiffs and Punts	$\begin{array}{cccc} 42 & 0 & 0 \\ 70 & 0 & 0 \end{array}$	108 4 7		$\begin{array}{c ccccccccccccccccccccccccccccccccccc$
	Co. Grant to Oyster Lessees at Tilligerry Creek, Port Stephens	26 10 0			26 10 0
	C7. Expenses Incurred by Council for Scientific and In- dustrial Research, Marine Section, in connection				2010 0
	with Investigations associated with the Oyster Industry	78 14 0			78.14.0
		3,140 9 6	108 4 7	••••••	78 14 0
	Total, Fisheries and Game£	20,739 13 7		********	3,248 14 1 21 342 14 7
1	* Salary of President, Boar of Fire Commissioners of N.S.	The second	Company and the second	•••••	21,342 14 7

* Salary of President, Boar of Fire Commissioners of N.S.W., partly provided under Special Appropriation, see page 75.

SILARIES AND HAVERENTS IN THE NATURE OF SALARY— Al. Salaries Al. Salaries Stateme 318 17 1 Al. Salaries 318 17 1 318 17 1 318 17 1 Al. Mowances 1,130 16 7 1,130 16 7 1,130 16 7 MAINTENANCE AND WORKING EXPENSES (OTHER THAX 9,854 9 6 363 5 1 10,217 14 7 MAINTENANCE AND WORKING EXPENSES (OTHER THAX 9,854 9 6 363 5 1 10,217 14 7 MAINTENANCE AND WORKING EXPENSES (OTHER THAX 9,854 9 6 363 5 1 10,217 14 7 Workers' Compensation Insurance Premiums 441 1 0 441 1 0 10,217 14 7 Workers' Compensation Insurance Premiums 441 1 0 6 708 19 2 5 8 0 5 8 0 B2. Expenses in Connection with Buildings— 51 6 2 51 6 2 5 1 6 2 5 1 6 2 Transport Expenditure— 1,962 17 3 1,962 17 3 1,962 17 3 1,962 17 3 Maintenance of Motor Vehicles, Launches and Stationery Engines (Fuel only). 1,233 11 10 1,233 11 10 1,233 11 10 1,233 11 10 Stationery Engines (Fuel only). 2,309 3 1 8 23,993 1 8 23,993 1 8 23,993 1 8 23,993 1 8 23,993 1 8 23,993 1 8 23,	No. of Ap- propriation.	HEAD OF SERVICE.	PAYMENTS UNDER PARLIAMENTARY AUTHORITY.	PAYMENTS, TREASURER'S ADVANCE VOTE, TO BE APPROPRIATED.	PAYMENTS UNAUTHORISED IN SUSPENSE.	TOTAL.
SAL Solution Law Payments in the National Action Constrained and Parliamentary Electronics and Electronics Actional Constrained Parliamentary Electronics and Electronic Actional Actionate Actionate Actionate Actional Actional Actional Actional Actiona		COLONIAL SECRETARY—continued.	£ s. d.	£ s. d.	£ s. d.	£ s. d.
A. Statics 2,569 13 0 La Payabe from special Appropriation under 1012, and amending Acts (see page 75) 2,559 13 0 MultyTetAsce, SND WORKING Extenses (Gramme Trans Bit, Sabeling 2,559 13 0 MultyTetAsce, SND WORKING Extenses (Gramme Trans Bit, Sabeling 17 14 7 Bit, Sabeling 211 17 2 Bit, Sabeling 211 17 2 Posting 238 10 5 Posting 248 10 6 Posting 248 10		SECTION-OFFICE OF THE ELECTORAL COMMISSIONER.		and the second	and the state	
Loss Payala from Special Appropriations and 1012 and annualing Acta (see page 75)						
Mainternance Animalies Community Animalies <thcommunity< th=""></thcommunity<>		Less Payable from Special Appropriations under Parliamentary Electorates and Elections Act.				2,559 13 0
MASTERANCE AND WORKTO EXPENSES (OTURE THAN NAMED		1912, and amending Acts (see page 75)	2,559 13 0			2,559 13 0
20 Address Composition Lemmance Framium 17 14 7		£				
B. Stabilizy Staff Charges— Worker's Compression Insurance Premiums Pat. General Exceptions Postal and Telegraphic Services Postal Appropriations under Parliamentary Electories and Elections Act Postal and anending Acts (see page 75) Postal and Postal Appropriations under Parliamentary Electories and Elections Act Postal and anending Acts (see page 75) Postal Appropriations under Parliamentary Electories and Elections Act Parliamentary Electories Services Postal Appropriations under Parliamentary Electories Services Postal Appropriations under Parliamentary Electories Services Postal and anending Acts (see page 76) Postal Appropriation and Parling Postal and anending Acts (see page 76) Postal and anending Acts (see page 76) Postal and anending Acts (see page 76) Postal and Parling Postal and Parling		MAINTENANCE AND WORKING EXPENSES (OTHER THAN SALARIES)-				Sugar Ser ()
21 17 2 271 17 2 21 17 2 33 3 6 343 3 6 23 33 6 33 6 343 3 6 343 3 6 343 3 6 343 3 6 343 3 6 343 3 6 343 3 6 343 3 6 343 3 6 343 3 6 343 3 6 343 3 6 343 3 6 343 6 <td< td=""><td></td><td>B1. Subsidiary Staff Charges— Workers' Compensation Insurance Premiums B2. Expenses in connection with Buildings—</td><td></td><td></td><td></td><td></td></td<>		B1. Subsidiary Staff Charges— Workers' Compensation Insurance Premiums B2. Expenses in connection with Buildings—				
Printing 238 10 5 238 10 5 248 10 5 248 10 5 By Elections 133 4 9 313 6 313 6 313 6 Composition 133 6 133 6 133 6 133 6 133 6 Minor Expenses not elsewhere included 241 15 2 133 12 2 Lest Payable from Special Appropriations under Parliamentary Electorates and Elections Act 1,335 12 2 1,335 12 2 Ormes Stavron- 2 2 1,335 12 2 1,335 12 2 Ormes Stavron- 2 2 1,335 12 2 1,335 12 2 Ormes Stavron- 2 2 1,335 12 2 1,335 12 2 Ormes Stavron- 2 2 1,335 12 2 1,335 12 2 Ormes Stavron- 2 2 2,652 16 0 2,652 16 0 Less Payable from Special Appropriations under Parliamentary Electorates and Elections Act 1,335 12 2 1,335 12 2 2 Sectros-Aborenores Weires Real Act		D4. General Expenditure-		······································		$365 \ 14 \ 0$
Stores, Statunger, Formitre, etc. 3 13 6 3 13 6 Difference 3 13 6 3 13 6 Minor Expenses and elsewhere included 3 13 6 4 13 2 Lass Payable from Special Appropriations under Parliamentary Electories and Elections Act, 1912, and amending Acts (see page 73) 1,335 12 2 1,335 12 2 Ornez Staron 2 1,335 12 2 1,335 12 2 1,335 12 2 Ornez Staron 2 2,652 16 0 2,652 16 0 2,652 16 0 Less Payable from Special Appropriations under Parliamentary Electorate and Elections Act, 1912, and amending Acts (see page 75) 2,652 16 0 2,652 16 0 Zes Reavon 2 5 2,652 16 0 2,652 16 0 At Mission Acts, Office of the Electoral Commissioner 5 318 17 1 318 17 1 At Allowances 318 17 1 318 17 1 318 16 1 318 17 1 At Allowances 318 17 1 318 17 1 318 16 1 318 17 1 At Allowances 318 17 1 318 16 1 318 17 1 318 16 1 At Allowances 1,130 16 7 318 17 1 318 16 1 318 17 1 At Allowances 1,130 16 7 318 17 1 318 17 1 318 17 1 <		Printing	$248 \ 16 \ 5$		and a second	$248 \ 16 \ 5$
Imponent 49 3 6 40 3 6 Misor Expresses not cleaviner methoded		Stores, Stationery, Furniture, etc.	3 13 6		and the second	
22 Status asy Parkers is the Same 38 14 9		Telephones			a construction of the second se	17.15
Less Payable from Special Appropriations under Parliamentary Electorates and Elections Act, 1912, and amending Acts (see page 76) 1,335 12 2 1,335 12 2 Ormen Survey 2 2 1,335 12 2 1,335 12 2 Ormen Survey 2 2 1,335 12 2 1,335 12 2 Ormen Survey 2 2 1,335 12 2 1,335 12 2 Ormen Survey 2 2 2 1,335 12 2 Ormen Survey 2 2 2 2 2 Other Special Appropriations under Parlamentary Electorates and Elections Act, 1912, and amending Acts (see page 75) 2 2 2 2 Survey 7 3 2 2 2 2 2 Survey 7 3 3 3 3 3 3 3 Survey 8 5 1 3 <td></td> <td>Electricity</td> <td>18 14 9</td> <td>••••••</td> <td></td> <td>18 14 9</td>		Electricity	18 14 9	••••••		18 14 9
Less Payable from Special Appropriations under 1912, and amending Acts (see page 75) 1,335 12 2 1,335 12 2 OFRER SERVICE						
OTHER SERVICE - C2. General Election 2		Parliamentary Electorates and Elections Act				
OPTRE SERVICE 2.4652 16 0		e				
Less Payable from Special Appropriations under Parliamentary Electorates and Elections Act, 1912, and amending Acts (see page 75) 2,652 16 0		C2. General Election				
22 SECTION ABORIGINES WELFARE BOARD. SALARIES AND PAYMENTS IN THE NATURE OF SALARY- Al. Salaries 8404 15 10 363 5 1		Less Payable from Special Appropriations under Parliamentary Electorates and Elections Act	2,652 16 0			
SILARIES AND HAVERENTS IN THE NATURE OF SALARY— Al. Salaries Al. Salaries Stateme 318 17 1 Al. Salaries 318 17 1 318 17 1 318 17 1 Al. Mowances 1,130 16 7 1,130 16 7 1,130 16 7 MAINTENANCE AND WORKING EXPENSES (OTHER THAX 9,854 9 6 363 5 1 10,217 14 7 MAINTENANCE AND WORKING EXPENSES (OTHER THAX 9,854 9 6 363 5 1 10,217 14 7 MAINTENANCE AND WORKING EXPENSES (OTHER THAX 9,854 9 6 363 5 1 10,217 14 7 Workers' Compensation Insurance Premiums 441 1 0 441 1 0 10,217 14 7 Workers' Compensation Insurance Premiums 441 1 0 6 708 19 2 5 8 0 5 8 0 B2. Expenses in Connection with Buildings— 51 6 2 51 6 2 5 1 6 2 5 1 6 2 Transport Expenditure— 1,962 17 3 1,962 17 3 1,962 17 3 1,962 17 3 Maintenance of Motor Vehicles, Launches and Stationery Engines (Fuel only). 1,233 11 10 1,233 11 10 1,233 11 10 1,233 11 10 Stationery Engines (Fuel only). 2,309 3 1 8 23,993 1 8 23,993 1 8 23,993 1 8 23,993 1 8 23,993 1 8 23,993 1 8 23,		Total, Office of the Electoral Commissioner£				
A2. Temporary Assistance 318 17 1 305 5 1 305 5 1 318 17 1 A3. Allowances 1,130 16 7	22	SALARIES AND PAYMENTS IN THE NATURE OF SALARY-				
MARTERANCE AND WORKING EXPENSES (OTHER THAN SAMARTES)— 1000000000000000000000000000000000000		A2. Temporary Assistance	318 17 1			318 17 1
B1. Subsidiary Staff Charges— Workers Compensation Insurance Premiums 441 1 0 5 8 0		MAINTENANCE AND WORKING EXPENSES (OTHER THAN-	9,854 9 6	363 5 1		10,217 14 7
B. Expenses in Connection with Buildings— Rent 51 6 2 51 6 2 Rent Erections and Additions to Buildings and Acquire- ment of Property 6.798 19 2 6.798 19 2 B. Transport Expenditure— Tarvelling and Removations to Buildings. 1,962 17 3 1,962 17 3 B. Transport Expenditure— Tarvelling and Removations to Staff and Aborigines 1,233 11 10 1,233 11 1 B. General Expenditure— Postal and Telegraphic Services 351 16 2 351 16 2 Treatment Room Expenses of Escorts 1,204 7 9 351 16 2 Treatment Room Expenses, Drugs, Etc., and Dental Services to Aborigines on Stations and Reserves 698 7 698 7 2019 8 2019 8 2019 8 933 5 6 2019 8 2019 8 2019 8 2019 8 2019 8 2019 8 2019 8 2019 8 2019 8 2019 8 2019 8 2019 8		B1. Subsidiary Staff Charges— Workers' Compensation Insurance Premiums Tea Money	Contraction of the second		And the state of t	
ment of Property 6,798 19 2 Repairs and Renovations to Buildings 1,962 17 3 B3. Transport Expenditure— 1,962 17 3 Travelling and Removal Expenses 1,974 11 1 Maintenance of Motor Vehicles, Launches and Stationery Engines (Fuel only) 1,974 11 1 Fares of Aborigines and Expenses of Escorts 1,233 11 10 Pares of Aborigines and Expenses of Escorts 1,204 7 9 Postal and Telegraphic Services 351 16 2 Provision of Rations for Staff and Aborigines 23,993 1 8 Treatment Room Expenses, Drugs, Etc., and Dental Services to Aborigines on Stations and Reserves 698 0 7 Other Maintenance Charges not elsewhere included Purchase of Live Stock 698 0 7 Preight and Cartage 1,447 1 5 Minor Expenses of Aborigines 1,447 1 5 Minor Expenses of Chevrolet Utility Truck—Aboriginal Station, Roseby Park 190 0 0 190 0 0 44,451 18 9 190 0 0 190 0 0 44,641 18 9		Tent	$51 \ 6 \ 2$			
B3. Transport Expenditure— Travelling and Removal Expenses 1,962 17 3 1,962 17 3 Maintenance of Motor Vehicles, Launches and Stationery Engines (Fuel only). 1,974 11 1 1 Fares of Aborigines and Expenses of Escorts 1,233 11 10 1,233 11 10 Fares of Aborigines and Telegraphic Services 351 16 2 1,204 7 9 Postal and Telegraphic Services to Aborigines on Stations and Beserves 351 16 2 351 16 2 Other Maintenance Charges not elsewhere included Purchase of Live Stock 698 0 7 698 0 7 Plant and Equipment 933 5 6 2,019 8 5 2,019 8 5 Minor Expenses of Aborigines 1,013 17 7 1,013 17 7 Minor Expenses of Aborigines 9 16 0 9 16 0 9 16 0 B. Brial Expenses of Chevrolet Utility Truck—Aboriginal Station, Roseby Park 190 0 0 190 0 0		ment of Property				6,798 19 2
Maintenance of Motor Vehicles, Launches and Stationery Engines (Fuel only)		D3. Hansport Expenditure		••••••		1,962 17 3
B4. General Expenditure— Postal and Telegraphic Services 1,204 7 9 1,204 7 9 B4. General Expenditure— Provision of Rations for Staff and Aborigines 351 16 2 351 16 2 Treatment Room Expenses, Drugs, Etc., and Dental Services to Aborigines on Stations and Reserves 698 0 7 23,993 1 8 23,993 1 8 Other Maintenance Charges not elsewhere included Purchase of Live Stock 698 0 7 698 0 7 Inor Expenses on Clauge 1,447 1 5 1,013 17 7 1,013 17 7 Freight and Cartage 1,013 17 7 1,447 1 5 1,013 17 7 Minor Expenses of Aborigines 264 18 5 264 18 5 264 18 5 OTHER SERVICE— . . 190 0 . 190 0 Winor Expenses of Aborigines . . . 190 0 . 264 18 5 . .		Maintenance of Motor Vehicles, Launches and		•••••	•••••	1,974 11 1
Treatment Room Expenses, Drugs, Etc., and Dental Services to Aborigines on Stations and Reserves 23,993 1 8 23,993 1 8 23,993 1 8 Other Maintenance Charges not elsewhere included Purchase of Live Stock 698 0 7 698 0 7 698 0 7 Plant and Equipment 933 5 6 933 5 6 933 5 6 933 5 6 Minor Expenses not elsewhere included 916 0 1,013 17 7 1,013 17 7 Minor Expenses of Aborigines 264 18 5 9 16 0 264 18 5 OTHER SERVICE— 190 0 0 190 0 0 190 0 0 Total, Aborigines Welfare Board 6 74 800 0 0 170 0		B4. General Expenditure—	1,204 7 9	and the second se	and the second s	
Integrives 698 0 7 Other Maintenance Charges not elsewhere included 2,019 8 5 Purchase of Live Stock 48 10 9 Plant and Equipment 933 5 6 Repairs and Replacements to Plant and Equipment 933 5 6 ment (including Motor Vehicles) 1,013 17 7 Minor Expenses not elsewhere included 9 16 0 OTHER SERVICE 9 16 0 190 0 0 Other Maintenance Charges 190 0 0 Total, Aborigines Welfare Board 5 14 206 0 0		Treatment Room Expenses, Drugs, Etc., and Dental Services to Aborigines on Stations and		and the second se		and the second s
Intent (Including Motor Vehicles) 1,013 17 7 1,013 17 7 1,013 17 7 Freight and Cartage 1,013 17 7 1,447 1 5 1,447 1 5 1,447 1 5 Minor Expenses not elsewhere included 9 16 0 9 16 0 9 16 0 9 16 0 DTHER SERVICE— 264 18 5 9 16 0 264 18 5 9 16 0 Purchase of Chevrolet Utility Truck—Aboriginal Station, Roseby Park 190 0 0 190 0 0 190 0 0 Total, Aborigines Welfare Board 6 54 206 0 2 7 100 0 0 100 0 0 144,641 18 9		Other Maintenance Charges not elsewhere included Purchase of Live Stock Plant and Equipment Repairs and Replacements to Plant and Equip	$\begin{array}{cccccccccccccccccccccccccccccccccccc$			2,019 8 5 48 10 9
Purchase of Chevrolet Utility Truck—Aboriginal Station, Roseby Park 190 0 0 190 0 0 190 0 0 190 0 0 190 0 0 Total, Aborigines Welfare Board		Freight and Cartage Minor Expenses not elsewhere included B5. Burial Expenses of Aborigines	$\begin{array}{c ccccccccccccccccccccccccccccccccccc$		••••••	$\begin{array}{cccccccc} 1,447 & 1 & 5 \\ 9 & 16 & 0 \end{array}$
44,451 18 9 190 0		Purchase of Chevrolet Utility Truck-Aboriginal		190 0 0		190 0 0
Total, Aborigines Welfare Board			44,451 18 9	190 0 0		
10543_C			54,306 8 3	553 5 1		54,859 13 4

No. of Ap- propriation.	HEAD OF SERVICE.	PAYMENTS UNDER PARLIAMENTARY AUTHORITY.	PAYMENTS, TREASURER'S ADVANCE VOTE, TO BE APPROPRIATED.	PAYMENTS UNAUTHORISED IN SUSPENSE.	TOTAL.
	COLONIAL SECRETARY—continued.	£ s. d.	£s.d.	£ s. d.	£ s. d.
23	Section—Theatres and Films Commission. Salaries and Payments in the Nature of Salary— A1. Salaries	877 10 8			877 19 8
	MAINTENANCE AND WORKING EXPENSES (OTHER THAN SALARIES)— B3. Transport Expenditure— Travelling and Removal Expenses	4 15 11			4 15 11
	Total, Theatres and Films Commission£				882 15 7
24	Section—Police. Salaries and Payments in the Nature of Salary—				
	SALARIES AND PAYMENTS IN THE NATURE OF SALARY— A1. Salaries A2. Temporary Assistance A3. Allowances A6. Overtime	323 1 3	2,172 3 7 	······································	$\begin{array}{rrrrrrrrrrrrrrrrrrrrrrrrrrrrrrrrrrrr$
	A0. Overame	1,110,795 6 5	2,172 3 7		1,112,967 10 0
	MAINTENANCE AND WORKING EXPENSES (OTHER THAN SALARIES)— B1. Subsidiary Staff Charges— Workers' Compensation Insurance Premiums	494 10 2			$\begin{array}{rrrrrrrrrrrrrrrrrrrrrrrrrrrrrrrrrrrr$
	Railway Concessions to Police Allowances to Members of Police Force unprovided with Quarters	97,821 1 10			$\begin{array}{c} 97,821 & 1 & 10 \\ 11,611 & 7 & 2 \end{array}$
	Allowances to Police not provided with Uniform Special Allowances to Police employed on Plain- clothes Duty	$\begin{array}{c ccccccccccccccccccccccccccccccccccc$	······		$\begin{array}{rrrrrrrrrrrrrrrrrrrrrrrrrrrrrrrrrrrr$
	Tea Money B2. Expenses in Connection with Buildings— Rents of Offices and Other Premises Repairs to Buildings	5,739 1 5	······		5,739 1 5 594 0 10
	B3. Subsistence and Transport Expenses— Travelling and Removal Expenses Conveyance of Police and Prisoners	$\begin{array}{c ccccccccccccccccccccccccccccccccccc$			$\begin{array}{cccccccccccccccccccccccccccccccccccc$
	Maintenance of Motor Vehicles, Launches, Boats and Bicycles Fares and Incidental Expenses B4. General Expenditure—	30,347 3 11			30,347 3 11 1,774 3 11
	Postal and Telegraphic Services Books, Periodicals and Papers Gas and Electricity Fuel (Coal, Coke and Firewood) Provisions for Prisoners in Lockups Rewards for Apprehension of Offenders Telephones	$\begin{array}{c ccccccccccccccccccccccccccccccccccc$	······		$ \begin{array}{c ccccccccccccccccccccccccccccccccccc$
	Forage Shoeing, Veterinary Attendance and Medicine fo Police Horses Police Equipment Fencing Police Paddocks Freight and Cartage Destruction of Dogs	$\begin{array}{c} \mathbf{r} \\ . & 760 \ 16 \ 3 \\ . & 446 \ 7 \ 11 \\ . & 144 \ 3 \ 8 \\ . & 1,387 \ 19 \ 4 \end{array}$	· · · · · · · · · · · · · · · · · · ·		$\begin{array}{c} 760 \ 16 \ 3\\ 446 \ 7 \ 11\\ 144 \ 3 \ 8\\ 1,387 \ 19 \ 4\\ 813 \ 10 \ 0\\ 398 \ 10 \ 0\end{array}$
	Horses. Wireless Transmitting Station and Mobile Trans mitting and Receiving Sets Fees—Handwriting Expert, Interpreters, etc	$\begin{array}{cccccccccccccccccccccccccccccccccccc$		······	$\begin{array}{cccccccccccccccccccccccccccccccccccc$
	Minor expenses not elsewhere included	$\begin{array}{c ccccccccccccccccccccccccccccccccccc$	a provide the second second		260,152 2 0
	OTHER SERVICES— C1. Ambulance and Life Saving Classes C2. Police Regulations (Appeals), Act No. 33, 1923– Fees, Allowances and Minor Expenses		3		$9 13 6 \\71 12 3 \\1,637 12 6$
	C3. Motor Vehicles	$\begin{array}{c ccccccccccccccccccccccccccccccccccc$		······	$\begin{array}{cccccccccccccccccccccccccccccccccccc$
		1,794 7	7 135 10 0		1,929 17 7
	Total, Police	£ 1,372,741 16 (2,307 13 7		1,375,049 9 7
	A share to share by the state of the				

No. of Ap- propriation.	HEAD OF SERVICE.	PAYMENTS UNDER PARLIAMENTARY AUTHORITY.	PAYMENTS, TREASURER'S ADVANCE VOTE, TO BE APPROPRIATED.	PAYMENTS UNAUTHORISED IN SUSPENSE.	TOTAL.
	COLONIAL SECRETARY—continued.	£ s. d.	£ s. d.	£ s. d.	£ s. d.
25	SECTION-WEIGHTS AND MEASURES.				
	SALARIES AND PAYMENTS IN THE NATURE OF SALARY-				
	A1. Salaries A3. Allowances	$\begin{array}{cccccccccccccccccccccccccccccccccccc$			$\begin{array}{rrrrrrrrrrrrrrrrrrrrrrrrrrrrrrrrrrrr$
		7,421 7 6			7,421 7 6
	MAINTENANCE AND WORKING EXPENSES (OTHER THAN SALARIES)				
	 B1. Subsidiary Staff Charges— Workers' Compensation Insurance Premiums B3. Transport Expenditure— 	$52 \ 13 \ 0$			$52 \ 13 \ 0$
	Travelling and Removal Expenses	$\begin{array}{cccccccc} 911 & 15 & 7 \\ 814 & 19 & 6 \end{array}$			$\begin{array}{cccccccccccccccccccccccccccccccccccc$
	B4. General Expenditure— Postal and Telegraphic Services	$34\ 12\ 2$			$34\ 12\ 2$
	Books, Periodicals and Papers Freight and Cartage	$\begin{array}{cccc}3&0&1\\38&18&7\end{array}$			$\begin{array}{cccc}3&0&1\\38&18&7\end{array}$
	Laundry Expenses	$\begin{array}{cccc}17&2&11\\25&10&4\end{array}$			$\begin{array}{cccc}17&2&11\\25&10&4\end{array}$
		1,898 12 2			1,898 12 2
	Total, Weights and Measures £	9,319 19 8			9,319 19 8
26	SECTIONGOVERNMENT TOURIST BUREAU AND TOURIST RESORTS.				
	SALARIES AND PAYMENTS IN THE NATURE OF SALARY-				
	Al. Salaries	$\begin{array}{cccccccccccccccccccccccccccccccccccc$			16,892 1 5 25,638 8 0
	A2. Temporary Assistance	56 8 11			56 8 11
	A6. Overtime	355 9 9			355 9 9
		42,942 8 1			42,942 8 1
	MAINTENANCE AND WORKING EXPENSES (OTHER THAN SALARIES)				
	B1. Subsidiary Staff Charges— Workers' Compensation Insurance Premiums Tea Money				$\begin{array}{cccc} 311 & 7 & 2 \\ 29 & 9 & 9 \end{array}$
	B2. Expenses in Connection with Buildings- Rent and Cleaning				3,196 6 8
	Repairs to and Maintenance of Buildings B3. Transport Expenditure—	678 12 3		<i>,</i>	678 12 3
	Travelling and Removal Expenses	$\begin{array}{rrrrrrrrrrrrrrrrrrrrrrrrrrrrrrrrrrrr$			1,612 14 1 309 6 2
	Hire of Motor Vehicles (other than for Tours) B4. General Expenditure—	865 16 6			865 16 6
	Postal and Telegraphic Services Books, Periodicals and Papers	$\begin{array}{c ccccccccccccccccccccccccccccccccccc$			$\begin{array}{c ccccccccccccccccccccccccccccccccccc$
	Freight and Cartage	3,375 11 6			3,375 11 6 7 8 11
	Printing and Stationery	560 17 2			560 17 2
	Advertising and Publicity Furniture, Plant and Equipment, Including Repairs				4,338 4 5
	and Renewals	3,411 13 5			3,411 13 5
	Gas and Electricity	2,786 19 11			$\begin{array}{cccccccccccccccccccccccccccccccccccc$
	Stores and Provisions Purchase of Livestock	23,102 6 9			$\begin{array}{ cccccccccccccccccccccccccccccccccccc$
	Rail, Motor and Other Tour Expenses	32,333 8 4			32,333 8 4
	Licenses, Rates and Taxes	$\begin{array}{c ccccccccccccccccccccccccccccccccccc$		•••••	$\begin{array}{c ccccccccccccccccccccccccccccccccccc$
	Telephones	1,063 0 6			1,063 0 6
	Laundry Exchange on Remittances Minor Expenses not elsewhere included	59 5 5			$ \begin{array}{cccccccccccccccccccccccccccccccccccc$
		79,379 11 2			79,379 11 2
	OTHER SERVICE— Refund of Medical expenses to Mr. H. J. Lamble	9	108 13 6		108 13 6
	Total, Government Tourist Bureau and Tourist Resorts		108 13 6		122,430 12 9
	TOTAL, COLONIAL SECRETARY	E 1,729,447 3 :	3 7,694 3 11		1,737,141 7 2
L			1	1	1

 $\mathbf{24}$

No. of Ap- propriation.	HEAD OF SERVICE.	PAYMENTS UNDER PARLIAMENTARY AUTHORITY,	PAYMENTS, TREASURER'S ADVANCE VOTE, TO BE APPROPRIATED.	PAYMENTS UNAUTHORISED IN SUSPENSE.	TOTAL.
	MINISTER FOR PUBLIC HEALTH,	£ s. d.	£ s. d.	£ s. d.	£ s. d.
27	SECTION—CENTRAL ADMINISTRATION.				
	SALARIES AND PAYMENTS IN THE NATURE OF SALARY-				
	A1. Salaries A2. Temporary Assistance		774 12 8 208 18 1		$\begin{array}{cccccccccccccccccccccccccccccccccccc$
	A3. Allowances A4. Officers on Retirement Leave	83 3 10			$\begin{array}{rrrrrrrrrrrrrrrrrrrrrrrrrrrrrrrrrrrr$
	A6. Overtime	734 7 2			734 7 2
		34,175 6 10	983 10 9		35,158 17 7
	MAINTENANCE AND WORKING EXPENSES (OTHER THAN SALARIES)-				
	B1. Subsidiary Staff Charges-	30 8 8	-		00 0 0
	Tea Money	171 13 0	·····		$\begin{array}{cccccccccccccccccccccccccccccccccccc$
	B2. Expenses in Connection with Buildings— Rent	4,206 4 6			4,206 4 6
	B3. Transport Expenditure— Travelling and Removal Expenses	640 19 8	*		640 19 8
	Maintenance of Motor Vehicles B4. General Expenditure—				$134 \ 19 \ 9$
	Postal and Telegraphic Services Books, Periodicals and Papers	363 8 8			$\begin{array}{ccccccc} 673 & 12 & 7 \\ 363 & 8 & 8 \end{array}$
	Maintenance of Accounting Machines Laundry Expenses	$\begin{array}{cccc} 29 & 10 & 3 \\ 3 & 0 & 6 \end{array}$			$\begin{array}{cccc} 29 & 10 & 3 \\ 3 & 0 & 6 \end{array}$
	Maintenance of Dictograph Service Minor Expenses not elsewhere included	3 19 6			$ \begin{array}{r} 3 19 6 \\ 51 4 5 \end{array} $
	The second	6,309 1 6			$\frac{51 + 5}{6,309 + 1 - 6}$
	OTHER SERVICES- C1. Contributions to the Hospital Fund under Act No. 8,				
	1929, for the granting of subsidies or other as- sistance to Hospitals and for the purpose of Admin-		a service and a		
	istration of the Act	1,176,508 0 0		361,047 0 0	1,537,555 0 0
	C2. Expenses in connection with Public Health Pro- paganda including the purchase and exhibition of				
	cinematograph films of an educational value Structural precautions for protection from Air Raids	217 14 2		64,660 18 4	$\begin{array}{cccccccccccccccccccccccccccccccccccc$
		1,176,725 14 2		425,707 18 4	1,602,433 12 6
	Total, Central Administration£	1,217,210 2 6	983 10 9	425,707 18 4	1,643,901 11 7
28	SECTION-SCIENTIFIC ACTIVITIES.				
	SALARIES AND PAYMENTS IN THE NATURE OF SALARY-				
	A1. Salaries A3. Allowances	$\begin{array}{rrrrrrrrrrrrrrrrrrrrrrrrrrrrrrrrrrrr$	79 5 7		$\begin{array}{cccccccccccccccccccccccccccccccccccc$
	and the second of the second sec	22,570 14 9	79 5 7		22,650 0 4
	MAINTENANCE AND WORKING EXPENSES (OTHER THAN				
	SALARIES)— BI. Subsidiary Staff Charges—				
	Workers' Compensation Insurance Premiums Tea Money	$\begin{array}{rrrr}149&0&5\\5&14&0\end{array}$			$ \begin{array}{cccccccccccccccccccccccccccccccccccc$
	B3. Transport Expenditure — Travelling and Removal Expenses	253 14 0			253 14 0
	B4. General Expenditure — Postal and Telegraphic Services	224 10 2			224 10 2
	Freight and Cartage	$\begin{array}{c} 224 & 10 & 2 \\ 88 & 11 & 3 \\ 12 & 7 & 11 \end{array}$			$\begin{array}{c ccccccccccccccccccccccccccccccccccc$
	MinorPurchases and Replacements and Maintenance of Laboratories including purchases of Chemi-	12 / 11	••••••	••••••	12 / 11
	cals and other Requisites	1,504 6 10			1,504 6 10
	minor hapenses not elsewhere menuded	3 2 0			
	OTHER SERVICES Cl. Institute for Research re Incidence and Treatment of	2,241 6 7			2,241 6 7
	Industrial Diseases—				
	X-Ray Examinations—Specialists' Fees, and Special Investigations	150 0 0	56 8 0		206 8 0
	C2. Investigation re Safety and Health of Workers in Coal Mines—				
	Apparatus and Equipment	31 10 2		•••••	31 10 2
		181 10 2	56 8 0		237 18 2
	Total, Scientific Activities f	24,993 11 6	135 13 7		25,129 5 1
29	SECTION-INSPECTORIAL SERVICES.				
S	ALARIES AND PAYMENTS IN THE NATURE OF SALARY-			- ALTERNA	
	A1. Salaries A4. Officers on Retirement Leave	$\begin{array}{c ccccccccccccccccccccccccccccccccccc$			$\begin{array}{cccccccccccccccccccccccccccccccccccc$
	Carried forward	15,475 1 5			
-					and the second s

No. of Ap-	HEAD OF SERVICE.	PAYMENTS UNDER PARLIAMENTARY AUTHORITY,	PAYMENTS, TREASURER'S ADVANCE VOTE, TO BE APPROPRIATED.	PAYMENTS UNAUTHORISED IN SUSPENSE.	TOTAL
29	MINISTER FOR PUBLIC HEALTH—continued. SECTION—INSPECTORIAL SERVICES—continued.	£ s. d.	£ s. d.	£s.d.	£ s. d.
	Brought forwardf	15,475 1 5	-ARTICLES A		15 475 1 5
	MAINTENANCE AND WORKING EXPENSES (OTHER THAN			•••••	15,475 1 5
1	SALARIES)- B1. Subsidiary Staff Charges-				
	Workers' Compensation Insurance Premiums Tea Money B3. Transport Expenditure—	$\begin{array}{ccc}90&0&0\\0&13&6\end{array}$			$\begin{array}{ccc}90&0&0\\0&13&6\end{array}$
	Travelling and Removal Expenses B4. General Expenditure—	3,345 10 8	••••••		3,345 10 8
	Postal and Telegraphic Services Freight and Cartage	42 6 8	••••••		$\begin{array}{rrrr}14&14&6\\42&6&8\end{array}$
	Minor Purchases of Equipment, Samples and Containers	897 19 2			897 19 2
	Minor Expenses not elsewhere included B5. Fees and Travelling Expenses of Members, Pure Food Advisory Committee	$\begin{array}{ccc} 0 & 19 & 6 \\ 12 & 12 & 0 \end{array}$			$\begin{array}{ccc} 0 & 19 & 6 \\ 12 & 12 & 0 \end{array}$
		4,404 16 0			4,404 16 0
	Total, Inspectorial Services£				19,879 17 5
30	SECTION-MATERNAL AND BABY WELFARE.				
	SALARIES AND PAYMENTS IN THE NATURE OF SALARY- Al. Salaries	48,297 11 3			48,297 11 3
	A3. Allowances A4. Officers on Retirement Leave	1,332 10 2	$95\ 15\ 1$		$\begin{array}{cccccccccccccccccccccccccccccccccccc$
		49,630 1 5	95 15 1		49,725 16 6
	MAINTENANCE AND WORKING EXPENSES (OTHER THAN				
	SALARIES)— B1. Subsidiary Staff Charges—				Arrest of the In
	Workers' Compensation Insurance Premiums Tea Money	$egin{array}{cccccccccccccccccccccccccccccccccccc$			$\begin{array}{cccccccccccccccccccccccccccccccccccc$
	Nurses' Uniform Allowances B2. Expenses in Connection with Buildings—	719 11 9			719 11 9
	Rent of Premises occupied as Baby Health Centres Repairs and Alterations to Buildings	$\begin{array}{rrrrrrrrrrrrrrrrrrrrrrrrrrrrrrrrrrrr$			$\begin{array}{rrrrrrrrrrrrrrrrrrrrrrrrrrrrrrrrrrrr$
	B3. Transport Expenditure— Travelling and Removal Expenses	3,180 4 9			3,180 4 9
	B4. General Expenditure Postal and Telegraphic Services	179 0 10			179 0 10
	Laundry Expenses Freight and Cartage	$\begin{array}{cccccccccccccccccccccccccccccccccccc$			$\begin{array}{cccccccccccccccccccccccccccccccccccc$
	Fuel Medicines and Minor Equipment	$\begin{array}{rrrrrrrrrrrrrrrrrrrrrrrrrrrrrrrrrrrr$			$\begin{array}{cccccccccccccccccccccccccccccccccccc$
	Minor Expenses not elsewhere included				128 4 4
	OTHER SERVICES-	10,107 8 0			10,107 8 0
	 C1. Expenses of Campaign for Reduction of Maternal Mortality. C2. Royal Society for Welfare of Mothers and Babies 	107 18 8			107 18 8
8.1	Grant	4,900 0 0			4,900 0 0
	Committee		112 0 0		112 0 0
		5,007 18 8	112 0 0		5,119 18 8
	Total, Maternal and Baby Welfaref	64,745 8 1	207 15 1		64,953 3 2
31	SECTION-STATE HOSPITALS AND HOMES.				
	SALARIES AND PAYMENTS IN THE NATURE OF SALARY-	130,670 5 8	1,792 5 6		132,462 11 2
	A2. Temporary Assistance	$\begin{array}{cccccccccccccccccccccccccccccccccccc$			$\begin{array}{c ccccccccccccccccccccccccccccccccccc$
	A4. Officers on Retirement Leave A6. Overtime	$\begin{array}{cccccccccccccccccccccccccccccccccccc$			$559 19 9 \\ 433 18 11$
		133,313 14 7	1,792 5 6		135,106 0 1
- And	MAINTENANCE AND WORKING EXPENSES (OTHER THAN - SALARIES)-				
	B1. Subsidiary Staff Charges— Workers' Compensation Insurance Premiums	1,532 1 10			1,532 1 10
	Gratuities to Inmates for work performed Uniform Allowances	$\begin{array}{cccccccccccccccccccccccccccccccccccc$			$\begin{array}{cccccccccccccccccccccccccccccccccccc$
	B2. Expenses in Connection with Buildings—	10 5 0			10 5 0
	Rent Materials for Minor Repairs and Additions	$\begin{array}{cccccccccccccccccccccccccccccccccccc$			$\begin{array}{cccccccccccccccccccccccccccccccccccc$
	Carried forward £	14,924 13 3			14,924 13 3
	The second s	133,313 14 7	1,792 5 6	***************************************	135,106 0 1
-					

No. of Ap- propriation.	HEAD OF SERVICE.	PAYMENTS UNDER PARLIAMENTARY AUTHORITY.	PAYMENTS, TREASURER'S ADVANCE VOTE, TO BE APPROPRIATED.	PAYMENTS UNAUTHORISED IN SUSPENSE.	TOTAL.
		£ s. d.	£ s. d.	£ s. d.	£ s. d.
	MINISTER FOR PUBLIC HEALTH—continued.				
31	SECTION—STATE HOSPITALS AND HOMES—continued.	100 010 14 5	1 700 5 6		135,106 0 1
	Brought forwardf MAINTENANCE AND WORKING EXPENSES (OTHER THAN	100,010 14 /	1,792 5 6		
	SALARIES)—continued—	14 004 19 9			14,924 13 3
	Brought forward£ B3. Transport Expenditure—	14,924 13 3			11,021 15 5
	Travelling and Removal Expenses, etc Maintenance of Motor Vehicles Bus Subsidy	$\begin{array}{c} 1,977 \ 10 \ 11 \\ 287 \ 17 \ 9 \\ 689 \ 10 \ 0 \end{array}$	······	······	$\begin{array}{c} 1,977 \ 10 \ 11 \\ 287 \ 17 \ 9 \\ 689 \ 10 \ 0 \end{array}$
	B4. General Expenditure— Postal and Telegraphic Services Books, Periodicals and Papers	$\begin{array}{cccccccccccccccccccccccccccccccccccc$			$\begin{array}{cccc} 218 & 10 & 2 \\ 67 & 3 & 0 \end{array}$
	Freight and Cartage Fuel (Wood, Coal, Coke, etc.) Provisions and Comforts	$\begin{array}{rrrrrrrrrrrrrrrrrrrrrrrrrrrrrrrrrrrr$		······	$\begin{array}{cccccccccccccc} 2,210 & 18 & 1 \\ 6,105 & 13 & 3 \\ 74,597 & 9 & 8 \end{array}$
	Drugs, Stimulants, Dressings, Surgical and Me- dical Appliances	8,151 8 10			8,151 8 10
	Forage Repairs and Minor Renewals to Plant and Do- mestic Equipment	$\begin{array}{rrrrrrrrrrrrrrrrrrrrrrrrrrrrrrrrrrrr$			$\begin{array}{rrrrrrrrrrrrrrrrrrrrrrrrrrrrrrrrrrrr$
	Seeds, Plants, Fertilizers, and other Farm Requisites	119 9 7			119 9 7
	Hire of Films Laundry Expenses Minor Expenses not elsewhere included	794 10 10			$\begin{array}{cccc} 79 & 6 & 0 \\ 794 & 10 & 10 \\ 18 & 0 & 3 \end{array}$
	OTHER SERVICES-	119,017 18 3			119,017 18 3
	C1. Dental Services (Inmates) C2. Burial Fees C3. Purchase of Live Stock	325 0 0	26 1 0		$\begin{array}{rrrrrrrrrrrrrrrrrrrrrrrrrrrrrrrrrrrr$
	C4. Randwick Auxiliary Hospital— X-ray Fees Steam Services C5. Lazaret, Little Bay—To meet Cost of Upkeep and	100 0 0	$\begin{array}{c}\\ 142 \ 4 \ 1\\ 171 \ 7 \ 10 \end{array}$		$\begin{array}{rrrrrrrrrrrrrrrrrrrrrrrrrrrrrrrrrrrr$
	Maintenance, etc.		339 12 11		5,349 12 0
	Total, State Hospitals and Homes£	257,341 11 11	2,131 18 5		259,473 10 4
32	SECTION-OTHER HEALTH SERVICES.				
	SALARIES AND PAYMENTS IN THE NATURE OF SALARY-	14,468 19 7			14,468 19 7
	Manager and Warning Experience (organ such	14,468 19 7			14,468 19 7
	MAINTENANCE AND WORKING EXPENSES (OTHER THAN SALARIES)				
	Workers' Compensation Insurance Premiums Tea Money Uniform Allowance	. 74 2 6			$ \begin{array}{cccccccccccccccccccccccccccccccccccc$
	B3. Transport Expenditure— Travelling and Removal Expenses				821 0 9
	B4. General Expenditure— Postal and Telegraphic Services Minor Expenses not elsewhere included	$ \begin{array}{c ccccccccccccccccccccccccccccccccccc$			$\begin{array}{ccc} 77 & 0 & 9 \\ 32 & 4 & 8 \end{array}$
		1,106 0 5			1,106 0 5
	OTHER SERVICES— C1. Fees for Medical, Surgical and Obstetric Services performed at the request of the Government, and payments in respect of notifiable diseases				6,866 3 8
	AMBULANCE SERVICES. C2. To provide allowances to certain Ambulance Dis- tricts for services rendered in conveyance of indigent persons	f			5 000 0 0
	indigent persons C3. Ambulance Transport Service Act No. 5, 1919– Grant towards cost of Ambulance Services	35,675 0 0		••••••	5,000 0 0 35,675 0 0
	C4. St. John Ambulance Brigade—Grant TUBERCULOSIS DIVISION.	. 500 0 0		••••••	500 0 0
	C5. Grants towards establishment and maintenance of Dispensaries C6. Allowance for provision of beds at R. T. Hal	$\begin{array}{cccccccccccccccccccccccccccccccccccc$	970 0 0		4,735 19 1
	Sanatorium and Sanatoria controlled by the Red Cross Society				6,000 0 0
	Carried forward				58,777 2 9
L	Carried forward	ε 15,575 0 0			15,575 0 0

No. of Ap- propriation.	HEAD OF SERVICE.	PAYMENTS UNDER PARLIAMENTARY AUTHORITY.	PAYMENTS, TREASUREN'S ADVANCE VOTE, TO BE APPROPRIATED.	PAYMENTS UNAUTHORISED IN SUSPENSE.	TOTAL.
P-1 Juni	MINISTER FOR PUBLIC HEALTH—continued.	£ s. d.	£ s. d.	£ s. d.	£ s. d.
32	SECTION—OTHER HEALTH SERVICES—continued.				
	Brought forward£	15,575 0 0			15,575 0 0
	Brought forward£	57,807 2 9	970 0 0		58,777 2 9
	Social Hygiene Section-				
	C7. Grants towards Maintenance of Clinics C8. Supply of Drugs and Minor Equipment to	4,204 0 0			4,204 0 0
	Hospitals and Clinics	3,000 0 0	584 12 3		3,584 12 3
	Venereal Diseases and other expenses C10. Diphtheria Campaign—Expenses	$\begin{array}{rrrrrrrrrrrrrrrrrrrrrrrrrrrrrrrrrrrr$			$ \begin{array}{cccccccccccccccccccccccccccccccccccc$
	C11. Provision of Beds at Magill Home, Adelaide C12. Infantile Paralysis Consultative Council — Expenses in connection with After-care Treatment	$32 \ 14 \ 5$		••••••	32 14 5
	of Patients C13. Expenses towards Investigation of the Pollen	650 19 11			650 19 11
	Content of the Atmosphere C14. New South Wales Bush Nursing Association—	350 0 0			350 0 0
	Grant towards Maintenance Expenses C15. Subsidies to Medical Practitioners in Bush	3,300 0 0			3,300 0 0 12,880 10 9
	C16. Additional Sum for Religious Attendances on	12,880 10 9	••••••	••••••	12,000 10 9
	Inmates of Asylums and other Government Institutions C17. Hospital Saturday Fund—Cost of Printing	$\begin{array}{ccc} 760 & 0 & 0 \\ 20 & 0 & 0 \end{array}$			$\begin{array}{ccc} 760 & 0 & 0 \\ 20 & 0 & 0 \end{array}$
	C17. Hospital Saturday Fund—Cost of Finning C18. Returned Sailors and Soldiers and Airmen's Imperial League—Women and Children Clinic—				
	Grant C19. Health Week Executive—Grant	$\begin{array}{cccc}150&0&0\\200&0&0\end{array}$			$\begin{array}{cccccccccccccccccccccccccccccccccccc$
	C20. Milk Board—Subsidies to Suppliers to meet excess Freight Charges	73 4 5			73 4 5
	C21. Hospital Assistance to Residents at Boggabilla and Mungindi	1,050 0 0			1,050 0 0
	C22. Grant for Assistance to Dairy Farmers who supply Milk which Vests in the Milk Board	42,590 0 11			42,590 0 11
	Travelling Expenses of Committee of Investigation into Milk Prices and Costs Father and Son Welfare Movement—Grant		$\begin{array}{cccccccccccccccccccccccccccccccccccc$		$\begin{array}{cccc} 80 & 11 & 0 \\ 250 & 0 & 0 \end{array}$
	Father and bon wenate novement—orane	130,512 2 5	1,885 3 3		132,397 5 8
	Total, Other Health Services£	146,087 2 5	1,885 3 3		[147,972 5 8
33	SECTION-MENTAL HOSPITALS.				
	SALARIES AND PAYMENTS IN THE NATURE OF SALARY-	497,602 8 6			497,602 8 6
	A1. Salaries A2. Temporary Assistance	2,391 0 1			$\begin{array}{c ccccccccccccccccccccccccccccccccccc$
	A3. Allowances A4. Officers on Retirement Leave A6. Overtime	4,095 11 0			$\begin{array}{rrrrrrrrrrrrrrrrrrrrrrrrrrrrrrrrrrrr$
	Ao. Overanie	506,269 4 9			506,269 4 9
	MAINTENANCE AND WORKING EXPENSES (OTHER THAN				
	SALARIES)— B1. Subsidiary Staff Charges—				2 510 10 2
	Workers' Compensation Insurance Premiums Gratuities to Patients for work performed	1,635 8 11			$\begin{array}{c ccccccccccccccccccccccccccccccccccc$
	Fees for Instruction of Nursing Staff in Invalid Cooking B2. Expenses in Connection with Buildings—	55 11 0	•••••	••••••	55 11 0
	Materials for Repairs and Maintenance B3. Transport Expenditure—	. 3,555 15 7			3,555 15 7
	Travelling and Removal Expenses, including Transfer of Patients	2,158 2 4			2,158 2 4
	Maintenance of Motor Vehicles Maintenance of Launches		and the second s		$\begin{array}{c ccccccccccccccccccccccccccccccccccc$
	B4. General Expenditure— Postal and Telegraphic Services				$1,190 15 10 \\ 421 4 0$
	Books, Periodicals and Papers Fuel and Light, other than Gas and Electricity Freight and Cartage	. 11,469 19 11		••••••	$\begin{array}{cccccccccccccccccccccccccccccccccccc$
	Provisions and Conforts for Patients and Staff Forage for Stock	. 182,851 12 4			$ \begin{array}{c ccccccccccccccccccccccccccccccccccc$
	Repairs and Minor Renewals to Plant and Domesti Equipment	e . 2,233 13 11			2,233 13 11
	Amusement and Recreation of Patients Drugs and Minor Surgical Appliances	$\begin{array}{cccccccccccccccccccccccccccccccccccc$			577 5 6 5,130 3 7
	Seeds, Plants, Fertilizers, and other farm requisite Minor Expenses not elsewhere included	s 720 5 2			$\begin{array}{cccccccccccccccccccccccccccccccccccc$
		231,369 9 0)	•••••	231,369 9 0
	Carried forward	£ 737,638 13 9)		737,638 13 9
-					

27

1 de	Ad				
No. of Ap-	HEAD OF SERVICE.	PAYMENTS UNDE PARLIAMENTAL AUTHORITY,	RY TREASURER	S, TO ED. PAYMENTS UNATTHORISED IN SUSPENSE.	TOTAL.
33	MINISTER FOR PUBLIC HEALTH—continued. SECTION—MENTAL HOSPITALS—continued.	£ s.	d. £ s.	d. £ s. d	l. £ s. d.
	Brought forward	£ 737,638 13	9		737,638 13 9
	OTHER SERVICES— C1. Burial of Indigent Patients C2. Maintenance of Patients in other Hospitals and under care of friends, including payments for patients cared for by the Government of South Australia	1 r	0		447 1 10
	Australia C3. Purchase of Livestock C4. Dental and Special Medical Services (Inmates) C8. 1 Chaff Cutter to replace a worn-out machine at	$ \begin{array}{cccccccccccccccccccccccccccccccccccc$	0 3 2 	······	$\begin{array}{cccccccccccccccccccccccccccccccccccc$
	Mental Hospital, Rydalmere C9. 1 Rotary Hoe for Farm and Garden Work at Mental Hospital, Rydalmere]			25 17 6
	Milson Islands	1 00 10		••••••	124 9 0
	C11. Payment to Sydney University for Neuro- pathology for Mental Hospitals			••••••••••••	88 10 0
		2,675 17 7	· · · · · · · · · · · · · · · · · · ·	*******	196 8 7
	Total, Mental Hospitals \dots £				2,675 17 7
94			· ····································	••••••••••••••••••••••••••••••••••••••	740,314 11 4
34	SECTION-MASTER IN LUNACY'S OFFICE. SALARIES AND PAYMENTS IN THE NATURE OF SALARY-				
	A1. Salaries A2. Temporary Assistance	11,331 9 10			11,331 9 10
	A3. Allowances A6. Overtime	$\begin{array}{rrrrrrrrrrrrrrrrrrrrrrrrrrrrrrrrrrrr$		•••••••	$\begin{array}{cccc} 49 & 11 & 9 \\ 47 & 5 & 1 \end{array}$
		11 (200 0 0		******	200 13 10
	MAINTENANCE AND WORKING EXPENSES (OTHER THAN SALARIES)-		·····		11,629 0 6
	B1. Subsidiary Staff Charges— Workers' Compensation Insurance Premiums Tea Money B4. Concerned Force addition	$\begin{smallmatrix}&6&10&3\\15&16&0\end{smallmatrix}$			6 10 3
	Postal and Telegraphic Services	420 0 0			
	Maintenance and Hire of Accounting Machines	$\begin{array}{rrrrrrrrrrrrrrrrrrrrrrrrrrrrrrrrrrrr$			$\begin{array}{cccc} 420 & 0 & 0 \\ 18 & 15 & 1 \\ 25 & 10 \\ \end{array}$
	Minor Expenses not elsewhere included	26 7 3			$egin{array}{cccccccccccccccccccccccccccccccccccc$
	OTHER SERVICE— C1. Urgent Claims re Patients (refundable from Estates,	513 7 1	· ·····		513 7 1
	If and when funds available)	3 18 6			3 18 6
	Total, Master in Lunacy's Office£	12,146 6 1	••••••		12,146 6 1
35	SECTION-MISCELLANEOUS BOARDS.			a a a a anna an an an anna an an anna a	and the second
	SALARIES AND PAYMENTS IN THE NATURE OF SALARY— A1. Salaries A2. Temporary Assistance	$\begin{array}{rrrrrrrrrrrrrrrrrrrrrrrrrrrrrrrrrrrr$	113 15 2		2,688 14 7 29 1 8
	MAINTENANCE AND WORKING EXPENSES (OTHER THAN - SALARIES)-	2,604 1 1	113 15 2		2,717 16 3
	B1. Subsidiary Staff Charges— Workers' Compensation Insurance Premiums Tea Money	$\begin{array}{cccc} 0 & 9 & 7 \\ 25 & 7 & 6 \end{array}$			$ \begin{array}{cccc} 0 & 9 & 7 \\ 25 & 7 & 6 \end{array} $
2.1	B3. Travelling Expenditure— Travelling Expenses B4. General Expenditure—	213 10 11			213 10 11
	Postal and Telegraphic Services Books, Periodicals and Papers	113 7 10	••••••		113 7 10
	Fees for Members of Boards	$\begin{array}{cccccccccccccccccccccccccccccccccccc$	•••••••	•••••	$\begin{array}{cccccccccccccccccccccccccccccccccccc$
	Examination Fees and Examination Expenses	$\begin{array}{cccccccccccccccccccccccccccccccccccc$			54 15 3
	Legal Fees (Pharmacy Board)	$\begin{array}{cccccccccccccccccccccccccccccccccccc$	······	••••••	$\begin{array}{cccccccccccccccccccccccccccccccccccc$
	Minor Expenses not elsewhere included	28 6 2	••••••		$\begin{array}{cccc} 62 & 7 & 9 \\ 28 & 6 & 2 \end{array}$
	OTHER SERVICES— Disciplinary Tribunal constituted under the Medical	1,141 19 6			1,141 19 6
	Practitioners Act, 1938— Fees for Members N.S.W. Medical Board— Witness		15 15 0	••••••	15 15 0
	Witness expenses		63 0 1	•••••	63 0 1
	Total Miscellancous Deced		78 15 1		78 15 1
-	Total, Miscellaneous Boards£ Total, Minister for Public Health£2,4	3,746 0 7	192 10 3		3,938 10 10
1	2.4	80,464 11 10	5,536 11 4	425,707 18 4 2	917,709 1 6
					the second design of the second se

No. of Ap- propriation.	HEAD OF SERVICE.	PAYMENTS UNDE PARLIAMENTARY AUTHORITY.			TOTAL.
	TREASURER.	£ s. d	1. £ s. d.	£ s. d.	£ s. d.
36	SECTION-HEAD OFFICE.				
	SALARIES AND PAYMENTS IN THE NATURE OF SALARY- Al. Salaries	94 515 10			
	A3. Allowances A4. Officers on Retirement Leave	764 1 (196 17 4		35,165 12 4 960 18 4
	A6. Overtime	$\begin{array}{cccccccccccccccccccccccccccccccccccc$		••••••	$\begin{array}{cccccccccccccccccccccccccccccccccccc$
		36,757 17 3	676 11 10		37,434 9 1
	MAINTENANCE AND WORKING EXPENSES (OTHER THAN SALARIES)-	Ą			
	B1. Subsidiary Staff Charges— Workers' Compensation Insurance Premiums	. 17 15 0			17 15 0
	Tea Money B3. Transport Expenditure—	. 145 7 0	I I I I I I I I I I I I I I I I I I I	••••••	
	Travelling and Removal Expenses		•••••	••••••	422 6 4
	Postal and Telegraphic Services Books, Periodicals, and Papers	88 4 8			$1,194 \ 10 \ 4 \\ 88 \ 4 \ 8$
	Maintenance of Accounting Machines Dictaphone and Dictographs—Maintenance	64 16 5 -15 5 4			$\begin{array}{cccc} 64 & 16 & 5 \\ 15 & 5 & 4 \end{array}$
	Fuel (Coal, Coke, and Firewood) Expenses in connection with the removal of			·····	8 6 4
	obsolete vouchers, etc., for destruction Laundry Expenses High Pressure Water	12 16 2	7 4 4	·····	$\begin{array}{rrrrrrrrrrrrrrrrrrrrrrrrrrrrrrrrrrrr$
	High Pressure Water Minor Expenses not elsewhere included	$\begin{array}{cccc}12&0&0\\12&17&4\end{array}$		·····	$\begin{array}{cccc}12&0&0\\12&17&4\end{array}$
		2,024 5 0	7 4 4		2,031 9 4
	OTHER SERVICES-				
	C1. Insurance, Shipping and Delivery Charges, on Shipments from Abroad	700 0 0	410 13 4		1,110 13 4
	C2. Exchange on Remittances within and beyond the StateC3. Commission on payments and management of State			*53,102 9 1	*868,361 9 1
	Funds Overseas by the Government Financial Agents	100 0 0			
	C4. For conveyance, without charge, of Members of Parliament, Distinguished Visitors, School Children		**********	••••••	100 0 0
	and others C5. Interest on Moneys in the Temporary Possession of the Government	56,720 2 10	••••••		56,720 2 10
	Commission (Commonwealth) under special	†299,139 13 5	••••••	•••••	†299,139 13 5
	C7. Commonwealth Government—Expenses of Manage	‡41,924 17 1		••••••	‡41,924 17 1
	ment of Loans raised for State of New South Wales C8. Unforseen Expenses— Ministerial Visite and E	25,000 0 0	756 10 11	••••••	25,756 10 11
	Ministerial Visits and Functions Miscellaneous amounts of £5 and under Payments over £5—	$\begin{array}{cccc} 704 & 7 & 1 \\ 50 & 15 & 11 \end{array}$	255 16 0	••••••	$\begin{array}{cccc} 960 & 3 & 1 \\ 50 & 15 & 11 \end{array}$
	L. Rio, Education Department— £ s. d. Compensation for stolen tools 10 15 6				
	G. Bruce, Education Department —Medical Expenses				
	R. Thornbury, Education Depart- ment—Medical Expenses				
	J. Jennings, Health Department— Compensation for loss of gold				
	watch 10 0 0 Kenmore Hospital Employees,				
	Health Department—Compensa- tion for damage and loss of				
	luggage 10 14 6 C9. Gratuities to Officers on Retirement	44 17 0			44 17 0
	C10. Gratuities and Provisional Allowances to Members and Relatives of Members of Imperial and State	3,051 16 10	•••••		3,051 16 10
	Contingents to South Africa	764 6 7			764 6 7
	C12. Commissioner for Road Transport and Transport	7,000 0 0		•••••	7,000 0 0
	Civilians	2,000 0 0	1,166 13 4		3,166 13 4
	-Cost of tram fares for Army Veterans at La				3,106 13 4
	Perouse visiting the city	26 4 4	••••••		26 4 4
	of Members of Parliament on Metropolitan Omnibus Services C15. Commonwealth Government Allowance for services	150 0 0			150 0 0
	in carrying out the administration of the State Seamen's Act of 1898	150 0 0			150 0 1
	Carried forward£1,5		2,589 13 7	53 102 9 1	
	(h-1) (h-1)	38,782 2 3	683 16 2		1,308,478 3 9 39,465 18 5
			page 205.		00,100 18 8
	NO.1		page 200.		

30

No. of Ap- propriation.	HEAD OF SERVICE.	PAYMENTS UI PARLIAMENT AUTHORIT	ARY	PAYMENTS, TREASURER'S ADVANCE VOTE, TO BE APPROPRIATED.	PAYMENTS UNAUTHORISED IN SUSPENSE.	TOTAL.
	TREASURER—continued.	£	s. d.	£ s. d.	£ s. d.	£ s. d.
36	SECTION-HEAD OFFICE-continued.					
	Brought forward£	38,782	2 3	683 16 2		39,465 18 5
	Brought forward£	1,252,786	1 - 1	2,589 13 7	53,102 9 1	1,308,478 3 9
	OTHER SERVICES—continued.					
	C16. Advertising Expenses in connection with Sinking Fund Notices re Loans raised in America	30	0 0	17 4 7		47 4 7
	 C17. Remission, as an act of grace, of Stamp Duty on Contracts in respect of War Service Homes C18. National Council of Women of New South Wales— 	1,000	0 0	159 0 0		1,159 0 0
	Cost of Railway Pass issued to the Rev. Stanley Drummond	66	0 0			66 0 0
	C19. Commissioner for Railways—Reimbursement of Loss of Revenue in connection with the general					
	reductions in railway freights, craneage charges, etc., in respect of all coal and coke handled con-					12 720 5 4
	sequent upon the Coal Settlement Agreement C20. Contribution to Commissioner for Railways in	10,000	0 0	2,720 5 4		12,720 5 4
	respect of Losses on existing or new Country Develop- mental Railways	in and a series	0 0			800,000 0 0
	C21. Professor R. C. Mills, Dean of the Faculty of Economics, University of Sydney—Honorarium	1				62 10 0
	as Consultant in Economics	. 02 . t	10 0			15,843 7 6
	Relatives of Deceased Officers	. 15,845			35,173 9 8	40,173 9 8
	Water for Starving Stock and for Domestic use	. 5,000 e	0 0		00,170 0 0	10,110 0 0
	of Public Hospitals Act	35,000	0 0		28,840 6 3	63,840 6 3
	C26. Commissioner for Railways—Reimbursement of Loss of Revenue in connection with Freight Con	-	0.0		8,176 10 7	13,176 10 7
	cessions re Stud Stock	f	0 0	*******	0,110 10 1	
	Loss of Revenue in connection with ten per cent Freight Reduction on Primary Products	. 10,000	0 0		34,263 9 3	44,263 9 3
	C28. Professor W. R. Browne-Expenses in connection with his work on the Manuscript of the lat	e				
	Professor David's Publication "The Geolog of Australia"	50	11 10)		50 11 10
	C29. Returned Sailors and Soldiers' Imperial Leagu of Australia—Grant towards Maintenance of	T TOO	0 (,		500 0 0
	Employment Bureau C30. Commissioner for Railways—Freight reduction o Sodium Chlorate for destruction of Skeleton Wee	n	13 8			3 13 8
	C31. To meet further increases in State and Federa Basic Wages to Departments generally	ıl			44,811 10 8	*94,811 10 8
-	C32. Rural Bank of New South Wales—Assistance t Farmers in the South-west Wheat Area	0	0 (100 0 0
	C34. Commissioner for Railways—Free Carriage o Materials, &c., forwarded to the Controller of	n				1,099 4 1
	C35. Refunds of Bookmakers' Fees	1,099	4 0		3	1,358 18 6
	C35. Refunds of Totalizator Dividends and Investment	56	5 9			56 5 9
	C37. Commissioner for Railways—Carriage of Fodde	er 132	3 1	0		132 3 10
	C38. Commissioner for Railways—Carriage of Fodde to Dairymen in Metropolitan and Newcastle Mil	er lk	10			13 12 7
	Zones	15 nt	12			
	Liability in respect of Interest—Closer Settlemen	nt 6,736	6	5		6,736 6 5
	C40. To meet interest and other capital charges re loan raised to finance the construction of Georg	es	1	8		9,508 1 8
	River Bridge	m	1			
	Powers of Attorney, etc., given by Members of th Forces	5,000	0	0 436 17	6	3,436 17 6
	C43. Remission, as an act of grace, of Stamp Duty of Deeds of Release—Government Rural Rehabi		0	0		1 0 0
	tation Scheme C44. To meet difference between Civil and Military P	ay				1015 005 10 8
	of Officers and Employees on unrestricted service with the Defence Forces	200,000	0	0 15,635 10	3	†215,635 10 ³
	of Officers called up for short term Milita Training	ry To ooo	8 1			\$13,203 8 10
	C46. To meet cost of contributions to State Super annuation Fund in respect of officers called	or-				§2,034 1 11
	for short term Military Training	1,000 of	0 0	0 1,034 1 1		
	Loss of Revenue in connection with Freight Co cessions re Fellmongering Industry at Bathurst	011-	5 14	0		56 14 0
1	Carried forward) 1	3 23,901 11	8 204,367 15	and the second se
	Carried forward				2	39,465 18 5
	* See pages 80-84. † See pages 8	1	See pa	iges 87-88. § S	ee page 89.	

No of Ap- propriation.	HEAD OF SERVICE.	Payments under Parliamentary Authority.	PAYMENTS, TREASURER'S ADVANCE VOTE, TO BE APPROPRIATED.	PAYMENTS UNAUTHORISED IN SUSPENSE.	TOTAL.
	TREASURER-continued.	£ s. d.	£ s. d.	£ s.d.	£ s. d.
36	SECTION-HEAD OFFICE-continued.				
	Brought forward£	38,782 2 3	683 16 2		39,465 18 5
	Brought forward£	2,420,299 1 3	23,901 11 8	204,367 15 6	2,648,568 8 5
	OTHER SERVICES—continued.				
	C48. Commissioner for Railways—Reimbursement of Loss of Revenue in connection with Freight Con- cessions <i>re</i> manufacture of by-products from Flour C49. Commissioner for Railways—Reimbursement of	750 0 0	26 16 1		$776 \ 16 \ 1$
	cost of free return rail passes issued once each month to members of the Defence Forces C50. Commissioner for Railways—Freight Charges re transport of Comforts for Soldiers in Camps and	303,000 0 0	14,043 8 9		317,043 8 9
	 clothing, etc., for refugees and children overseas and children of members of A.I.F C51. Remission, as an act of grace, of Stamp Duty payable on Tenancy Agreements, etc., in respect 	1,200 0 0	30 14 0		1,230 14 0
	of premises let at nominal rental for purposes connected with National Defence	$\begin{array}{cccc} 0 & 2 & 6 \\ 1,000 & 0 & 0 \end{array}$			$\begin{array}{cccc} 0 & 2 & 6 \\ 1,000 & 0 & 0 \\ 1000 & 0 & 0 \end{array}$
	 C53. Far West Children's Health Scheme—Grant C54. Remission of Stamp Duty on Deeds of Transfer in connection with gift of property at Bowral by Dr. J. S. Freeman to the Australian Red Cross 				1,000 0 0
	Society	185 0 0			$\begin{array}{rrrrrrrrrrrrrrrrrrrrrrrrrrrrrrrrrrrr$
	C56. Remission, as an act of grace, of Death Duty on an estate of the late John Lloyd Hughes, formerly Second-Officer on s.s. "Komata" which was sunk				
	by enemy action				27 18 0
	in respect of the administration of Soldiers' estates C58. Commissioner for Railways—Reimbursement of Loss of Revenue <i>re</i> freight concessions granted to				352 3 11
	Electro Chemical Refining Company C59. Citizens of Sydney Organising Committee—Grant C60. "Learn to Swim" Campaign—Grant C61. To provide for Works, Grants, Loans and Advances	500 0 0 500 0 0		••••••	$\begin{array}{cccccccccccccccccccccccccccccccccccc$
	for the Relief of Unemployment and for other Public Works and Services	2,481,511 9 2			2,481,511 9 2
	annum on loans raised by Shire, Municipal and County Councils and other Bodies C63. To meet subsidies payable to Shire and Municipal Councils and other persons and bodies in respect	61,310 1 11			61,310 1 11
	of establishment and extension of Electricity Works	17,000 0 0	838 3 5		17,838 3 5
	 County Councils in connection with loans raised to finance works other than Electricity Works National Security War Damage to Property Regu- lations—Contribution by State of New South 	33,600 0 0		22,921 1 0	56,521 1 0
	Wales in respect of fixed property, plant and stock Commissioner for Railways—Reimbursement of Loss of Revenue in connection with freight con-	••••••		60,070 0 0	60,070 0 0
	cession re Mudgee-Cooyal Granite Industry Refund of Bookmakers' Taxes Red Cross Race Meeting—Grant equal to excess of Tax collected at Randwick Racecourse over the Average Tax collected at City Tattersall's Spring	•••••	$ \begin{array}{ccccccccccccccccccccccccccccccccccc$	••••••••	$\begin{array}{ccc}9&0&9\\30&0&0\end{array}$
	Meetings over the past three years Remission of Stamp Duty on Deed of Transfer in connection with gift of property at Wentworth		878 0 0		878 0 0
	Falls by Miss R. I. Starling to Australian Red Cross Society Remission of Stamp Duty on Deed of Transfer in connection with gift of property at Leura by Mrs.	••••••	2 0 0		2 0 0
	C. M. Mort to Australian Red Cross Society Honorarium to Mr. J. A. La Nauze as Consultant		33 15 0		$33 \ 15 \ 0$
	in Economics M. G. Cooke, expenses <i>re</i> visit to Sydney in con-	•••••	75 0 0		75 0 0
	nection with appointment of General Manager, Government Insurance Office Loss of Revenue consequent upon Transfer of		23 17 7		23 17 7
	Australian Jockey Club's Autumn Meeting from Randwick to Rosehill Discharge of Outstanding Accounts for printing by		1,232 0 0		1,232 0 0
	Members of Parliament Main Roads Department—Trench digging Commissioner for Railways—Freight Concession—		$\begin{array}{cccccccccccccccccccccccccccccccccccc$	••••••	$\begin{array}{rrrrrrrrrrrrrrrrrrrrrrrrrrrrrrrrrrrr$
	Iron Ore consigned by Colorcoat Process Pty. Ltd. from Cowra to Port Kembla		6,095 6 5		6,095 6 5
		5,579,868 7 (287,358 16 6	5,916,983 16 9
	Total, Head Office£			287,358 16 6	5,956,449 15 2
-		1	1		

No. of Ap- propriation.	HEAD OF SERVICE,	PAYMENTS UNDER PARLIAMENTARY AUTHORITY.	PAYMENTS, TREASURER'S ADVANCE VOTE, TO BE APPROPRIATED.	PAYMENTS UNAUTHORISED IN SUSPENSE.	Тотұг.
		£ s. d.	£ s. d.	£ s. d.	£ s. d.
38	SECTION-MINISTERIAL MOTOR SERVICES.		- and - state	Mary mary	
	SALARIES AND PAYMENTS IN THE NATURE OF SALARY-		Jung Ser Jacker		
	A1. Salaries A2. Temporary Assistance	$\begin{array}{c ccccccccccccccccccccccccccccccccccc$			$\begin{array}{cccccccccccccccccccccccccccccccccccc$
		6,614 1 4			6,614 1 4
	N		THE CAR		
	MAINTENANCE AND WORKING EXPENSES (OTHER THAN SALARIES)-				
	B1. Subsidiary Staff Charges— Workers' Compensation Insurance Premiums	99 8 1			99 8 1
	Tea Money B3. Transport Expenditure—			•••••	687 13 0
	Travelling and Removal Expenses Car Hire Maintenance of Motor Vehicles—	$ \begin{array}{ccccccccccccccccccccccccccccccccccc$		••••••	$\begin{array}{cccccccccccccccccccccccccccccccccccc$
	Petrol, Oils and Charcoal	2,736 1 4			2,736 1 4
	Repairs and Renewals Tyres and Tubes	556 8 6			2,064 1 9 556 8 6
	Motor Accessories Garage Fees R4. Concerl Barrel Views	$\begin{array}{rrrrrrrrrrrrrrrrrrrrrrrrrrrrrrrrrrrr$		·····	$\begin{array}{rrrr} 42 & 3 & 3 \\ 237 & 19 & 7 \end{array}$
	B4. General Expenditure— Freight and Cartage	126 0 2			126 0 2
	Laundry Expenses Minor Expenses not elsewhere included	$\begin{array}{rrrr} 6 & 3 & 2 \\ 17 & 0 & 3 \end{array}$		·····	$\begin{array}{ccc} 6 & 3 & 2 \\ 17 & 0 & 3 \end{array}$
		5,885 1 2	1,064 1 9		6,949 2 11
	OTHER SERVICE— Purchase of Motor-car				204 2 0
	Total, Ministerial Motor Services£	19.400 9 8	804 3 0		804 3 0
	Total, Ministerial Motor Bervices	12,499 2 0	$-\frac{1,868}{-}$		
39	Section—State Lotteries (Administration Costs).*				
	SALARIES AND PAYMENTS IN THE NATURE OF SALARY- A1. Salaries	94 669 14 9	A CALLER AND		24 662 14 2
	A6. Overtime	$34,663 14 2 \\ 458 13 1$		••••••	$34,663 14 2 \\ 458 13 1$
	£	35,122 7 3			35,122 7 3
	MAINTENANCE AND WORKING EXPENSES (OTHER THAN SALARIE3)-				
	B1. Subsidiary Staff Charges— Workers' Compensation Insurance Premiums	34 7 10			34 7 10
	Tea Money	121 16 0			121 16 0
	Rent	3,000 0 0			3,000 0 0
	new Floor Covering) B3. Subsistence and Transport Expenditure—	83 16 1			83 16 1
	Travelling Expenses	25 0 4			25 0 4
	Postal and Telegraphic Services Advertising	$\begin{array}{cccccccccccccccccccccccccccccccccccc$			$\begin{array}{cccccccccccccccccccccccccccccccccccc$
	Gas and Electricity Printing	$\begin{array}{rrrrrrrrrrrrrrrrrrrrrrrrrrrrrrrrrrrr$			$\begin{array}{rrrrrrrrrrrrrrrrrrrrrrrrrrrrrrrrrrrr$
	Stores and Stationery Office Furniture and Fittings	$658 16 3 \\ 56 11 9$			$\begin{array}{cccccccccccccccccccccccccccccccccccc$
	Telephones	154 8 6		••••••	154 8 6
	Maintenance of Typewriters, Accounting Machines, etc.	81 3 3			81 3 3
	Expenses in connection with Drawings including Hire of Premises	331 16 0			331 16 0
	Laundry Expenses Minor Expenses not elsewhere included	$\begin{array}{cccc}17&5&0\\4&0&1\end{array}$			$\begin{array}{cccc} 17 & 5 & 0 \\ 4 & 0 & 1 \end{array}$
	£	15,952 15 11	•••••		15,952 15 11
2	OTHER SERVICES— C1. Exchange on Remittances	385 13 4			385 13 4
	C2. Ventilation Service—Installation—Re-vote C3. New Set of Marbles—Re-vote	$\begin{array}{cccccccccccccccccccccccccccccccccccc$	13 11 6		$\begin{array}{cccccccccccccccccccccccccccccccccccc$
	C5. Difference in Pay to Officers and Employees on unrestricted service with the Defence Forces	1,209 3 8	••••••		1,209 3 0
	C6. Difference in Pay to Officers and Employees called up for short term Military Training	49 3 3			49 3 3
	C7. To meet cost of Contribution to State Super- annuation Fund in respect of Officers called up	40 0 3			40 0 0
	for short term Military Training	3 5 0			$\begin{array}{ccc} 3 & 5 & 0 \\ 92 & 4 & 9 \end{array}$
3	Check and examination of Lottery Marbles	••••••	$ \begin{array}{cccccccccccccccccccccccccccccccccccc$		$ \begin{array}{r} 92 & 4 & 5 \\ 196 & 5 & 9 \end{array} $
	£	3,503 3 10	302 2 0	******	3,805 5 10
	Total, State Lotteries (Administration Costs) £	54,578 7 0	302 2 0	i	54,880 9 0

-d-	The second	andre affinities on mean de she	h hilbert	te an incaración de la p	Jaren har na
No. of Ap- propriation.	HEAD OF SERVICE.	PAYMENTS UNDER PARLIAMENTARY AUTHORITY.	PAYMENTS, TREASURER'S ADVANCE VOTE, TO BE APPROPRIATED.	PAYMENTS UNAUTHORISED IN SUSPENSE.	TOTAL.
	TREASURER—continued.	£ s. d.	£ s. d.	£ s. d.	£ s. d.
40	SECTION-STAMP DUTIES (ADMINISTRATION COSTS).				
	SALARIES AND PAYMENTS IN THE NATURE OF SALARY-		4	na harana	
	A1. Salaries		1,025 6 3		18,711 5 3
	A3. Allowances			••••••	116 17 11
	A4. Officers on Retirement Leave			•••••	465 4 5
	A6. Overtime		264 8 1		264 8 1
	£	18,268 1 4	1,289 14 4		19,557 15 8
	MAINTENANCE AND WORKING EXPENSES (OTHER THAN SALARIES)-				
	B1. Subsidiary Staff Charges— Workers' Compensation Insurance Premiums Tea Money	$\begin{array}{rrrrrrrrrrrrrrrrrrrrrrrrrrrrrrrrrrrr$			$\begin{array}{rrrrrrrrrrrrrrrrrrrrrrrrrrrrrrrrrrrr$
	B2. Expenses in Connection with Buildings- Rent	3,936 3 0			3,936 3 0
	B4. General Expenditure— Postal and Telegraphic Services Books, Periodicals and Papers Freight and Cartage Repairs to Machinery and Cash Registers, Purchase	$\begin{array}{rrrrr} 147 & 19 & 0 \\ 26 & 17 & 5 \\ 114 & 4 & 9 \end{array}$	·····		$\begin{array}{rrrrr} 147 & 19 & 0 \\ 26 & 17 & 5 \\ 114 & 4 & 9 \end{array}$
	of Dies, and Replacements of Machinery Laundry Expenses	$23 \ 3 \ 7 \ 5 \ 19 \ 11 \ 37 \ 1 \ 1$		······	$egin{array}{ccccc} 23 & 3 & 7 \ 5 & 19 & 11 \ 37 & 1 & 1 \end{array}$
		4,342 5 2			4,342 5 2
×	OTHER SERVICES— Mr. C. Weston, K.C.—professional fees re conference in connection with estate of Sir W. C. Cooper, deed		16 10 0		16 10 0
	Cost of Valuer–General's Certificate in respect of valuation of certain lands in estate of Jessie McIntosh, deed		· 24 5 0		24 5 0
	Remission, as an Act of Grace, of Stamp Duty on transfer of certain property for benefit of Red Cross Society and Patriotic Funds		2 5 0		2 5 0
	Remission, as an Act of Grace, of Stamp Duty on transfer of property from T. A. Field, Pty. Ltd., to Australian Red Cross Society		120 0 0		120 0 0
	Remission, as an Act of Grace, of Stamp Duty on transfer of certain property to Federation of New South Wales Police Boys' Club		30 0 0		30 0 0
	Remission, as an Act of Grace, of Death Duty payable in estate of K. Carmichael, deceased		19 4 0		19 4 0
			212 4 0		$212 \ 4 \ 0$
	Total, Stamp Duties (Administration Costs)f	22,610 6 6	1,501 18 4		212 4 0
			-		
	SECTION-DEPARTMENT OF TAXATION (ADMINISTRATION COSTS).				
	SALARIES AND PAYMENTS IN THE NATURE OF SALARY- Al. Salaries	133,297 0 0		17915 5 5	151 110 5
	A3. Allowances	1,270 5 9	•••••	17,815 7 5	151,112 7 5
	A4. Officers on Retirement Leave	2,139 11 10	274 15 2		1,270 5 9
	A6. Overtime	3,125 0 0			2,414 7 0
	Carried forward£		274 15 2	9,540 6 9	
			274 10 2	27,355 14 2	167,462 6 11

No. of Ap- propriation.	HEAD OF SERVICE.	PAYMENTS UNDER PARLIAMENTARY AUTHORITY.	PAYMENTS, TREASURER'S ADVANCE VOTE, TO BE APPROPRIATED.	PAYMENTS UNATTHORISED IN SUSPENSE.	TOTAL.
		£ s. d.	£ s. d.	£ s. d.	£ s. d.
	TREASURERcontinued.				
41	SECTION—DEPARTMENT OF TAXATION (ADMINISTRATION COSTS)—continued.				
	Brought forward£	139,831 17 7	274 15 2	27,355 14 2	167,462 6 11
	MAINTENANCE AND WORKING EXPENSES (OTHER THAN SALARIES)-				
	B1. Subsidiary Staff Charges- Workers' Compensation Insurance Premiums Superannuation Contribution payable to Common-				166 10 11
	wealth Superannuation Fund under Clause 4 (e) of the Schedule to the Income Tax (Common- wealth) Collection Act, 1923 Tea Money	$\begin{array}{c ccccccccccccccccccccccccccccccccccc$	18 16 10		$\begin{array}{cccc} 164 & 11 & 10 \\ 40 & 12 & 6 \end{array}$
	B2. Expenses in connection with Buildings— Rent	12,893 10 10		3,882 16 7	$\begin{array}{rrrrrrrrrrrrrrrrrrrrrrrrrrrrrrrrrrrr$
	Alterations and Additions B3. Subsistence and Transport Expenditure— Travelling and Removal Expenses				1,391 14 1
	B4. General Expenditure— Postal and Telegraphic Services	9,618 11 9		4,868 3 2	14,486 14 11
	Books, Periodicals and Papers	$ \begin{array}{cccccccccccccccccccccccccccccccccccc$			$\begin{array}{cccccccccccccccccccccccccccccccccccc$
	Gas and Electricity Printing	$\begin{array}{cccccccccccccccccccccccccccccccccccc$			$\begin{array}{rrrrrrrrrrrrrrrrrrrrrrrrrrrrrrrrrrrr$
-	Stores and Stationery, Furniture, Accounting Machines, Typewriters, and other like Office Appliances			14,893 8 2	16,084 16 11
	Telephones Law Costs	. 944 2 1			$\begin{array}{rrrrrrrrrrrrrrrrrrrrrrrrrrrrrrrrrrrr$
	Distribution of Wages Tax Books Contribution for Salary Lists and Payment fo	. 389 9 7 r			389 9 7 56 17 4
	Information re Returns Freight and Cartage	. 17 15 7		••••••	$ \begin{array}{cccccccccccccccccccccccccccccccccccc$
1	Laundry Expenses Maintenance and Repairs, Machines, Furniture Telephonettes and Electrical Services	,			405 18 4
	Minor Expenses not elsewhere included B5. Contribution to Commonwealth for cost of Collection	. 10 1 1			10 1 1
	of Entertainments Tax	. 3,465 16 7			3,465 16 7
	OTHER SERVICES-	43,511 17 8	18 16 10	23,644 7 11	67,175 2 5
	C1. Remuneration for Members of Board constituted under Section 301 of the Income (Management)			199 19 9
	Act, 1936 C2. Difference in pay to Officers and Employee on Unrestricted Service with the Defence Forces.	s			3,391 2 7
18	C3. Difference in pay to Officers called up for Short term Training	n . 82 8 8			82 8 8
	C4. To meet cost of contributions to the State Super annuation Fund in respect of Officers called up for	r			4 7 7
	Dismantling and re-erection of Record Accommod ation in connection with A.R.P.		90 0 0		90 0 0
	ation in connection with A.K.F.	3,677 18 7			3,767 18 7
	Total, Department of Taxation (Administratio Costs)	n		51,000 2 1	238,405 7 11
42	SECTION-TAXATION APPEALS BOARD.				
	SALARIES AND PAYMENTS IN THE NATURE OF SALARY-				1,000 0 0
	A1. Salaries A2. Temporary Assistance				100 0 0
		1,100 0 0			1,100 0 0
	MAINTENANCE AND WORKING EXPENSES (OTHER THA SALARIES)	N			
	B2. Expenses in Connection with Buildings— Rent and Removal	182 13 4		·····	182 13 4
	B4. General Expenditure— Postal and Telegraphic Services Books, Periodicals and Papers	$\begin{array}{cccccccccccccccccccccccccccccccccccc$			$\begin{array}{c ccccccccccccccccccccccccccccccccccc$
	OTHER SERVICE— Fees to H. W. Mackisach while acting as deput member of Board		10 10 0		10 10 0
	member of board	209 18 1			220 8 1
	Total, Taxation Appeals Board		-		1,320 8 1
-	I			1	

DETAIL STATEMENT OF PAYMENTS, CONSOLIDATED REVENUE FUND-continued.

No. of Ap- propriation.	HEAD OF SERVICE.	PAYMENTS UNDER PARLIAMENTARY AUTHORITY.	PAYMENTS, TREASURER'S ADVANCE VOTE, TO BE APPROPRIATED.	PAYMENTS UNAUTHORISED IN SUSPENSE.	TOTAL.
<u>A</u>	TREASURER—continued.	£ s. d.	£ s. d.	£ s. d.	£s.d.
43	SECTION-GOVERNMENT STORES DEPARTMENT.				
	SALARIES AND PAYMENTS IN THE NATURE OF SALARY— A1. Salaries A2. Temporary Assistance A3. Allowances A4. Officers on Retirement Leave A6. Overtime	$\begin{array}{rrrrrrrrrrrrrrrrrrrrrrrrrrrrrrrrrrrr$	$\begin{array}{cccc} 796 & 1 & 10 \\ \hline \\ 84 & 16 & 5 \\ \hline \\ \hline \\ \hline \\ \end{array}$	······	$\begin{array}{rrrrrrrrrrrrrrrrrrrrrrrrrrrrrrrrrrrr$
	MAINTENANCE AND WORKING EXPENSES (OTHER THAN SALARIES)-	26,528 10 9	880 18 3		27,409 9 0
	B1. Subsidiary Staff Charges— Workers' Compensation Insurance Premiums Tea Money B3. Transport Expenditure—	$\begin{array}{rrrrrrrrrrrrrrrrrrrrrrrrrrrrrrrrrrrr$		······	$\begin{array}{rrrr} 146 \ 12 & 1 \\ 462 \ 18 & 4 \end{array}$
	Travelling Expenses Maintenance of Motor Vehicles B4. General Expenditure—	$\begin{array}{cccccccccccccccccccccccccccccccccccc$			$\begin{array}{cccccccccccccccccccccccccccccccccccc$
	Postal and Telegraphic Services Books, Periodicals and Papers Freight and Cartage Maintenance of Accounting Machines Laundry Expenses Packing	$\begin{array}{rrrrrrrrrrrrrrrrrrrrrrrrrrrrrrrrrrrr$	······	······	$\begin{array}{cccccccccccccccccccccccccccccccccccc$
	Minor Expenses not elsewhere included B5. Plant Repairs B6. Inspection of Meat Supplied under Contract B7. Inspection of Handles B8. Duty, Wharfage and Similar Charges	$\begin{array}{cccccccccccccccccccccccccccccccccccc$	······	······	$\begin{array}{ccccccc} 0 & 9 & 10 \\ 17 & 3 & 7 \\ 300 & 0 & 0 \\ 14 & 15 & 8 \\ 31 & 14 & 3 \end{array}$
	B9. Testing Fees B10.Provision of Stationery, Furniture, and General Stores for Departments generally	49 0 6			49 0 6 *172,119 10 6
	OTHER SERVICE— Government Stores Department Working Account—	176,207 3 0			176,207 3 0
	Advances (recoverable)		4,000 0 0	40,000 0 0	44,000 0 0
44	Total, Government Stores Departmentf Section—Government Cleaning Service.†	202,735 13 9	4,880 18 3	40,000 0 0	247,616 12 0
	SALARIES AND PAYMENTS IN THE NATURE OF SALARY— A1. Salaries A2. Temporary Assistance A3. Allowances A4. Officers on Retirement Leave A6. Overtime	$\begin{array}{rrrrrrrrrrrrrrrrrrrrrrrrrrrrrrrrrrrr$	$\begin{array}{rrrrrrrrrrrrrrrrrrrrrrrrrrrrrrrrrrrr$	······	$egin{array}{cccccccccc} 62,284 & 5 & 6 \ 1,081 & 1 & 3 \ 1,121 & -6 & 4 \ 322 & 8 & 10 \ 108 & 0 & 9 \end{array}$
	MAINTENANCE AND WORKING EXPENSES (OTHER THAN	63,934 5 4	982 17 4		64,917 2 8
	SALARIES)— B1. Subsidiary Staff Charges— Workers' Compensation Insurance Premiums Tea Money B3. Transport Expenditure— Travelling, Removal Expenses, and Motor-car	$\begin{array}{rrrrrrrrrrrrrrrrrrrrrrrrrrrrrrrrrrrr$			$\begin{array}{cccccccccccccccccccccccccccccccccccc$
	Allowance B4. General Expenditure— Postal and Telegraphic Services	4 6 9			116 18 6 $4 6 9$
	Freight, Cartage and Removal of Garbage, &c	$ \begin{array}{rrrrrrrrrrrrrrrrrrrrrrrrrrrrrrrrrrrr$			$ \begin{array}{rrrrrrrrrrrrrrrrrrrrrrrrrrrrrrrrrrrr$
	Total, Government Cleaning Service	65,471 15 4	982 17 4		66,454 12 8
45	SECTION—MARITIME SERVICES BOARD OF N.S.W.— NAVIGATION. SALARIES AND PAYMENTS IN THE NATURE OF SALARY— A1. Salaries	$\begin{array}{c ccccccccccccccccccccccccccccccccccc$	••••••		$77,648 13 10 \\ 3,337 6 10 \\ 2,355 15 6 \\ 1,177 3 6$
	A6. Overtime	1,906 0 11			1,906 0 11
	MAINTENANCE AND WORKING EXPENSES (OTHER THAN SALARIES) — B1. Subsidiary Staff Charges— Worker's Compensation Insurance Premiums Tea Money	992 9 3	·····		$ \begin{array}{cccccccccccccccccccccccccccccccccccc$
	B2. Expenses in Connection with Buildings— Minor Repairs to Out-stations Cleaning	1,298 19 4			$\begin{array}{cccccccccccccccccccccccccccccccccccc$
	B3. Transport Expenditure— Travelling and Removal Expenses	. 3,332 6 3			3,332 6 3
	Carried forward				6,462 10 8

* For distribution of this expenditure over the Departments concerned, see pages 90-91.
† This Service provides for the cleaning of all Departments within the Metropolitan area—for the allocation of expenditure over the Departments concerned, see page 92. The cost of cleaning Public Schools is shown under Department of Public Instruction see pages 53 and 54.

36

No. of Ap- propriation.	HEAD OF SERVICE	PAYMENTS UNDER PARLIAMENTARY AUTHORITY.	PAYMENTS, TREASURER'S ADVANCE VOTE, TO BE APPROPRIATED.	PAYMENTS UNAUTHORISED IN SUSPENSE.	TOTAL
98	TREASURER—continued.				
	TREASURE N-construct.	£ s. d.	£ s. d.	£ s. d.	£ s. d.
45	SECTION—MARITIME SERVICES BOARD OF N.S.W.— NAVIGATION—continued.				
	MAINTENANCE AND WORKING EXPENSES (OTHER THAN SALARIES)—continued.				
	Brought forwardf	6,462 10 8		······	6,462 10 8
	B4. General Expenditure— Postal and Telegraphic Services Books, Periodicals, and Papers Fuel (Coal, Coke, Firewood, Oil, etc.)	$25 14 8 \\ 4,645 17 5$			$\begin{array}{rrrrrrrrrrrrrrrrrrrrrrrrrrrrrrrrrrrr$
	General Stores, Pilot Steamers, Launches, Pilot Stations, etc. Laundry Expenses Renewal and Maintenance of Buoys, Beacons and	$\begin{array}{cccccccccccccccccccccccccccccccccccc$		·····	1,793 7 9 64 6 7
	Moorings Tug Subsidies	5,212 4 11			$\begin{array}{cccccccccccccccccccccccccccccccccccc$
	Repairs, Pilot Steamers, Launches, Cranes and Trucks Rates and Taxes Printing and Advertising	$\begin{array}{rrrrrrrrrrrrrrrrrrrrrrrrrrrrrrrrrrrr$	······	·····	$\begin{array}{rrrrrrrrrrrrrrrrrrrrrrrrrrrrrrrrrrrr$
	Light and Power Telephones Freight and Shunting Charges	$\begin{array}{cccccccccccccccccccccccccccccccccccc$			$\begin{array}{cccccccccccccccccccccccccccccccccccc$
1	War Risk Insurance—Pilot Steamers Minor Expenses not elsewhere included	$\begin{array}{cccccccccccccccccccccccccccccccccccc$	••••••		$\begin{array}{cccccccccccccccccccccccccccccccccccc$
		32,508 13 9			32,508 13 9
	OTHER SERVICES— C1. Commission to Shipping Companies in respect of Harbour Rates collected by them C2. Court of Marine Inquiry Expenses C3. Refund of Pilotage, Harbour and Light Rates, Ton-	2,662 4 2 71 12 11			2,662 4 2 71 12 11
	nage Dues and other Charges in certain cases C4. Refund of Pilots' License Fees	$\begin{array}{ccc} 400 & 0 & 0 \\ 3 & 0 & 0 \end{array}$	$509 \ 4 \ 5 \ 7 \ 0 \ 0$		$\begin{array}{rrrrrrrrrrrrrrrrrrrrrrrrrrrrrrrrrrrr$
	C5. Cost of Survey—Out-stations C6. Purchase of Rocket Apparatus	$\begin{array}{ccc} 6 & 2 & 6 \\ 25 & 5 & 10 \end{array}$			$\begin{array}{cccccccccccccccccccccccccccccccccccc$
	C8. Repairs Slipway, Newcastle Requisition for Naval Purposes of the Pilot Steamer "Birubi" (recoverable)	108 5 0			108 5 0
	Transfer of Locomotive from Department of Public Works at Coff's Harbour		$\begin{array}{cccccccccccccccccccccccccccccccccccc$		$\begin{array}{cccccccccccccccccccccccccccccccccccc$
		3,276 10 5	2,231 9 3		5,507 19 8
	Total, Maritime Services Board of N.S.W Navigation	122,210 4 9	2,231 9 3		124,441 14 0
				N.	
46	SECTION-MARITIME SERVICES BOARD OF N.S.W Observatory Hill Resumed Area.				
	SALARIES AND PAYMENTS IN THE NATURE OF SALARY- Al. Salaries	3,824 11 10			3,824 11 10
	MAINTENANCE AND WORKING EXPENSES (OTHER THAN SALARIES)		a second		
	 B1. Subsidiary Staff Charges— Workers' Compensation Insurance Premiums B2. Expenses in connection with Buildings— 	239 6 3	•••••		239 6 3
	Maintenance and Renewals to Property and Plant B3. Subsistence and Transport Expenditure— Transling Expanses	10,024 19 3			10,024 19 3
	Travelling Expenses B4. General Expenditure — Postal and Telegraphic Services	5 0 0 25 0 0	•••••	•••••	
	Telephones Stationery and Printing	$\begin{array}{cccccccccccccccccccccccccccccccccccc$	·····		$egin{array}{cccccccccccccccccccccccccccccccccccc$
	Gas and Electricity Minor Expenses not elsewhere included	$\begin{array}{cccc}14&15&4\\18&9&0\end{array}$			$ \begin{array}{cccccccccccccccccccccccccccccccccccc$
		10,482 9 10			10,482 9 10
	OTHER SERVICES— C1. Rates and Taxes, City Water and Sewerage C2. Publicans' License Fee—Owners' Contribution under	6,594 16 3			6,594 16 3
	Liquor Amendment (Fees) Act, 1928	700 0 0	88 8 6		788 8 6
		7,294 16 3	88 8 6		7,383 4 9
	Total, Observatory Hill Resumed Area£	21,601 17 11	88 8 6	·····	21,690 6 5

37

.

No. of Ap-	HEAD OF SERVICE.	PAYMENTS UNDER PARLIAMENTARY AUTHORITY.	PAYMENTS, TREASUBER'S ADVANCE VOTE, TO BE APPROPRIATED.	PAYMENTS UNAUTHORISED IN SUSPENSE.	Total.
	TREASURER—continued.	£ s. d.	£ s. d.	£ s. d.	£ s. d.
47	SECTION-RESUMED PROPERTIES.				
	SALABIES AND PAYMENTS IN THE NATURE OF SALARY-			ALC: NOT ALC: NOT ALC: NOT	
	A1. Salaries A3. Allowances A6. Overtime	40 8 2	$ \begin{array}{cccccccccccccccccccccccccccccccccccc$	•••••	$\begin{array}{rrrrrrrrrrrrrrrrrrrrrrrrrrrrrrrrrrrr$
		8 0 0 3,948 9 10	$ 3 6 11 \\ 267 14 7 $	••••••	
	MAINTENANCE AND WORKING EXPENSES (OTHER THAN		207 14 7	·····	4,216 4 5
	 SALARIES)— B1. Subsidiary Staff Charges— Workers' Compensation Insurance Premiums Tea Money B2. Expenses in Connection with Buildings— Repairs, Renewals, and Renovations to Resumed 	$\begin{array}{cccc} 3&16&1\\ 40&9&6\end{array}$	••••••		$\begin{array}{rrrrrrrrrrrrrrrrrrrrrrrrrrrrrrrrrrrr$
	and Other Buildings Caretaking and other Expenses protecting Resumed	1.398 15 10			1,398 15 10
	and other Properties Rent—Storage of Records	$\begin{array}{rrrrrrrrrrrrrrrrrrrrrrrrrrrrrrrrrrrr$			$\begin{array}{cccc} 25 & 6 & 0 \\ 310 & 13 & 4 \end{array}$
	B3. Transport Expenditure— Travelling Expenses Maintenance of Motor Vehicle	76 15 3			76 15 3
	B4. General Expenditure— Postal and Telegraphic Services	342 8 2 224 13 8	••••••	•••••	342 8 2
	Commission on Rents collected	$\begin{array}{cccccccccccccccccccccccccccccccccccc$	••••••		$\begin{array}{cccccccccccccccccccccccccccccccccccc$
	Maintenance of Office Accounting Machines Court Costs—Actions under Landlord and Tenant	0 19 6	••••••	••••••	$\begin{array}{cccc}1&17&10\\9&12&6\end{array}$
	Act Laundry Expenses Minor Expenses not elsewhere included	$egin{array}{cccc} 15 & 0 & 6 \ 2 & 19 & 3 \ 30 & 9 & 4 \end{array}$		·····	$\begin{array}{cccc} 15 & 0 & 6 \\ 2 & 19 & 3 \\ 30 & 9 & 4 \end{array}$
	OTHER SERVICES- Cl. Sewerage and Water Rates, &c., City, Municipal, and	2,488 15 6			2,488 15 6
	 Shire Rates, &c., on Government Properties, and Costs in connection with Appeals C2. Preparing Lands for Sale and clearing lands of noxious weeds under requirements of Section 473 (3) Local 	*61,317 19 6			*61,317 19 6
	Government Act C3. Replacements and repairs to furniture, linen, crockery, etc., in certain coastal cottages not being replacements under occupiers' liability	32 3 9			32 3 9
	C4. Removal of Records	$\begin{array}{ccc}4&3&3\\60&0&0\end{array}$	95 7 2		$\begin{array}{cccc} 4 & 3 & 3 \\ 155 & 7 & 2 \end{array}$
	Resumed and other Properties		100 6 6		100 6 6
		61,414 6 6	195 13 8		61,610 0 2
	Total, Resumed Properties£	67,851 11 10	463 8 3		68,315 0 1
	SECTION-BUREAU OF STATISTICS AND ECONOMICS.				
48	SALARIES AND PAYMENTS IN THE NATURE OF SALARY-	0.099.16	105 0 0		
	A2. Temporary Assistance	$\begin{array}{cccccccc} 9,988 & 16 & 4 \\ 318 & 7 & 2 \\ 193 & 12 & 5 \end{array}$		••••••	$\begin{array}{c ccccccccccccccccccccccccccccccccccc$
		$\frac{195 12 5}{10,500 15 11}$	$ \begin{array}{c cccccccccccccccccccccccccccccccc$	••••••	213 12 11
	MAINTENANCE AND WORKING EXPENSES (OTHER THAN - SALARIES)		201 4 3	••••••	
	Workers' Compensation Insurance Premiums B2. Expenses in Connection with Buildings—	771			771
	Rent B3. Transport Expenditure— Travelling Expenses		•••••		156 0 0
	Travelling Expenses B4. General Expenditure— Postal and Telegraphic Services	$ \begin{array}{cccccccccccccccccccccccccccccccccccc$	*******	••••••	15 13 4
	Freight and Cartage	$\begin{array}{c ccccccccccccccccccccccccccccccccccc$	••••••	••••••	$\begin{array}{c ccccccccccccccccccccccccccccccccccc$
	Maintenance of Office Calculating Machines	$\begin{array}{c ccccccccccccccccccccccccccccccccccc$	11 12 0	••••••	54 3 5 178 1 9 5 10 10
	Laundry Expenses Minor Expenses not elsewhere included			*******	$\begin{array}{ccccccc} 5 & 19 & 10 \\ 0 & 9 & 6 \end{array}$
		581 10 11	11 12 0		593 2 11
	Total, Bureau of Statistics and Economics 🐒	11,082 6 10	218 16 3		11,301 3 1
11430-1414	* For the allocation of this area all				

38

No. of Ap- propriation.	HEAD OF SERVICE.	PAYMENTS PARLIAMEN AUTHORI	TARY		PAYMENTS, TREASURER'S ADVANCE VOTE, TO BE APPROPRIATED.	PAYMENTS UNAUTHORISED IN SUSPENSE.	Total.
		£	s. d	1.	£ s. d.	£ s. d.	£ s. d.
	TREASURER—continued.						
49	SECTION-REGISTRY OF CO-OPERATIVE SOCIETIES AND REGISTRY OF FRIENDLY SOCIETIES.						
	SALARIES AND PAYMENTS IN THE NATURE OF SALARY- A1. Salaries	8,271	8	8	31 2 4		8,302 11 0
	MAINTENANCE AND WORKING EXPENSES (OTHER THAN SALARIES)- B1. Subsidiary Staff Charges-						
	Workers' Compensation Insurance Premiums Tea Money	19 6		$\frac{3}{0}$		••••	$\begin{array}{cccc} 19 & 8 & 3 \\ 6 & 2 & 0 \end{array}$
	B2. Expenses in Connection with Buildings— Rent	1	13	4			206 13 4
	B3. Transport Expenditure— Travelling Expenses		3	2			1,312 3 2
	B4. General Expenditure— Postal and Telegraphic Services	82					$\begin{array}{cccc} 82 & 0 & 8 \\ 20 & 1 & 4 \end{array}$
	Books, Periodicals, and Papers Laundry Expenses	3	$\begin{array}{c} 1\\ 0\\ 3\end{array}$	0	······		$\begin{array}{cccccccccccccccccccccccccccccccccccc$
	Maintenance of Office Calculating Machine	1,652		9			1,652 11 9
	OTHER SERVICES— C2. Subvention to Friendly Societies						83,497 18 4
	C3. Co-operative Building Advisory Committee— Administrative Expenses	997			125 0 0		1,122 18 0
		84,495	16	4	125 0 0		84,620 16 4
	Total, Registry of Co-operative Societies and Registry of Friendly Societies£	94,419	16	9	156 2 4		94,575 19 1
50	SECTION—GOVERNMENT PRINTER. SALARIES AND PAYMENTS IN THE NATURE OF SALARY— A1. Salaries	$ \begin{array}{c c} 70,472 \\ 263 \\ 812 \end{array} $	18 8 11	2 7			70,472 12 4 263 18 10 812 8 2 1,790 11 7 *73,339 10 11
1	MANDER AND WODDER FURDER (OTHER THAN					Trienger and	
	MAINTENANCE AND WORKING EXPENSES (OTHER THAN SALARIES)- B1. Subsidiary Staff Charges-						
	Workers' Compensation Insurance Premiums Tea Money	422 68	10 10				$\begin{array}{cccc} 422 & 10 & 10 \\ 68 & 10 & 7 \end{array}$
	B2. Expenses in Connection with Buildings— Rents	1,197		3			$\begin{array}{rrrrrrrrrrrrrrrrrrrrrrrrrrrrrrrrrrrr$
	Cleaning B3. Subsistence and Transport Expenses— Travelling Expenses	. 967	18 3	3 9			53 3 9
12	Maintenance of Motor Vehicles B4. General Expenditure—	. 122	14	11			122 14 11 $4 0 0$
	Books, Periodicals and Papers Gas and Electricity	. 1,158		0 4			$\begin{array}{rrrrrrrrrrrrrrrrrrrrrrrrrrrrrrrrrrrr$
	Postal and Telegraphia: Services Freight and Cartage	. 217	18	2			$\begin{array}{c} 1,510 & 4 & 0 \\ 217 & 18 & 2 \\ 122 & 14 & 11 \end{array}$
	Casting Rollers Maintenance of Lifts	. 41		6		••••••	$ \begin{array}{cccccccccccccccccccccccccccccccccccc$
	Laundry Expenses	. 158	12	5		•••••••• •••••••	$ \begin{array}{ccccccccccccccccccccccccccccccccc$
	Minor Expenses not el ewhere included			43			32,472 12 3
		*38,633	1	4			*38,633 1 4
	OTHER SERVICE- C1. New Plant and Machinery	. 4,555	2	6			4,555 2 6
							116,527 14 9
	Total, Government Printer					378,358 18 7	7,040,458 14 4
	* For allocation of this expenditure	1				01	

* For allocation of this expenditure over the Departments concerned, see page 94

T

No. of Ap- propriation.	HEAD OF SERVICE.	PAYMENTS UNDER PARLIAMENTARY AUTHORITY,	PAYMENTS, TREASURER'S ADVANCE VOTE, TO BE APPROPRIATED.	PAYMENTS UNAUTHORISED IN SUSPENSE.	TOTAL.
	ATTORNEY-GENERAL AND MINISTER OF JUSTICE.	£ s. d.	£ s. d.	£s.d.	£ s. d.
51	SECTION—ATTORNEY-GENERAL—HEAD OFFICE. SALARIES AND PAYMENTS IN THE NATURE OF SALARY— A1. Salaries A2. Temporary Assistance A3. Allowances A4. Officers on Retirement Leave A6. Overtime	$ \begin{array}{cccccccccccccccccccccccccccccccccccc$	722 4 2 52 1 1 30 8 3 	······································	$17,694 0 5 \\ 52 1 1 \\ 30 8 3 \\ 295 17 1 \\ 9 8 1 \\ \hline \end{array}$
	MAINTENANCE AND WORKING EXPENSES (OTHER THAN SALARIES)— B1. Subsidiary Staff Charges— Workers' Compensation Insurance Premiums Tea Money B3. Transport Expenditure— Travelling Expenses	$ \begin{array}{rrrrrrrrrrrrrrrrrrrrrrrrrrrrrrrrrrrr$	804 13 6	······	$ \begin{array}{rrrrrrrrrrrrrrrrrrrrrrrrrrrrrrrrrrrr$
	 OTHER SERVICES— C1. Defence of Impecunious Prisoners and Aborigines C2. Allowances to Witnesses, Supreme Court, Central Criminal Court and Quarter Sessions C3. Fees to Non-salaried Crown Prosecutors C4. To meet Legal Expenses of all Departments of the State (excluding Verdicts)	$\begin{array}{cccccccccccccccccccccccccccccccccccc$			$\begin{array}{c ccccc} 1,421 & 0 & 9 \\ \hline 244 & 18 & 0 \\ 4,087 & 13 & 9 \\ 577 & 10 & 0 \\ 5,300 & 10 & 1 \\ 42 & 0 & 0 \\ 40 & 0 & 0 \\ 25 & 1 & 6 \\ 131 & 10 & 2 \\ 202 & 0 & 0 \end{array}$
	Total, Attorney-General—Head Office£	10,215 1 10 28,913 4 0	436 1 8 1,240 15 2	·····	10,651 3 6 30,153 19 2
52	SECTION—CROWN SOLICITOR. SALARIES ANI PAYMENTS IN THE NATURE OF SALARY— A1. Salaries A2. Temporary Assistance A3. Allowances A6. Overtime	$\begin{array}{rrrrrrrrrrrrrrrrrrrrrrrrrrrrrrrrrrrr$	856 3 9 186 8 6 62 6 8 1,104 18 11		$\begin{array}{rrrrrrrrrrrrrrrrrrrrrrrrrrrrrrrrrrrr$
	 MAINTENANCE AND WORKING EXPENSES (OTHER THAN SALARIES)— B1. Subsidiary Staff Charges— Workers' Compensation Insurance Premiums Tea Money B3. Transport Expenditure— Travelling Expenses B4. General Expenditur>— Postal and Telegraphic Services Books, Periodicals, and Papers Minor Expenses not elsewhere included 	$\begin{array}{cccccccccccccccccccccccccccccccccccc$			$\begin{array}{cccccccccccccccccccccccccccccccccccc$
53	Total, Crown Solicitorf	644 8 4 22,752 9 7	1,104 18 11		644 8 4 23,857 8 6
	SALARIES AND PAYMENTS IN THE NATURE OF SALARY— A1. Salaries A2. Temporary Assistance A3. Allowances A6. Overtime	$\begin{array}{rrrrrrrrrrrrrrrrrrrrrrrrrrrrrrrrrrrr$	425 16 7 270 9 0 138 11 5 834 17 0	······	$18,190 \ 16 \ 7 \\ 1,414 \ 1 \ 7 \\ 194 \ 19 \ 0 \\ 1,708 \ 10 \ 9 \\ \hline 21,508 \ 7 \ 11$
	Carried forward£	20,673 10 11	834 17 0		21,508 7 11

40

Lie	DETAILED STATEMENT OF PAYMENTS,	CONSOLIDA	TED REVEN	UE FUND—co	ntinued.
No. of Ap- propriation:	HEAD OF SERVICE.	PAYMENTS UNDER PARLIAMENTARY AUTHORITY.	PAYMENTS, TREASURER'S ADVANCE VOTE, TO BE APPROPRIATED.	PAYMENTS UNAUTHORISED IN SUSPENSE.	TOTAL.
53	ATTORNEY-GENERAL AND MINISTER OF JUSTICE—continued. SECTION—COURT REPORTERS—continued.	£ s. d.	£ s. d.	£ s. d.	£ s. d.
	Drought from 1				
	그는 그는 것 같은 것 같은 것이 같은 것 같이 나는 것 같은 것 같		834 17 0		21,508 7 11
	MAINTENANCE AND WORKING EXPENSES (OTHER THAN SALARIES)				
	D2. Expenses in connection with Buildings				3 14 11
	Rent B3. Transport Expenditure— Travelling Evenence				593 6 5
	Travelling Expenses	1,253 17 7			1,253 17 7
	Postal and Telegraphic Services Laundry Expenses	2 10 8			$egin{array}{cccc} 2&7&9\\ 2&19&8 \end{array}$
	Minor Expenses	0 2 9			$ \begin{array}{cccccccccccccccccccccccccccccccccccc$
		1,856 9 1			1,856 9 1
	Total, Court Reportersf	22,530 0 0	834 17 0		23,364 17 0
54	SECTION-THE JUDGES. SALARIES AND PAYMENTS IN THE NATURE OF SALARY-		Service .		
	A1. Salaries	9,677 6 4			9,677 6 4
	A2. Temporary Assistance	$ \begin{array}{ccccccccccccccccccccccccccccccccccc$			$ \begin{array}{ccccccccccccccccccccccccccccccccccc$
		9,759 6 11			9,759 6 11
	MAINTENANCE AND WORKING EXPENSES (OTHER THAN				3,133 0 11
	SALARIES)— Bl. Subsidiary Staff Charges—		AND THE REAL PROPERTY OF		
	Workers' Compensation Insurance Premiums	22 16 5			22 16 5
	B3. Transport Expenditure—				$1 \ 10 \ 6$
	Travelling Expenses	5,294 0 2			5,294 0 2
	Postal and Telegraphic Services Books, Periodicals and Papers	$\begin{array}{rrrrrrrrrrrrrrrrrrrrrrrrrrrrrrrrrrrr$			$\begin{array}{cccccccccccccccccccccccccccccccccccc$
	Minor Expenses not elsewhere included	1 8 9			
- 3		5,685 3 5		•••••	5,685 3 5
	Total, The Judgesf	15,444 10 4			15,444 10 4
55	SECTION-LEGAL AID OFFICE. SALARIES AND PAYMENTS IN THE NATURE OF SALARY- Al. Salaries	2,679 17 4	••••••		2,679 17 4
	MA'NTENANCE AND WORKING EXPENSES (OTHER THAN SALARIES)				
	Workers' Compensation Insurance Premiums B4. General Expenditure—	2 13 3	•••••		2 13 3
	Postal and Telegraphic Services Books, Periodicals and Papers	21 10 0			21 10 0
	Investigation of Claims for Legal Aid	$\begin{array}{rrrrrrrrrrrrrrrrrrrrrrrrrrrrrrrrrrrr$			$\begin{array}{cccccccccccccccccccccccccccccccccccc$
		293 0 8			293 0 8
	Total, Legal Aid Office £	2,972 18 0			2,972 18 0
20					
56	SECTION-MINISTER OF JUSTICE-HEAD OFFICE, SALARIES AND PAYMENTS IN THE NATURE OF SALARY-				
	A1. Salaries A2. Temporary Assistance	$9,195 11 0 \\ 151 19 8$	88 7 2		9,283 18 2
	A3. Allowances A6. Overtime	13 9 6	$\begin{array}{cccccccccccccccccccccccccccccccccccc$		$\begin{array}{cccccccccccccccccccccccccccccccccccc$
		127 14 11			127 14 11
	MAINTENANCE AND HILLER TH	9,488 15 1			9,642 18 5
	MAINTENANCE AND WORKING EXPENSES (OTHER THAN SALARIES)-				
	B1. Subsidiary Staff Charges- Workers' Compensation Insurance Premiums	8 5 4			8 5 4
	B3. Transport Expenditure—	$34 \ 4 \ 6$			
	Travelling Expenses B4. General Expenditure—	$16 \ 19 \ 5$			16 19 5
	Postal and Telegraphic Services Books, Periodicals and Papers	463 10 2			463 10 2
	Maintenance of Office Accounting Machines and	42 12 10	•••••		42 12 10
	Typewriters Fuel	$\begin{array}{c ccccccccccccccccccccccccccccccccccc$			9 10 0 18 16 10
	Minor Expenses not elsewhere included	3 19 10			3 19 10
		597 18 11			597 18 11
1	Carried forwardf	10,086 14 0	154 3 4		10,240 17 4

Arright Status PAYMENTS INDER PAYMENTS. TRACER OFE, TRACETER OF JUSTICE. PAYMENTS. TRACETER OF, TRACETER OF JUSTICE. Database of the status TOTAL. 56 ATTORNEY-GENERAL AND MINISTER OF JUSTICE.—HEAD OFFICE.—etd. £ s. d. £ s. d.
ATTORNEY-GENERAL AND MINISTER OF JUSTICE—continued. 2 5 cm m m m m m m m m m m m m m m m m m
Brought forward
OTHER SERVICES— Cl. For purchase of Samples of Liquor by Licensing Inspectors and Sub-Inspectors for purpose of analysis 23 10 0 23 10 0 23 10 C2. For expenses of Inquiries under Royal Commission Evidence Act No. 23, 1901, Inquiries under Crimes Act, 1900, Section 475, or other Inquiries relating to convictions ordered by the Minister of Justice to be held
C1. For purchase of Samples of Liquor by Licensing Inspectors and Sub-Inspectors for purpose of analysis23 10 023 10C2. For expenses of Inquiries under Royal Commission Evidence Act No. 23, 1901, Inquiries under Crimes Act, 1900, Section 475, or other Inquiries relating to convictions ordered by the Minister of Justice to be held23 10 023 10C3. Remissions and Payments under the authority of the Minister of the whole or portions of Fees paid for Licenses and of the whole or portions of Fines, Costs, and Estreated Recognizances
C2. For expenses of Inquiries under Royal Commission Evidence Act No. 23, 1901, Inquiries under Crimes Act, 1900, Section 475, or other Inquiries relating to convictions ordered by the Minister of Justice to be held 10 0 0 64 2 1 74 2 C3. Remissions and Payments under the authority of the Minister of the whole or portions of Fees paid for Licenses and of the whole or portions of Fines, Costs, and Estreated Recognizances 10 0 0 64 2 1 74 2 C3. To meet Legal Expenses, etc., in Connection with Inquiries and Appeals under Mental Defectives (Convicted Persons) Act, 1939 185 0 0 44 17 9 229 17 3 3 0 3 3 0 3 3 0 3 3 0
Justice to be held10 0 064 2 174 2C3. Remissions and Payments under the authority of the Minister of the whole or portions of Fees paid for Licenses and of the whole or portions of Fines, Costs, and Estreated Recognizances10 0 064 2 174 2185 0 044 17 9229 17C5. To meet Legal Expenses, etc., in Connection with Inquiries and Appeals under Mental Defectives (Convicted Persons) Act, 19393 3 03 3221 13 0108 19 10330 12
Costs, and Estreated Recognizances185 0 044 17 9229 17C5. To meet Legal Expenses, etc., in Connection with Inquiries and Appeals under Mental Defectives (Convicted Persons) Act, 19393 3 03 3 0221 13 0108 19 10330 12
Total, Minister of Justice—Head Office $10,308$ 7 0 263 3 2 $10,571$ 10
57 SECTION-PROTHONOTARY AND REGISTRAR IN DIVORCE.
SALARIES AND PAYMENTS IN THE NATURE OF SALARY— 11,795 7 11 48 8 6 11,843 16 A1. Salaries 11,795 7 11 48 8 6 11,843 16
A2. Temporary Assistance 28 11 6 28 11 A3. Allowances 33 7 4 67 12 0 100 19
11,828 15 3 144 12 0 11,973 7
MAINTENANCE AND WORKING EXPENSES (OTHER THAN SALARIES)
Workers' Compensation Insurance Premiums 8 18 8
Postal and Telegraphic Services 145 17 4 145 17 Books, Periodicals and Papers 43 14 6 43 14
Minor Expenses not elsewhere included 2 3 2 3
200 13 9 200 13
OTHER SERVICE— Cost of copying by photographic process of certain records
Total, Prothonotary and Registrar in Divorce£ 12,029 9 0 174 12 0 12,204 1
58 SECTION-MASTER IN EQUITY.
SALARIES AND PAYMENTS IN THE NATURE OF SALARY— 3,535 16 8 25 15 2 3,561 11
A3. Allowances 68 3 7 68 3
MAINTENANCE AND WORKING EXPENSES (OTHER THAN 3,604 0 3 25 15 2 3,629 15
MAINTENANCE AND WORKING EXPENSES (OTHER THAN SALARIES)— 3,604 0 3 25 15 2 3,629 15 B1. Subsidiary Staff Charges— 1 3 2 1 3 2 1 3
MAINTENANCE AND WORKING EXPENSES (OTHER THAN SALARIES)
MAINTENANCE AND WORKING EXPENSES (OTHER THAN 3,604 0 3 25 15 2 3,629 15 MAINTENANCE AND WORKING EXPENSES (OTHER THAN SALARIES)— B1. Subsidiary Staff Charges— Workers' Compensation Insurance Premiums 1 3 2 1 3 2 B4. General Expenditure— Postal and Telegraphic Services 2 10 0 2 10 81 16 1 2 10
MAINTENANCE AND WORKING EXPENSES (OTHER THAN SALARIES)— 3,604 0 3 25 15 2 3,629 15 B1. Subsidiary Staff Charges— Workers' Compensation Insurance Premiums 1 3 2 1 3 2 B4. General Expenditure— Postal and Telegraphic Services 2 10 0 2 10 81 16 1 2 10 81 16 1 Minor Expenses not elsewhere included 0 7 8 0 7
MAINTENANCE AND WORKING EXPENSES (OTHER THAN SALARIES)— 3,604 0 3 25 15 2 3,629 15 B1. Subsidiary Staff Charges— Workers' Compensation Insurance Premiums 1 3 2 1 3 2 B4. General Expenditure— Postal and Telegraphic Services 2 10 0 1 3 2 Books, Periodicals and Papers 81 16 1 81 16 Minor Expenses not elsewhere included 0 7 8 0 7 85 16 11 85 16
MAINTENANCE AND WORKING EXPENSES (OTHER THAN SALARIES)— B1. Subsidiary Staff Charges— Workers' Compensation Insurance Premiums 3,604 0 3 25 15 2 3,629 15 B1. Subsidiary Staff Charges— Workers' Compensation Insurance Premiums 1 3 2 1 3 2 B4. General Expenditure— Postal and Telegraphic Services 2 10 0 1 3 2 Books, Periodicals and Papers 2 10 0 81 16 2 2 10 Minor Expenses not elsewhere included 85 16 11 85 16 0 7 8 0 7 59 SECTIONPUBLIC TRUSTEE. 59 SECTIONPUBLIC TRUSTEE. 50 515 2 3,715 12
MAINTENANCE AND WORKING EXPENSES (OTHER THAN SALARIES)— 3,604 0 3 25 15 2
MAINTENANCE AND WORKING EXPENSES (OTHER THAN SALARIES)- 3,604 0 3 25 15 2 3,629 15 B1. Subsidiary Staff Charges- Workers' Compensation Insurance Premiums 1 3 2 1 3 2 1 3 B4. General Expenditure- Postal and Telegraphic Services 2 10 0 2 10 2 10 Books, Periodicals and Papers 81 16 1 81 16 81 16 Minor Expenses not elsewhere included 0 7 8 0 7 85 16 11 85 16 11 85 16 Total, Master in Equity 1 3,689 17 2 25 15 2 3,715 12 59 SECTION -PUBLIC TRUSTEE. 3,689 17 2 25 15 2 3,715 12 A1. Salaries 50,178 18 3 1,409 8 4 51,588 6 A2. Allowances 1,136 16 1 1,136 16 1 1,136 16 1 A4. Officers on Retirement Leave 911 14 10 911 14 10 911 14
MAINTENANCE AND WORKING EXPENSES (OTHER THAN SALARIES)— 3,604 0 3 25 15 2 3,629 15 B1. Subsidiary Staff Charges— Workers' Compensation Insurance Premiums B4. General Expenditure— Postal and Telegraphic Services
MAINTENANCE AND WORKING EXPENSES (OTHER THAN SALARIES)- 3,604 0 3 25 15 2 3,629 15 B1. Subsidiary Staff Charges- Workers' Compensation Insurance Premiums 1 3 2 1 3 2 1 3 B4. General Expenditure- Postal and Telegraphic Services 2 10 0 2 10 2 10 Books, Periodicals and Papers 2 10 0 2 10 81 16 1 Minor Expenses not elsewhere included 0 7 8 0 7 85 16 11 85 16 Total, Master in Equity £ 3,689 17 2 25 15 2 3,715 12 59 SECTION -PUBLIC TRUSTEE. 50,178 18 3 1,409 8 4 51,588 6 A1. Salaries 50,178 18 3 1,409 8 4 51,588 6 A2. Allowances 911 14 10 911 14 911 14

No. of Ap. propriation.	HEAD OF SERVICE.	PAYMENTS UNI PARLIAMENTA AUTHORITY.	RY	PAYMENTS, TREASURER'S ADVANCE VOTE, TO BE APPROPRIATED.	PAYMENTS UNAUTHORISED IN SUSPENSE.	Total.
	ATTORNEY-GENERAL AND MINISTER OF JUSTICE—continued.	£s.	d.	£s.d.	£ s. d.	£ s. d.
60	SECTION—PUBLIC TRUSTEE—continued. Brought forward£	52,920 13	3	1,409 8 4		54,330 1 7
	MAINTENANCE AND WORKING EXPENSES (OTHER THAN SALARIES)-					
	B1. Subsidiary Staff Charges— Workers' Compensation Insurance Premiums	39 0	5			39 0 5
	Employer's Contributions to the Superannuation Fund Tea Money	1,313 3				$\begin{array}{rrrrrrrrrrrrrrrrrrrrrrrrrrrrrrrrrrrr$
	B2. Expenses in Connection with Buildings Rent of Offices and Stores	3,035 9				3,035 9 6 48 3 0
	Insurance on Contents Office Fittings and Repairs Cleaning	. 93 2	6	435 3 3	••••••	$\begin{array}{rrrrrrrrrrrrrrrrrrrrrrrrrrrrrrrrrrrr$
	B3. Subsistence and Transport Expenditure— Travelling Expenses	. 21 11	3			21 11 3
	B4. General Expenditure— Postal and Telegraphic Services Books and Bookbinding	. 69 17	1			$\begin{array}{cccccccccccccccccccccccccccccccccccc$
	Gas and Electricity	. 538 6	2			$\begin{array}{cccccccccccccccccccccccccccccccccccc$
	Audit Fee Advertising Furniture and Office Appliances and Maintenance	. 638 4				638 4 11
	of Typewriters, etc	$\begin{array}{cccccccccccccccccccccccccccccccccccc$		•••••		$\begin{array}{rrrrrrrrrrrrrrrrrrrrrrrrrrrrrrrrrrrr$
	Miscellaneous Expenses, including Items no recoverable from Estates		3			129 17 3
	Tatal Dublic Tructor	$\begin{array}{c ccccccccccccccccccccccccccccccccccc$		$ \begin{array}{r} 435 & 3 \\ \hline 1,844 & 11 & 7 \end{array} $		$ \begin{array}{r} 10,560 \ 16 \ 4 \\ \hline 64,890 \ 17 \ 11 \end{array} $
60	Total, Public Trustee					
	SALARIES AND PAYMENTS IN THE NATURE OF SALARY-			194 18 4		4,567 9 2 989 19 2
	A2. Temporary Assistance			17 9 2		213 0 2
	MAINTENANCE AND WORKING EXPENSES (OTHER THAN	5,558 1	1 0			5,770 8 6
	SALARIES)— B1. Subsidiary Staff Charges—					
	Workers' Compensation Insurance Premiums B4. General Expenditure— Postal and Telegraphic Services					$ \begin{array}{c ccccccccccccccccccccccccccccccccccc$
	Books, Periodicals and Papers Minor Expenses not elsewhere included	. 10 (0 0	A 1999 CONSTRUCTION OF A 1999 CONSTRUCTURA A 1990 CONSTRUCTURA A 1999		$ \begin{array}{cccccccccccccccccccccccccccccccccccc$
		103 16	62			103 16 2
	Total, Probate Office	£ 5,661 17	7 2	212 7 6		5,874 4 8
61	Section—Sheriff. Salaries and Payments in the Nature of Salary— Al. Salaries	. 26,276 2	2 10			26,276 2 10
	A2. Temporary Assistance	. 6,143 4 . 398 1	$\begin{array}{ccc} 4 & 1 \\ 1 & 2 \end{array}$			$\begin{array}{cccccccccccccccccccccccccccccccccccc$
	A4. Officers on Retirement Leave A6. Overtime	. 716 (••••••	•••••	$\begin{array}{cccc} 716 & 0 & 0 \\ 75 & 2 & 10 \end{array}$
		33,609	0 11	•••••		33,609 0 11
	MAINTENANCE AND WORKING EXPENSES (OTHER THAT SALARIES)-	N				
	Bl. Subsidiary Staff Charges— Workers' Compensation Insurance Premiums	207 '				207 7 11
	B2. Expenses in Connection with Buildings-	39 8	80 76			39 8 0
	B3. Subsistence and Transport Expenses— Travelling and Removal Expenses		-			6,093 18 11
	B4. General Expenditure— Postal and Telegraphic Services Books, Periodicals, and Papers	760 1		A CONTRACTOR OF A CONTRACTOR A CONTRACTO		$\begin{array}{c ccccccccccccccccccccccccccccccccccc$
	Laundry Expenses	184	1 10			$ \begin{array}{c ccccccccccccccccccccccccccccccccccc$
	Court-house Grounds, Casual Labour Seeds, Plants, Fertilisers for Gardens	217 10	6 0			$\begin{array}{c} 43 & 10 \\ 217 & 16 & 0 \\ 0 & 18 & 11 \end{array}$
	Repairs of Clocks, and Winding Turret Clocks	23	56			23 5 6
	Lawn Mowers, Tools, and Repairs of same Fuel	337				$\begin{array}{cccccccccccccccccccccccccccccccccccc$
	Minor expenses not elsewhere included		6 2			53 6 2
	Carried forward	7,968 1				7,968 18 9 41,577 19 8
	Carried forward	£ 41,577 1	98	••••••		41,077 19 0

Fo. of Ap- propriation.	HEAD OF SERVICE.	PAYMENTS UNDER PARLIAMENTARY AUTHORITY.	PAYMENTS, TREASURER'S ADVANCE VOTE, TO BE APPROPRIATED.	PAYMENTS UNAUTHORISED IN SUSPENSE.	TOTAL.
A .	ATTORNEY-GENERAL AND MINISTER OF JUSTICE—continued.	£ s. d.	£ s. d.	£ s. d.	£ s. d.
61	SECTION—SHERIFF—continued.				
	Brought forward£	41,577 19 8			41,577 19 8
	OTHER SERVICES— Cl. Fees for Jurors C2. Meals for Jurors C3. Expenses of Drives and Views for Jurors	$\begin{array}{rrrrrrrrrrrrrrrrrrrrrrrrrrrrrrrrrrrr$	217 7 0	······	$\begin{array}{cccccccccccccccccccccccccccccccccccc$
	And the second s	11,560 4 3	217 7 0		11,777 11 3
	Total, Sheriff£	53,138 3 11	217 7 0		53,355 10 11
62	SECTION-DISTRICT COURTS.			State of the second sec	
-	SALARIES AND PAYMENTS IN THE NATURE OF SALARY-	3,496 0 3	74 1 3		3,570 1 6
	A1. Salaries A2. Temporary Assistance A3. Allowances	$\begin{array}{c} 3,430 & 0 & 3 \\ 992 & 18 & 2 \\ 24 & 19 & 9 \end{array}$	$\begin{array}{cccccccccccccccccccccccccccccccccccc$	••••••	$\begin{array}{cccccccccccccccccccccccccccccccccccc$
	Ao. Anowalices	4,513 18 2	213 17 0		4,727 15 2
	MAINTENANCE AND WORKING EXPENSES (OTHER THAN			and the second	
	SALARIES)— B1. Subsidiary Staff Charges— Workers' Compensation Insurance Premiums Tea Money	$ \begin{array}{cccccccccccccccccccccccccccccccccccc$	······		$\begin{array}{cccc} 21 & 10 & 6 \\ 11 & 2 & 6 \end{array}$
	B4. General Expenditure— Postal and Telegraphic Services	$\begin{array}{ccc} 63 & 1 & 11 \\ 44 & 0 & 0 \end{array}$			$\begin{array}{ccc} 63 & 1 & 11 \\ 44 & 0 & 0 \end{array}$
	Books, Periodicals and Papers Minor Expenses not elsewhere included			••••••	3 6 11
		143 1 10			143 1 10
	OTHER SERVICE— Cl. Fees for Jurors	708 3 0	· · · · · · · · · · · · · · · · · · ·		708 3 0
	Total, District Courtsf	5,365 3 0	213 17 0		5,579 0 0
63	SECTION-CHIEF INDUSTRIAL MAGISTRATE'S COURT.	C. Stereok by	le state de la		
	SALARIES AND PAYMENTS IN THE NATURE OF SALARY-	1,844 16 6			1,844 16 6
	MAINTENANCE AND WORKING EXPENSES (OTHER THAN Salaries)-				
	B1. Subsidiary Staff Charges— Workers' Compensation Insurance Premiums	1 8 3			1 8 3
	B4. General Expenditure— Postal and Telegraphic Services	0 15 0			$\begin{smallmatrix}&0&15&0\\&2&8&3\end{smallmatrix}$
	Books, Periodicals, and Papers		-		
	Total, Chief Industrial Magistrate's Court				1,849 8 0
64					
	SALARIES AND PAYMENTS IN THE NATURE OF SALARY-	1 1 1 1 1 1		Care un	0.001.10
	A1. Salaries	. 171 13 2		••••••	$\begin{array}{c ccccccccccccccccccccccccccccccccccc$
	A4. Officers on Retirement Leave A6. Overtime	. 297 16 7	2 2 10		$\begin{array}{c ccccccccccccccccccccccccccccccccccc$
		2,691 7 10	2 2 10		2,693 10 8
	MAINTENANCE AND WORKING EXPENSES (OTHER THAT SALARIES)	1000			0.10.77
	Workers' Compensation Insurance Premiums B3. Transport Expenditure— Travelling Expenses	A Contract of the second se	a second and a second second		2 13 7 576 5 11
	B4. General Expenditure— Postal and Telegraphic Services Expenses of Receiving and Recovering Dead Bodie	$\begin{array}{cccccccccccccccccccccccccccccccccccc$			$\begin{array}{cccc} 31 & 1 & 8 \\ 76 & 10 & 0 \end{array}$
	Caretaking, Morgues Fuel	$\begin{array}{cccccccccccccccccccccccccccccccccccc$)		$\begin{array}{cccccccccccccccccccccccccccccccccccc$
	Minor Expenses not elsewhere included		l		
		795 0			
L	Carried forward	$ \pounds 3,486 8 $	2 2 2 10		3,488 11 0

43

1.1	DETAIL STATEMENT OF PAYMENTS, (JONSOLIDAT.	ED REVENUE	FUND—conti	nued.
No. of Ap- propriation.	HEAD OF SERVICE.	PAYMENTS UNDER PARLIAMENTARY AUTHORITY.	PAYMENTS, TREASURER'S ADVANCE VOTE, TO BE APPROPRIATED.	PAYMENTS UNAUTHORISED IN SUSPENSE,	TOTAL.
	ATTORNEY-GENERAL AND MINISTER OF JUSTICE—continued.	£ s. d.	£ s. d.	£ s. d.	£ s. d.
64	SECTION—CORONERS—continued.				
	Brought forwardf	3,486 8 2	2 2 10		9 400 11
	OTHER SERVICES-			••••••	3,488 11 0
	C1. Expenses of Witnesses at Coroners' Inquiries C2. Fees for Jurors C3. Fees to Coroners	25 11 0	70 0 7	······	$\begin{array}{ccccccc} 420 & 0 & 7 \\ 25 & 11 & 0 \\ 942 & 0 & 0 \end{array}$
		1,317 11 0	70 0 7		1,387 11 7
	Total, Coronersf	4,803 19 2	72 3 5	- Constant of the state	-
					4,876 2 7
65	SECTION-PETTY SESSIONS.			A STATE OF THE STATE	
	SALARIES AND PAYMENTS IN THE NATURE OF SALARY-				
	Al. Salaries	133,256 14 7	194 0 10		133,450 15 5
	A2. Temporary Assistance	8 257 10 4			1,238 19 7
	A4. Officers on Retirement Leave A6. Overtime	$198 \ 3 \ 8$	214 12 4	·····	$\begin{array}{cccccccccccccccccccccccccccccccccccc$
					56 4 7
		143,007 12 9	408 13 2		143,416 5 11
	MAINTENANCE AND WORKING EXPENSES (OTHER THAN SALARIES)	Frank and			
	Workers' Compensation Insurance Premiums Tea Money	. 187 5 9			187 5 9
	B2, Expenses in Connection with Buildings_	and the second second		•••••	93 12 8
	Window Cleaning	$\begin{array}{rrrr}1&2&6\\168&12&1\end{array}$	•••••		1 2 6
	B3. Transport Expenditure—				$168 \ 12 \ 1$
	Travelling and Removal Expenses B4. General Expenditure—	9,843 2 6			9,843 2 6
1.0	Postal and Telegraphic Services Books, Periodicals, and Papers	4,883 18 5			4,883 18 5
	Freight and Cartage	$\begin{array}{cccccccccccccccccccccccccccccccccccc$			$\begin{array}{cccccccccccccccccccccccccccccccccccc$
	Court-house Grounds—Upkeep of Laundry Expenses	$\begin{array}{cccccccccccccccccccccccccccccccccccc$			103 13 11
	Fuel (Coal, Coke, and Firewood)	180 13 11		•••••	$\begin{array}{cccc} 48 & 7 & 4 \\ 180 & 13 & 11 \end{array}$
	Minor Expenses not elsewhere included	20 18 0			20 18 0
	OTHER SERVICES-	16,196 11 10			16,196 11 10
	 C1. Fees to Special Interpreters not in receipt of Salary C2. Allowances to witnesses attending Police Courts Refund to P.H. Bedser of witnesses' expenses paid in connection with his conviction at the Water Police 	$\begin{array}{ccc} 60 & 0 & 0 \\ 982 & 3 & 9 \end{array}$	8 9 6		$\begin{array}{cccc} 68 & 9 & 6 \\ 982 & 3 & 9 \end{array}$
	Court for breaches of Motor Traffic Act		4 5 0		4 5 0
	Cost of copying by photographic process of certain records at the Children's Court, Sydney		211 0 4		
	Refund of amount of compensation paid on behalf of				211 0 4
	certain Returned Soldiers for release of H. West Bonus to J. G. Trenwith, C.P.S. Branch, in con-	••••••	0 11 3		0 11 3
	nection with suggestion for substitution of Card Index for Moneys Due Book		5 0 0		
	,				5 0 0
		1,042 3 9	229 6 1		1,271 9 10
	Total, Petty Sessionsf	160,246 8 4	637 19 3		160,884 7 7
66	Sporton Deserve				
	SECTION—PRISONS.				
	SALARIES AND PAYMENTS IN THE NATURE OF SALARY- Al. Salaries and Wages	139 462 16 4	255 1 0	a second second	100 odd
	A2. Temporary Assistance	$\begin{array}{cccccccccccccccccccccccccccccccccccc$	355 1 0		$\begin{array}{c ccccccccccccccccccccccccccccccccccc$
	A3. Allowances A4. Officers on Retirement Leave	$\begin{array}{rrrr} 746 & 2 & 5 \\ 1,927 & 7 & 4 \end{array}$			746 2 5
	A6. Overtime	5 6 9	••••••		$\begin{array}{c ccccccccccccccccccccccccccccccccccc$
		152,931 11 5	355 1 0		153,286 12 5
	MAINTENANCE AND WORKING EXPENSES (OTHER THAN				a decent to be
	SALARIES)-				
	B1. Subsidiary Staff Charges— Workers' Compensation Insurance Premiums	922 11 8			922 11 8
	Tea Money B2. Expenses in Connection with Buildings-	16 14 6			$\begin{array}{cccccccccccccccccccccccccccccccccccc$
	Minors Repairs and Additions to Buildings	422 15 5			422 15 5
	Rent B3. Subsistence and Transport Expenditure-	91 0 0			91 0 0
	Travelling and Removal Expenses	3,456 3 7			3,456 3 7
	Maintenance of Motor Vehicles	2,038 6 8			2,038 6 8
	Carried forward£	6,947 11 10			6,947 11 10
	Carried forward£	152,931 11 5	355 1 0		153,286 12 5

ATTORNEY GENERAL AND MINISTER OF JUSTICE—confinued. £ s. d. £ s.	\pounds s. d. 153,286 12 5 6,947 11 10 786 6 2 129 17 1 4,304 15 8 21,146 2 5 40 19 1 9,073 0 3 77 18 9 1,691 1 10 312 3 1 122 17 9 217 13 5 1,148 15 6 9 0 0 19 0 0 4 4 0 100 15 0 77 17 10 725 18 2 54,345 5 2 101,281 3 0 688 13 3 155 8 0 844 1 3 255,411 16 8
Brought forward 152,931 11 5 355 1 0 MAINTENANCE AND WORKING EXPENSES (OTHER THAN SALARES)—continued. Brought forward 6,947 11 10 B4. General Expenditure— Postal and Telegraphic Services 786 6 2	$\begin{array}{cccccccccccccccccccccccccccccccccccc$
MAINTENANCE AND WORKING EXPENSES (OTHER THAN SALARIES)—continued. Brought forward 6,947 11 10 B4. General Expenditure— Postal and Telegraphic Services 786 6 2	$\begin{array}{cccccccccccccccccccccccccccccccccccc$
SALAMES—continued. Brought forward f B4. General Expenditure— 786 6 2 Books, Periodicals, and Papers 129 17 1 Fuel and Light 4304 15 8 Provisions and Drugs for Prisoners 21,146 2 5 Photography in Gaols 40 19 1 Gratuities to Prisoners for work performed 9,073 0 3 Expenses of Printing in Gaols 77 18 9 Freight and Cartage 1,691 10 10 Special Mcdical and Dental Attention 122 17 9 Seed, Pertilisers, &c., for Gaol Farms 21,148 16 11 Purchase of Livestock 9 0 0 124 17 10 Packing 19 0 0 1148 16 1148 16 Purchase of Office Machines 4 4 0 100 15 0 Minor Expenses not elsewhere included 77 10<	$\begin{array}{rrrrrrrrrrrrrrrrrrrrrrrrrrrrrrrrrrrr$
B4. General Expenditure— Postal and Telegraphic Services 786 6 2 Books, Periodicals, and Papers 129 17 1 Fuel and Light 4,304 15 8 Provisions and Drugs for Prisoners 21,146 2	$\begin{array}{rrrrrrrrrrrrrrrrrrrrrrrrrrrrrrrrrrrr$
B4. General Expenditure— Postal and Telegraphic Services 786 6 2 Books, Periodicals, and Papers 129 17 1 Fuel and Light 4,304 15 8 Provisions and Drugs for Prisoners 21,146 2	$\begin{array}{rrrrrrrrrrrrrrrrrrrrrrrrrrrrrrrrrrrr$
Books, Periodicals, and Papers 120 17 1 Fuel and Light 43.304 15 8 Provisions and Drugs for Prisoners 21,146 2 5 Photography in Gaols 40 19 1 Gratuities to Prisoners for work performed 9,073 0 3 Expenses of Printing in Gaols 77 18 9 Provisions and Dengs and Cattle 312 3 1 Special Medical and Dental Attention 122 17 9 Seed, Pertilisers, &c., for Gaol Farms 217 13 5 Minor Repairs, Additions and Renewals of Gaol 1,148 15 6 Purchase of Livestock 9 0 0 Packing 19 0 0 Minor Expenses not elsewhere included 77 17 10 B5. Provision of Food for Staff 75 18 2 B6. Purchase of Motor Vehicles 54,345 5 2 C1. Purchase of Motor Vehicles 688 13 3 C2. Fees Payable to Visiting Committee—Mental Defectives (Convicted Persons) Act, No. 19 of 1939. 155 8 0 St44 1 3 3 Total, Prisons 255,056 15 8 355 1 0	$\begin{array}{cccccccccccccccccccccccccccccccccccc$
Provisions and Drugs for Prisoners 4.304 15 8 Provisions and Drugs for Prisoners 21,146 2 5 Minor Repairs of Printing in Gaols 9,073 0 3 Freight and Cartage 1,691 1 10 Forder for Horses and Cattle 312 3 1 Special Medical and Dental Attention 122 17 9 Seed, Fertilisers, &c., for Gaol Farms 217 13 5 Minor Repairs, Additions and Renewals of Gaol 1,148 15 6 Purchase of Livestock 9 0 0 Packing 19 0 0 Minor Kepenses not elsewhere included 77 17 10 Minor Kepenses not elsewhere included 77 17 17 10 B5. Provision of Food for Staff 725 18 2 B6. Purchase of Motor Vehicles 54,345 5 2 C1. Purchase of Motor Vehicles 688 13 3 C2. Fees Payable to Visiting Committee—Mental Defectives (Convicted Persons) Act, No. 19 of 1939. 155 8 0 St44 1 3 3 Total, Prisons 255,056 15 8 355 1 0	$\begin{array}{cccccccccccccccccccccccccccccccccccc$
Gratuities to Prisoners for work performed 40 19 1 Gratuities to Prisoners for work performed 9,073 0 3 Expenses of Printing in Gaols 77 18 9 Freight and Cartage 1,691 1 10 Fodder for Horses and Cattle 312 3 1 Special Medical and Dental Attention 122 17 9 Seed, Fertilisers, &c., for Gaol Farms 217 13 5 Minor Repairs, Additions and Renewals of Gaol 1,148 15 6 Purchase of Livestock 9 0 0 Packing 19 0 0 Minor Expenses not elsewhere included 77 17 10 B5. Provision of Food for Staff 725 18 2 B6. Purchases—Manufacturing Stores, Plant, and General 54,345 5 2 B6. Purchase of Motor Vehicles 688 13 3 C2. Fees Payable to Visiting Committee—Mental Defectives (Convicted Persons) Act, No. 19 of 1939. 155 8 0 Stat 1 3	$\begin{array}{cccccccccccccccccccccccccccccccccccc$
Tright and Cartage 77 18 9 Freight and Cartage 1,691 1 10 Fodder for Horses and Cattle 312 3 1 Special Medical and Dental Attention 122 17 9 Seed, Fertilisers, &c., for Gaol Farms 217 13 5 Minor Repairs, Additions and Renewals of Gaol 9 0 0 Plant 1,148 15 6 Purchase of Livestock 9 0 0 Packing 19 0 0 Minor Expenses not elsewhere included 77 17 10 B5. Provision of Food for Staff 77 17 10 B6. Purchases—Manufacturing Stores, Plant, and General 100 15 0 Minor Expenses—Manufacturing Stores, Plant, and General 101,281 3 0 C1. Purchase of Motor Vehicles 688 13 3 C2. Fees Payable to Visiting Committee—Mental Deftectives (Convicted Persons) Act, No. 19 of 1939 155 8 0 Total, Prisons 255,056 15 8 355 1 0	$\begin{array}{cccccccccccccccccccccccccccccccccccc$
Fredght and Cartage 1,691 1 10 Fodder for Horses and Cattle 312 3 1 Special Medical and Dental Attention 312 3 1 Winor Repairs, Additions and Renewals of Gaol 1,148 15 6 Purchase of Livestock 9 0 0 Bt 9 0 0 Packing 19 0 0 Minor Expenses not elsewhere included 77 17 10 Minor Expenses not elsewhere included 77 17 10 Bt Purchases of Motor Staff Requisites 54,345 5 2 Otmek Services – 101,281 3 0 C1. Purchase of Motor Vehicles 688 13 3 C2. Fees Payable to Visiting Committee—Mental Defectives (Convicted Persons) Act, No. 19 of 1939. 155 8 0 St44 1 3 312 Total, Prisons 255,056 15 8 355 1 0	$\begin{array}{cccccccccccccccccccccccccccccccccccc$
Special Medical and Dental Attention 122 17 9 Seed, Fertilisers, &c., for Gaol Farms 217 13 5 Minor Repairs, Additions and Renewals of Gaol 1,148 15 6 Plant 9 0 0 Packing 19 0 0 Minor Expenses not elsewhere included 4 4 0 Minor Expenses not elsewhere included 77 17 10 B5. Provision of Food for Staff 725 18 2 B6. Purchases of Motor Vehicles 54,345 5 2 C1. Purchase of Motor Vehicles 688 13 3 C2. Fees Payable to Visiting Committee—Mental Defeetives (Convicted Persons) Act, No. 19 of 1939. 155 8 0 Total, Prisons 70 1939.	$\begin{array}{cccccccccccccccccccccccccccccccccccc$
Information reparts, Additions and Renewals of Gaol 1,148 15 6	$\begin{array}{cccccccccccccccccccccccccccccccccccc$
Plant 1,148 15 6 Purchase of Livestock 9 0 0 Packing 19 0 0 Maintenance of Office Machines 4 4 0 Rent of Land 100 15 0 Minor Expenses not elsewhere included 77 17 10 B5. Provision of Food for Staff 725 18 2 B6. Purchases—Manufacturing Stores, Plant, and General 54,345 5 2 Ofther SERVICES— 101,281 3 0 C2. Fees Payable to Visiting Committee—Mental Defectives (Convicted Persons) Act, No. 19 of 1939 155 8 0 Total, Prisons £255,056 15 8 355 1 0	$\begin{array}{cccccccccccccccccccccccccccccccccccc$
Maintenance of Office Machines	$\begin{array}{cccccccccccccccccccccccccccccccccccc$
Minor Expenses not elsewhere included 100 15 0	$\begin{array}{ccccccc} 4 & 4 & 0 \\ 100 & 15 & 0 \\ 77 & 17 & 10 \\ 725 & 18 & 2 \\ \hline 54,345 & 5 & 2 \\ \hline 101,281 & 3 & 0 \\ \hline 688 & 13 & 3 \\ \hline 155 & 8 & 0 \\ \hline 844 & 1 & 3 \\ \end{array}$
B0. Provision of Food for Staff 725 18 2 B6. Purchases—Manufacturing Stores, Plant, and General Requisites 725 18 2 0fmer 54,345 5 2 0fmer Services— 101,281 3 0 0fmer Services— 688 13 3 C2. Fees Payable to Visiting Committee—Mental Defeetives (Convicted Persons) Act, No. 19 of 1939 155 8 0 Total, Prisons	$\begin{array}{cccccc} 77 & 17 & 10 \\ 725 & 18 & 2 \\ \hline 54,345 & 5 & 2 \\ \hline 101,281 & 3 & 0 \\ \hline 688 & 13 & 3 \\ \hline 155 & 8 & 0 \\ \hline 844 & 1 & 3 \\ \end{array}$
B0. Furchases—Manufacturing Stores, Plant, and General Requisites 54,345 5 2 0fHer Services— C1. Purchase of Motor Vehicles 101,281 3 0 C2. Fees Payable to Visiting Committee—Mental Defectives (Convicted Persons) Act, No. 19 of 1939 688 13 3 844 1 3 Total, Prisons £ 255,056 15 8 355 1 0	$\begin{array}{cccccccc} 54,345 & 5 & 2 \\ \hline 101,281 & 3 & 0 \\ \hline 688 & 13 & 3 \\ \hline 155 & 8 & 0 \\ \hline 844 & 1 & 3 \end{array}$
OTHER SERVICES 101,281 3 0 C1. Purchase of Motor Vehicles 688 13 3 C2. Fees Payable to Visiting CommitteeMental Defectives (Convicted Persons) Act, No. 19 of 1939 155 8 0 Total, Prisons	$\begin{array}{cccccccccccccccccccccccccccccccccccc$
OTHER SERVICES	$\begin{array}{cccccccccccccccccccccccccccccccccccc$
C2. Fees Payable to Visiting Committee—Mental Defectives (Convicted Persons) Act, No. 19 of 1939 155 8 0 844 1 3 844 1 3 Total, Prisons	$\begin{array}{cccc} 155 & 8 & 0 \\ \hline 844 & 1 & 3 \end{array}$
Total, Prisons 844 1 3 255,056 15 8 355 1 0	844 1 3
Total, Prisons£ 255,056 15 8 355 1 0	the second second
	255,411 16 8
67 SECTION _ PEGISTRU C.	
SALARIES AND PAYMENTS IN THE NATURE OF SALARY— 113,262 2 9 1,639 9 9 A1. Salaries 30 12 0 A2. Temporary Assistance 531 18 11 A4. Officers on Retirement Leave 822 17 2 A6. Overtime 297 19 6	$\begin{array}{rrrrrrrrrrrrrrrrrrrrrrrrrrrrrrrrrrrr$
MAINTENANCE AND WORKING E	116,585 0 1
MAINTENANCE AND WORKING EXPENSES (OTHER THAN SALARIES)— B1. Subsidiary Staff Charges— Worker's Compensation Insurance Premiums Tea Money B2. Frances and the second	131 18 9
Alteration and Removal of Office Fittings	176 17 4
Travelling and Removal Expenses	1 10 0
Postal and Telegraphic Services	384 9 2
Freicht and Context and Papers	1,197 3 9 73 2 5
maintenance and Repairs to Mechanical Appliances at 18 a	26 17 6
Contract Drafting, Engrossing and Typing	$\begin{array}{cccccccccccccccccccccccccccccccccccc$
Fuel (Coal, Coke and Firewood) 47 10 4	$\begin{array}{cccccccccccccccccccccccccccccccccccc$
Minor Expenses not alcorrhom included and 840 16 11	$\begin{array}{cccc} 30 & 10 & 0 \\ 840 & 16 & 11 \end{array}$
	9 18 10
9,285 4 9	9,285 4 9
C1. Advertising, C2. Remission of Fees in certain cases under the 695 19 9	695 19 9
Companies Act, 1936	
	$\begin{array}{cccc} 3 & 18 & 0 \\ 664 & 10 & 0 \end{array}$
Money Lenders and Infants' Loans Act, 1941 26 10 11	26 10 11
1,098 0 3 292 18 5	1,390 18 8
LUTAL ATTODNEY CONTRACT IN ST	127,261 3 6
TOTAL, ATTORNEY-GENERAL AND MINISTER OF JUSTICE £ 793,137 12 9,129 16 4 8	802,267 8 4

No. of Ap- propriation.	HEAD OF SERVICE.	PAYMENTS UNDER PARLIAMENTARY AUTHORITY.	PAYMENTS, TREASURER'S ADVANCE VOTE, TO BE APPROPRIATED.	PAYMENTS UNAUTHORISED IN SUSPENSE.	TOTAL.
		£ s. d.	£ s. d.	£ s. d.	£ s. d.
	SECRETARY FOR LANDS.				
68	SECTION-LANDS ADMINISTRATION.				
	SALARIES AND PAYMENTS IN THE NATURE OF SALARY— A1. Salaries A2. Temporary Assistance A3. Allowances A4. Officers on Retirement Leave A6. Overtime	$\begin{array}{rrrrrrrrrrrrrrrrrrrrrrrrrrrrrrrrrrrr$	1,008 13 2 	······································	$\begin{array}{cccccccccccccccccccccccccccccccccccc$
		168,224 3 3	1,008 13 2		169,232 16 5
	MAINTENANCE AND WORKING EXPENSES (OTHER THAN Salaries)-				
	B1. Subsidiary Staff Charges— Workers' Compensation Insurance Premiums Tea Money	$\begin{array}{cccccccccccccccccccccccccccccccccccc$		······	$\begin{array}{cccccccccccccccccccccccccccccccccccc$
	B3. Transport Expenditure— Travelling and Removal Expenses B4. General Expenditure—	8,797 1 4 233 7 4			8,797 1 4 233 7 4
	Fuel (Kerosene, Coal, Coke and Firewood) Postal and Telegraphic Services Books, Periodicals and Papers Freight and Cartage Fees to Members of Local Land Boards	$\begin{array}{cccccccccccccccccccccccccccccccccccc$		······	$\begin{array}{cccccccccccccccccccccccccccccccccccc$
	Preparation of Deeds by Contract Plans, Tracings, and Copying by Contract Commission and Sundry Expenses—Sale of Crown Lands	$1,742 \ 17 \ 5$ $589 \ 2 \ 7$		·····	$\begin{array}{cccccccccccccccccccccccccccccccccccc$
	Law Costs Laundry Expenses Maintenance of Office Accounting Machines Lithographic Printing and other Machinery—	$\begin{array}{cccccccccccccccccccccccccccccccccccc$			$ \begin{array}{cccccccccccccccccccccccccccccccccccc$
	Maintenance and Repairs South-west Wheat Area Reconstruction—Fees and Allowances of Settlers' Representative Minor Expenses not elsewhere included	758 18 6			$\begin{array}{rrrrrrrrrrrrrrrrrrrrrrrrrrrrrrrrrrrr$
		18,464 19 3			18,464 19 3
	OTHER SERVICES- Towards the Maintenance and Improvement of-				1,700 0 0
	C1. Kuring-gai Chase C2. Captain Cook's Landing Place, Kurnell, and La Perouse Monument	595 0 0		••••••	$ \begin{array}{cccccccccccccccccccccccccccccccccccc$
	C3. Vaucluse Park C4. Nielsen Park C5. Rodd Island C6. Ashton Park C7. The National Park	$\begin{array}{cccccccccccccccccccccccccccccccccccc$	 3,000 0 0		$\begin{array}{cccccccccccccccccccccccccccccccccccc$
	C1. The National Fair C8. Blue Mountains Sight Reserves C9. Parramatta Park C10. Bundanoon Reserves C11. Clark and Shark Islands C12. Cook Park, Lady Robinson's Beach	$\begin{array}{c ccccccccccccccccccccccccccccccccccc$	150 0 0 	·······	$\begin{array}{c ccccccccccccccccccccccccccccccccccc$
	C14. Bunnerong Cemetery C15. Grave of Late Sir Henry Parkes, Faulconbridge Cemetery C16. Pulbah Island, Lake Macquarie	$\begin{array}{cccccccccccccccccccccccccccccccccccc$			$ \begin{array}{cccccccccccccccccccccccccccccccccccc$
	C17. New England National Park C18. Lady Fuller Park, Sublime Point C19. Katoomba-Leura Group, Blue Mountain Sigh Reserves C20. Lake Macquarie Park	$\begin{array}{cccccccccccccccccccccccccccccccccccc$			$ \begin{array}{c ccccccccccccccccccccccccccccccccccc$
	C21. Lane Cove National Park C22. Garrawarra Park C23. Miscellaneous Parks C25. To meet remission of amounts owing on forfeited o vacant holdings, and other minor expenses i	$\begin{array}{cccccccccccccccccccccccccccccccccccc$			$\begin{array}{cccccccccccccccccccccccccccccccccccc$
	C26. To meet lessor's contribution to license fee for th year ending 30th June, 1942, in respect of hote	n 1 18 0 e			1 18
	licensed premises erected on Special Lease 1922/16 Newcastle	3, <u>116 17 7</u>	7		116 17
	Carried forward	£ 14,198 15 7	7 3,150 0 0		17,348 15

HEAD OF SERVICE. PAYMENTS UNDER PARLIAMENTARY AUTHORITY. PAYMENTS, TREASURER'S ADVANCE VOTE, TO BE APPROPRIATED. SECRETARY FOR LANDS—continued. £ s. d.	PAYMENTS UNAUTHORISED IN SUSPENSE. £ g. d,	TOTAL.
£ s. d. £ s. d.	£ s. d.	e
		£ s. d.
68 SECTION—LANDS ADMINISTRATION—continued.	an zawind	
68 SECTION—LANDS ADMINISTRATION—continued. Brought forward£ 14,198 15 7 3,150 0 0		17,348 15 7
OTHER SERVICES—continued— C27. To meet additional amount owing on additional Conditional Purchase 1910/14, Albury, consequent upon increase in Capital Value and Stamp Duty over amount disclosed at date of transfer to present		
holder 64 5 0 C28. To recoup Land Revenue for rent of Travelling 500 Stock and Camping Reserve 11287, Parish of 64 5 0 Ginninderra, County of Murray, in respect of rent 64 5 0		64 5 0
retained by Yass Pastures Protection Board 40 0 0 Acquisition and Improvement of Land acquired for Parks, etc.— 6 6 6		40 0 0
C29. Towards the Purchase, Acquisition, or Resumption of Sites for Public Parks, Resumption of Fore- shores, and other Public Purposes, and Expenses in connection therewith		1,101 5 6
River at Brooklyn from Department of Railways to be handed over to Hornsby Council for Park purposes 2,500 0 0 C31. Compensation in connection with Resumption of Londo for Park and the Park and		2,500 0 0
Lands for Roads, under the Public Roads Act, 190210 13 9		10 13 9
Subdivision and Improvement of Crown Lands for Sale— C32. For Construction of Roads, Water Conservation (including maintenance of bores and tanks) and otherwise improving Lands for Settlement and other purposes		1,869 14 10 3,000 0 0
Rural Bank of New South Wales for payment of vacation assistance to P. W. Young, Homestead Farm, 24/108, Narrandera300 0 0		300 0 0
		26,234 14 8
Total, Lands Administration£ 209,473 17 2 4,458 13 2		213,932 10 4
69 SECTION—SURVEY OF LANDS. SALARIES AND PAYMENTS IN THE NATURE OF SALARY— A1. Salaries		29,315 3 8
A3. Allowances 349 5 10 A4. Officers on Retirement Leave 818 8 2	•••••	$\begin{array}{rrrrrrrrrrrrrrrrrrrrrrrrrrrrrrrrrrrr$
30,482 17 8		30,482 17 8
MAINTENANCE AND WORKING EXPENSES (OTHER THAN SALARIES)— B1. Subsidiary Staff Charges— Workers' Compensation Insurance Premiums B3. Transport Expenditure— Travelling and Removal Expenses (including		225 17 4
Equipment and Forage Allowances)11,41401Maintenance of Motor Vehicles52391		$\begin{array}{cccccccc} 11,\!414 & 0 & 1 \\ 523 & 9 & 1 \end{array}$
B4. General Expenditure— Cost of Surveys by Contract		91 12 0
metrical Survey)10,85218Board of Surveyors—Fees and Examination Costs28119	•••••••••	$\begin{array}{cccccccccccccccccccccccccccccccccccc$
Survey Instruments— Minor Purchases and Repairs Technical Books 1 12 11		$\begin{array}{cccccccccccccccccccccccccccccccccccc$
Timber, Cement, and Sundry Stores for Surveyors in the Field 245 3 4 Minor Expenses not elsewhere included 0 13 6		$\begin{array}{cccccccccccccccccccccccccccccccccccc$
		$\begin{array}{c ccccccccccccccccccccccccccccccccccc$
23,762 12 10		
OTHER SERVICE 23,762 12 10 C1. Purchase of Motor Vehicle and Special Equipment 342 10		342 10 0
OTHER SERVICE—		342 10 0 54,588 0 6

No. of Ap- propriation.	HEAD OF SERVICE.	PAYMENTS PARLIAME AUTHOR	NTAI	RY	PAYMENTS, TREASURER'S ADVANCE VOTE, TO BE APPROPRIATED.	PAYMENTS UNAUTHORISED IN SUSPENSE.	TOTAL.	
	SECRETARY FOR LANDS—continued.	£	в.	d.	£s.d.	£ s. d.	£ s. d.	
70	Section-Western Lands Office.							
	Salaries and Payments in the Nature of Salary—* A1. Salaries	5,700	16	5			5,700 16 5	
	A3. Allowances	336	15	8			336 15 8	_
		6,037	12	1			6,037 12 1	-
	MAINTENANCE AND WORKING EXPENSES (OTHER THAN SALARIES)— B1. Subsidiary Staff Charges—							
	Workers' Compensation Insurance Premiums B2. Expenses in Connection with Buildings—	19	2	2		•••••	19 2 2	
	Rent of Office at Mildura B3. Transport Expenditure—	20	15	Ö			20 15 0	0
	Travelling and Removal Expenses (including Equipment Allowance to Surveyors)		2	4			2,076 2 4	4
	B4. General Expenditure— Postal and Telegraphic Services Books, Periodicals, and Papers	176	$\frac{16}{16}$	$5\\1$			$ \begin{array}{ccccccccccccccccccccccccccccccccccc$	5
	Wages of Surveyors' Labourers	897	19					6 3
	Payments to Contract Draftsmen Fees and Allowances to Lay Members of Land	109		4		*******		4
	Boards Laundry Expenses	$\begin{array}{c}100\\3\end{array}$	9			•••••	3 9 4	9 4
	Purchase of Survey Marks Minor Expenses not elsewhere included	1	17 11	5 7			and the second se	57
	OTHER SERVICE-	4,887	17	2			4,887 17 2	2
	C1. Half Cost Maintenance of Dog-proof Fence on South Australian Boundary C3. Benance Settlement Reconstruction—	1,300	0	0			1,300 0 (0
	Payments to vacating Settlers and expenses in connection therewith	600	0	0			600 0 (0
		1,900	0	0			1,900 0 (0
1	Total, Western Lands Office	12,825	9	3		••••••	12,825 9 3	3
71	SECTION—LETTER DELIVERY BUREAUX. (Sydney and Newcastle)							
	SALARIES AND PAYMENTS IN THE NATURE OF SALARY— A1. Salaries A2. Temporary Assistance A3. Allowances	220	10		112 12 5 	······	2,704 1 (220 10 8 82 11 1	8
		2,894	11	8	112 12 5		3,007 4	1
-	MAINTENANCE AND WORKING EXPENSES (OTHER THAN SALARIES)-							
	B1. Subsidiary Staff Charges— Workers' Compensation Insurance Premiums B3. Transport Expenditure—	14	0	0			14 0 0	
	B3. Transport Expenditure— Maintenance of Motor Vehicles B4. General Expenditure—	. 52	14	3			52 14 3	
	Minor Expenses not elsewhere included			1			6 13	-
	OTHER SERVICE-			4			73 7 4	-
	C1. Purchase of Motor Cycle and Side-car Total, Letter Delivery Bureaux						3,268 1	-
	Total, Secretary for Lands	-					284,614 1	
					_			1
72	MINISTER FOR PUBLIC WORKS. Section—Central Administration, Head and District Offices.					×		
	SALARIES AND PAYMENTS IN THE NATURE OF SALARY- A1. Salaries	. 128,865	3	7	3,569 8 7		132,434 12	2
	A1. Salaries A2. Temporary Assistance A3. Allowarces	. 915	17	0			$915 \ 17 \\ 2,839 \ 15$	0
	A4. Officers on Retirement Leave A6. Overtime	. 3,696	5 10) ()			$\begin{array}{c ccccccccccccccccccccccccccccccccccc$	04
1	Carried forward		-		3,569 8 7		142,203 14	6
1								-

* Salaries of the Commissioner and Chairmen provided under "Special Appropriations" see page 76.

No. of Ap- propriation.	HEAD OF SERVICE.	PAYMENTS UNDER PARLIAMENTARY AUTHORITY.	PAYMENTS, TREASURER'S ADVANCE VOTE, TO BE APPROPRIATED.	PAYMENTS UNAUTHORISED IN SUSPENSE.	TOTAL.
	MINISTER FOR PUBLIC WORKS—continued.	£ s. d.	£ s. d.	£ s. d.	£ s. d.
72	Section—Central Administration, Head and District Offices—continued.				
	Brought forward£	138,634 5 11	3,569 8 7		142,203 14 6
	MAINTENANCE AND WORKING EXPENSES (OTHER THAN Salaries)				
	B1. Subsidiary Staff Charges— Workers' Compensation Insurance Premiums	217 16 7			217 16 7
	Tea Money B2. Expenses in Connection with Buildings— Cleaning (Country offices)				867 0 6
	B3. Transport Expenditure—	91 5 0	••••••		$\begin{array}{cccccccc} 466 & 16 & 5 \\ 91 & 5 & 0 \end{array}$
	Travelling and Removal Expenses Running Expenses and Maintenance of Motor Vehicles—	10,323 15 10			10,323 15 10
	Wages and Expenses Running Expenses B4. General Expenditure—	3,588 3 4 2,350 6 10	······		$\begin{array}{cccccccccccccccccccccccccccccccccccc$
	Fuel (Coal, Coke and Firewood) Postal and Telegraphic Services Books, Periodicals and Papers	$\begin{array}{rrrrrrrrrrrrrrrrrrrrrrrrrrrrrrrrrrrr$		·····	$\begin{array}{rrrr} 47 & 9 & 2 \\ 1,962 & 11 & 9 \end{array}$
	Maintenance of Office Machines and Instruments Freight and Cartage	$\begin{array}{cccccccccccccccccccccccccccccccccccc$	••••••	·····	$\begin{array}{cccccccccccccccccccccccccccccccccccc$
	Laundry Expenses Good Conduct Pay to Chainmen and Workmen	$ \begin{array}{cccccccccccccccccccccccccccccccccccc$	••••••		$\begin{array}{cccccccccccccccccccccccccccccccccccc$
	employed generally Minor Expenses not elsewhere included	$\begin{array}{rrrr} 9 & 16 & 2 \\ 199 & 19 & 6 \end{array}$			$\begin{array}{rrrrrrrrrrrrrrrrrrrrrrrrrrrrrrrrrrrr$
		21,478 9 6			21,478 9 6
	 C1. Maintenance of Public Works and Services, in- cluding Renewals, Surveys and Investigations— Harbours and Rivers Dredge Service Public Buildings generally Water Supply, Sewerage and Stormwater Drainage State Power Supply State Telephone Services Electricity, Gas, &c. River Murray Waters, Lock and Weirs. Purchase of Survey Instruments, &c. Government Dockyard, Newcastle, excluding Floating Dock Government Dockyard, Newcastle, Floating Dock, excluding Hire operations C2. Services for other Departments—Not recoupable. C3. Purchase of Motor Vehicles C4. Maintenance and Improvement of Landing Grounds in the Western Division C5. South-west Tablelands Water Supply—Estimated Deficit on Working C6. Circular Quay Supervisory Committee—To Provide for General Expenses, Maps, Survey, Fees to Members, and Incidental Expenses C8. Maintenance of Anzac Memorial, Hyde Park C9. Repairs to Police Barriers C10. Purchase of Helio Machine and Developer C11. Pt. Kembla Haulage and Shipment—To recoup rebates allowed on overseas shipments of Coal. C12. Circular Quay Improvements—Cleaning Promenade C13. Expenses in connection with Enquiry—Lismore District Office C14. Sewerage installation at Broken Hill—Advance to Broken Hill Water Board C15. Refund of deposits on cancelled contracts C16. F. Shaw—Medical Expenses C17. Leichhardt Depot—Care and Custody of Idle Plant and Stock Snowy River Investigation Committee Junee Water Supply—Accumulated Deficiency on Operation of the Undertaking Air Raid Precautions Work for various Departments Bonus—Mr. K. Fremlin, for invention of High- mesure Pareotes Reve 	$\begin{array}{c} 27,047 & 16 & 10 \\ 143,959 & 13 & 3 \\ * 94,330 & 7 & 5 \\ 3,936 & 11 & 10 \\ 393 & 6 & 8 \\ * 41,302 & 6 & 1 \\ * 52,592 & 1 & 6 \\ 14,000 & 0 & 0 \\ 234 & 8 & 7 \\ 3,792 & 11 & 11 \\ 3,856 & 8 & 10 \\ 35,988 & 13 & 10 \\ 1,000 & 0 & 0 \\ 2 & 9 & 1 \\ 23,720 & 0 & 0 \\ 2 & 9 & 1 \\ 23,720 & 0 & 0 \\ 0 & 6 & 3 \\ 10 & 3 & 3 \\ 200 & 0 & 0 \\ 10 & 3 & 3 \\ 200 & 0 & 0 \\ 110 & 0 & 0 \\ 2,098 & 3 & 9 \\ 359 & 6 & 1 \\ 45 & 11 & 9 \\ 8,000 & 0 & 0 \\ 19 & 10 & 0 \\ 3,040 & 0 & 0 \\ \dots & \dots & \dots \\ \dots & \dots & \dots \end{array}$			$\begin{array}{c} 27,047 & 16 & 10 \\ 143,959 & 13 & 3 \\ 94,330 & 7 & 5 \\ 3,936 & 11 & 10 \\ 393 & 6 & 8 \\ * & 41,302 & 6 & 1 \\ * & 52,592 & 1 & 6 \\ 14,000 & 0 & 0 \\ 234 & 8 & 7 \\ 3,792 & 11 & 11 \\ 3,856 & 8 & 10 \\ 35,988 & 13 & 10 \\ 1,111 & 5 & 2 \\ 2 & 9 & 1 \\ 26,427 & 8 & 10 \\ \hline & 0 & 6 & 3 \\ 10 & 3 & 3 \\ 200 & 0 & 0 \\ 110 & 0 & 0 \\ 2,098 & 3 & 9 \\ 359 & 6 & 1 \\ 45 & 11 & 9 \\ 8,000 & 0 & 0 \\ 19 & 10 & 0 \\ 3,040 & 0 & 0 \\ 104 & 8 & 7 \\ 34,022 & 2 & 4 \\ 982 & 4 & 4 \\ \end{array}$
	King's Cross Tunnel—Preliminary Work		$\begin{array}{ccc} 26 & 5 & 0 \\ 61 & 13 & 3 \end{array}$		$ \begin{array}{ccccccccccccccccccccccccccccccccc$
	Toma	460,129 16 11	3,993 5 2	34,022 2 4	498,145 4 5
A CARGON CONTROL OF	* For the distribution of these Amounts	620,242 12 4	7,562 13 9	34,022 2 4	661,827 8 5

No. of Ap- propriation.	HEAD OF SERVICE.	PAYMENTS UNDER PARLIAMENTARY AUTHORITY,	PAYMENTS, TREASURER'S ADVANCE VOTE, TO BE APPROPRIATED.	PAYMENTS UNAUTHORISED IN SUSPENSE.	TOTAL.
	MINISTER FOR LOCAL GOVERNMENT AND HOUSING.	£ s. d.	£ s. d.	£ s. d.	£ s. d.
73	Section—Local Government and Housing.				
	Salaries and Payments in the Nature of Salary-				
	A1. Salaries A2. Temporary Assistance A3. Allowances A6. Overtime	$ \begin{array}{cccccccccccccccccccccccccccccccccccc$		·······	$\begin{array}{cccccccccccccccccccccccccccccccccccc$
		22,854 9 3	906 4 4		
	MAINTENANCE AND WORKING EXPENSES (OTHER THAN SALARIES)—	5			
	B1. Subsidiary Staff Charges— Workers' Compensation Insurance Premiums Tea Money				$\begin{array}{rrrrrrrrrrrrrrrrrrrrrrrrrrrrrrrrrrrr$
	B3. Transport Expenditure— Travelling and Removal Expenses B4. General Expenditure—	The second s			477 4 5
	Postal and Telegraphic Services Books, Periodicals and Papers Maintenance of Office Machines	. 129 8 1			$\begin{array}{c ccccccccccccccccccccccccccccccccccc$
	Freight and Cartage Fees for attending meeting of the Local Govern ment Clerks and Auditors, Engineers, Electrica	ī			12 13 11
	Engineers, and Gas Engineers Examination Committees—Setting and Marking Papers Fees and expenses connected with the functioning of the Electrical Contractors and Electricians	. 373 8 7 g			373 8 7
	Licensing Committee	. 156 5 7	and the second second second		$ \begin{array}{rrrrrrrrrrrrrrrrrrrrrrrrrrrrrrrrr$
		1,743 17 3			1,743 17 3
	Other Services—				
	C1. Purchase of Survey Instruments, etc C2. Endowment of Shires C3. Grants to assist Shires and Municipalities	$\begin{array}{c ccccccccccccccccccccccccccccccccccc$	3,625 0 0		$\begin{array}{rrrrrrrrrrrrrrrrrrrrrrrrrrrrrrrrrrrr$
	 C4. Flood Damage—Assistance to Shire and Municipal Councils C5. To recoup Shires and Municipalities for increase Cost of Working Public Ferries due to the Remis 	. 17,826 14 4 d	۰۰۰۰۰۰ ۱		17,826 14 4
	sion of Tolls C6. Fares of Delegates and Executive Officers attendin Conferences and Executive Committee Meeting	6,700 0 (g s) 82 19 1		6,782 19 1
	of various Local Governing Bodies, and entertain ing Delegates C7. Rent payable to Public Trustee for Homes occupie	. 537 14 8	3		537 14 8
	by widows of soldiers at Daceyville Garden Subur C8. Surf Life Saving Association and Royal Life Savin Society—Subsidies to be used for spreading know ledge of the most approved methods of life saving	b 1,379 6 (g ,.)		1,379 6 0
	and for promoting the formation of life savin clubs, where no clubs exist C9. The Illawarra Regional Planning Advisor	2,000 0 0 y	and the state		2,000 0 0
	Committee—Expenses C11. Electricity and Gas Advisory Committees—Ga and Electricity Act, 1935—Expenses	.S			7 16 6 160 1 11
	C12. Destruction of Noxious Weeds	925 0 0 o	The second		925 0 0
	C16. Circular Quay Supervisory Committee—To Provid for General Expenses, Maps, Survey, Fees t	5,838 8 11 e	L		5,838 8 11
	Members, and Incidental Expenses C17. Capertee Planning Committee—To Provide for	297			2 9 7 6 10 8
	Expenses, etc C18. Housing Committee—Expenses Removal Expenses of Department	200 0 0			$\begin{array}{rrrrrrrrrrrrrrrrrrrrrrrrrrrrrrrrrrrr$
	Total, Local Government and Housing	222,443 12 : £ 247.041 18 9		-	228,965 4 7 254,469 15 5
	Total, Local Government and Housing		,,,,,,,,,,,,,,,,,,,,,,,,,,,,,,,,,,,,,,,		201,100 10

51

No. of Ap- propriation.	HEAD OF SERVICE.	PAYMENTS UNDER PARLIAMENTARY AUTHORITY.	PAYMENTS, TREASURER'S ADVANCE VOTE, TO BE APPROPRIATED.	PAYMENTS UNAUTHORISED IN SUSPENSE.	TOTAL.
		£ s. d.	£ s. d.	£ s d.	£ s. d.
	MINISTER FOR LOCAL GOVERNMENT AND HOUSING—continued.				
74	SECTION—VALUER GENERAL.*				
	SALARIES AND PAYMENTS IN THE NATURE OF SALARY-		010 11 5		94.052 0 1
	A1. Salaries A3. Allowances	$33,945 \ 16 \ 8 \\ 193 \ 5 \ 10 \\ 200 \ 0 \ 0$	$\begin{array}{cccccccccccccccccccccccccccccccccccc$	••••••	34,856 8 1 307 19 9 546 1 9
	A6. Overtime	$\begin{array}{cccccccccccccccccccccccccccccccccccc$	$ \begin{array}{c ccccccccccccccccccccccccccccccccccc$		35,710 9 7
	MAINTENANCE AND WORKING EXPENSES (OTHER THAN SALARIES)-	34,433 2 0			
	B1. Subsidiary Staff Charges— Workers' Compensation Insurance Premiums	50 9 9			50 9 9
	Tea Money	1 16 6		*******	1 16 6
	B3. Transport Expenditure—				2,499 5 6
	Travelling and Removal Expenses B4. General Expenditure—				4,594 13 3
	Postal and Telegraphic Services Freight and Cartage Books, Periodicals and Papers	35 8 5			1,482 5 4 35 8 5 13 13 11
	Laundry Expenses	10 17 8			$\begin{array}{cccccccccccccccccccccccccccccccccccc$
	Maintenance of Office Machines Minor Expenses not elsewhere included	$\begin{array}{cccccccccccccccccccccccccccccccccccc$			$ \begin{array}{cccccccccccccccccccccccccccccccccccc$
		8,958 9 7			8,958 9 7
	Total, Valuer General $\qquad \qquad \qquad$	43,397 12 1	1,271 7 1		44,668 19 2
	Total, Minister for Local Government and Housing£	290,439 10 10	8,699 3 9		299,138 14 7
75	PUBLIC INSTRUCTION.		Read Street		
10	Section—Head Office. Salaries and Payments in the Nature of Salary—				
	Al. Salaries and Wages	118,971 13 8			118,971 13 8
	A2. Temporary Assistance				447 19 10
	A3. Allowances				316 0 0
	A4. Officers on Retirement Leave	2,097 3 7			2,097 3 7
	A6. Overtime	4,558 18 8			4,558 18 8
	MAINTENANCE AND WORKING EXPENSES (OTHER THAN	126,391 15 9			126,391 15 9
	SALARIES)— B1. Subsidiary Staff Charges—				
	Workers' Compensation Insurance Premiums Tea Money	447 0 6			$\begin{array}{cccc} 70 & 5 & 4 \\ 447 & 0 & 6 \end{array}$
	B2. Expenses in Connection with Buildings Rent (Offices of Inspectors and Others)	572 11 4			572 11 4
	Minor Repairs and Alterations, Erection of Fit- tings, Repairs, Alterations, and Improvements			and the objective of the	12
	to Office Furniture, &c B3. Transport Expenditure— Travelling and Removal Expenses, including	11 2 1			11 2 1
	Expenses of Members of Executive of Parents and Citizens' Federation, and Delegates attend- ing Annual Conference, and in connection with				
	Physical Training Travelling Expenses of Teacher Librarians	$\begin{array}{cccc} 7,889 & 1 & 11 \\ 545 & 19 & 2 \end{array}$			$\begin{array}{ccccc} 7,889 & 1 & 11 \\ 545 & 19 & 2 \end{array}$
	B4. General Expenditure— Postal and Telegraphic Services Books, Periodicals and Papers (including Sta-	6,550 1 0			6,550 1 0
	tionery Supplies and Printing not elsewhere provided)	$142 \ 13 \ 2$			$142 \ 13 \ 2$
	Freight and Cartage (including Provision for Removal of Rubbish from Office and Store)	3 14 0			3 14 0
	Maintenance of Office Accounting and other Machines and Hire of Machines Fuel (Coal, Coke, and Firewood, etc.)	$334 \ 14 \ 2$			334 14 2
	Minor expenses not elsewhere included	$55 \ 10 \ 6 \\ 95 \ 7 \ 7$	••••••	•••••	$55 10 6 \\ 95 7 7$
		16,718 0 9			16,718 0 9
	Carried forward£	143,109 16 6			143,109 16 6

Salary of Valuer General provided partly from Special Appropriations, see page 76.

No. of Ap- propriation.	HEAD OF SERVICE.	PAYMENTS UN PARLIAMENT, AUTHORITY	ARY	PAYMENTS, TREASURER'S ADVANCE VOTE, TO BE APPROPRIATED.	PAYMENTS UNAUTHORISED IN SUSPENSE.	Тота	Б.	
		£s	s. d.	£ s. d.	£ s. d.	£	s.	d.
	PUBLIC INSTRUCTION—continued.							
75	SECTION-HEAD OFFICE-continued.							
	Brought forward£	143,109 16	6			143,109	16	6
	OTHER SERVICES— C1. Grants in Aid of Public Institutions— Sydney University—Grant for Social Services Activities	2,600 0	0			2,600	0	0
	Linnean Society Royal Australian Historical Society	$\begin{array}{ccc} 100 & 0\\ 250 & 0 \end{array}$				$\frac{100}{250}$	0	0
	Royal Society Grant in aid of Kindergarten Classes		0	1,500 0 0		400 5,000	0	0
	To provide for Travelling Scholarships for Art Workers' Educational Association	$551 0 \\ 770 0$	6			551 770	0	6
	Children's Library Movement Geographic Society of N.S.W.	$ \begin{array}{ccc} 250 & 0 \\ 200 & 0 \end{array} $	0	250 0 0		$500 \\ 200$	0	$\begin{bmatrix} 0\\0\\0 \end{bmatrix}$
	Royal Zoological Society For the education and maintenance of a number		-	$\begin{array}{cccccccccccccccccccccccccccccccccccc$	••••••	200		0
	of inmates of the New South Wales Institution for the Deaf, Dumb and Blind, and to meet the travelling expenses of inmates and attendants at Institutions and Schools for the Deaf, Dumb							
	and Blind C2. Far West Children's Seaside Health Fund—Grant		6 0	••••••		1,874 100		
	 C3. Royal Life Saving Society—Grant in recognition of work being done in Schools C4. Grant to Public Schools' Amateur Athletic Association towards cost of Administration of 	100 0	0			100	0	0
	School Sport	350 - 0	0			350	0	0
	C5. Australian Forestry League — Schools Branch — Grant	50 0			•••••		0	
	 C7. Escorts for Pay Clerks C8. Establishment and Maintenance of School Libraries C9. New England University College—Grant to meet difference between Receipts and Payments, in 	$\begin{array}{c}150&0\\2,823&10\end{array}$		2 10 0	•••••••	152 2,823		
	terms of University and University Colleges Act, 1900–1937	15,693 0	0			15,693	0	0
	C10. Documentary Films Committee—Office Expenses, Organisation, etc.	359 1	9			359	1	9
	C11. Vocational Guidance—Expenditure in connection with	366 13	8			366	13	8
	 C12. To provide Equipment and Accommodation for Physical Education and to meet cost of Camps, etc. C13. Encouragement of National Fitness C14. Subsidies towards Cost of Purchase of Equipment 	$1,483 7 \\ 8,671 11$	6 6			$1,483 \\ 8,671$		- C
	for Visual Education—Purchase and Hire of Films C15. Federation of Parents and Citizens' Associations— Grant to meet part payment of Secretary's Salary	931 5	2			931	5	2
	and Office Expenses	$\begin{array}{rrr}150&0\\93&17\end{array}$				$\frac{150}{93}$		
	C17. Extension of Adult Education C18. Distribution of Milk to School Children	$\begin{array}{r} 486 & 1 \\ 11,122 & 19 \end{array}$	2			$486 \\ 11,122$		
		53,426 14	10	1,777 10 0		55,204	-	_
	Total, Head Officef	196,536 11	4	1,777 10 0		198,314		_
75	SECTION-MEDICAL BRANCH.				And Andrews Party of State			
	SALARIES AND PAYMENTS IN THE NATURE OF SALARY- A1. Salaries A3. Allowances	$\begin{array}{rrrr} 27,921 & 8 \\ 37 & 0 \end{array}$	$\begin{array}{c} 1\\ 0\end{array}$			27,921 37	8 0	10 M
		27,958 8	1			27,958	8	1
	MAINTENANCE AND WORKING EXPENSES (OTHER THAN SALARIES)							
	Workers' Compensation Insurance Premiums B2. Expenses in connection with Buildings—	113 3	11			113		
	Rent Payments for Cleaning	$\begin{array}{rrr}170&1\\&49&6\end{array}$				$\begin{array}{c} 170\\ 49\end{array}$		
	B3. Transport Expenditure — Travelling and Removal Expenses	3,581 4	2			3,581	4	2
	B4. General Expenditure— Postal and Telegraphic Services Dental and Medical Equipment and Drugs	$\begin{array}{ccc} 455 & 0 \\ 653 & 11 \end{array}$	$\begin{array}{c} 0\\ 6\end{array}$			$455 \\ 653$	0 11	0
	Books, Periodicals and Papers Laundry	$5 1 \\ 50 7 \\ 0 \\ 0 \\ 0 \\ 0 \\ 0 \\ 0 \\ 0 \\ 0 \\ 0 \\$	1	••••••		50	170	1
	Minor Expenses not elsewhere included	62 8					8	-
		5,140 4				5,140		-
	Total, Medical Branch£	33,098 12	3	*******		33,098	12	3
1	107 Discontinue and the second state of the se	and the second second	-		The second secon		-	_)

No. of Ap- propriation.	HEAD OF SERVICE.	PAYMENT PARLIAM AUTHO	ENT	ARY	PAYMENTS, TREASURER'S ADVANCE VOTE, TO BE APPROPRIATED,	PAYMENTS UNAUTHORISED IN SUSPENSE.	Тота	L.	
	PUBLIC INSTRUCTION—continued.	£	в.	d.	£ s. d.	£ s. d.	£	8.	d.
77	SECTION-PRIMARY EDUCATION.								
	SALARIES AND PAYMENTS IN THE NATURE OF SALARY-								
	A1. Salaries and Wages A2. Temporary Assistance A3. Allowances A4. Officers on Retirement Leave A6. Overtime	$ \begin{array}{c c} 20 \\ 11,000 \\ 30,562 \\ \end{array} $	19 0	7 0	······	······	3,100,978 20 11,000 30,562 52	19 0 17	7 0 7
	Warman and Warman Days (3,142,614	0	11		•••••	3,142,614	0	11
	Maintenance and Working Expenses (other than Salaries)-								
	B1. Subsidiary Staff Charges— Workers' Compensation Insurance Premiums	3,294	9	8			3,294	9	8
	B2. Expenses in Connection with Buildings- Minor Buildings and Additions, Improvements, Remodelling and Renewals, Repairs to Schools, Teachers' Residences, Weathersheds, Fencing and Repairs to Fencing, Tree Planting and Expend- iture in connection with Formation and Main- tenance of School Gardens and Improvements								
	to School Grounds Payments for School Cleaning and Cleaning	204,864					204,864	1	5
	Allowances to Teachers	6,076			•••••••	······	134,599 6,076		
	Rent of Schools and Teachers' Residences, Grounds, and other Premises		1	10			3,385	1	10
	B3. Transport Expenditure— Travelling and Removal Expenses Forage allowances to Teachers to provide for						20,564		
	cost of conveyance to and from School B4. General Expenditure—	6,941	1	3		•••••	6,941	1	3
	Postal and Telegraphic Services To provide Fuel for School use School Books, Minor Apparatus, School Equipment and Maintenance thereof, Stationery, Manual Training and other Material, Text-books for	8,121 2,911	3 5	0 7		······	8,121 2,911		0 7
	Scholarship Holders Furniture Continuation Schools Cookery and Domestic Science Instruction—Main-	$60,762 \\ 19,219 \\ 469$		2 7 0	······	······	19,219	7 4 1	2 7 0
	tenance Expenses of Examination of Teachers, Superior	10,494		1			10,494	4	1
	Public Schools and Evening School Examinations School for Backward Children, Glenfield—Main- tenance, Equipment and Plant	41 2,659	16 2	8	••••••	••••••	41		1
	Establishment and Maintenance of Rural Schools, Purchase of Minor Plant, etc.	883				•••••	2,659 883	2	8
	Minor Expenses not elsewhere included	24	8	1			24		1
	OTHER SERVICES-	485,311	1	3			485,311	1	3
	 C1. State Scholarships and War Bursaries, including Grants for Scholars in Aid of Maintenance and to supplement the Concord War Memorial Bursary C2. Subsidies to School Pupils living away from home C3. Day Nursery Classes, Blackfriars-Wages and 	$1{,}500\\23$	0 17		164 2 4 		$1,\!664\\23$		
	Materials in connection with preparation of meals for very young children	190	0	0	69 4 4	······	259	4	4
	(including payment of fares of children conveyed on South Maitland Company's Railway) C5. Camperdown Hospital School—Expenses in connec-	16,722	15	11			16,722	15	11
	tion with helping in kitchen and at meal hours C6. Survey of Sites	$50 \\ 6$	$\begin{array}{c} 0\\ 14 \end{array}$	0 8	5 0 1		55 6	0 14	100
	 C7. Adjustment in respect of Salary illegally paid to Mrs. N. Stutterd, ex-teacher C8. Cooyong School Building to meet payments in con 	51	15	0			51	15	0
	Cost of Resumption of School Site, Dyraaba Public	21	10	4			21	10	4
	School	10 500			5 6 4	••••••	5	6	
		18,566	13	10	243 13 1		18,810	6	11
	Total, Primary Education£	3,646,491	16	0	243 13 1		3,646,735	9	1

*10543-E

No. of Ap- propriation.	HEAD OF SERVICE.	PAYMENTS PARLIAME AUTHOR	NTAR		PAYMENTS, TREASUREN'S ADVANCE VOTE, TO BE APPROPRIATED.	PAYMENTS UNAUTHORISED IN SUSPENSE.	TOTAL.
	PUBLIC INSTRUCTIONcontinued.	£	8.	d.	£ s. d.	£s.d.	£s.d
78	SECTION-SECONDARY EDUCATION.						
	SALARIES AND PAYMENTS IN THE NATURE OF SALARY— A1. Salaries and Wages A3. Allowances A4. Officers on Retirement Leave	2,136	$\begin{array}{c} 0\\ 18 \end{array}$	8 0 9			815,086 11 8 1,700 0 (2,136 18 9
	A6. Overtime	$\frac{113}{819,036}$					113 6 10 819,036 17 ;
	 MAINTENANCE AND WORKING EXPENSES (OTHER THAN SALARIES)— B1. Subsidiary Staff Charges— Workers' Compensation Insurance Premiums B2. Expenses in Connection with Buildings— Minor Buildings and Additions, Improvements, Remodelling, Renewals, Repairs to Schools, Residences and Weathersheds, Fencing and 	629	3	4			629 3 4
	Repairs to Fencing, Tree Planting and Expendi- ture in connection with formation and mainten- ance of School Gardens, and Improvements to School Grounds Payments for School Cleaning Stores, Material and Requisites for School Cleaning	9,809 20,236 415	$\frac{16}{12}$			 	$\begin{array}{cccccccccccccccccccccccccccccccccccc$
	Rent of Premises and Sites for School Purposes B3. Transport Expenditure— Travelling and Removal Expenses	3,475		9			3,475 6
	B4. General Expenditure— Postal and Telegraphic Services Furniture To Provide Fuel for School use School Books, Minor Apparatus, Science Materials, School Books, Minor Apparatus, Science Materials,	3,612	14	11	······	······	$\begin{array}{r} 401 \ 13 \ 4\\ 3,612 \ 14 \ 1\\ 282 \ 4 \ 1\end{array}$
	School Equipment and Maintenance thereof Stationery and other Material Expenses of Examinations, High School Entrance	3,289					3,289 16
	Intermediate and Leaving Certificates Agricultural High Schools—Establishment, Exten- sion, Equipment and Maintenance	-					18,835 13 3 15,650 13
	Agricultural Work at High Schools—Materials and Stock	l . 385	16				385 16 10
	Hostels for High School Pupils — Maintenance Equipment and Plant Minor Expenses not elsewhere included	1,694	$\frac{16}{17}$				1,694 16 16 3 17
		78,737	2	9			78,737 2
	OTHER SERVICES— C1. Bursary Endowment Board—Fees to Members and Entertainment Allowance for Board of Secondary School Studies C2. Payment to the Bursary Endowment Fund, Act No. 14, 1912, for Allowances to Bursars C3. Payments for Conveyance of Children to School	30 50,000		0		······	30 12 (50,000 0 (4,762 16 (
		54,793	8	0			54,793 8
	Total, Secondary Education	952,567	8	0			952,567 8 (
79	SECTION—TECHNICAL EDUCATION. SALARIES AND PAYMENTS IN THE NATURE OF SALARY A1. Salaries A2. Temporary Assistance A3. Allowances	. 38 . 495	9 5	$\frac{4}{3}$	and the contract of the second second		309,724 3 38 9 495 5
	A4. Officers on Retirement Leave A6. Overtime and Sunday and Holiday Duty		15	1			$\begin{array}{r} 1,461 & 9 \\ 2,641 & 15 \end{array}$
	MAINTENANCE AND WORKING EXPENSES (OTHER THAN SALARIES)	314,361	2	1			314,361 2
	B1. Subsidiary Staff Charges— Workers' Compensation Insurance Premiums Tea Money	. 532 . 256	16 19				$532 16 \\ 256 19$
	B2. Expenses in Connection with Buildings – Rent of Premises for Technical Classes Wages and Expenses in connection with Mainten ance of Buildings, Minor Additions, Improve ments. Installation of Electric Light and Fencing	-					2,253 14
	for existing Premises Cleaning Allowances B3. Transport Expenditure—	. 16,302	13 10				16,302 13 1 847 10
	Travelling and Removal Expenses		-		-		6,730 16
	Carried forward		-	_			26,924 11 314,361 2
1_	Carried forward minimum	0.1,001		-			

No. of Ap- propriation.	HEAD OF SERVICE.	PAYMENTS UNDER PARLIAMENTARY AUTHORITY.	PAYMENTS, TREASURER'S ADVANCE VOTE, TO BE APPROPRIATED	PAYMENTS UNAUTHORISED IN SUSPENSE.	TOTAL.
	PUBLIC INSTRUCTION—continued.	£ s. d.	£ s. d.	£ s. d.	£s.d.
79	SECTION—TECHNICAL EDUCATION—continued.				
	Brought forwardf	314,361 2 1			314,361 2 1
	Brought forward£	26,924 11 0			26,924 11 0
	MAINTENANCE AND WORKING EXPENSES (OTHER THAN SALARIES)—continued. B4. General Expenditure Postal and Telegraphic Services	1,986 19 6			1,986 19 6
	Furniture Fuel Minor Apparatus, Fittings, and Materials	$\begin{array}{cccccccccccccccccccccccccccccccccccc$	·····	·····	$\begin{array}{cccccccccccccccccccccccccccccccccccc$
	Wool for Sheep and Wool Classes	$ \begin{array}{rrrrrrrrrrrrrrrrrrrrrrrrrrrrrrrrrrr$	••••••	•••••	$ \begin{array}{rrrrrrrrrrrrrrrrrrrrrrrrrrrrrrrrrrrr$
	and Wages in preparation thereof Wages and Expenses in connection with the Running and Maintenance of Educational Plant	393 8 4			393 8 4
	and Upkeep of Teaching Facilities Cost of Examinations, including Fees to Examiners Purchase of Books, Periodicals, and Papers for Libraries, and cost of producing <i>Technical</i>	1,680 18 3 1,266 2 6		······	$\begin{array}{rrrrrrrrrrrrrrrrrrrrrrrrrrrrrrrrrrrr$
	Education Gazette Freight and Cartage (including provision for	1,998 0 2	••••••		1,998 0 2
	Mobile Trains) Laundry Allowances Minor Expenses not elsewhere included	$\begin{array}{cccccccc} 3,458 & 0 & 6 \\ 160 & 13 & 1 \\ 116 & 1 & 6 \end{array}$			$3,458 \ 0 \ 6 \\ 160 \ 13 \ 1 \\ 116 \ 1 \ 6$
		71,658 7 10			$ \begin{array}{r} 116 & 1 & 6 \\ \hline 71,658 & 7 & 10 \end{array} $
	Отнев SERVICES— Cl. Scholarship Grants and Allowances C2. Major Plant and Equipment C4. Technological and Branch Museums— Specimens, Materials, Show Cases and Sundry Expenses, including Research, and Wages and	$\begin{array}{rrrrrrrrrrrrrrrrrrrrrrrrrrrrrrrrrrrr$			161 8 4 13,658 17 7
	Expenses in connection with the Maintenance of Show Cases, Fixtures and Exhibits C5. Telephonette Systems, Sydney and East Sydney	2,250 0 0	415 1 5		2,665 1 5
	 Technical Colleges, and Technological Museum Ex-gratia payment to J. O. Helps in connection with proposed appointment as Lecturer-in-charge Department of Coalmining, Technical Education and Lecturer in Coalmining Engineering, Sydney 	92 15 0			92 15 0
	University		62 13 9		62 13 9
	Total, Technical Educationf	$\begin{array}{r} 16,163 & 0 & 11 \\ \hline 402,182 & 10 & 10 \\ \end{array}$	477 15 2		
		402,182 10 10	477 15 2		402,660 6 0
80	SECTION—OBSERVATORY. SALARIES AND PAYMENTS IN THE NATURE OF SALARY— A1. Salaries and Wages A2. Temporary Assistance A3. Allowances	$\begin{array}{rrrrrrrrrrrrrrrrrrrrrrrrrrrrrrrrrrrr$	······	······	$\begin{array}{rrrrrrrrrrrrrrrrrrrrrrrrrrrrrrrrrrrr$
					1,751 11 0
	MAINTENANCE AND WORKING EXPENSES (OTHER THAN SALARIES)— B1. Subsidiary Staff Charges— Workers' Compensation Insurance Premiums Tea Money B2. Expenses in Connection with Buildings— Maintenance of Buildings, Paths, Fences and Gar-	$egin{array}{cccc} 3&16&4\\ 1&2&0 \end{array}$			$\begin{array}{ccc}3&16&4\\1&2&0\end{array}$
	B4. General Expenditure—	94 5 0			94 5 0
	Postal and Telegraphic Services Fuel Photographic Materials, Books, and Maintenance	$\begin{array}{ccc}17&0&0\\&4&18&6\end{array}$	••••••	•••••	$\begin{array}{rrrrrrrrrrrrrrrrrrrrrrrrrrrrrrrrrrrr$
	of Instruments Printing of Astronomical Manuscripts Minor Expenses not elsewhere included	$\begin{array}{cccccccccccccccccccccccccccccccccccc$		·····	$\begin{array}{cccccccccccccccccccccccccccccccccccc$
		227 13 5			227 13 5
	OTHER SERVICE— Cl. Purchase of Wireless Set	35 0 0	689		41 9 0
	Total, Observatory£	2,014 5 1	689		$\frac{41 \ 8 \ 9}{2,020 \ 13 \ 10}$
-	1				

No. of Ap- propriation.	HEAD OF SERVICE.	PAYMENTS PARLIAME AUTHOR	UNI)ER RY	PAYMENTS, TREASURER'S ADVANCE VOTE, TO BE APPROPRIATED.	PAYMENTS UNAUTHORISED IN SUSPENSE.	TOTAL.
81	PUBLIC INSTRUCTION—continued.	£	8.	d.	£ s. d.	£ s. d.	£ s. d.
81	SECTION—TRAINING OF TEACHERS. SALARIES AND PAYMENTS IN THE NATURE OF SALARY— A1. Salaries and Wages A3. Allowances A4. Officers on Retirement Leave	120	0	$1\\0\\1$			$\begin{array}{rrrrrrrrrrrrrrrrrrrrrrrrrrrrrrrrrrrr$
	A6. Overtime		2	1			
	MAINTENANCE AND WORKING EXPENSES (OTHER THAN Salaries)						
	 B1. Subsidiary Staff Charges— Workers' Compensation Insurance Premiums B2. Expenses in Connection with Buildings— Minor Additions, Improvements, Renewals and 		3	10			56 3 10
	Repairs to Buildings, Upkeep of Garden and Grounds	1,985	4	5			1,985 4 5
	Physical Training of Students Payments for Cleaning B3. Transport Expenditure— Students' Travelling Expenses and Practice	286 564				••••••	$\begin{array}{rrrrrrrrrrrrrrrrrrrrrrrrrrrrrrrrrrrr$
	Expenses and Staff Travelling and Removal Expenses B4. General Expenditure—	1,877	14	10			1,877 14 10
	Postal and Telegraphic Services Fuel Furniture	243 673	16	3		······	$\begin{array}{cccccccccccccccccccccccccccccccccccc$
	Text Books and Books for Library and Printing of Teachers' College Calendars Teaching Equipment Establishment, Maintenance, and Upkeep of Hos-	1,100 1,758					$1,100 \ 17 \ 8 \\ 1,758 \ 1 \ 10$
	Laundry	$3,345 \\ 6$	$ \begin{array}{c} 4 \\ 15 \\ 13 \end{array} $				3,345 4 5 6 15 2 28 13 2
		12,039	7	1			12,039 7 1
	 OTHER SERVICES— C1. Scholarship Allowances for Students in Training Colleges and Provision for Payment of Recoverable Allowances to non-scholarship Students C2. Practice Camp for Students in Training C3. For award of Annual Prize, Armidale Teachers' 	64,449	15 10		······		$\begin{array}{cccccccccccccccccccccccccccccccccccc$
	Collège		0	-			4 0 0
	Total, Training of Teachers£	64,553 117,599					$\begin{array}{rrrrrrrrrrrrrrrrrrrrrrrrrrrrrrrrrrrr$
82	SECTION-CHILD WELFARE-HEAD OFFICE.						
	SALARIES AND PAYMENTS IN THE NATURE OF SALARY— A1. Salaries A2. Temporary Assistance A3. Allowances A4. Officers on Retirement Leave A6. Overtime.	41,589 22 91 660 97	$ \begin{array}{r} 16 \\ 16 \\ 15 \end{array} $	7 2 8 2 2	1,005 8 3 515 17 4		$\begin{array}{rrrrrrrrrrrrrrrrrrrrrrrrrrrrrrrrrrrr$
	MAINTENANCE AND WORKING EXPENSES (OTHER THAN SALARIES)				1,521 5 7		43,983 15 4
	 B1. Subsidiary Staff Charges— Workers' Compensation Insurance Premiums Tea Money B2. Expenses in Connection with Buildings— 	$\begin{array}{c} 161 \\ 51 \end{array}$		$\begin{array}{c} 6\\10\end{array}$		·····	$\begin{array}{ccccccccc} 161 & 5 & 6 \\ 51 & 6 & 10 \end{array}$
	Rent (including Cleaning) B3. Transport Expenditure— Travelling and Removal Expenses of Inspectors		13	1			9 13 1
	and School Attendance Officers, &c Grants to Casual Attendants, Cost of Conveyance, Sustenance and Other Expenses in connection	4,874					4,874 18 2
	with Travelling of Children B4. General Expenditure— Postal and Telegraphic Services			7			2,875 6 7 1,706 5 0
	Books, Periodicals and Papers Maintenance of Office Accounting Machines	$\begin{array}{c} 29\\12\end{array}$	2	6 0			$\begin{array}{cccccccccccccccccccccccccccccccccccc$
	Medical and Dental Attention upon State Wards other than in Institutions Maintenance of Children in Shelters and Cost of Transfer to and from Country Centres to Metro- politan Shelters, under Part IX of Child	2,340	10	11		•••••	2,340 10 11
	Welfare Act		13	10			666 15 10 31 13 10
	Carried forward£	12,758			1 591 5 7		12,758 18 3
	Carried forward£	55,221	0	0	1,521 5 7		56,742 13 7

No. of Ap- propriation.	HEAD OF SERVICE.	PAYMENTS UNDER PARLIAMENTARY AUTHORITY.	PAYMENTS, TREASURER'S ADVANCE VOTE, TO BE APPROPRIATED.	PAYMENTS UNAUTHORISED IN SUSPENSE.	TOTAL
		£ s. d.	£ s. d.	£ s. d.	£ s. d.
	PUBLIC INSTRUCTION—continued.				
82	SECTION-CHILD WELFARE-HEAD OFFICE-continued.				理想 [19]13
	Brought forward£	55,221 8 0	1,521 5 7		56,742 13 7
	OTHER SERVICES-				
	C1. Maintenance of Children under the Child Welfare Act C2. Assistance to Wards in Employment inadequate to				67,294 6 9
	C3. Food Orders	$\begin{array}{rrrrrrrrrrrrrrrrrrrrrrrrrrrrrrrrrrrr$			$\begin{array}{rrrr}195&15&3\\1&15&0\end{array}$
	C4. Funeral Expenses of State Wards C5. Expenses of Witnesses deemed material in affiliation	35 10 0			35 10 0
	proceedings and in circumstances of destitution C6. Expenses in connection with transfer of Children from United Kingdom to Australia— Additional Administration Costs—Child Welfare	2 14 4			2 14 4
	Department		89 11 0		89 11 0
	Citizens Committee		210 9 8		210 9 8
	Less Recoup from Commonwealth Government $\pounds1,000$				
	Notifications under the Child Welfare Act 1923- Registrars' Fees		6 17 6		6 17 6
		67,530 1 4	306 18 2		67,836 19 6
	Total, Child Welfare—Head Office£	122,751 9 4	1,828 3 9		124,579 13 1
83	SECTION-CHILD WELFARE-INSTITUTIONS.				
	SALARIES AND PAYMENTS IN THE NATURE OF SALARY-				
	A1. Salaries	53,373 11 3	750 2 2		54,123 13 5
	A3. Allowances	$\begin{array}{cccccccccccccccccccccccccccccccccccc$	••••••		$3,743 \ 16 \ 6 \\ 414 \ 3 \ 9$
	A4. Officers on Retirement Leave A6. Overtime	$\begin{array}{cccccccccccccccccccccccccccccccccccc$	190 18 9		$ \begin{array}{cccccccccccccccccccccccccccccccccccc$
		58,148 5 8	941 0 11		59,089 6 7
	MAINTENANCE AND WORKING EXPENSES (OTHER THAN				
	SALARIES)— B1. Subsidiary Staff Charges—				
	Wo kers' Compensation Insurance Premiums Gratuities to Inmates	$\begin{array}{cccccccccccccccccccccccccccccccccccc$			$\begin{array}{c ccccccccccccccccccccccccccccccccccc$
	B2. Expenses in Connection with Buildings- Rent of Premises for Homes and Hostels	412 4 10			412 4 10
	Repairs, Alterations, and Maintenance of Build- ings, Homes, Hostels and Institutions	6,160 6 4			6,160 6 4
×	B3. Transport Expenditure— Travelling and Removal Expenses of Officers, in-				0,100 0 4
	cluding Transfer of Inmates Maintenance of Motor Vehicles	1,330 13 8 961 17 7			1,330 13 8
	B4. General Expenditure— Postal and Telegraphic Services	361 17 9		******	961 17 7
	Books, Periodicals and Papers Freight and Cartage	$\begin{array}{cccccccccccccccccccccccccccccccccccc$			$\begin{array}{cccccccccccccccccccccccccccccccccccc$
	Seeds, Plants and Fertilizers and other Farm Requisites				1,691 12 11
	Fuel and Light (other than Gas and Electricity) Fodder for Live Stock	1,629 3 8 1,920 19 6 2,598 9 4		••••••	$\begin{array}{cccccccccccccccccccccccccccccccccccc$
	Repairs and Minor Renewals to Machinery, etc.	2,588 8 4 294 10 7			2,588 8 4 294 10 7
	Domestic Equipment and Materials Provisions and Comforts for Inmates and Staff Medical and Dental Services and Miner Miner	$\begin{array}{rrrrrrrrrrrrrrrrrrrrrrrrrrrrrrrrrrrr$			$\begin{array}{cccccccccccccccccccccccccccccccccccc$
	Medical and Dental Services and Minor Surgical Appliances	4,479 18 3			4,479 18 3
	Vocational Training Materials Amusement and Recreation for Inmates	$\begin{array}{cccccccccccccccccccccccccccccccccccc$			$\begin{array}{c ccccccccccccccccccccccccccccccccccc$
	Minor Expenses not elsewhere included	189 14 11			189 14 11
		43,147 1 8			43,147 1 8
	OTHER SERVICES— C1. Grants to Clergymen and others attending Institu-				
	tions to give instruction and other assistance to the inmates	180 13 4			
	C2. Provision of Wireless and other Recreational Equipment			••••••	180 13 4
	C3. Fencing—Erection, Maintenance, etc.	$\begin{array}{cccc} 47 & 7 & 1 \\ 802 & 9 & 3 \\ 472 & 1 & 1 \end{array}$			$\begin{array}{cccc} 47 & 7 & 1 \\ 802 & 9 & 3 \end{array}$
	C4. Purchase and Installation of Plant and Machinery C5. Purchase of Live Stock	$egin{array}{cccccccccccccccccccccccccccccccccccc$			$\begin{array}{cccccccccccccccccccccccccccccccccccc$
	Recoup of Amount Stolen at Berry Farm Part Cost of Transfer of Staff from Yanco to Gosford	••••••	$\begin{array}{cccc} 3 & 2 & 7 \\ 9 & 0 & 0 \end{array}$		
		1,603 0 1	12 2 7		1,615 2 8
	Total, Child Welfare-Institutions £	102,898 7 5	953 3 6		103,851 10 11
		Line Participation of the	Condition of the second second		100,001 10 11

DETAIL STATEMENT OF PAYMENTS, CONSOLIDATED REVENUE FUND-continued.

No. of Ap- propriation.	HEAD OF SERVICE.	PAYMENTS UNDER PARLIAMENTARY AUTHORITY,	PAYMENTS, TREASURER'S ADVANCE VOTE, TO BE APPROPRIATED.	PAYMENTS UNAUTHORISED IN SUSPENSE,	TOTAL.
	PUBLIC INSTRUCTION—continued.	£ s. d.	£ s. d.	£ s. d.	£ s. d.
	SECTION-AUSTRALIAN MUSEUM.*				
84	SALARIES AND PAYMENTS IN THE NATURE OF SALARY-	Wife get			
	A1. Salaries A2. Temporary Assistance A4. Officers on Retirement Leave A6. Overtime (mainly Sunday and Holiday Duty)	$\begin{array}{c ccccccccccccccccccccccccccccccccccc$		······	$\begin{array}{ccccccc} 14,649 & 9 & 5 \\ 178 & 10 & 11 \\ 257 & 0 & 0 \\ 403 & 2 & 7 \end{array}$
		15,488 2 11			15,488 2 11
	MAINTENANCE AND WORKING EXPENSES (OTHER THAN SALARIES)-				
	B1. Subsidiary Staff Charges — Workers' Compensation Insurance Premiums Employer's Contribution under State Superannua- tion Act, 1916				48 18 10 878 6 1
	B2 Expenses in Connection with Buildings- Maintenance of Lawns and Grounds				33 12 0
	B4. General Expenditure— Postal and Telegraphic Services Books, Periodicals and Papers				$\begin{array}{rrrrr} 47 \ 13 & 7 \\ 184 \ 13 & 11 \\ 34 & 5 & 0 \end{array}$
	reight and Cartage Book-binding Photography and Slides	. 199 19 4			$\begin{array}{rrrr}199&19&4\\16&1&6\end{array}$
	Laundry Expenses Fees to Lecturers	$ \begin{array}{cccccccccccccccccccccccccccccccccccc$			$\begin{array}{cccccccccccccccccccccccccccccccccccc$
	Replacements and Additions of Plant, Fittings and Equipment, other than Wages Minor Expenses not elsewhere included	72 7 4			$\begin{array}{cccc} 72 & 7 & 4 \\ 14 & 17 & 1 \end{array}$
		1,581 3 4			1,581 3 4
	Total, Australian Museum	17,069 6 3			17,069 6 3
85	SECTION—NATIONAL ART GALLERY. [†] SALARIES AND PAYMENTS IN THE NATURE OF SALARY— A1. Salaries and Wages	$\begin{array}{c ccccccccccccccccccccccccccccccccccc$	20 17 6	······	$\begin{array}{r} 4,465 & 5 & 6 \\ 45 & 18 & 1 \\ 57 & 10 & 1 \\ 273 & 8 & 5 \\ \hline 4,842 & 2 & 1 \end{array}$
		4,821 4 7	20 17 6		4,042 2 1
	MAINTENANCE AND WORKING EXPENSES (OTHER THAN SALARIES)-				
	BI. Subsidiary Staff Charges— Workers' Compensation Insurance Premiums Tea Money B2. Expenses in Connection with Buildings—		7 12 6	······	$\begin{array}{rrrrrrrrrrrrrrrrrrrrrrrrrrrrrrrrrrrr$
	Improvements to Lighting and Minor Repairs and Special Repairs to Roofs, etc.	³ . 44 9 11			44 9 11
	B3. Transport Expenditure— Travelling and Removal Expenses B4. General Expenditure—	. 5 18 8	0 2 0		6 0 8
	Postal and Telegraphic Services Freight and Cartage	. 24 6 11			$\begin{array}{rrrrrrrrrrrrrrrrrrrrrrrrrrrrrrrrrrrr$
	Mounting Boards, Glass, Timber, and other Store Books, Periodicals and Papers	. 6 12 4			$\begin{array}{c} 38 10 \\ 6 12 \\ 8 9 5 \end{array}$
	Laundry Expenses Expenses in connection with Lectures, Exhibition and other Gallery Functions	.5			76 18 0
	Minor Expenses not elsewhere included	10 15 4	l		10 15 4
	Other Service-	269 6 10	7 14 6		277 1 4
	 C1. To meet Cost of Collecting, Re-conditioning, an Re-distributing certain Works of Art loaned to Municipal Councils and other Public Bodies To defray costs in connection with safeguarding the National Collection against Air Raids 	21 2 9 .e) 39 10 1	×	$\begin{array}{rrrrrrrrrrrrrrrrrrrrrrrrrrrrrrrrrrrr$
		21 2 1	9 39 10 1		60 12 10
	Total, National Art Gallery	£ 5,111 14 2	2 68 2 1		5,179 16 3

*Additional sum of £1,000 also provided under "Special Appropiations," see page 76. †Additional sum of £2,000 also provided under "Special Appropriations," see page 76.

59

No. of Ap- propriation	HEAD OF SERVICE.	PAYMENTS UNDER PARLIAMENTARY AUTHORITY,	PAYMENTS, TREASURER'S Advance Vote, to be Appropriated.	PAYMENTS UNAUTHORISED IN SUSPENSE.	TOTAL.
		£ s. d.	£ s. d.	£ s. d.	£ s. d.
	PUBLIC INSTRUCTION—continued.				
86	SECTION-PUBLIC LIBRARY OF NEW SOUTH WALES. *				
	SALARIES AND PAYMENTS IN THE NATURE OF SALARY-				
	A1. Salaries and Wages A2. Temporary Assistance	$\begin{array}{cccccccccccccccccccccccccccccccccccc$		•••••	$\begin{array}{rrrrrrrrrrrrrrrrrrrrrrrrrrrrrrrrrrrr$
	A3. Allowances A4. Officers on Retirement Leave			••••••	$\begin{array}{cccccccccccccccccccccccccccccccccccc$
	A6. Overtime	$ \begin{array}{r} 358 \ 15 \ 7 \\ \hline 19,990 \ 1 \ 4 \end{array} $			358 15 7 19,990 1 4
	MAINTENANCE AND WORKING EXPENSES (OTHER THAN SALARIES)				
	B1. Subsidiary Staff Charges— Workers' Compensation Insurance Premiums Public Liability Insurance Premiums B2. Expenses in Connection with Buildings—	$\begin{array}{cccccccccccccccccccccccccccccccccccc$			$\begin{array}{cccccccccccccccccccccccccccccccccccc$
	Upkeep of Fire Alarms Shelving, Fittings, and Minor Repairs	$\begin{array}{rrrr} 16 & 12 & 0 \\ 96 & 15 & 4 \end{array}$			$\begin{array}{rrrr} 16 \ 12 & 0 \\ 96 \ 15 & 4 \end{array}$
	B3. Transport Expenditure— Travelling Expenses of Officers Visiting Country Centres	54 5 9			54 5 9
	B4. General Expenditure— Postal and Telegraphic Services Purchase of Books for General Reference Library	$\begin{array}{cccc} 740 & 0 & 0 \\ 1,500 & 0 & 0 \end{array}$			$\begin{array}{cccc} - & & & \\ & 740 & 0 & 0 \\ 1,500 & 0 & 0 \end{array}$
	Purchase and Repair of Books for Country Circu- lation Department	1,514 16 10			1,514 16 10
	Provision of Books for Subsidised Schools Freight, Boxes and Packing in Connection with Country Circulation Department	$196 \ 1 \ 3$ $764 \ 17 \ 2$			$ \begin{array}{rrrr} 196 & 1 & 3 \\ 764 & 17 & 2 \\ \end{array} $
	International Exchanges Freight, Marine Insurance, and Shipping Charges	$ \begin{array}{cccccccccccccccccccccccccccccccccccc$	••••••	••••••	$\begin{array}{cccccccccccccccccccccccccccccccccccc$
	Minor Éxpenses not elsewhere included	46 8 3			46 8 3
	OTHER SERVICE-	5,132 7 4			5,132 7 4
	Cl. Library School Expenses, other than Salaries	966			966
	Total, Public Library of New South Wales £	25,131 15 2			25,131 15 2
87	SECTION-CONSERVATORIUM OF MUSIC.			A- The set	
	SALARIES AND PAYMENTS IN THE NATURE OF SALARY-				
	Al. Salaries and Wages A6. Overtime	7,253 4 7			7,253 4 7
		$ \begin{array}{rrrrrrrrrrrrrrrrrrrrrrrrrrrrrrrrrrr$			$ \begin{array}{rrrrrrrrrrrrrrrrrrrrrrrrrrrrrrrrrrr$
	MAINTENANCE AND WORKING EXPENSES (OTHER THAN SALARIES)-				
	B1. Subsidiary Staff Charges— Workers' Compensation Insurance Premiums	10 14 6			10 14 6
	Tea Money B2. Expenses in Connection with Buildings—	0 14 0	•••••	•••••	0 14 0
	Improvements to Buildings, Minor Additions, Renewals, and Repairs B4. General Expenditure—	1,200 0 0	260 7 6		1,460 7 6
	Postal and Telegraphic Services Tuning and Repairs to Organ, Pianos, Musical	83 9 8			83 9 8
	Instruments, Purchase of Music and Copying Music Minor Expenses not elsewhere included	$\begin{array}{cccccccccccccccccccccccccccccccccccc$			$ \begin{array}{rrrr} 157 17 & 8 \\ 19 12 & 0 \end{array} $
		1,472 7 10	260 7 6		$\frac{13\ 12\ 0}{1,732\ 15\ 4}$
	Other Services-				
	C1. Fees to Lecturers C2. Entertainment Allowance for Director	2,094 3 7 9 16 6			2,094 3 7 9 16 6
		2,104 0 1			2,104 0 1
	Total, Conservatorium of Music £	11,027 7 1	260 7 6		11,287 14 7
L	TOTAL, PUPLIC INSTRUCTION £ * Additional sum of £2,000 also prov		5,615 3 10		5,640,096 4 2

No. of Ap- propriation.	HEAD OF SERVICE.	PAYMENTS UNDER PARLIAMENTARY AUTHORITY,	PAYMENTS, TREASURER'S ADVANCE VOTE, TO BE APPROPRIATED.	PAYMENTS UNAUTHORISED IN SUSPENSE.	TOTAL.
88	SECRETARY FOR MINES. SECTION-MINES.	£ s. d.	£ s. d.	£ s. d.	£ 8. d.
	SALARIES AND PAYMENTS IN THE NATURE OF SALARY— A1. Salaries A2. Temporary Assistance A3. Allowances A4. Officers on Retirement List. A6. Overtime	50,712 3 9 484 18 10 450 8 6 49 0 6			$\begin{array}{cccccccc} 50,712 & 3 & 9 \\ & 484 & 18 & 10 \\ & 450 & 8 & 6 \\ & 812 & 17 & 5 \\ & 49 & 0 & 6 \end{array}$
	MAINTENANCE AND WORKING EXPENSES (OTHER THAN	51,696 11 7	812 17 5		52,509 9 0
	SALARIES)— B1. Subsidiary Staff Charges— Workers' Compensation Insurance Premiums Tea Money	$\begin{array}{rrrrrrrrrrrrrrrrrrrrrrrrrrrrrrrrrrrr$			$\begin{array}{cccc} 85 & 10 & 2 \\ 42 & 6 & 6 \end{array}$
	B2. Expenses in Connection with Buildings— Rents B3. Subsistence and Transport Expenses— Travelling and Removal Expenses	68 5 9 4,287 5 1			68 5 9 4,287 5 1
	Maintenance and Running Expenses of Motor Vehicles B4. General Expenditure— Postal and Telegraphic Services	377 1 0 725 17 1			$\begin{array}{rrrrrrrrrrrrrrrrrrrrrrrrrrrrrrrrrrrr$
	Books, Periodicals, and Papers Fuel (Coal, Coke and Firewood) Freight and Cartage Laundry Expenses For Payment of Fees for Marking areas under the	$\begin{array}{cccccccccccccccccccccccccccccccccccc$	······	······	$ \begin{array}{rrrrrrrrrrrrrrrrrrrrrrrrrrrrrrrrrrrr$
	Mining Act Payment of Mining Survey Fees, Surveyors' Labourers and Camp Expenses Providing Chemicals and Appliances for making	104 4 10			104 4 10
	Assays of Minerals and for Laboratory Require- ments Maintenance of Accounting Machine Minor Expenses not elsewhere included	$\begin{array}{rrrrrrrrrrrrrrrrrrrrrrrrrrrrrrrrrrrr$			$\begin{array}{rrrrrrrrrrrrrrrrrrrrrrrrrrrrrrrrrrrr$
	OTHER SERVICES— Cl. Administration of the Act for the Regulation of Collieries	6,287 8 10 550 0 0	 183 11 7		6,287 8 10 733 11 7
	 C2. Ambulance Classes and Safety First Operations, including contributions towards Rent of Class Rooms C3. Fuel Research in New South Wales C4. Fuel Research—Allowances, Travelling Expenses, etc., of Officers abroad and for conduct of Research 	$\begin{array}{rrrrrrrrrrrrrrrrrrrrrrrrrrrrrrrrrrrr$	••••••	······	$\begin{array}{rrrrrrrrrrrrrrrrrrrrrrrrrrrrrrrrrrrr$
	Work in England C5. Miners' Pensions	500 0 0 40,000 0 0	$\begin{array}{rrrrrrrrrrrrrrrrrrrrrrrrrrrrrrrrrrrr$		596 10 8 56,250 0 0
	Total, Mines£	$ \begin{array}{cccccccccccccccccccccccccccccccccccc$	$\begin{array}{c ccccccccccccccccccccccccccccccccccc$		58,203 8 0 117,000 5 10
89	SECTION—EXPLOSIVES. SALARIES AND PAYMENTS IN THE NATURE OF SALARY— A1. Salaries	$\begin{array}{rrrrrrrrrrrrrrrrrrrrrrrrrrrrrrrrrrrr$		······	$\begin{array}{rrrrrrrrrrrrrrrrrrrrrrrrrrrrrrrrrrrr$
	MAINTENANCE AND WORKING EXPENSES (OTHER THAN SALARIES)-				
	B1. Subsidiary Staff Charges— Workers' Compensation Insurance Premiums Tea Money Victualling B2. Expenses in Connection with Buildings—	$\begin{array}{rrrrrrrrrrrrrrrrrrrrrrrrrrrrrrrrrrrr$	······	········ ·······	$\begin{array}{cccccccccccccccccccccccccccccccccccc$
	Rents Material for Minor Repairs to Buildings at Magazines B3. Subsistence and Transport Expenses—	$\begin{array}{cccccccccccccccccccccccccccccccccccc$			$\begin{array}{cccccccccccccccccccccccccccccccccccc$
	Travelling and Removal Expenses Steamer and Launch Hire B4. General Expenditure— Postal and Telegraphic Services	$ \begin{array}{rrrrrrrrrrrrrrrrrrrrrrrrrrrrrrrrrrrr$	· ······	······	$580 16 6 \\ 1,474 9 3 \\ 188 7 6 \\ 2 0 6$
	Books, Periodicals, and Papers Fuel (including Kerosene) S.S. "Psyche "—Maintenance Motor Launches—Maintenance Magazine Hulk "Soudan"—Maintenance		·······	·······	$egin{array}{cccccccccccccccccccccccccccccccccccc$
	Guardships, Lighters and Boats—Maintenance Mcorings and Wharves Lightning Conductors, Gravity Conveyors Laboratory License Fees	$\begin{array}{rrrrrrrrrrrrrrrrrrrrrrrrrrrrrrrrrrrr$			$\begin{array}{rrrrrrrrrrrrrrrrrrrrrrrrrrrrrrrrrrrr$
	Minor Expenses not elsewhere included	$ \begin{array}{r} 35 + 0 \\ 64 - 5 - 3 \\ 4,491 - 0 - 1 \end{array} $		·······	64 5 3 4,491 0 1
	Total, Explosives£	18,330 13 10			18,330 13 10

61

No. of Ap- propriation.	HEAD OF SERVICE.	PAYMENTS UNDER PARLIAMENTARY AUTHORITY,	PAYMENTS. TREASURER'S ADVANCE VOTE, TO BE APPROPRIATED.	PAYMENTS UNAUTHORISED IN SUSPENSE,	TOTAL.
		£ s. d.	£ s. d.	£ s. d.	£ s. d.
	SECRETARY FOR MINES—continued.				
90	SECTION-SOIL CONSERVATION SERVICE.				
	SALARIES AND PAYMENTS IN THE NATURE OF SALARY-				
	Al. Salaries	6,454 8 9			6,454 8 9
	A2. Temporary Assistance A3. Allowances	$1,366 5 0 \\ 45 15 8$	•••••	······	$\begin{array}{rrrrrrrrrrrrrrrrrrrrrrrrrrrrrrrrrrrr$
		7,866 9 5			7,866 9 5
	MAINTENANCE AND WORKING EXPENSES (OTHER THAN SALARIES)-				
	B1. Subsidiary Staff Charges— Workers' Compensation Insurance Premiums	49 1 10			49 1 10
	B2. Expenses in Connection with Buildings— Rents and Alterations to Buildings	1	********		$\begin{array}{rrrr} 48 & 1 & 10 \\ 332 & 2 & 0 \end{array}$
	B3. Subsistence and Transport Expenses— Travelling Expenses	2.774 2 6			2,774 2 6
	Equipment Allowances	28 14 2	********		28 14 2
	Vehicles B4. General Expenses— Postal and Talazzankia Samian	62 7 10	******		62 7 10
	Postal and Telegraphic Services Books, Periodicals and Papers Freight and Cartage	44 10 2	••••••	••••••	$\begin{array}{cccccccccccccccccccccccccccccccccccc$
	Minor Expenses not elsewhere included	$\begin{array}{rrrrrrrrrrrrrrrrrrrrrrrrrrrrrrrrrrrr$	••••••	••••••	$\begin{array}{rrrr} 4 & 1 & 10 \\ 8 & 4 & 0 \end{array}$
		3,376 0 2			3,376 0 2
	OTHER SERVICE				
	C2. Experimental Station and Field Investigations				1,625 11 7
	Total Soil Conservation Service£ Total, Secretary for Mines£		17,342 19 8		12,868 1 2
	TOTAL, SECRETARY FOR MINES		17,344 19 8		148,199 0 10
	MINISTER FOR FORESTS.*				
91	SECTION—HEAD OFFICE.				
	SALARIES AND PAYMENTS IN THE NATURE OF SALARY-				
	Al. Salaries	23,934 4 0	1,409 4 7		25,343 8 7
	A2. Temporary Assistance A3. Aflowances A6. Overtime	$\begin{array}{cccccccccccccccccccccccccccccccccccc$		·····	$\begin{array}{cccccccccccccccccccccccccccccccccccc$
	Aut Overonne	$\frac{8 12 7}{24,705 9 8}$	$\begin{array}{r} 253 & 8 & 11 \\ \hline 1,662 & 13 & 6 \\ \end{array}$		$\begin{array}{c ccccccccccccccccccccccccccccccccccc$
	MAINTENANCE AND WORKING EXPENSES (OTHER THAN	21,100 0 0			
	SALARIES) —				
	B1. Subsidiary Staff Charges— Workers' Compensation Insurance Premiums Tea Money	166 4 0			166 4 0
	B2. Expenses in connection with Buildings— Rents	22 13 6 2.068 0 8	••••••		22 13 6 2 068 0 8
	B3. Subsistence and Transport Expenditure— Travelling and Removal Expenses	1,096 19 1			2,068 0 8 1,096 19 1
	Maintenance and Running Expenses of Motor Vehicles	339 18 1			339 18 1
	B4. General Expenditure— Postal and Telegraphic and Telephonic Services Books and Papers	362 7 10			362 7 10
	Freight and Cartage	$\begin{array}{cccccccccccccccccccccccccccccccccccc$	••••••	••••••	$\begin{array}{cccccccccccccccccccccccccccccccccccc$
	Laundry Expenses Maintenance of Accounting, Adding and Calcu- lating Machines	$\begin{array}{cccc} 12 & 7 & 10 \\ 18 & 1 & 6 \end{array}$		******	12 7 10
	Minor Expenses not elsewhere included	78 7 2	••••••		$\begin{array}{cccc}18&1&6\\78&7&2\end{array}$
	OTHER SERVICES-	4,272 7 9			4,272 7 9
	 Payment of Superannuation contributions of W. A. Heather, Forestry Trainee, at Sydney University Payment of fines for breaches of Federal Award of 		5 7 3		5 7 3
	Timber Workers		40 1 0		40 1 0
			45 8 3		45 8 3
	Total, Head Office£	28,977 17 5	1,708 1 9	•••••	30,685 19 2

* Salary of Commissioner provided under "Special Appropriations" see page 76.

No. of Ap- propriation.	HEAD OF SERVICE.	PAYMENTS UNDER PARLIAMENTARY AUTHORITY.	PAYMENTS, TREASUREN'S ADVANCE VOTE, TO BE APPROPRIATED.	PAYMENTS UNAUTHORISED IN SUSPENSE.	TOTAL.
		£ s. d.	£ s. d.	£ s. d	£ s. d.
	MINISTER FOR FORESTS-continued.				
92	Section-Wood Technology Division.				
	SALARIES AND PAYMENTS IN THE NATURE OF SALARY-	7,286 3 2 721 8 8	353 8 3		$7,639\ 11\ 5\ 721\ 8\ 8$
	A2. Temporary Assistance A3. Allowances A6. Overtime	$\begin{array}{cccccc} 721 & 8 & 8 \\ 39 & 15 & 2 \\ 8 & 6 & 8 \end{array}$			$\begin{array}{c} 121 & 6 & 6 \\ 39 & 15 & 2 \\ 8 & 6 & 8 \end{array}$
		8,055 13 8	353 8 3		8,409 1 11
	MAINTENANCE AND WORKING EXPENSES (OTHER THAN SALARIES)— B1. Subsidiary Staff Charges—			inter and	-
	Workers' Compensation Insurance Premiums Tea Money B2. Expenses in connection with Buildings—	$\begin{array}{cccc} 205 & 17 & 5 \\ 2 & 1 & 0 \end{array}$			$\begin{array}{cccccccccccccccccccccccccccccccccccc$
	Rents Sprinkler and Equipment Maintenance	$\begin{array}{rrrrrrrrrrrrrrrrrrrrrrrrrrrrrrrrrrrr$	•••••		$\begin{array}{rrrrrrrrrrrrrrrrrrrrrrrrrrrrrrrrrrrr$
	B3. Subsistence and Transport Expenditure— Travelling and Removal Expenses Maintenance and Running Expenses of Motor	$261 \ 4 \ 6$			261 4 6
	Vehicles B4. General Expenditure— Postal and Telegraphic and Telephonic Services	$\begin{array}{rrrrrrrrrrrrrrrrrrrrrrrrrrrrrrrrrrrr$			$\begin{array}{cccc} 40 & 14 & 4 \\ 40 & 0 & 0 \end{array}$
	Books and Papers Freight and Cartage	$\begin{array}{rrrrrrrrrrrrrrrrrrrrrrrrrrrrrrrrrrrr$			$ \begin{array}{rrrrrrrrrrrrrrrrrrrrrrrrrrrrrrrrr$
	Laundry Expenses Maintenance of Adding and Calculating Machines Rent and Maintenance of Dictagraph	$\begin{array}{rrrr} 4 & 14 & 9 \\ 46 & 4 & 8 \end{array}$		······	$\begin{array}{rrrr} 4 & 14 & 9 \\ 46 & 4 & 8 \end{array}$
	Minor Expenses not elsewhere included	$ \begin{array}{r} 18 & 0 & 6 \\ \hline 1,062 & 11 & 4 \end{array} $			$\frac{18 \ 0 \ 6}{1,062 \ 11 \ 4}$
	Other Services-				
	 C1. Samples, Exhibits and General Market Extension and Demonstration Products in Home Grown Timbers C2. Utilisation Researches in Home Grown Timbers and Exact Products in Home Grown Timbers and Strengthered Streng				236 13 2
	Forest Projects, including maintenance and pro- vision of incidental equipment C3. Investigation of Home Grown Timber for Aircraft	719 3 6			719 3 6
	Purposee	938 1 7 1,893 18 3			$\begin{array}{rrrrrrrrrrrrrrrrrrrrrrrrrrrrrrrrrrrr$
	Total, Wood Technology Division£		353 8 3		11,365 11 6
93	SECTION—FIELD AND COUNTRY OFFICES.				
	SALARIES AND PAYMENTS IN THE NATURE OF SALARY — Al. Salaries		858 12 0 		23,816 6 3 407 18 7 258 6 3
	A3. Allowances A6. Overtime	2 15 3		······	2 15 3
	MAINTENANCE AND WORKING EXPENSES (OTHER THAN	23,626 14 4	858 12 0	••••••	24,485 6 4
	SALARIES)— Bl. Subsidiary Staff Charges— Workers' Compensation Insurance Premiums				676 0 0
	B2. Fxpenses in Connection with Buildings- Rents	1,253 4 2			1,253 4 2 528 17 6
	B3. Subsistence and Transport Expenditure— Travelling and Removal Expenses	11,944 5 9			11,944 5 9 314 17 0
	Forage and Equipment Expenses B4. General Expenditure— Postal and Telegraphic and Telephonic Services	384 3 4			$ 384 3 4 \\ 0 9 3 $
	Books and Papers Freight and Cartage Lighting and Heating	81 6 3	••••••	•••••	$\begin{array}{cccc} 81 & 6 & 3 \\ 30 & 5 & 2 \end{array}$
	Minor Expenses not elsewhere included	$ \begin{array}{c ccccccccccccccccccccccccccccccccccc$			$\begin{array}{cccccccccccccccccccccccccccccccccccc$
	OTHER SERVICE - C1. Contributions towards Printing Bush Fire Posters on Handbooks, Exhibits covering Public Education in Fire Prevention, contributions under the Commiss- ion's Membership of Bush Fire Advisory Committee, and Payments in the nature of Subsidies to Bush			×	
	Fire Brigades	82 5 0			82 5 0 39,808 4 10
	Total, Field and Country Officesf		858 12 0 2,920 2 0		39,808 4 10 81,859 15 6

No. of Ap- propriation.	HEAD OF SERVICE.	PAYMENTS UNDER PARLIAMENTARY AUTHORITY.	PAYMENTS, TREASURER'S ADVANCE VOTE, TO BE APPROPRIATED.	PAYMENTS UNAUTHORISED IN SUSPENSE.	TOTAL.
	MINISTER FOR LABOUR AND INDUSTRY AND SOCIAL SERVICES.	£sd.	£ s. d.	£s.d.	£ s. d.
94	SECTION-MINISTERIAL OFFICE.	Constanting of the second	effer far i ver	A line A lega	
	SALARIES AND PAYMENTS IN THE NATURE OF SALARY-				
	A1. Salaries A2. Temporary Assistance	$\begin{array}{rrrrrrrrrrrrrrrrrrrrrrrrrrrrrrrrrrrr$			$\begin{array}{rrrrrrrrrrrrrrrrrrrrrrrrrrrrrrrrrrrr$
	A3. Allowances A6. Overtime	$\begin{array}{rrrrr} 614 & 12 & 8 \\ 86 & 16 & 8 \end{array}$			$\begin{array}{cccc} 614 & 12 & 8 \\ 86 & 16 & 8 \end{array}$
	Au, Overende		*******		
		20,144 11 4			20,144 11 4
	MAINTENANCE AND WORKING EXPENSES (OTHER THAN SALARIES) -		PAR HARRING		
	B1. Subsidiary Staff Charges— Workers' Compensation Insurance Premiums	17 0 5			17 8 5
	Tea Money	$\begin{array}{rrrrrrrrrrrrrrrrrrrrrrrrrrrrrrrrrrrr$			$\begin{array}{cccc}17&8&5\\42&4&0\end{array}$
	B2. Expenses in Connection with Buildings- Rent	3,258 15 8			3,258 15 8
	B3. Transport Expenditure — Travelling Expenses	130 0 7			130 0 7
	B4. General Expenditure—				
	Postal and Telegraphic Services Books, Periodicals, and Papers	$\begin{array}{rrrrrrrrrrrrrrrrrrrrrrrrrrrrrrrrrrrr$			$\begin{array}{cccccccccccccccccccccccccccccccccccc$
	Maintenance of Office Accounting and Dictating Machines	19 10 6			19 10 6
	Minor Expenses not elsewhere included	28 10 9			28 10 9
		5,031 10 10			5,031 10 10
	OTHER SERVICES— C1. Expenses of poor persons before Workers' Compen-				
	sation Commission C2. Expenses – Medical Board, Broken Hill	$\begin{array}{cccc}15&9&8\\27&6&0\end{array}$			$ \begin{array}{ccccccccccccccccccccccccccccccccccc$
	C3. Silicosis Joint Committee-Grants	74 8 4			74 8 4
	C4. Evacuation of British Women and Children from Hong Kong to Australia—advances to evacuees to				
	to meet accommodation expenses and incidentals (recoverable from Commonwealth Government)	9,535 13 8			9,535 13 8
	, , , , , , , , , , , , , , , , , , , ,	9,652 17 8			
					9,652 17 8
	Total, Ministerial Officef	34,828 19 10	•••••		34,828 19 10
95	Section—Industrial Commission and Industrial Registrar.		- mark		
	SALARIES AND PAYMENTS IN THE NATURE OF SALARY-	10.040 1 7			10.040 1 5
	At Salaries A3. Allowances	$\begin{array}{rrrrrrrrrrrrrrrrrrrrrrrrrrrrrrrrrrrr$			$\begin{array}{rrrrrrrrrrrrrrrrrrrrrrrrrrrrrrrrrrrr$
	A6. Overtime	12 9 3			12 9 3
		10,325 2 3	•••••	*******	10,325 2 3
	MAINTENANCE AND WORKING EXPENSES (OTHER THAN			A BELLYN RAFER	
	SALARIES)— B1. Subsidiary Staff Charges—				
	Workers' Compensation Insurance Premiums Tea Money	$\begin{array}{rrrr} 4 & 5 & 1 \\ 8 & 16 & 0 \end{array}$			$\begin{array}{rrrr} 4 & 5 & 1 \\ 8 & 16 & 0 \end{array}$
	B2. Expenses in Connection with Buildings-				
	Rent B3. Transport Expenditure—	1,830 18 4			1,830 18 4
	Travelling Expenses B4. General Expenditure—	270 10 1	•••••		270 10 1
	Postal and Telegraphic Services Books, Periodicals, Papers, etc	$\begin{array}{cccc}125&0&0\\23&2&3\end{array}$			$\begin{array}{cccc}125&0&0\\23&2&3\end{array}$
	Copying Court Documents	7 10 9	••••••	••••••	7 10 9
	Minor Expenses not elsewhere included	0 10 1			0 10 1
	OTHER SERVICES-	2,270 12 7			2,270 12 7
	C1. Costs and Witnesses expenses in Industrial and other Cases (Day Baking and other Acts)	45 13 4			45 19 4
	Loss of Wages of Employees attending Compulsory	40 10 4		•••••	45 13 4
	Conferences		70 18 0		70 18 0
	Total, Industrial Commission and Industrial	45 13 4	70 18 0		116 11 4
	Registrar£	12,641 8 2	70 18 0	•••••	12,712 6 2
96	SECTION—FACTORY INSPECTION AND SCAFFOLDING AND LIFTS.				
	SALARIES AND PAYMENTS IN THE NATURE OF SALARY- Al. Salaries	20.470.11.5			00.150
	A3. Allowances	$\begin{array}{cccccccccccccccccccccccccccccccccccc$		••••••	$20,479 11 7 \\ 268 1 7$
	A4. Officers on Retirement Leave A6. Overtime	$\begin{array}{rrrrrrrrrrrrrrrrrrrrrrrrrrrrrrrrrrrr$	•••••	•••••	$\begin{array}{rrrrrrrrrrrrrrrrrrrrrrrrrrrrrrrrrrrr$
		20,867 14 2			
					20,867 14 2
L	Carried forward£	20,867 14 2			20,867 14 2
	A REAL PROPERTY OF THE OWNER AND A	With the second second			

No. of Ap- propriation.	HEAD OF SERVICE.	PAYMENTS UNDER PARLIAMENTARY AUTHORITY.	PAYMENTS, TREASURER'S ADVANCE VOTE, TO BE APPROPRIATED.	PAYMENTS UNAUTHORISED IN SUSPENSE.	TOTAL.
		£ s. d.	£ s. d.	£ s. d.	£ s. d.
	MINISTER FOR LABOUR AND INDUSTRY AND SOCIAL SERVICES—continued.				
96	SECTION—FACTORY INSPECTION AND SCAFFOLDING AND LIFTS—continued.				
	Brought forward£	20,867 14 2			20,867 14 2
	MAINTENANCE AND WORKING EXPENSES (OTHER THAN Salaries)				
	B1. Subsidiary Staff Charges— Workers' Compensation Insurance Premiums Tea Money B2. Expenses in Connection with Buildings—				$\begin{array}{cccc} 75 & 2 & 7 \\ 2 & 11 & 8 \end{array}$
	Rent B3. Transport Expenditure				1,741 10 2
	Travelling and Removal Expenses Maintenance of Motor Vehicles B4. General Expenditure—	1,311 3 5 182 19 4	••••••	••••••	$\begin{array}{rrrrrrrrrrrrrrrrrrrrrrrrrrrrrrrrrrrr$
	Minor Expenses not elsewhere included	35 0 7 3.348 7 9			35 0 7
	Total, Factory Inspection and Scaffolding				3,348 7 9
	and LiftsÉ	24,216 1 11			24,216 1 11
97	Section—Labour Exchanges and Social Services. Salaries and Payments in the Nature of Salary—				
	A1. Salaries and Wages A2. Temporary Assistance A3. Allowances A6. Overtime	$\begin{array}{rrrrrrrrrrrrrrrrrrrrrrrrrrrrrrrrrrrr$			$\begin{array}{rrrrrrrrrrrrrrrrrrrrrrrrrrrrrrrrrrrr$
		108,631 7 4	26 0 0		108,657 7 4
	Maintenance and Working Expenses (other than Salaries)-				
	B1. Subsidiary Staff Charges— Workers' Compensation Insurance Premiums	179 9 11			179 9 11
	Tea Money B2. Expenses in Connection with Buildings — Rents B3. Transport Expenditure—	$\begin{array}{rrrrrrrrrrrrrrrrrrrrrrrrrrrrrrrrrrrr$	•••••		$\begin{array}{cccccccccccccccccccccccccccccccccccc$
	Travelling and Removal Expenses Motor Hire Maintenance of Motor Vehicles	$2,251 \ 14 \ 9 \\ 424 \ 11 \ 9 \\ 392 \ 0 \ 6$			$\begin{array}{cccccccccccccccccccccccccccccccccccc$
	B4. General Expenditure— Postal and Telegraphic Services	8,072 19 3			8,072 19 3
	Books, Periodicals and Papers Freight and Cartage Special Fees paid to Bank of New South Wales, Commercial Banking Co. of Sydney, Ltd., and Rural Bank in connection with payment of	$\begin{array}{cccc} 94 & 5 & 2 \\ 768 & 19 & 4 \end{array}$	•••••		$\begin{array}{rrrrrrrrrrrrrrrrrrrrrrrrrrrrrrrrrrrr$
	Family Endowment, Widows' Pensions, and Child Welfare Cheques	$2,500 \ 0 \ 0 \ 109 \ 2 \ 5$			$2,500 0 0 \\ 109 2 5$
	Laundry Expenses	$\begin{array}{rrrrrrrrrrrrrrrrrrrrrrrrrrrrrrrrrrrr$			$\begin{array}{cccccccccccccccccccccccccccccccccccc$
	B5. Expenses of Scheyville Training Farm— Postal and Telegraphic Services	14 7 3			$\begin{array}{cccccccccccccccccccccccccccccccccccc$
	Maintenance of Motor Vehicles Fodder for Farm Stock Seeds, Plants, Fertilizers, Spraying Materials, etc.	$\begin{array}{rrrrrrrrrrrrrrrrrrrrrrrrrrrrrrrrrrrr$			$\begin{array}{c ccccccccccccccccccccccccccccccccccc$
	Purchase of New Plant	1 16 10			1 16 10
	etc Fuel and Light Freight and Cartage	$\begin{array}{cccccccccccccccccccccccccccccccccccc$		•••••	$\begin{array}{cccccccccccccccccccccccccccccccccccc$
	Travelling Expenses Minor Expenses not elsewhere included	$ \begin{array}{cccccccccccccccccccccccccccccccccccc$			$\begin{array}{cccccccccccccccccccccccccccccccccccc$
		25,834 2 1	·····		25,834 2 1
	OTHER SERVICES— C1. Settlement and after Care of Migrants C2. Contributions towards Maintenance of Migrant	191 15 3			191 15 3
	Children C4. Food Relief	997 6 0 584,868 2 7			997 6 0 584,868 2 7
	Carried forward£				586,057 3 10
	Carried forward£	134,465 9 5	26 0 0		134,491 9 5

MINISTER FOR LABOUR AND INDUSTRY AND SOCIAL SERVICES—continued. 97 SECTION—LABOUR EXCHANGES AND SOCIAL SERVICES— continued. 97 Brought forward Brought forward Brought forward 0THER SERVICES—continued. C5. Clothing for Unemployed C6. Medical Services for Unemployed C6. Medical Services for Unemployed C7. Christmas Grant to Food Relief Recipients an Relief Workers C8. Blankets for Unemployed C9. Firewood Schemes C10. Training of Apprentices C11. Training of Jonskilled Workers C12. Family Endowment—Payments to Endowees and Institutions C13. Widows' Pensions C14. Assistance to Families under Section 27 of Child Welfare Act, 1939 C15. Housing of the Unemployed C16. Cash Assistance to Distressed Persons C17. Kindergarten Milk Supply C18. New South Wales Benevolent Society—Outdoor Relief C19. Sydney Day Nursery Association—Grant C20. Burial of Destitute Persons C21. Infants Home, Ashfield—Grant C22. Sydney Industrial Blind Institution—Grant C22. Sydney Industrial Blind Institution—Grant C23. Supply of Artificial Limbs and Surgical Aid to the Destitute C24. Charitable Relief—Transport of Necessitous Persons C25. To Provide Outfits of Infants Clothing in Necessitous Cases C26. Minor Social Services C27. Compensation to R	£ 134,465 9 5 £ 586,057 3 10 . 28,476 18 1	£ s. d. 26 0 0	£ s. d.	£ s. d.
continued. Brought forward Brought forward OTHER SERVICES—continued. C5. Clothing for Unemployed C6. Medical Services for Unemployed C7. Christmas Grant to Food Relief Recipients an Relief Workers C8. Blankets for Unemployed C9. Firewood Schemes C10. Training of Apprentices C11. Training of Unskilled Workers C12. Family Endowment—Payments to Endowees and Institutions C13. Widows' Pensions C14. Assistance to Families under Section 27 of Child Welfare Act, 1939 C15. Housing of the Unemployed C16. Cash Assistance to Distressed Persons C17. Kindergarten Milk Supply C18. New South Wales Benevolent Society—Outdoon Relief C19. Sydney Day Nursery Association—Grant C20. Burial of Destitute Persons C21. Infants Home, Ashfield—Grant C22. Sydney Industrial Blind Institution—Grant C23. Supply of Artificial Limbs and Surgical Aid to the Destitute C24. Charitable Relief—Transport of Necessitous Persons C25. To Provide Outfits of Infants Clothing in Necessitous Cases C26. Minor Social Services C27. Compensation to Retrenched Officer	£ 134,465 9 5 £ 586,057 3 10 . 28,476 18 1			
Brought forward OTHER SERVICES—continued. C5. Clothing for Unemployed C6. Medical Services for Unemployed C7. Christmas Grant to Food Relief Recipients an Relief Workers C8. Blankets for Unemployed C9. Firewood Schemes C10. Training of Apprentices C11. Training of Unskilled Workers C12. Family Endowment—Payments to Endowees and Institutions C13. Widows' Pensions C14. Assistance to Families under Section 27 of Child Welfare Act, 1939 C15. Housing of the Unemployed C16. Cash Assistance to Distressed Persons C17. Kindergarten Milk Supply C18. New South Wales Benevolent Society—Outdoor Relief C19. Sydney Day Nursery Association—Grant C20. Burial of Destitute Persons C21. Infants Home, Ashfield—Grant C22. Sydney Industrial Blind Institution—Grant C23. Supply of Artificial Limbs and Surgical Aid to the Destitute C24. Charitable Relief—Transport of Necessitous Persons C35. To Provide Outfits of Infants Clothing in Necessitous Cases C26. Minor Social Services C27. Compensation to Retrenched Officer	£ 586,057 3 10 . 28,476 18 1			
OTHER SERVICES—continued. C5. Clothing for Unemployed C6. Medical Services for Unemployed C7. Christmas Grant to Food Relief Recipients an Relief Workers C8. Blankets for Unemployed C9. Firewood Schemes C10. Training of Apprentices C11. Training of Unskilled Workers C12. Family Endowment—Payments to Endowees and Institutions C13. Widows' Pensions C14. Assistance to Families under Section 27 of Child Welfare Act, 1939 C15. Housing of the Unemployed C16. Cash Assistance to Distressed Persons C17. Kindergarten Milk Supply C18. New South Wales Benevolent Society—Outdoor Relief C19. Sydney Day Nursery Association—Grant C20. Burial of Destitute Persons C21. Infants Home, Ashfield—Grant C22. Sydney Industrial Blind Institution—Grant C23. Supply of Artificial Limbs and Surgical Aid to the Destitute C44. Charitable Relief—Transport of Necessitous Persons C25. To Provide Outfits of Infants Clothing in Necessitous Cases C26. Minor Social Services C27. Compensation to Retrenched Officer	. 28,476 18 1			134,491 9 5
OTHER SERVICES—continued. C5. Clothing for Unemployed C6. Medical Services for Unemployed C7. Christmas Grant to Food Relief Recipients an Relief Workers C8. Blankets for Unemployed C9. Firewood Schemes C10. Training of Apprentices C11. Training of Unskilled Workers C12. Family Endowment—Payments to Endowees and Institutions C13. Widows' Pensions C14. Assistance to Families under Section 27 of Child Welfare Act, 1939 C15. Housing of the Unemployed C16. Cash Assistance to Distressed Persons C17. Kindergarten Milk Supply C18. New South Wales Benevolent Society—Outdoor Relief C19. Sydney Day Nursery Association—Grant C20. Burial of Destitute Persons C21. Infants Home, Ashfield—Grant C22. Sydney Industrial Blind Institution—Grant C23. Supply of Artificial Limbs and Surgical Aid to the Destitute C44. Charitable Relief—Transport of Necessitous Persons C25. To Provide Outfits of Infants Clothing in Necessitous Cases C26. Minor Social Services C27. Compensation to Retrenched Officer	. 28,476 18 1			586,057 3 10
 C6. Medical Services for Unemployed				
 C8. Blankets for Unemployed	d			$\begin{array}{rrrrrrrrrrrrrrrrrrrrrrrrrrrrrrrrrrrr$
 C9. Firewood Schemes C10. Training of Apprentices C11. Training of Unskilled Workers C12. Family Endowment—Payments to Endowees and Institutions C13. Widows' Pensions C14. Assistance to Families under Section 27 of Child Welfare Act, 1939 C15. Housing of the Unemployed C16. Cash Assistance to Distressed Persons C17. Kindergarten Milk Supply C18. New South Wales Benevolent Society—Outdoon Relief C19. Sydney Day Nursery Association—Grant C20. Burial of Destitute Persons C21. Infants Home, Ashfield—Grant C22. Sydney Industrial Blind Institution—Grant C23. Supply of Artificial Limbs and Surgical Aid to the Destitute C24. Charitable Relief—Transport of Necessitous Persons C25. To Provide Outfits of Infants Clothing in Necessitous Cases C26. Minor Social Services C27. Compensation to Retrenched Officer 	1.906 11 5	******		$\begin{array}{rrrrrrrrrrrrrrrrrrrrrrrrrrrrrrrrrrrr$
 C11. Training of Unskilled Workers C12. Family Endowment—Payments to Endowees and Institutions C13. Widows' Pensions C14. Assistance to Families under Section 27 of Child Welfare Act, 1939 C15. Housing of the Unemployed C16. Cash Assistance to Distressed Persons C17. Kindergarten Milk Supply C18. New South Wales Benevolent Society—Outdoon Relief C19. Sydney Day Nursery Association—Grant C20. Burial of Destitute Persons C21. Infants Home, Ashfield—Grant C22. Sydney Industrial Blind Institution—Grant C23. Supply of Artificial Limbs and Surgical Aid to the Destitute C24. Charitable Relief—Transport of Necessitous Persons C25. To Provide Outfits of Infants Clothing in Necessitous Cases C26. Minor Social Services C27. Compensation to Retrenched Officer CIVILIAN WAR AID EMERGENCY SERVICE— 	. 562 12 1 15 798 17 2			$\begin{array}{rrrrrrrrrrrrrrrrrrrrrrrrrrrrrrrrrrrr$
 Institutions C13. Widows' Pensions C14. Assistance to Families under Section 27 of Child Welfare Act, 1939 C15. Housing of the Unemployed C16. Cash Assistance to Distressed Persons C17. Kindergarten Milk Supply C18. New South Wales Benevolent Society—Outdoor Relief C19. Sydney Day Nursery Association—Grant C20. Burial of Destitute Persons C21. Infants Home, Ashfield—Grant C22. Sydney Industrial Blind Institution—Grant C23. Supply of Artificial Limbs and Surgical Aid to the Destitute C24. Charitable Relief—Transport of Necessitous Persons C25. To Provide Outfits of Infants Clothing in Necessitous Cases C26. Minor Social Services C27. Compensation to Retrenched Officer CIVILIAN WAR AID EMERGENCY SERVICE— 	352 8 8			352 8 8
 Welfare Act, 1939 C15. Housing of the Unemployed C16. Cash Assistance to Distressed Persons C17. Kindergarten Milk Supply C18. New South Wales Benevolent Society—Outdoor Relief C19. Sydney Day Nursery Association—Grant C20. Burial of Destitute Persons C21. Infants Home, Ashfield—Grant C22. Sydney Industrial Blind Institution—Grant C23. Supply of Artificial Limbs and Surgical Aid to the Destitute C24. Charitable Relief—Transport of Necessitous Persons C25. To Provide Outfits of Infants Clothing in Necessitous Cases C26. Minor Social Services C27. Compensation to Retrenched Officer 	$\begin{array}{c ccccccccccccccccccccccccccccccccccc$			$\begin{array}{rrrrr} 10,759 & 17 & 1 \\ 568,246 & 10 & 7 \end{array}$
 C16. Cash Assistance to Distressed Persons C17. Kindergarten Milk Supply C18. New South Wales Benevolent Society—Outdoor Relief C19. Sydney Day Nursery Association—Grant C20. Burial of Destitute Persons C21. Infants Home, Ashfield—Grant C22. Sydney Industrial Blind Institution—Grant C23. Supply of Artificial Limbs and Surgical Aid to the Destitute C24. Charitable Relief—Transport of Necessitous Persons C25. To Provide Outfits of Infants Clothing in Necessitous Cases C26. Minor Social Services C27. Compensation to Retrenched Officer Civilitan War Aid Emergency Service— 	$\begin{array}{c ccccccccccccccccccccccccccccccccccc$			200,152 10 2 50,000 0 0
Relief C19. Sydney Day Nursery Association—Grant C20. Burial of Destitute Persons C21. Infants Home, Ashfield—Grant C22. Sydney Industrial Blind Institution—Grant C23. Supply of Artificial Limbs and Surgical Aid to the Destitute C24. Charitable Relief—Transport of Necessitous Persons C25. To Provide Outfits of Infants Clothing in Necessitous Cases C26. Minor Social Services C27. Compensation to Retrenched Officer Civilian War Aid Emergency Service—	3,931 0 8		••••••	$\begin{array}{c} 3,931 & 0 & 8 \\ 1,924 & 12 & 10 \end{array}$
 C20. Burial of Destitute Persons C21. Infants Home, Ashfield—Grant C22. Sydney Industrial Blind Institution—Grant C23. Supply of Artificial Limbs and Surgical Aid to the Destitute C24. Charitable Relief—Transport of Necessitous Persons C25. To Provide Outfits of Infants Clothing in Necessitous Cases C26. Minor Social Services C27. Compensation to Retrenched Officer Civilitan War Aid Emergency Service— 	494 14 7			494 14 7
 C22. Sydney Industrial Blind Institution—Grant C23. Supply of Artificial Limbs and Surgical Aid to the Destitute C24. Charitable Relief—Transport of Necessitous Persons C25. To Provide Outfits of Infants Clothing in Necessitous Cases C26. Minor Social Services C27. Compensation to Retrenched Officer C1VILIAN WAR AID EMERGENCY SERVICE— 	592 10 5	2,000 0 0	•••••	$5,000 ext{ 0 } 0 ext{ 0 } 0 ext{ 592 } 10 ext{ 5 }$
C24. Charitable Relief—Transport of Necessitous Persons C25. To Provide Outfits of Infants Clothing in Necessitous Cases C26. Minor Social Services C27. Compensation to Retrenched Officer	2 102 10 0			$\begin{array}{cccc} 750 & 0 & 0 \\ 2,102 & 10 & 0 \end{array}$
Necessitous Cases C26. Minor Social Services C27. Compensation to Retrenched Officer Civilian War Aid Emergency Service—	1,639 15 6 1.459 8 1			1,639 15 6 1,459 8 1
C27. Compensation to Retrenched Officer Civilian War Aid Emergency Service—	641 15 2			641 15 2
CIVILIAN WAR AID EMERGENCY SERVICE— Provision of Food Stocks and Equipment, etc.	$\begin{array}{cccccccccccccccccccccccccccccccccccc$	••••••		$\begin{array}{ccccc} 701 & 16 & 9 \\ 3,289 & 2 & 8 \end{array}$
Provision of Food Stocks and Equipment, etc.				
Manufacture of Clothing from Material made		1,742 4 11	•••••	1,742 4 11
available by Military Authorities Evacuation Services		$\begin{array}{c ccccccccccccccccccccccccccccccccccc$		$ \begin{array}{rrrrrrrrrrrrrrrrrrrrrrrrrrrrrrrrrrr$
Civilian War Aid Emergency Services—Clerical Assistance to Ladies' Sub-Committee		28 12 7		28 12 7
Grant to Police Boys' Club Lithgow Medical Expenses of S. Goodfellow, officer of		500 0 0	••••••	500 0 0
Labour Exchanges Branch		7 16 6		7 16 6
Total, Labour Exchanges and Social Services£	$\frac{1,505,168\ 12\ 5}{1,639,634\ 1\ 10}$	$\begin{array}{c ccccccccccccccccccccccccccccccccccc$		$\frac{1,513,197}{1,647,688} \begin{array}{c} 5 \\ 8 \\ 15 \end{array}$
98 SECTION - HOUSING IMPROVEMENT BOARD - ADMINISTRATION COSTS.				
SALARIES AND PAYMENTS IN THE NATURE OF SALARY-				
A1. Salaries A2. Temporary Assistance	$\begin{array}{cccccccccccccccccccccccccccccccccccc$		•••••	246 17 10
A3. Allowances	9 19 11	*******		$ \begin{array}{cccc} 2 & 6 & 3 \\ 9 & 19 & 11 \end{array} $
MAINTENANCE AND WORKING EXPENSES (OTHER THAN	259 4 0			259 4 0
SALARIES)— B1. Subsidiary Staff Charges—				
Workers' Compensation Insurance Premiums B3. Transport Expenditure—	0 12 2			0 12 2
Travelling and Removal Expenses B4. General Expenditure—	26 6 3			26 6 3
Books, Periodicals and Papers	9 11 11			9 11 11
Laundry Expenses Minor Expenses not Elsewhere Included	$ \begin{array}{cccccccccccccccccccccccccccccccccccc$			0 5 8
	47 4 3		••••••	$\begin{array}{c ccccccccccccccccccccccccccccccccccc$
Total, Housing Improvement Board — Administration Costs£	306 8 3			306 8 3
99 SECTION—HOMES FOR UNEMPLOYED TRUST — Administration Costs.				
SALARIES AND PAYMENTS IN THE NATURE OF SALARY-				
A1. Salaries A3. Allowances	3,577 2 0			9 500 0 0
			******	3,577 2 0
				126 19 11
Carried forward£	3,704 1 11			

No. of Ap- propriation.	HEAD OF SERVICE.	PAYMENTS UNDER PARLIAMENTARY AUTHOBITY.	PAYMENTS, TREASURER'S ADVANCE VOTE, TO BE APPROFRIATED.	PAYMENTS UNAUTHORISED IN SUSPENSE.	Total.
	MINISTER FOR LABOUR AND INDUSTRY AND SOCIAL SERVICES—continued.	£ s. d.	£ s. d.	£ s. d.	£ s.d.
99	SECTION—HOMES FOR UNEMPLOYED TRUST— Administration Costs—continued.				
	Brought forwardf	3,704 1 11			3,704 1 11
	MAINTENANCE AND WORKING EXPENSES (OTHER THAN SALARIES)-				
	B1. Subsidiary Staff Charges— Workers' Compensation Insurance Premiums Tea Money				$\begin{array}{cccc} 3 & 1 & 9 \\ 2 & 7 & 6 \end{array}$
	B3. Subsistence and Transport Expenditure— Travelling and Removal Expenses Maintenance of Motor Vehicles	$\begin{array}{cccccccccccccccccccccccccccccccccccc$			$\begin{array}{cccccccccccccccccccccccccccccccccccc$
	B4. General Expenditure— Postal and Telegraphic Services Maintenance of Typewriters, Dictophones, etc				$\begin{array}{rrrrrrrrrrrrrrrrrrrrrrrrrrrrrrrrrrrr$
	Laundry Minor Expenses not elsewhere included	9 19 6		······	9 19 6
	OTHER SERVICE— C1. Stamp Duty and Registrar-General's Fees	190 13 4 60 7 9			$\begin{array}{c ccccccccccccccccccccccccccccccccccc$
	Total				3,955 3 0
	Transfer of Unexpended Appropriation to Specia Deposits—Homes for Unemployed Trust Account	$\begin{array}{c ccccccccccccccccccccccccccccccccccc$			2,113 17 0
	Total, Homes for Unemployed Trust — Administration Costs	6,0(9 0 0			6,069 0 0
	TOTAL, MINISTER FOR LABOUR AND INDUSTRY AND SOCIAL SERVICES	2 1,717,696 0 0	8,125 11 3		1,725,821 11 3
	DEPARTMENT OF AGRICULTURE.				
100	SECTION-CENTRAL ADMINISTRATION.				
	SALARIES AND PAYMENTS IN THE NATURE OF SALARY— A1. Salaries A2. Temporary Assistance A3. Allowances A4. Officers on Retirement Leave A6. Overtime	$\begin{array}{cccccccccccccccccccccccccccccccccccc$	3 7 7	······	$\begin{array}{c} 69,244 \ 14 \ 11 \\ 1,475 \ 10 \ 8 \\ 785 \ 13 \ 9 \\ 167 \ 16 \ 7 \\ 60 \ 7 \ 8 \end{array}$
	MAINTENANCE AND WORKING EXPENSES (OTHER THAT SALARIES)	N 71,675 18	3 58 5 4		
	B1. Subsidiary Staff Charges— Workers' Compensation Insurance Premiums Tea Money	$ \begin{array}{cccccccccccccccccccccccccccccccccccc$			$\begin{array}{cccc} 257 & 0 & 2 \\ 231 & 8 & 0 \end{array}$
	B3. Transport Expenditure— Travelling and Removal Expenses B4. General Expenditure—				2,896 19 2
	Postal and Telegraphic Services Books, Periodicals, Papers and Market Reports . Freight and Cartage	$\begin{array}{c} \\ \\ 55 17 \end{array}$	1 2		$\begin{array}{cccccccccccccccccccccccccccccccccccc$
	Plant, Minor Equipment and Repairs Laboratory Requisites Disease and Pest Control Tests	$\begin{array}{cccccccccccccccccccccccccccccccccccc$	4 5 3	······	$\begin{array}{rrrrrrrrrrrrrrrrrrrrrrrrrrrrrrrrrrrr$
	Statistics supplied by Railway Commissioner of New South Wales Printing Plans Laundry Expenses	$\begin{array}{cccccccc} & 183 & 6 \\ & 49 & 4 \\ & 36 & 11 \\ \end{array}$	8 2 6	······	$ \begin{array}{rrrrrrrrrrrrrrrrrrrrrrrrrrrrrrrrrrrr$
	Maintenance of Office Accounting Machines Examiner's Fees Photographic Supplies Seeds, Plants and Fertilizers	$\begin{array}{cccccccccccccccccccccccccccccccccccc$	1	······	$\begin{array}{cccccccccccccccccccccccccccccccccccc$
	Fuel (Coal, Coke and Firewood) Minor Expenses not elsewhere included	$\begin{array}{c} \cdot \\ \cdot \\ \cdot \\ \cdot \\ \end{array} \begin{array}{c} 3 & 1 \\ 114 & 3 & 1 \\ \end{array}$	0		114 3 10
		6,559 5 £ 78,235 3			6,559 5 1 78,293 8 8
	Carried forward				10,000

No. of Ap- propriation.	HEAD OF SERVICE.	PAYMENTS UNDER PARLIAMENTARY AUTHORITY,	PAYMENTS, TREASURER'S ADVANCE VOTE, TO BE APPROPRIATED.	PAYMENTS UNAUTHORISED IN SUSPENSE.	TOTAL.
	DEPARTMENT OF AGRICULTURE—continued.	£ s. d.	£ s. d.	£ s. d.	£ s. d.
100	SECTION—CENTRAL ADMINISTRATION—continued. Brought forward£	78,235 3 4	58 5 4		78,293 8 8
	 OTHER SERVICES— C1. Organisation of an Agricultural Bureau and Branches—Subsidies and Grants	$\begin{array}{cccccccccccccccccccccccccccccccccccc$	252 11 8 		$\begin{array}{cccccccccccccccccccccccccccccccccccc$
	Department C10. To provide for the Construction, Maintenance, and Improvement of Public Watering Place in the Western Division	10 0 0 4,963 9 0	 900 0 0		$\begin{array}{cccc} 10 & 0 & 0 \\ 5,863 & 9 & 0 \end{array}$
	 C12. Board Fees payable under the Stock Foods and Medicines Act Materials for Air Raid Precautions Work Distribution of Fruit 	55 0 0	$\begin{array}{rrrrrrrrrrrrrrrrrrrrrrrrrrrrrrrrrrrr$		$\begin{array}{ccccc} 79 & 16 & 0 \\ 40 & 18 & 6 \\ 16 & 7 & 0 \end{array}$
		7,058 19-9	1,234 13 2		8,293 12 11
	Total, Central Administration£	85,294 3 1			86,587 1 7
101	SALARIES AND PAYMENTS IN THE NATURE OF SALARY— A1. Salaries and Wages	$\begin{array}{rrrrrrrrrrrrrrrrrrrrrrrrrrrrrrrrrrrr$	52 13 10 52 13 10	······	$\begin{array}{rrrrrrrrrrrrrrrrrrrrrrrrrrrrrrrrrrrr$
	 MAINTENANCE AND WORKING EXPENSES (OTHER THAN SALARIES)— B1. Subsidiary Staff Charges— Workers' Compensation Insurance Premiums Tea Money B2. Expenses in Connection with Buildings— Rent B3. Transport Expenditure— Travelling and Removal Expenses. B4. General Expenditure— Postal and Telegraphic Services Books, Penodicals and Papers Freight and Cartage Plant, Minor Equipment and Repairs Laboratory Requisites Photographic Supplies Seeds, Plants and Fertilizers Fuel (Coal, Coke, and Firewood) High Pressure Water Minor Expenses not elsewhere included 	$\begin{array}{cccccccccccccccccccccccccccccccccccc$	· · · · · · · · · · · · · · · · · · ·	· · · · · · · · · · · · · · · · · · ·	$\begin{array}{cccccccccccccccccccccccccccccccccccc$
	OTHER SERVICES— C1. Expenses—Junior Farmers' Club C2. Honoraria for Potato Breeding Work	$ \begin{array}{cccccccccccccccccccccccccccccccccccc$	6 16 4 6 16 4		$ \begin{array}{rrrrrrrrrrrrrrrrrrrrrrrrrrrrrrrrrrrr$
	Total, Division of Plant Industry£	35,278 17 5	59 10 2		35,338 7 7
102	SECTION—DIVISION OF HORTICULTURE. SALARIES AND PAYMENTS IN THE NATURE OF SALARY— A1. Salaries and Wages A2. Temporary Assistance A3. Allowances A4. Officers on Retirement Leave A6. Overtime	$\begin{array}{cccccccccccccccccccccccccccccccccccc$	······································	······	$\begin{array}{rrrrrrrrrrrrrrrrrrrrrrrrrrrrrrrrrrrr$
	Carried forward£	23,853 1 5			23,853 1 5

No. of Ap- propriation.	HEAD OF SERVICE.	PAYMENTS UNDER PARLIAMENTARY AUTHORITY.	PAYMENTS, TREASURER'S ADVANCE VOTE, TO BE APPROPRIATED.	PAYMENTS UNAUTHORISED IN SUSPENSE.	TOTAL.
	DEPARTMENT OF AGRICULTURE-continued.	£ s. d.	£ s. d.	£ s. d.	£ s. d.
102	SECTION-DIVISION OF HORTICULTURE-continued.				
	Brought forward£	23,853 1 5			23,853 1 5
	MAINTENANCE AND WORKING EXPENSES (OTHER THAN SALARIES)-				
	B1. Subsidiary Staff Charges— Workers' Compensation Insurance Premiums	239 0 0	********		239 0 0
	Tea Money		•••••	•••••	142 10 0
	Rent B3. Transport Expenditure—	$301 \ 16 \ 5$			301 16 5
	Travelling and Removal Expenses	$\begin{array}{rrrrrrrrrrrrrrrrrrrrrrrrrrrrrrrrrrrr$			$\begin{array}{rrrrrrrrrrrrrrrrrrrrrrrrrrrrrrrrrrrr$
	B4. General Expenditure— Postal and Telegraph Services	173 9 2			173 9 2
	Books, Periodicals, and Papers Freight and Cartage	$\begin{array}{cccccccccccccccccccccccccccccccccccc$		••••••	$\begin{array}{cccccccccccccccccccccccccccccccccccc$
13.3	Plant, Minor Equipment, and Repairs Disease Control and Fertilizer Tests	$\begin{array}{cccccccccccccccccccccccccccccccccccc$	*******	•••••	$\begin{array}{cccccccccccccccccccccccccccccccccccc$
16-3	Laundry Expenses Maintenance of Office Accounting Machines	$\begin{array}{ccc}18&6\\2&12&6\end{array}$		·····	$\begin{array}{cccccccccccccccccccccccccccccccccccc$
	Photographic Supplies	4 11 5		·····	$\begin{array}{ccccccc} 4 & 11 & 5 \\ 52 & 4 & 8 \end{array}$
	Storage and Export of Fruit Experiments	4 5 6	******	•••••	4 5 6
	Works Department	$36 \ 16 \ 9$			$\begin{array}{rrrrrrrrrrrrrrrrrrrrrrrrrrrrrrrrrrrr$
	Commission for Collection of Inspection Fees Lighting and Heating	46 3 2		·····	$\begin{array}{cccc} 46 & 3 & 2 \\ 29 & 6 & 0 \end{array}$
	Minor Expenses not elsewhere included	15 11			0 15 11
		9,943 5 8			9,943 5 8
	OTHER SERVICE— C1. To meet Expenses in connection with Food Preserv-				
	ing Problems Purchase of Motor Car		200 0 0		$1,000 0 0 \\ 200 0 0$
		1,000 0 0	200 0 0		1,200 0 0
	Total, Division of Horticulture £	34,796 7 1	200 0 0		34,996 7 1
103	Section-Dairying.				
105	SALARIES AND PAYMENTS IN THE NATURE OF SALARY-				
	A1. Salaries and Wages	$\begin{array}{rrrrrrrrrrrrrrrrrrrrrrrrrrrrrrrrrrrr$	11 4 3		$\begin{array}{rrrrrrrrrrrrrrrrrrrrrrrrrrrrrrrrrrrr$
1.2	A2. Temporary Assistance	Although the second	53 3 0		53 3 0
		17,613 17 2	64 7 3		17,678 4 5
	Maintenance and Working Expenses (other than Salaries)-				
	B1. Subsidiary Staff Charges— Workers' Compensation Insurance Premiums	161 0 0			161 0 0
	Tea Money				1 8 0
	B2. Expenses in Connection with Buildings— Rent	80 14 0			80 14 0
	B3. Transport Expenditure— Travelling and Removal Expenses	5,878 1 7			5,878 1 7
	B4. General Expenditure— Postal and Telegraphic Services				$\begin{array}{rrrr} 94 & 14 & 9 \\ 4 & 1 & 6 \end{array}$
	Books, Periodicals, and Papers Freight and Cartage	13 8 5	•••••	••••••	13 8 5
	Telephones—not provided for on Votes of Public Works Department	18 2 9			$\begin{array}{ccc} 18 & 2 & 9 \\ 0 & 15 & 0 \end{array}$
	Laundry Expenses Printing and Stationery	7 18 1			$\begin{array}{c} & 0 & 10 \\ & 7 & 18 & 1 \\ 152 & 19 & 11 \end{array}$
	Herd Testing Materials and Repairs Dairy and Herd Testing Plant and Equipment	16 9 7		••••••	$ \begin{array}{cccccccccccccccccccccccccccccccccccc$
	Maintenance of Office Accounting Machines Minor Expenses not elsewhere included	$\begin{array}{rrrrrrrrrrrrrrrrrrrrrrrrrrrrrrrrrrrr$		••••••	$\begin{array}{ccc}15&11&\\2&15&5\end{array}$
		6,452 0 0		*******	6,452 0 0
	Total, Dairying£	24,065 17 2	64 7 3		24,130 4 5
104	SECTION-HAWKESBURY AGRICULTURAL COLLEGE.				
104	SALARIES AND PAYMENTS IN THE NATURE OF SALARY-				
	A1. Salaries and Wages		24 19 10		$\begin{array}{cccccccccccccccccccccccccccccccccccc$
	A3. Allowances	the second second			$\begin{array}{cccccccccccccccccccccccccccccccccccc$
	A6. Overtime	21,755 14 5	24 19 10		21,780 14 3
	Carried forward£		24 10 10		21,780 14 3
	Carried for ward			and shared over the owner	And the same of the second

1	District officiality of the high to,		and an and the second day		
No. of Ap- propriation.	HEAD OF SERVICE.	PAYMENTS UNDER PARLIAMENTARY AUTHORITY,	PAYMENTS, TREASURER'S ADVANCE VOTE, TO BE APPROPRIATED.	PAYMENTS UNAUTHORISED IN SUSPENSE.	TOTAL.
	DEPARTMENT OF AGRICULTURE—continued.	£ s. d.	£ s. d.	£ s. d.	£s.d.
104	SECTION—HAWKESBURY AGRICULTURAL COLLEGE— continued.	01 775 14 5	04 10 10		01 200 14 0
	Brought forwardf		24 19 10		21,780 14 3
	MAINTENANCE AND WORKING EXPENSES (OTHER THAN				
	SALARIES)— B1. Subsidiary Staff Charges—				
	Workers' Compensation Insurance Premiums B2. Expenses in Connection with Buildings-	247 0 0			247 0 0
	Repairs to Buildings B3. Subsistence and Transport Expenditure	1,270 7 11			1,270 7 11
	Travelling and Removal Expenses Maintenance of Motor Vehicles	$57 \ 3 \ 6 \ 71 \ 6 \ 5$			$\begin{array}{cccccccccccccccccccccccccccccccccccc$
	B4. General Expenses-	60 0 1			20 0 1
	Postal and Telegraphic Services Books, Periodicals, and Papers	$\begin{array}{cccc} 60 & 0 & 4 \\ 27 & 7 & 1 \end{array}$		•••••	$ \begin{array}{cccccccccccccccccccccccccccccccccccc$
	Freight and Cartage	1,019 4 10			1,019 4 10
	Repairs to Plant and Machinery Fencing	195 5 1 102 11 0		••••••	195 5 1
	Butter Levy by Butter Stabilisation Committee	97 10 8			$\begin{array}{cccccccccccccccccccccccccccccccccccc$
	Fuel (Coal, Coke, and Firewood)	489 1 5			489 1 5
	Provision of Food for Staff and Students Milk and Cream for Cheese and Butter Factory	$1,445 10 2 \\ 1,687 17 7$			1,445 10 2
	Seeds, Plants, Fertilisers and other Farm Requisites	1.805 15 2			1,687 17 7 1,805 15 2
1	Fodder for Farm Stock	$3,453 \ 16 \ 2$			$3,453 \ 16 \ 2$
	Examiners' Fees Repairs to Egg Laying Competition Pens	$\begin{array}{cccccccccccccccccccccccccccccccccccc$			$\begin{array}{cccc} 53 & 17 & 0 \\ 6 & 14 & 1 \end{array}$
	Materials for Repairs to Roads	32 0 0			32 0 0
	Minor Expenses not elsewhere included	$3 \ 15 \ 3$			3 15 3
	OTHER SERVICES-	12,126 3 8		•••••	12,126 3 8
	C1. Farrer Scholarship at H.A. College C2. Bursaries at Hawkesbury Agricultural College	$\begin{array}{cccccccccccccccccccccccccccccccccccc$			$\begin{array}{cccccccccccccccccccccccccccccccccccc$
	C3. Bonuses to Stockmen	15 0 0			$\begin{array}{cccc}111&0&0\\15&0&0\end{array}$
	C4. Overhaul of Water Reticulation Service	State and state	2 1 5		52 1 5
	C5. Purchase of Live Stock C6. Purchase and Installation of Plant and Machinery	$\begin{array}{cccccccccccccccccccccccccccccccccccc$			$\begin{array}{cccccccccccccccccccccccccccccccccccc$
	C7. Membership, Registration and Entry Fees paid to	400 10 1	••••••		405 15 1
	Stud and Show Societies C8. Milk Pipe Line—Dairy to Piggery	$\begin{array}{cccccccccccccccccccccccccccccccccccc$			40 5 6
	open sind a population and the figgery commentation	703 2 11			38 15 0
	Total, Hawkesbury Agricultural College£			*******	
100		34,303 1 0	27 1 3		34,612 2 3
105	Section—Experiment Farms, Stations, and Nurseries.				
	SALARIES AND PAYMENTS IN THE NATURE OF SALARY-				
	Al. Salaries and Wages	37,889 1 10	$502 \ 15 \ 6$		38,391 17 4
	A2. Temporary Assistance	5,164 8 10 85 1 0	•••••		5,164 8 10
	A4. Officers on Retirement Leave	649 18 2	••••••		$\begin{array}{cccccccccccccccccccccccccccccccccccc$
	A6. Overtime	592 11 4			$592 \ 11 \ 4$
		44,381 1 2	502 15 6		44,883 16 8
	MAINTENANCE AND WORKING EXPENSES (OTHEB THAN SALARIES)-				
	B1. Subsidiary Staff Charges— Workers' Compensation Insurance Premiums	475 0 0			455 0 0
	B2. Expenses in connection with Buildings—		•••••		475 0 0
	Rent of Farms and Buildings Repairs to Buildings	$\begin{array}{cccccccccccccccccccccccccccccccccccc$			$\begin{array}{rrrrrrrrrrrrrrrrrrrrrrrrrrrrrrrrrrrr$
	Additions to Buildings	5 14 4		••••••	5 14 4
	B3. Transport Expenditure— Travelling and Removal Expenses	689 11 9			and a second
	Maintenance of Motor Vehicles	$230 \ 4 \ 5$	••••••	•••••	$\begin{array}{rrrrrrrrrrrrrrrrrrrrrrrrrrrrrrrrrrrr$
	B4. General Expenditure— Postal and Telegraphic Services	163 18 6			
	Books, Periodicals, and Papers	19 12 8		••••••	$ \begin{array}{rrrrrrrrrrrrrrrrrrrrrrrrrrrrrrrrrrrr$
	Freight and Cartage	2,629 3 3			2,629 3 3
	Lighting and Heating Repairs to Plant and Machinery	$\begin{array}{cccccccccccccccccccccccccccccccccccc$			72 5 11
	Fencing Repairs and Maintenance	217 19 3			$ \begin{array}{rrrrrrrrrrrrrrrrrrrrrrrrrrrrrrrrrrrr$
	Laundry Expenses	162 14 9			162 14 9
	Water Supply, Tanks and Dams Provision of Food for Staff and Students	$\begin{array}{rrrrrrrrrrrrrrrrrrrrrrrrrrrrrrrrrrrr$			629 17 1 1 205 12 4
	Fuel (Coal, Coke, and Firewood)	115 12 9			$1,205 12 4 \\ 115 12 9$
	Fuel (Oil) Plants, Seeds, Fertilisers, and other Farm	676 17 2			676 17 2
	Requisites	5,279 11 3			5,279 11 3
	Fodder for Farm Stock	6,619 13 9			6,619 13 9
	Examiners' Fees Services Fees	$\begin{array}{cccc}11&17&6\\15&0&0\end{array}$			11 17 6
	Maintenance of Water Supply	156 17 11	••••••		$ \begin{array}{cccccccccccccccccccccccccccccccccccc$
	Minor Expenses not elsewhere included	23 15 7			
		21,997 12 6			21,997 12 6
	Carried forward£	66,378 13 8	502 15 6		66,881 9 2
	* 10549 10			THE REAL PROPERTY AND INCOME.	

No. of Appropriation.	HEAD OF SERVICE.	PAYMENTS UNDER PARLIAMENTARY AUTHORITY,	PAYMENTS, TREASURER'S ADVANCE VOTE, TO BE APPROPRIATED.	PAYMENTS UNAUTHORISED IN SUSPENSE.	Total.
	DEPARTMENT OF AGRICULTURE—continued.	£s.d.	£ s. d.	£ s. d.	£ s. d.
105	SECTION—EXPERIMENT FARMS, STATIONS, AND NURSERIES—continued.				
	Brought forward£	66,378 13 8	502 15 6		66,881 9 2
	 OTHER SERVICES— C1. Bonuses to Stockmen C2. New Fencing, Clearing, Roads, etc C3. Purchase and Installation of Plant and Machinery C4. Purchase of Livestock C5. Scholarship at Wagga Experimental Farm C6. Membership, Registration and Entry Fees paid to Stud and Show Societies 	$\begin{array}{cccccccccccccccccccccccccccccccccccc$	······································	·······	$\begin{array}{cccccccccccccccccccccccccccccccccccc$
		3,456 3 6			3,456 3 6
	Total, Experiment Farms, Stations, and Nurseries£	69,834 17 2	502 15 6		70,337 12 8
106	SECTION—DIVISION OF ANIMAL INDUSTRY—HEAD ANI DISTRICT OFFICES. SALARIES AND PAYMENTS IN THE NATURE OF SALARY— A1. Salaries and Wages A2. Temporary Assistance A3. Allowances	$\begin{array}{cccccccccccccccccccccccccccccccccccc$	145 15 7		$\begin{array}{cccccccccccccccccccccccccccccccccccc$
		25,280 1 8	145 15 7		25,425 17 3
	MAINTENANCE AND WORKING EXPENSES (OTHER THAN SALARIES)— B1. Sudsidiary Staff Charges— Workers' compensation Insurance Premiums Tea Money B2. Expenses in connection with Buildings— Rent	$\begin{array}{cccccccccccccccccccccccccccccccccccc$	·		$ \begin{array}{cccccccccccccccccccccccccccccccccccc$
	Repairs to Buildings B3. Transport Expenditure—	. 131 7 2			131 7 2
	Travelling and Removal Expenses Maintenance of Motor Vehicles B4. General Expenditure—				7,803 2 8 113 0 4
	Postal and Telegraphic Services Books, Periodicals and Papers Freight and Cartage Upkeep of Quarantine Station Investigation of Diseases and Outbreak o	. 81 17 11 . 149 14 0 . 15 13 3 f	·······		$535 5 4 \\ 81 17 11 \\ 149 14 0 \\ 15 13 3 \\ \end{bmatrix}$
	Diseases—Drugs and Vaccines, Material and Surgical Instruments Laundry Expenses Maintenance of Gas Plant Repairs to Plant and Machinery Laboratory Glassware, Apparatus and Drugs Fodder for Livestock Fuel, (Coal, Coke and Firewood) Fuel (Oil) Fencing Repairs and Maintenance Animals and Materials for Experimental Work	$\begin{array}{cccccccccccccccccccccccccccccccccccc$		······································	$\begin{array}{cccccccccccccccccccccccccccccccccccc$
	Plants, Seeds, Fertilizers and other Farm Requisites Water Supply to Poultry Pens Minor Expenses not elsewhere included	$\begin{array}{cccccccccccccccccccccccccccccccccccc$	STATE AND A STATE	······	$50 9 \ 11 \\ 9 \ 2 \ 3 \\ 44 \ 4 \ 4$
		10,206 6 9			10,206 6 9
	OTHER SERVICES— C1. Part Running Costs, Nutritional Research Station C3. Repairs to Roads—Glenfield Veterinary Research Station	5 0 8			71 7 0 5 0 8
	C4. Rent of Barooga Estate C6. Classes of Instruction for Pastures Protection Board Inspectors of Stock C8. Purchase and Installation of Plant and Machiner	$\begin{bmatrix} 1 \\ -4 & 0 & 3 \end{bmatrix}$			$ \begin{array}{c ccccccccccccccccccccccccccccccccccc$
	C9. Compensation for Brucellosis in Swine Purchase of Motor Car	. 730 16 11	347 10 0		730 16 11 347 10 0
	Total, Division of Animal Industry-Head and	1,000 12 7	-		1,348 2 7
	District Offices		493 5 7		36,980 6 7

No. of Ap- propriation.	HEAD OF SERVICE.	PAYMENTS UNDER PARLIAMENTARY AUTHORITY.	PAYMENTS. TREASURER'S ADVANCE VOTE, TO BE APPROPRIATED.	PAYMENTS UNAUTHORISED IN SUSPENSE.	TOTAL.
	DEPARTMENT OF AGRICULTURE—continued.	£ s. d.	£ s. d.	£ s. d.	£ s. d.
107	Section—Division of Animal Industry—Queensland Border.				
	SALARIES AND PAYMENTS IN THE NATURE OF SALARY— A1. Salaries and Wages A2. Temporary Assistance A3. Allowances A4. Officers on Retirement Leave	$ \begin{array}{cccccccccccccccccccccccccccccccccccc$	231 12 11	······	$\begin{array}{cccccccccccccccccccccccccccccccccccc$
		8,447 18 10	231 12 11		8,679 11 9
	MAINTENANCE AND WORKING EXPENSES (OTHER THAN SALARIES)— B1. Subsidiary Staff Charges— Workers' Compensation Insurance Premiums B2. Expenses in connection with Buildings— Point	74 1 8			74 1 8
	Rent Repairs to Buildings B3. Transport Expenditure—	$\begin{array}{rrrrrrrrrrrrrrrrrrrrrrrrrrrrrrrrrrrr$			$\begin{array}{rrrrr} 43 & 3 & 2 \\ 252 & 4 & 10 \end{array}$
	Travelling and Removal Expenses Horse Equipment and Forage Allowances B4. General Expenditure—	1,447 6 7			$\begin{array}{rrrrrrrrrrrrrrrrrrrrrrrrrrrrrrrrrrrr$
	Postal and Telegraphic Services Freight and Cartage Dip Repairs	$\begin{array}{cccccccccccccccccccccccccccccccccccc$	······	······	$\begin{array}{rrrrrrrrrrrrrrrrrrrrrrrrrrrrrrrrrrrr$
	Telephones not provided for on Votes of Public Works Department Rent of Dip Sites Medicaments and Water Supply for Dips and	$\begin{array}{cccc} 77 & 19 & 1 \\ 0 & 18 & 8 \end{array}$	·····	·····	$\begin{array}{ccc} 77 & 19 & 1 \\ 0 & 18 & 8 \end{array}$
	Spraying Lighting and Heating Stationery General Stores Rates and Taxes Minor Expenses not elsewhere included	$\begin{array}{cccccccccccccccccccccccccccccccccccc$	······	······	$\begin{array}{cccccccc} 407 & 8 & 11 \\ 12 & 9 & 6 \\ 0 & 2 & 4 \\ 3 & 8 & 5 \\ 4 & 6 & 8 \\ 1 & 19 & 11 \end{array}$
	miller Expenses not elsewhere included	2,838 6 3			2,838 6 3
	OTHER SERVICES— C2. Resumptions C3. Fencing and Clearing C4. New Buildings and Minor Additions C6. Construction of Dips Water Supply for Dip at Goondiwindi	$\begin{array}{cccccccccccccccccccccccccccccccccccc$	 106 0 0	······	$\begin{array}{ccccccc} 47 & 8 & 6 \\ 326 & 12 & 9 \\ 675 & 8 & 10 \\ 4 & 0 & 0 \\ 106 & 0 & 0 \end{array}$
	Total, Division of Animal Industry—Queensland Border£	$ \begin{array}{r} 1,053 \ 10 \ 1 \\ \hline 12,339 \ 15 \ 2 \\ \end{array} $	$\begin{array}{cccccccccccccccccccccccccccccccccccc$		$ \begin{array}{c ccccccccccccccccccccccccccccccccccc$
108	Section — Division of Animal Industry — Tick Quarantine Areas.				
	SALARIES AND PAYMENTS IN THE NATURE OF SALARY— A1. Salaries and Wages	$\begin{array}{rrrrrrrrrrrrrrrrrrrrrrrrrrrrrrrrrrrr$	15 17 0 15 17 0	······	$\begin{array}{rrrrrrrrrrrrrrrrrrrrrrrrrrrrrrrrrrrr$
	MAINTENANCE AND WORKING EXPENSES (OTHER THAN				
	 SALARIES)— B1. Subsidiary Staff Charges— Workers' Compensation Insurance Premiums B2. Expenses in connection with Buildings— 	1,146 13 4			1,146 13 4
	Rent Repairs to Buildings B3. Transport Expenditure—	$\begin{array}{cccccccccccccccccccccccccccccccccccc$	••••••	••••••	$\begin{array}{cccccccccccccccccccccccccccccccccccc$
	Travelling and Removal Expenses Horse Equipment and Forage Allowances Maintenance of Motor Vehicles B4. General Expenditure—	$\begin{array}{rrrrrrrrrrrrrrrrrrrrrrrrrrrrrrrrrrrr$		······	$\begin{array}{rrrrrrrrrrrrrrrrrrrrrrrrrrrrrrrrrrrr$
	Postal and Telegraphic Services Books, Periodicals and Papers Freight and Cartage Dip Repairs Laundry Expenses	$\begin{array}{ccccccc} 613 & 5 & 6 \\ 3 & 4 & 8 \\ 1,946 & 19 & 6 \\ 945 & 19 & 5 \\ 7 & 6 & 6 \end{array}$		······	$\begin{array}{rrrrrrrrrrrrrrrrrrrrrrrrrrrrrrrrrrrr$
	Telephones not provided for on Votes of Public Works Department Rent of Dip Sites Rent of Occupational Permits Medicaments and Water Supply for Dips and	$\begin{array}{cccccccccccccccccccccccccccccccccccc$	······	······	$\begin{array}{cccccccccccccccccccccccccccccccccccc$
	Spraying	1,579 3 7		••••••	1,579 3 7
	Carried forward£ Carried forward£		15 17 0		49,727 0 8 142,119 4 9
-					

No. of Ap- propriatioh.	HEAD OF SERVICE.	PAYMENTS PARLIAMES AUTHOR	NTARY	PAYMENTS, TREASURER'S ADVANCE VOTE, TO BE APPROPRIATED.	PAYMENTS UNAUTHORISED IN SUSPENSE.	TOTAL	
	DEPARTMENT OF AGRICULTURE—continued.	£	s. d.	£ s. d.	£ s. d.	£	s. d.
108	SECTION-DIVISION OF ANIMAL INDUSTRY-TICK QUARANTINE AREAS-continued.						
	Brought forward£	142,103	7 9	15 17 0	•••••	142,119	4 9
	Brought forward£	49,727	0 8			49,727	0 8
	MAINTENANCE AND WORKING EXPENSES (OTHER THAN SALARIES)-continued.						
	Printing Upkeep of Chemical Laboratory		$\begin{array}{ccc} 19 & 1 \\ 17 & 11 \end{array}$			$\frac{344}{267}$	$\begin{array}{ccc}19&1\\17&11\end{array}$
	Lighting and Heating Furniture	73	$\begin{array}{c} 9 & 10 \\ 10 & 9 \end{array}$			73	9 10
	Stationery Members' Fees—Board of Tick Control				********	54 115	
	Office Equipment and Repairs Plant, Minor Equipment and Loose Tools	3,369	4 0			37 3,369	
	General Stores Rates and Taxes	9	$\begin{array}{ccc} 7 & 9 \\ 11 & 11 \end{array}$			9	11 11
	Minor Expenses not elsewhere included		$\frac{1}{2}$			31	
	OTHER SERVICES-	54,787	+	~~~~ 0 0		54,787	
	C1. Compensation C3. Rent of Areas Emptied of Stock	3,068	0 3	570 3 3		1,610 3,068 17,222	0 3
	C5. Construction of Dips C6. Fencing, Clearing and Drainage C7. New Buildings	. 904				$ \begin{array}{r} 17,333 \\ 904 \\ 1,881 \end{array} $	17 1
	C8. Law Costs	46	12 10				12 10
		24,273	13 10	570 3 3		24,843	17 1
	Total, Division of Animal Industry—Tick Quaran- tine Areas		10 8	586 0 3		221,750	10 11
109	SECTION-BOTANIC GARDENS AND ALLIED ACTIVITIES.						
	SALARIES AND PAYMENTS IN THE NATURE OF SALARY— A1. Salaries and Wages	. 23,425				23,425	3 8
	A2. Temporary Assistance	. 70	$\begin{array}{ccc} 18 & 2 \\ 12 & 9 \end{array}$				$\begin{array}{ccc} 18 & 2 \\ 12 & 9 \end{array}$
	A4. Officers on Retirement Leave		1 10				1 10
	MAINTENANCE AND WORKING EXPENSES (OTHER THAN	24,307	16 5			24,307	16 5
	SALARIES)— B1. Subsidiary Staff Charges—						
	Workers' Compensation Insurance Premiums B2. Expenses in connection with Buildings—	. 275	14 10	· ·····		275	14 10
	Repairs to Building B3. Subsistence and Transport Expenditure—	. 246	0 11			246	0 11
	Travelling and Removal Expenses		$\begin{array}{ccc} 2 & 6 \\ 5 & 10 \end{array}$			10	$\begin{array}{ccc} 2 & 6 \\ 5 & 10 \end{array}$
	Equipment Allowances B4. General Expenditure—		0 0			7	
	Postal and Telegraphic Services Books, Periodicals, and Papers	. 9 . 16	$\begin{array}{ccc}1&1\\5&11\end{array}$		\	9 16	$\begin{array}{ccc} 1 & 1 \\ 5 & 11 \end{array}$
	Freight and Cartage Laundry Expenses	. 1				1	$\begin{array}{cc}9&6\\10&8\end{array}$
	Fuel (Coal, Coke and Firewood) Seeds, Plants, Fertilizers, Garden Implements,	. 151	15 10			151	15 10
	Equipment and other Requisites Upkeep of Roads and Footpaths	. 25	13 6	••••••			13 6
	Fodder for Live Stock	1	3 0	••••••		248	
	Minor Additions Upkeep and Maintenance of Mowers Minor Expenses not elsewhere included	483				$\begin{array}{c} 395\\ 483\\ 3\end{array}$	10 10 10
	Other Services-	2,182	15 9			2,182	15 9
	C1. Purchase of Garden Seats C2. Purchase of Motor and Hand Mowers	50 47	$\begin{array}{cc} 0 & 0 \\ 8 & 10 \end{array}$	357 0 0			$\begin{array}{cc} 0 & 0 \\ 8 & 10 \end{array}$
		97	8 10	357 0 0		-	8 10
	Total, Botanic Gardens and Allied Activities£	26,588	1 0	357 0 0		26,945	1 0
110	Section—Grain Elevators.						
	SALARIES AND PAYMENTS IN THE NATURE OF SALARY- Al. Salaries and Wages	22,066		36 15 1		22,102	15 1
	A2. Temporary Assistance		16 11		••••••		16 11
	A4. Officers on Retirement Leave A6. Overtime	and the second sec	 16 4	97 17 7		97 296	$\begin{array}{ccc} 17 & 7 \\ 16 & 4 \end{array}$
		61,075	9 5	134 12 8		61,210	2 1
	Carried forward	61,075	9 5	134 12 8		61,210	2 1

DETAIL STATEMENT OF PAYMENTS, CONSOLIDATED REVENUE FUND-continued.

No. of Ap- propriation.	HEAD OF SERVICE.	PAYMENTS UNDER PARLIAMENTARY AUTHORITY.	PAYMENTS, TREASURER'S ADVANCE VOTE, TO BE APPROPRIATED.	PAYMENTS UNAUTHORISED IN SUSPENSE.	TOTAL.
	DEPARTMENT OF AGRICULTURE—continued.	£ s. d.	£ s. d.	£ s. d.	£ s. d.
110	SECTION-GRAIN ELEVATORS-continued.				
	Brought forward£	61,075 9 5	134 12 8		61,210 2 1
	MAINTENANCE AND WORKING EXPENSES (OTHER THAN				
	SALARIES)— B1. Subsid-ary Staff Charges— Workers' Compensation Insurance Premiums Tea Money				$\begin{smallmatrix}1,532&16&1\\&6&6&0\end{smallmatrix}$
	B3. Subsistence and Transport Expenditure— Travelling and Removal Expenses				5,890 12 5
	Maintenance of Motor Vehicles Motor Vehicle Insurance Premiums B4. General Expenditure—	492 1 11			$\begin{array}{cccccccccccccccccccccccccccccccccccc$
	Postal and Telegraphic Services Freight and Cartage				$578 18 7 \\ 684 19 8$
	Elevator Agents' Commission Fire Insurance on Terminal Elevators	9,773 11 3			$\begin{array}{rrrrrrrrrrrrrrrrrrrrrrrrrrrrrrrrrrrr$
	Wheat Out-turn Adjustments	0 0 2	1 551 10 5		$\begin{array}{cccc} 1,700 & 0 & 1\\ 0 & 0 & 2\\ 10,529 & 10 & 5 \end{array}$
1	Oil Fuel Electric Light and Power	2,315 17 0	1,551 10 5	•••••	2,315 17 0
	Elevator Stores, Renewals, Repairs and Services Telephones—not provided for on Votes of Public				-,
	Works Department Rent of Wheat Stacking Sites	$\begin{array}{cccccccccccccccccccccccccccccccccccc$	•••••	••••••	$\begin{array}{cccccccccccccccccccccccccccccccccccc$
	Maintenance of Office Accounting Machines Minor Expenses not elsewhere included	$\begin{array}{cccccccccccccccccccccccccccccccccccc$		••••••	$\begin{array}{cccc}2&12&6\\8&9&2\end{array}$
		39,695 11 10	1,551 10 5		41,247 2 3
	OTHER SERVICES— C1. To meet loss of freight—loss on carriage of Wheat— Grain Elevator Freight Suspense Account C2. Purchases of Plant and Equipment	2,500 0 0			$\begin{array}{ccccccccc} 2,500 & 0 & 0 \\ 1 & 2 & 0 \end{array}$
	Compensation for Damage to Motor Truck		50 0 0		50 0 0
		2,501 2 0	50 0 0		2,551 2 0
	Total, Grain Elevators£	103,272 3 3	1,736 3 1		105,008 6 4
	TOTAL, DEPARTMENT OF AGRICULTURE£	683,706 14 0	5,656 14 6		689,363 8 6
	WATER CONSERVATION AND IRRIGATION COMMISSION.*		12 million som bi		
111	Section—Head Office and Sundry Services.			Providence and	
111	Salaries and Payments in the Nature of Salary-				
	A1. Salaries and Wages	56,484 9 11	64 4 3		56,548 14 2 252 13 9
	A2. Temporary Assistance	$\begin{array}{cccccccccccccccccccccccccccccccccccc$	•••••	•••••	1,505 1 11
	A4. Officers on Retirement Leave A6. Overtime	$\begin{array}{cccccccccccccccccccccccccccccccccccc$	1,113 18 0	••••••	$\begin{array}{rrrrrrrrrrrrrrrrrrrrrrrrrrrrrrrrrrrr$
	W	59,016 14 11	1,178 2 3		60,194 17 2
	MAINTENANCE AND WORKING EXPENSES (OTHER THAN SALARIES)-				
	B1. Subsidiary Staff Charges— Workers' Compensation Insurance Premiums	691 4 10			691 4 10
	Tea Money Feders1 Pay-Roll Tax	$\begin{array}{rrrrrrrrrrrrrrrrrrrrrrrrrrrrrrrrrrrr$			$\begin{array}{cccc} 89 & 9 & 9 \\ 764 & 17 & 2 \end{array}$
	B2. Expenses in Connection with Buildings— Rent	195 14 3			195 14 3
	B3. Transport Expenditure— Travelling and Removal Expenses Maintenance of Motor Vehicles	5,007 5 11 1,896 11 11			5,007 5 11 1,896 11 11
	B4. General Expenditure— Postal and Telegraphic Expenses	1,247 3 7	400 0 0		1,647 3 7
	Books, Periodicals, Papers and Stationery Freight and Cartage	$\begin{array}{cccc} 74 & 12 & 9 \\ 99 & 13 & 5 \end{array}$			$\begin{array}{cccc} 74 & 12 & 9 \\ 99 & 13 & 5 \end{array}$
20	Maintenance of Office Appliances Bank Exchange and Stamp Duty	$\begin{array}{cccccccccccccccccccccccccccccccccccc$		•••••	$\begin{array}{cccccccccccccccccccccccccccccccccccc$
	Heliographic Paper, Linen, and Sundries Laundry Charges	$516 \ 15 \ 2 \\ 19 \ 10 \ 11$			$516 \ 15 \ 2 \\ 19 \ 10 \ 11$
	Plant and Tools	454 3 11		•••••	$\begin{array}{cccccccccccccccccccccccccccccccccccc$
	Stores and Materials Instruments, Survey and Camp Equipment	$268 \ 19 \ 4$	••••••	••••••	268 19 4
	General Repairs Local Land Board Charges	8 8 0	••••••		$\begin{array}{cccc} 98 & 12 & 2 \\ 8 & 8 & 0 \\ 150 & 1 & 0 \end{array}$
	Electricity and Water Charges Minor Expenses, not elsewhere included	$ \begin{array}{ccccccccccccccccccccccccccccccccccc$			$ \begin{array}{rrrrr} 172 & 1 & 9 \\ 197 & 19 & 2 \end{array} $
		12,858 9 5	400 0 0		13,258 9 5
	OTHER SERVICES— C1. To meet Pensions payable under the Superannuation				
	Act, 1916 C2. To meet cost of Subsidy to Commonwealth Govern-	110 14 2			110 14 2
	ment in respect of Čitrus Research Station and Subsoil and Drainage Investigations	1500 0 0			1,500 0 0
	Carried forward£				1,610 14 2
	Carried forward£		1,578 2 3		73,453 6 7
-		11 AL IN AS THE REAL		and a second of a	

* Salaries of Commissioners provided under "Special Appropriations," see page 76

					PROPI	RIATI	ED.	IN SUSPENSE.		л.	
	WATER CONSERVATION AND IRRIGATION COMMISSION—continued.	£	s. d.		£	s.	d.	£ s. d.	£	٤.	d.
111	SECTION—HEAD OFFICE AND SUNDRY SERVICES—contd.										
	Brought forward£	71,875	4 4	1,	578	2	3		73,453	6	7
	Brought forward£	1,610	14 2						1,610	14	2
	OTHER SERVICES—continued.								141		
	C3. Murrumbidgee Irrigation Areas—Dedication of Public Roads	9	14]						9	14	1
	C5. Murrumbidgee Irrigation Areas, Subsidy to Com- monwealth Government in respect of Cumbungi and Water Weed Research	125	0 0	,					125	0	0
	C6. Lake Cargelligo—To provide for compensation and purchase of easements in respect of flooded land	100	0 (0	0
	 C7. Purchase of Motor Vehicles C8. Investigatory and Survey Works C10. Jemalong Domestic and Stock Water Supply and Irrigation District—to provide Working Expenses 	3,776			•••••			••••••	914 3,776		0 10
	C11. Berriquin Domestic and Stock Water Supply and Irrigation District—To provide Working Expenses	2,010	17 9						2,010	17	9
	pending Collection of Charges C12. Reconditioning Cuttings, etc., in Gunningbar,	342	18 11						342	18	11
	Crooked, and Duck Creeks C13. Reconstruction of Gunningbar Regulator	. 523	$\frac{1}{2}$						523 1,464	$\frac{1}{2}$	
	C13. Reconstruction of Booligal Weir C14. Reconstruction of Booligal Weir C15. Murrumbidgee Irrigation Areas—Payments to	. 765	1 1	5						, ĩ	
	vacating Settlers	. 3,400	0 (3,400	0	0
	To meet expenditure on South-west Wheat Area Reconstruction—Examination of Shallow Bores To meet cost of packing and removal of Valuable Records from Head Office to Lecton and other				130	7	10		130	7	10
i i	country centres				326	13	0		326	13	0
		15,042	18 8	3	457	0	10		15,499	19	6
	Total, Head Office and Sundry Services	86,918	3 () 2	,035	3	1		88,953	6	1
112	SECTION-COOMEALLA IRRIGATION AREA.										
	SALARIES AND PAYMENTS IN THE NATURE OF SALARY- A1. Salaries	. 1,003	10 '	7					1,003	10	7
	A2. Temporary Assistance	. 167	14	5					167	14 18	5
	A3. Allowances		18	-					1,222		
	Manual And Working Furning (office and	1,222	3	L				••••••	1,222		-
	MAINTENANCE AND WORKING EXPENSES (OTHER THAN SALARIES)-										
	B1. Subsidiary Staff Charges— Workers' Compensation Insurance Premiums	. 100		55 U					100		
	Federal Pay-Roll Tax B2. Expenses in Connection with Buildings—								36		
	Repairs and Sundry Additions to Buildings B3. Transport Expenditure—				•••••	•••••			1		8
	Travelling and Removal Expenses Maintenance of Motor Vehicles B4. General Expenditure—		1 5 1						72 22		3 11
	Postal and Telegraphic Services Books, Periodicals and Papers		14 18	4						2 14) 18	4
	Fuel	. 805		9						5 7 7 10	93
	Maintenance of Deep Drains, &c Plant and Tools	. 53	0	0					53		24 1
	General Repairs	. 280	12	5		· · · · · ·			280) 12	5
	Stores Minor Expenses not elsewhere included			77		· · · · · ·				5 16 5 16	
		1,770	8	0					1,770) 8	0
	Total, Coomealla Irrigation Area	£ 2,992	11	1					2,992	2 11	1
113	Section—Curlwaa Irrigation Area. Salaries and Payments in the Nature of Salary—										
	A1. Salaries A2. Temporary Assistance	. 93		6					93	$\begin{array}{c} 8 & 12 \\ 8 & 2 \end{array}$	6
	A3. Allowances	1	15						1,089	7 15) 10	
	MAINTENANCE AND WORKING EXPENSES (OTHER THAN										
	SALARIES)— B1. Subsidiary Staff Charges—										
	Workers' Compensation Insurance Premiums	. 66	11						60	3 11 9 16	38
1	Federal Pay-Roll Tax		16 7 1							3 10 3 7	
			-						1,039		
	Carried forward	1,089	10	•			2		1,05	10	

No. of Ap- propriation.	HEAD OF SERVICE.	PAYMENTS UNDER PARLIAMENTARY AUTHORITY.	PAYMENTS, TREASURER'S ADVANCE VOTE, TO BE APPROPRIATED.	PAYMENTS UNAUTH DRISED IN SUSPENSE.	TOTAL.
T	WATER CONSERVATION AND IRRIGATION COMMISSION—continued.	£ s. d.	£ s. d.	£ s. d.	£ s. d.
113	SECTION-CURLWAA IRRIGATION AREA.				
	Brought forward£	1,089 10 8			1,089 10 8
	Brought forward	96 7 11			96 7 11
	MAINTENANCE AND WORKING EXPENSES (OTHER THAN				
	SALARIES)—continued. B2. Expenses in connection with Buildings— Repairs and Sundry Additions to Buildings B3. Transport Expenditure—	0 11 0			0 11 0
	Travelling and Removal Expenses	$\begin{array}{cccc} 41 & 5 & 9 \\ 118 & 3 & 7 \end{array}$	·····		$\begin{array}{ccc} 41 & 5 & 9 \\ 118 & 3 & 7 \end{array}$
	B4. General Expenditure— Postal and Telographic Services	23 1 11			$\begin{array}{cccc} 23 & 1 & 11 \\ 0 & 18 & 9 \end{array}$
	Books, Papers and Periodicals Fuel—Oil and Wood	319 9 9			319 9 9
	Maintenance—Roads and Channels Minor Plant and Tools				$\begin{array}{cccc} 54 & 7 & 2 \\ 5 & 16 & 3 \end{array}$
	General Repairs	284 9 11			$\begin{array}{rrrrrrrrrrrrrrrrrrrrrrrrrrrrrrrrrrrr$
	Stores Minor Expenses not elsewhere included	$\begin{array}{c} 18 17 10 \\ 6 10 9 \end{array}$	•••••		6 10 9
		970 0 7		•••••	970 0 7
	OTHER SERVICES— C1. Reconstruction of Channels and Structures C2. Destruction of Noxious Weeds and Cumbungi	$ \begin{array}{ccccccccccccccccccccccccccccccccccc$			$\begin{array}{cccc}16&4&9\\48&5&5\end{array}$
		64 10 2			64 10 2
	Total, Curlwaa Irrigation Area£	2,124 1 5			2,124 1 5
114	SECTION-HAY IRRIGATION AREA.				
	SALARIES AND PAYMENTS IN THE NATURE OF SALARY-	100 1 0			469 1 8
	A1. Salaries A2. Temporary Assistance	$\begin{array}{c ccccccccccccccccccccccccccccccccccc$			70 2 8
	A3. Allowances				
	MAINTENANCE AND WORKING EXPENSES (OTHER THAN	550 0 1			550 0 1
	SALARIES)-				
	B1. Subsidiary Staff Charges— Workers' Compensation Insurance Premiums	23 11 3			23 11 3
	Federal Pay-Roll Tax B2. Expenses in Connection with Buildings—	9 16 8	•••••		9 16 8
	Repairs to Buildings B3. Transport and Travelling Expenses B4. General Expenditure—	20 18 11			$ \begin{array}{rrrrrrrrrrrrrrrrrrrrrrrrrrrrrrrrrrrr$
	Postal and Telegraphic Services Freight and Cartage	3 3 11			3 3 11
	Fuel—Charcoal and Oil	481 6 0		·····	$\begin{array}{cccccccccccccccccccccccccccccccccccc$
	Repairs to Channels Repairs to Culverts, &c	20 10 8			$ \begin{array}{cccccccccccccccccccccccccccccccccccc$
	General Repairs Stores			••••••	$ \begin{array}{cccccccccccccccccccccccccccccccccccc$
		702 12 2			702 12 2
	C1. Destruction of Noxious Weeds				3 1 3
	Total. Hay Irrigation Areaf			·	1,255 13 6
	TOTAL, WATER CONSERVATION AND IRRIGATION COMMISSION				95,325 12 1
	SPECIAL APPROPRIATIONS.				
	EXECUTIVE AND LEGISLATIVE : Ministers of the Crown Salaries, Act No. 18, 1938	. 23,420 0 0			23,420 0 0
	Allowances, Parliamentary Representatives, Acts Nos. 32 1902, 19, 1912, and 18, 1938	,			69,238 3 7
	Parliamentary Electorates and Elections, Acts Nos. 41 1912, 40, 1918, 12, 1926, and 55, 1928	, *6,548 1 2			*6,548 1 2
	President, Legislative Council, &c., Salaries, Act No. 18 1938	,)		4,690 0 0
	PREMIER- Public Service Board, Acts Nos. 31, 1902, and 43, 1919				4,286 9 7
	COLONIAL SECRETARY : President, Board of Fire Commissioners of New South	h			010
	Wales, Acts Nos. 9, 1909, and 4, 1927	812 6 6	3		812 6 6
	MINISTER FOR PUBLIC HEALTH : David Berry Hospital, Act No. 53. 1906	4,956 14 0			4,956 14 0
	Carried forward	£ 113,951 14 10	0		113,951 14 10
-					

DETAIL STATEMENT OF PAYMENTS, CONSOLIDATED REVENUE FUND-continued.

No. or At-	HEAD OF SERVICE.	PAYMENTS UNDI PARLIAMENTAR AUTHORITY.		PAYMENTS, TREASURER'S ADVANCE VOTE, TO BE APPROPRIATED.	PAYMENTS UNAUTHORISED IN SUSPENSE.	TOTAL.
	SPECIAL APPROPRIATIONS-continued.	£ s.	d.	£ s. d.	£ s. d.	£ s. d.
	Brought forward£	113,951 14	10			113,951 14 10
	'TREASURER : Inscribed Stock, Management and Expenses, Act No. 79, 1902	3,952 16	ß			3,952 16 6
	Government Savings Bank, Acts Nos. 48, 1906 (section 69), and 40, 1920 (section 37), Forfeited Crown Lands Securities (Rural Bank)—Adjustment of shortage in proceeds of sales, Acts 48, 1906 and					
	40, 1920 Director of State Lotteries—	5,170 7				5,170 7 6
	Salary—Act No. 51, 1930 INTEREST ON—	1,000 0		••••••		$\begin{array}{rrrrrrrrrrrrrrrrrrrrrrrrrrrrrrrrrrrr$
	Debentures and Funded Stock (Various Acts) Treasury Bills (Various Acts) SINKING FUND— Payments to National Debt Commission (Commonwealth)	708,955 8				4,075,380 2 11 708,955 8 5
	Act No. 14, 1928 RURAL BANK OF NEW SOUTH WALES:—	†988,219 7	6			†988,219 7 6
	Government Agency Department—Cost of administra- tion of Agencies controlled—Act No. 56, 1934 Government Guarantee Agency—Payments under Guarantees in respect of Advances to Settlers'	169,702 17	0			169,702 17 0
	Acts Nos. 46, 1929 and 56, 1934 PENSIONS :	2,075 9) 6			2,075 9 6
	Pensions under the Civil Service Act, 1884— £ s. d. Pensions 92,883 17 3 Refunds 420 4 11					
	Police Regulation (Superannuation), Acts Nos. 28, 1906,				*******	93,304 2 2
1	and 23, 1927 Superannuation Acts Nos. 28, 1916, 44, 1918, 30, 1919					$\begin{array}{cccccccccccccccccccccccccccccccccccc$
	and 31, 1930—Public Service Free Pensions Employer's Liability to the State Superannuation Fund Acts Nos. 28, 1916, and 31, 1930—Public Service					
	Contributory Pensions Land and Valuation Court Judge, Act No. 10, 1921	$\begin{array}{cccccccccccccccccccccccccccccccccccc$) ($\begin{array}{rrrrrrrrrrrrrrrrrrrrrrrrrrrrrrrrrrrr$
	District Court Judges, Acts Nos. 23, 1912, and 9, 1918 Chairman, Public Service Board, Act No. 43, 1919 Maritime Services Board—Pension of Vice-President	, 600 (0 0) 		$\begin{array}{cccccccccccccccccccccccccccccccccccc$
	Act 1936 Sydney Branch Royal Mint Pensions, Act No. 41, 1902	$\begin{array}{c c} & 90 & 14 \\ \hline & 3,502 & 14 \end{array}$		1 3	•••••	$\begin{array}{cccccccccccccccccccccccccccccccccccc$
	ATTORNEY-GENERAL AND JUSTICE : District Courts Judges, Salaries, Act No. 23, 1912 Land and Valuation Court, Salary of Judge, Act No. 10	,				16,449 0 0 2,600 0 0
	1921 Industrial Commissioners, Act No. 45, 1927 LANDS :					13,000 0 0
	Salaries of Commissioner and Chairmen—Acts Nos. 70 1901, 29, 1931, and 12, 1934		0 (0		3,500 0 0
	Wild Dog Destruction Act, Subsidy, Act No. 17, 1921 Prickly Pear, Acts Nos. 31, 1924, 4, 1925, and 13, 1930	. 1,396 1	4 9	9	······	1,396 14 9 10,000 0 0
	LOCAL GOVERNMENT AND HOUSING : Valuation of Land Act-Valuer-General, Act No. 2, 191 PUBLIC INSTRUCTION :		0 (0		1,000 0 0
	Endowment, Sydney University, Acts Nos. 22, 1900, 92 1902, 52, 1912, 78, 1916, 64, 1932, 16, 1937, and 30 1937), 100,000	0	0		100,000 0 0
	Endowment, Australian Museum, Acts Nos. 61, 1902 64, 1932, and 16, 1937	1,000		0		1,000 0 0
	Endowment, Affiliated Colleges, Act No. 22, 1900 Endowment, Women's College, Act No. 71, 1902 Endowment, Public Library, Acts Nos 54, 1800, 64, 1935			0	••••••	2,500 0 0 500 0 0
	Endowment, Public Library, Acts Nos. 54, 1899, 64, 1932 and 16, 1937 Endowment, National Art Gallery, Acts Nos. 54, 1899	2,000	0	0		2,000 0 0
1	64, 1932, and 16, 1937 MINES :	2,000	0	0		2,000 0 0
	Miners' Accident Relief (Repeal) Act—Allowances, Act Nos. 46, 1916 and 13, 1928		5	6		9,476 5 6
	FORESTS : Forestry Commissioner, Acts Nos. 55, 1916 and 67, 1924. LABOUR AND INDUSTRY AND SOCIAL SERVICES:		0	0		1,500 0 0
	Workmen's Compensation (Broken Hill)—Governmen Contribution, Acts Nos. 36, 1920, and 22, 1927 AGRICULTURE :—	47,349	3	9		47,349 3 9
	Water Conservation and Irrigation Commissioners, Ac No. 22, 1916		0	0	<u>s</u>	2,500 0 0
	TOTAL, SPECIAL APPROPRIATIONS	£ 7,634,561 1	6	5		7,634,561 16 5
	Total Payments—Consolidated Revenue Fund	£ 29,117,616	7	3 197,181 14 7	1,320,167 9 10	30,634,965 11 8
		t See page 205.				

M. K. WEIR, Under Secretary and Comptroller of Accounts. † See page 205.

H. T. THOMPSON, Accountant. W. J. McKELL, Treasurer.

The Treasury, New South Wales, Sydney, 11th August, 1942.

STATEMENT OF DISTRIBUTION OF INTEREST paid during the year ended 30th June, 1942.

HEAD OF SERVICE.					AID IN TRALI	А.	PAID IN LONDON.	PAID IN NEW YORK.	TOTAL.
Interest on— Debentures and Funded Stock Treasury Bills Moneys in the Temporary Possession of the Government Gross Interest charged for year 1941–42	··· ·	···· ···	 	299		3 5	£ s. d. 5,653,019 16 0 187,831 15 4 	£ s. d 592,622 0 1 	$\begin{array}{cccccccccccccccccccccccccccccccccccc$
							momenta	- Harrison	TOTAL REPAYMENTS.
Lecs- Proportion borne by Statutory Bodies and Recoupments from	n Other S	Louroos					TOTAL REPAYMENTS.	Repayments on account of previous years' expenditure.	Repayments on account of current year's expenditure.
Railways	n Other e	•• •••					£ s. d. 5,389,116 0 0	£ s. d.	£ s. d. 5,389,116 0 0
Commissioner for Road Transport and Tramways — Metropolitan Tramways				•••	•••	••••	244,371 13 5		244,371 13 5
Newcastle and District Tramways		•• •••		•••	•••	•••	$\begin{array}{cccccccccccccccccccccccccccccccccccc$	•••••	$\begin{array}{rrrrrrrrrrrrrrrrrrrrrrrrrrrrrrrrrrrr$
Newcastle and District Motor Omnibus Services Commissioner for Main Roads—		·· ···			•••		3,162 13 9	••••••	3,162 13 9
Main Roads Department				•••		••••	208,799 0 1		208,799 0 1
Hunter District Water Board			•••	••••	••••	•••	$\begin{array}{rrrrrrrrrrrrrrrrrrrrrrrrrrrrrrrrrrrr$		$\begin{array}{rrrrrrrrrrrrrrrrrrrrrrrrrrrrrrrrrrrr$
Metropolitan Water, Sewerage, and Drainage Board							486,633 6 11	39,333 6 11	447,250 0 0
Port Kembla Electricity Supply	••• ••				•••	•••	28,195 0 0		28,195 0 0
Burrinjuck Hydro-Electric Scheme Haulage and Shipment of Coal at Port Kembla	••• ••		•••	•••	• • •	•••	53,665 0 0		53,665 0 0
Closer Settlement Fund	••• ••		•••	•••	••••	•••	4,280 0 0	1 0 0	4,280 0 0
Sydney Harbour Bridge			•••		***	•••	420,055 0 0 - 247,840 13 5	$\begin{array}{ccc}1&0&0\\590&13&5\end{array}$	420,054 0 0
State Coal Mine, Lithgow			•••	•••	•••	•••	10,756 6 7		247,250 0 0 10.756 6 7
Rural Bank of New South Wales-Advances to Settlers			•••		***		3,601 10 0	**********	10,756 6 7 3 601 10 0
Metropolitan Meat Industry Commissioner							7,042 3 8	••••••	$\begin{array}{rrrrrrrrrrrrrrrrrrrrrrrrrrrrrrrrrrrr$
Department of Public Works Testing Branch							145 14 0		1,042 3 8 145 14 0
South-west Tablelands Water Supply							28,241 16 11		28,241 16 11
Junee Water Supply							11,871 6 2	3,538 15 4	8,332 10 10
Yanco Power Station		• •••					3,021 9 7	3,021 9 7	
Murrumbidgee Irrigation Areas Electricity Undertaking		• •••	• • •	•••			10,508 5 10	10,508 5 10	
						£	7,702,838 11 2	†57,043 11 1	*7,645,795 0 1
Net Int	erest cha	rged for y	year 194	1-42	•••		•••• ••• •••	£	5,681,481 4 9

* See page 3. †See page 9.

H. T. THOMPSON.

M. K. WEIR, Under Secretary and Comptroller of Accounts. The Treasury, New South Wales, Sydney, 11th August, 1942.

Accountant.

Exchange on Remittances.

STATEMENT OF DISTRIBUTION OF EXCHANGE ON REMITTANCES paid during the year ended 30th June, 1942.

On account of Other On account of Interest TOTAL PARTICULARS. Transactions. I ransactions. PAYMENTS. £ £ £ d. 8. d. s. d. 8. 96,751 17 1,882,360 10 10 1,785,608 13 Gross Exchange on Remittances Abroad £ 8 2 ... Less-Proportion borne by Statutory Bodies and Recoupments from Other Sources-Commissioner for Railways-0 39,418 11 3 777,923 11 3 Railways ... 738,505 0 Commissioner for Road Transport and Tramways-33,600 0 33,883 15 5 0 283 15 5 Metropolitan Tramways ••• 1,600 1,610 19 6 Metropolitan Motor Omnibus Services 0 10 19 6 0 ... 4,326 14 10 26 14 10 Newcastle and District Tramways 4,300 0 0 Newcastle and District Motor Omnibus 447 6 4 444 13 2 13 2 Services 2 Commissioner for Main Roads-28,820 7 0 Main Roads Department 28,640 0 0 180 7 0 ... Maritime Services Board of New South Wales 57,000 0 369 5 0 57,369 5 0 0 ... 11,644 14 10 Hunter District Water Board 11,644 14 10 Metropolitan Water, Sewerage and Drainage 62,750 0 0 9 15 5 62 759 15 5 Board Port Kembla Electricity Supply ... 3.870 0 0 3,870 0 0 7,350 0 0 Burrinjuck Hydro-Electric Scheme... 7,350 0 0 1.00 ... 595 0 595 0 0 Haulage and Shipment of Coal at Port Kembla ... 0 Sydney Harbour Bridge 245 8 5 245 8 5 Sydney Harbour Bridge State Coal Mine, Lithgow 1,500 0 0 1,500 0 0 ••• 903 0 0 Metropolitan Meat Industry Commissioner 903 0 0 2,783 0 2,783 0 1 1 Sutherland Shire Council 1,011 19 4 1,011 19 New South Wales Public Schools Finance Auxiliary 4 South-west Tablelands Water Supply-Working 6 35 6 Capital 35 6 6 25 Junee Water Supply-Working Capital 25 4 8 4 8 20 8 6 Department of Public Works Testing Branch ... 20 6 8 Yanco Power Station-Working Capital ... 30 8 30 5 5 Government Printing Office Working Account and 1,027 8 0 1,027 8 0 Store Advance Account... 14,831 17 14.831 17 Government Stores Department Working Account 5 5 6,220 8 3 6,220 8 3 Burrinjuck Dam-Alterations 666 13 7 666 13 Miscellaneous ... 7 9 *1.019.902 8 £ 952,813 11 6 67.088 16 8 £ 29.663 0 6 862,458 2 8 832.795 2 2 Total, Net Exchange on Remittances Abroad 5 5,903 6 £ Other Net Miscellaneous Exchange on Cheques and Remittances 1 Total, Net Exchange on Remittances charged for year 1941-42 (see page 29)... £ 868,361 9

* Excludes the following recoupments on account of previous years' expenditure vide page 9 :---

			£ 8.	d.	£ s. d.
On account of Interest Transactions:-					Brought forward 6,013 1 5
Metropolitan Tramways	***		19 10		On account of Other Transactions:-
Metropolitan Motor Omnibus Services			10 17		Railways $7,828$ 19 2 Road Transport and Transports
Newcastle Tramways			$23 \ 17$		1 Itoau Hansport and Hamways
Maritime Services Board	***		47 0	6	main hoads Department
Commissioner for Main Roads-					Maritime services board of New South Wales
Main Roads Department				6 4	Metropolital water, Sewerage and Drainage Doard 0 10 0
State Coal Mine, Lithgow			10 9 ,336 14		
Metropolitan Water, Sewerage and Drainage Board			,330 14		Sutherland Shire Council 1,570 1 7
Junee Water Supply-Working Capital		•••	0 4	1 - Marcine - 1	Public Works Department Testing Branch
South-west Tablelands Water Supply Department of Public Works Testing Branch			0 2		Port Kemble Harbour Improvements 6 4 9
Yanco Power Station			416 12		
Tanco towet branon					
Carried forward		£6	,013 1	5	Total £18,774 3 8

M. K. WEIR,

Under-Secretary and Comptroller of Accounts.

H. T. THOMPSON, Accountant.

The Treasury, New South Wales, Sydney, 11th August, 1942.

Premier's Department for Departments Generally.

STATEMENT OF PAYMENTS for Advertising on Account of Departments, as shown hereunder, for the year ended 30th June, 1942.

			Depar	tment.					Amount		
									£	8.	d.
Premier					••••	•••	•••		1,636	10	9
Colonial Secreta	ary		•••				•••		264	0	0
Public Health	•••	•••	•••						137	0	0
Treasurer		•••	•••		•••				498	15	9
Attorney-Gener	al and	l Justi	ce		•••			•••	42	18	1
Lands						•••			876	0	0
Public Works		•••			•••		•••	•••	1,201	0	0
Local Governme	ent an	d Hou	ising		•••	••• •			311	10	6
Public Instructi	ion								703	6	10
Mines	•••	•••			•••			•••	40	14	0
Labour and Ind	lustry	and S	ocial	Services					1,880	0	0
Agriculture			•••	•••	•••	•••			113	5	2
Water Conserva	tion a	nd Irr	igatio	on Commis	sion		•••		756	0	0
		1	[otal	(See Page	14)			£	8,461	1	1

M. K. WEIR,

Un ter Secretary and Comptroller of Accounts.

The Treasury, New South Wales, Sydney, 11th August, 1942. H. T. THOMPSON, Accountant.

· · · · · · · · · ·

DETAIL STATEMENT OF PAYMENTS on account of Departments to meet further increases in State and Federal Basic Wages to Departments generally during the Year ended 30th June, 1942.

DEPARTMENT AND SECTIO	N.	Head of Expenditure.	AMOUNT.	TOTAL.			
THE LEGISLATURE-			£ s. d.	£ s. d.			
Legislative Council		A1 Salaries A2 Temporary Assistance	$\begin{array}{rrrr} 43 & 0 & 7 \\ 3 & 6 & 10 \end{array}$	$46 \ 7 \ 5$			
Legislative Assembly		A1 Salaries A2 Temporary Assistance	$\begin{array}{rrrr} 107 \ 11 & 6 \\ 11 \ 15 & 0 \end{array}$	119 6 6			
Legislative Council and Assembly Parliamentary Library Parliamentary Reporting Staff	··· ··· ··· ···	A1 Salaries A1 Salaries A1 Salaries		$\begin{array}{cccccccccccccccccccccccccccccccccccc$			
Parliamentary Standing Committee Works	on Public	Al Salaries	••••••	6 17 4			
TOTAL, THE LEGISLATURE	£			381 17 1			
PREMIER-							
Head Office Leader of the Opposition	··· ··· ··· ···	Al Salaries Al Salaries		$\begin{array}{cccc}157&9&8\\&9&2&7\end{array}$			
State Governor's Establishments, Vice-Regal residence, "Hill V Executive Council		A1 Salaries A2 Temporary Assistance	$51 6 0 \\ 0 2 10$	51 8 10			
Office of the Director of Developme the Migration Agreement Execu	ent and of ative Com-						
mittee Auditor-General's Department	••• •••	A1 SalariesA1 SalariesA2 Temporary Assistance	$\begin{array}{c} 325 \hspace{0.1cm} 16 \hspace{0.1cm} 2 \\ 9 \hspace{0.1cm} 3 \hspace{0.1cm} 2 \end{array}$	2 5 6			
Public Service Board	••• •••	Al Salaries		$\begin{array}{rrrrrrrrrrrrrrrrrrrrrrrrrrrrrrrrrrrr$			
TOTAL, PREMIER	£			698 11 3			
MINISTER FOR TRANSPORT-							
Head Office	•••	Al Salaries		58 7 0			
MINISTER FOR NATIONAL EME SERVICES-	RGENCY						
National Emergency Services		A1 Salaries		118 15 2			
COLONIAL SECRETARY-							
Head Office Fisheries and Game Aborigines Welfare Board Police	···· ··· ··· ···	A1 Salaries A1 Salaries A1 Salaries A1 Salaries A1 Salaries A1 Salaries A3 Allowances	$\begin{array}{c} \hline \\ 655 & 2 & 4 \\ 5 & 17 & 4 \end{array}$	$\begin{array}{cccccccccccccccccccccccccccccccccccc$			
Weights and Measures		Al Salaries		$\begin{array}{rrrrrrrrrrrrrrrrrrrrrrrrrrrrrrrrrrrr$			
Total, Colonial Secretar	y £			1,212 13 8			
Carried forward	£			2,470 4 2			

DETAIL STATEMENT OF PAYMENTS on account of Departments to meet further increases in State and Federal Basic Wages to Departments generally during the Year ended 30th June, 1942—continued.

DEPARTMENT AND SECTIO	DN.	HEAD OF EXPENDITURE.	AMOUNT.	TOTAL.
Brought forward	£		£ s. d.	£ s. d. 2,470 4 2
MINISTER FOR PUBLIC HEALTH	_			
Central Administration Scientific Activities Inspectorial Services Maternal and Baby Welfare State Hospitals and Homes Other Health Services Mental Hospitals Master in Lunacy's Office	···· ··· ···· ··· ···· ··· ···· ···	A1 Salaries A1 Salaries	· · · · · · · · · · · · · · · · · · ·	$\begin{array}{cccccccccccccccccccccccccccccccccccc$
Miscellaneous Boards David Berry Hospital Total, MINISTER FOR HEALTH	 £	Al Salaries Al Salaries		$ \begin{array}{rrrrrrrrrrrrrrrrrrrrrrrrrrrrrrrrr$
	2			
TREASURER— Head Office		A1 Salaries A3 Allowances	1 5 0	
Ministerial Motor Services		A1 Salaries A2 Temporary Assistance	82 5 3	336 7 3
Stamp Duties (Administration Costs) Department of Taxation (Administrat	 tion Costs)	A1 Salaries A1 Salaries		$\begin{array}{rrrrrrrrrrrrrrrrrrrrrrrrrrrrrrrrrrrr$
Government Stores Department— Government Stores Department		A1 Salaries A2 Temporary Assistance	and an and a second	410 9 1
Government Cleaning Service		A1 Salaries A2 Temporary Assistance		419 8 1
Maritime Services Board of New Sout Navigation	h Wales	A1 Salaries A2 Temporary Assistance	$\begin{array}{rrrrrrrrrrrrrrrrrrrrrrrrrrrrrrrrrrrr$	1,236 14 2
Observatory Hill Resumed Area Resumed Properties Bureau of Statistics and Economics	···· ··· ··· ···	A1SalariesA1SalariesA1SalariesA2Temporary Assistance	111 0 8	$\begin{array}{cccccccccccccccccccccccccccccccccccc$
Registry of Co-operative Societies and of Friendly Societies and Trade	d Registry Unions.	A1 Salaries		$\begin{array}{rrrrrrrrrrrrrrrrrrrrrrrrrrrrrrrrrrrr$
TOTAL, TREASURER	£			4,945 19 10
ATTORNEY GENERAL AND MINIS JUSTICE—	TER OF			
Attorney-General—Head Office		A1 Salaries A4 Officers on Retirement Leave	$\begin{array}{cccccccccccccccccccccccccccccccccccc$	
Crown Solicitor		A1 Salaries A2 Temporary Ass stance	188 8 3	75 4 2
Carried forward	£	··· ··· ··· ···		$\begin{array}{cccc} 191 & 1 & 8 \\ 266 & 5 & 10 \end{array}$
Carried forward	£		••••••	17,211 19 11

DETAIL STATEMENT OF PAYMENTS on account of Departments to meet further increases in State and Federal Basic Wages to Departments generally during the year ended 30th June, 1942—continued.

DEPARTMENT AND S	ECTION.		HEAD OF EXPENDITURE.	AMOUNT.	TOTAL.
Brought forward		£		£ s. d	£ s. d. 17,211 19 11
ATTORNEY-GENERAL AND	MINIST	TER OF		전 김 사람 모르님	
JUSTICE—continued. Brought forward		£			266 5 10
Court Reporters					159 5 5
The Judges			1101:		$\begin{array}{rrrrrrrrrrrrrrrrrrrrrrrrrrrrrrrrrrrr$
Legal Aid Office Minister of Justice			4101 :	97 5 1	
			A2 Temporary Assistance	0 17 5	98 2 6
Prothonotary and Registrar in	Divorce		Al Salaries		107 19 3
Master-in-Equity			Al Salaries		22 3 11
Public Trustee				19 19 9	726 9 11
Probate Office	•••		A1 Salaries A2 Temporary Assistance		
					43 11 8
Sheriff	•••	••• ••			
			A2 Temporary Assistance A3 Allowances		
			A4 Officers on Retirement		
			Leave	1 3 0	349 3 8
District Courts			A1 Salaries	38 8 1	049 0 0
District Office		••• ••	A2 Temporary Assistance		
	× ,		4101		$\begin{array}{cccccccccccccccccccccccccccccccccccc$
C ief Industrial Magistrate's (Coroners		••• ••	Al Salaries		18 15 7
Petty Sessions		•••• ••	AT CI 1	1,196 9 10	
			A2 Temporary Assistance		
			A4 Officers on Retirement Leave	1 11 5	
			Leave		1,214 5 1
Prisons		••• ••	Al Salaries		
			A2 Temporary Assistance	. 102 0 0	1,959 19 3
Registrar-General					
			A2 Temporary Assistance A4 Officers on Retirement	. 070	
			Leave	0 11 G	
A Carl Star Star					1,2.0 0 1
TOTAL, ATTORNEY-GENERAL OF JUSTICE	AND .	Ministe			6,397 2 11
SECRETARY FOR LANDS-			4101	. Sharestand	1,831 13 11
Lands Administration Su vey of Lands					228 2
Western Lands Office	••••		1.0.1.		58 16 10
Letter Delivery Bureaux			11 O 1 .		37 11 1
TOTAL, SEC ETARY	FOR LA	NDS			2,156 4 5
				ALCERTISTIC TRANS	
MINISTER FOR PUBLIC W Central Administration, E			t		
Offices			AT Calanian		1,119 10
MINIGHED TOD TOOLT	COVE	NIMEN	P. State State State State	1. 47.1.2 - 1/31 (E)	
MINISTER FOR LOCAL AND HOUSING-	GUVEI	VIN WIEIN			
Local Government and Housi	ng		. A1 Salaries		
	- Sectors		A3 Allowances	2 7 9	252 2 1
Valuer General			Al Salaries		
			10 11	0 1 1	353 19
Total, Minist	TED TO	P Log	T		
	ER FO	R LCCA			606 1
GOVERNMENT	AND HOU	SING	£		600 1
Government Carried forwar	and Hou	SING	C		27,490 18

DETAIL STATEMENT OF PAYMENTS on account of Departments to meet further increases in State and Federal Basic Wages to Departments generally during the year ended 30th June, 1942—continued.

DEPARTMENT AND SECTION. HEAD OF EXPENDITION. ANDERS. TOTAL Erought forward 6			any during the jear blacks		
Bought forward 2 <t< td=""><td>DEPARTMENT AND SECTION.</td><td></td><td>Head of Expenditure.</td><td>Amount.</td><td>TOTAL.</td></t<>	DEPARTMENT AND SECTION.		Head of Expenditure.	Amount.	TOTAL.
PUBLIC INSTRUCTION— A1 Subriss 1,285 16 9 Head Office A1 Subriss 42 Temporary Assistance 1,285 16 9 Primary Education A1 Subriss 40,233 10 10 Primary Education A1 Subriss 40,233 10 10 Discrutory A1 Subriss 40,233 10 10 Primary Education A1 Subriss 40,233 10 10 Observatory A1 Subriss 305 9 10 Sceondary Education A1 Subriss 305 9 10 Observatory A1 Subriss 206 0 8 10 Child Welfare— A1 Subriss 207 0 15 0 Observatory A1 Subriss 91 10 A1 Subriss 91 10 201 3 5 A1 Subriss 91 10 201 3 5 A1 Subriss 91 10 201 3 5 Child Welfare— A1 Subriss 91 10 A1 Subriss 91 11 1 3				£ s. d.	£ s. d.
Head Office		£	·		
A2 Tempetery Assistance 16 16 8 1,302 13 5 Medical Branch	TI LOC		4101 -	1 005 10 0	
Medical Branch Al Salaries 40,233 10 10 Primary Education Al Salaries 40,233 10 10 Becondary Education Al Salaries 306 9 10 Secondary Education Al Salaries 306 9 10 Technical Education Al Salaries 306 9 10 Observatory Al Salaries 306 9 10 Technical Education Al Salaries 306 9 10 Technical Education Al Salaries 306 9 10 Observatory Al Salaries 300 9 10 Child Welface Bl Salaries 300 9 10 Participantic All Salaries 300 9 10 2 Astralian Museum Al Salaries 300 9 10 National Art Gallery Al Salaries 31 11 1 National Art Gallery Al Salaries 31 11 1 Soil Conservatorium of Music Al Salaries 31 11 1 Soil Conservation Service Al Salaries 31 11 1 Soil Conservation Services Al Salaries 32 11 10 10 Torat, Scenerany ron Muses Al Salaries 32 10 10 MINISTER FOR LABOUR AND INDUSTRY AND SOCIAL SERVICES Al Salaries 32 11 10	Head Omce	•••			A COLLEGING WILL
Medical Branch			A2 Temporary Assistance	10 10 0	1 302 13 5
Primary Education Al Salaries 40,233 10 10 B2 Cleaning 17,59 1 8 Secondary Education Al Salaries 5,356 7 5 Decondary Education Al Salaries 5,356 7 5 Technical Education Al Salaries 500 8 10 Observatory Al Salaries 500 8 10 Child Welface Al Salaries 500 8 10 Child Welface Al Salaries 60 17 11 Hattoline Al Salaries 61 17 11 Socaservatorium of Music Al Salaries 61 17 11 Astroname 61 Salaries 61 17 11 Socaservatorium of Music Al Salaries 61 17 11 Public Library of New South Wales Al Salaries 61 17 11 Socaservatorium of Music Al Salaries 61 17 11 Socaservatorium of Music Al Salaries 61 17 11 Socal Conservatorion Service Al Salaries 62 10 10 Winstrem FOR FORESTS Al Salaries 62 10 5 MINISTER FOR FORESTS Al Salaries 62 10 5 MINISTER FOR FORESTS Al Salaries 62 11 0 5 Ministerial Office Al Salaries	Medical Branch		Al Salaries		
Secondary Education Al Salaries 8,356 7 5 41,92 12 6 Technical Education Al Salaries 305 9 10 5,682 17 3 2,000 13 4 Observatory Al Salaries 500 8 10 500 8 10 10 6 2 370 15 0 Child Welfare— Al Salaries 500 8 10 500 13 3 2,000 13 4 19 1 10 Child Welfare— Al Salaries 500 8 10 500 13 3 370 15 0 400 9 0 6 Australian Museum Al Salaries 61 17 11 5 50 13 3 50 13 3 50 13 3 Public Library of New South Wales Al Salaries 61 17 11 5 56,751 10 10 56,751 10 10 SECRETARY FOR MINES— Al Salaries 56,751 10 10 56,751 10 10 56,751 10 10 SECRETARY FOR MINES— Al Salaries 621 0 5 56,751 10 10 56,751 10 10 SECRETARY FOR MINES— Al Salaries 621 0 5 56,751 10 10 50 13 3 WINSTER FOR FORESES— Al Salaries 621 0 5 56,751 10 10 MINSTER FOR FORESES— Al Salaries 264 0 0 50 11 7 3 MINSTER FOR FORESES— Al Salaries 264 0 0<			1101		
Scondary Education Al Salaries <			B2 Cleaning	1,759 1 8	
B2 Cleaning 305 9 10 Technical Education A1 Sularies 2,560 13 4 Observatory A1 Sularies 560 8 10 Child Welfare B2 Cleaning 10 6 2 Head Office A1 Sularies 560 8 10 A1 Sularies 560 8 10 2 A1 Sularies 560 8 10 2 Child Welfare A1 Sularies 560 8 10 Head Office A1 Sularies 61 17 11 Astraina Museum A1 Sularies 61 17 11 Astraina Museum A1 Sularies 61 17 11 Astraina Museum A1 Sularies 61 17 11 A1 Sularies 61 17 11 50 13 3 Conservation Mod Maise A1 Sularies 62 17 3 Public Library of New South Wales A1 Sularies 61 17 11 A2 Sularies 41 3 1 2 50 13 3 Torat, Public Instructions 41 Sularies 62 10 5 Mines A1 Sularies 61 17 11 Sul Conservation Service A1 Sularies 62 10 5 Mines A1 Sularies 413 1 2 Seconservation Service A1 Sularies					41,992 12 6
Sector 210 3 Solaries 56,62 17 3 Observatory	Secondary Education	•••	and the second sec		
Technical Education			D2 Cleaning	500 9 10	8 662 17 3
Observatory	Technical Education		Al Salaries		
B2 Cleaning 10 6 2 Head Office A1 Salaries 409 9 Institutions A1 Salaries 50 15 0 National Art Gallery A1 Salaries 61 17 11 5 National Art Gallery A1 Salaries 61 17 11 5 50 13 3 Public Library of New South Wales A1 Salaries 61 11 1 1 6 17 11 14 19 6 14 11 1 14 19 6 17 11 14 19 6 17 11 14 19 6 17 11 14 19 6 17 11 12 12 15 11 12 12 15 11 12 12 15 11 12 12 11 11 13 12 12 13 12 12 13 13 13 12 13 13 13 13 13 13 14 15 13 11 11			A1 Colonian		
Child Welfare— 370 15 0 Head Office Al Salaries Anstralian Museum Al Salaries National Art Gallery Al Salaries National Art Gallery Al Salaries Al Salaries Gl 17 11 Sol Conservation Service Al Salaries Sol Conservation Service Al Salaries Mines Al Salaries Sol Conservation Service Al Salaries Mines Gl 13 1 2 Mines Al Salaries Sol Conservation Service Al Salaries Mines Al Salaries Mistrin Al Salaries <td>Training of Teachers</td> <td></td> <td></td> <td></td> <td></td>	Training of Teachers				
Head Office	Child Welfers		B2 Cleaning	$10 \ 6 \ 2$	970 15 0
Institutions	Hand Office		A1 Salaries		
Australian Museum A1 Salaries	Institutions		A1 Salarian		
National Art Gallery A1 Salaries 61 17 11 A3 Allowances 1 1 5 A6 Overtime 0 18 1 Public Library of New South Wales A1 Salaries Conservatorium of Music A1 Salaries Totat, Public Isstruction £ SECRETARY FOR MINES 56,751 10 10 SECRETARY FOR MINES 413 Salaries Mines A1 Salaries Suil Conservation Service A1 Salaries MINISTER FOR FORESTS 413 Salaries Head Office A1 Salaries MINISTER FOR FORESTS 41 Salaries MINISTER FOR LABOUR AND INDUSTRY AND SOCIAL SERVICES A1 Salaries MINISTER FOR LABOUR AND INDUSTRY AND SOCIAL SERVICES A1 Salaries Ministerial Office A1 Salaries Minister FOR LABOUR AND INDUSTRY AND SOCIAL SERVICES A1 Salaries Minister FOR LABOUR AND INDUSTRY AND SOCIAL SERVICES A1 Salaries Minister FOR LABOUR AND INDUSTRY AND SOCIAL SERVICES A1 Salaries Minister FOR LABOUR AND INDUSTRY AND SOCIAL SERVICES A1 Salaries Minister FOR LABOUR AND INDUSTRY AND SOCIAL SERVICES A1 Salaries Division of Plant Industry A1 Salaries Conis 16 for	Anatrolian Museum				
A6 Overtime 0 18 1 63 17 5 Public Library of New South Wales A1 Salaries 214 19 6 Conservatorium of Music A1 Salaries 31 7 5 Total, PUBLIC INSTRUCTION 1 65,751 10 10 SECRETARY FOR MINES 413 1 2 Mines A1 Salaries 413 1 2 Soll Conservation Service A1 Salaries 413 7 8 Soll Conservation Service A1 Salaries 413 7 8 Soll Conservation Service A1 Salaries 413 1 2 MINISTER FOR FORESTS 41 Salaries 621 0 5 MINISTER FOR FORESTS A1 Salaries 92 2 0 Field and Country Offices A1 Salaries 92 2 10 5 MINISTER FOR LABOUR AND INDUSTRY AND SOCIAL SERVICES A1 Salaries 92 10 7 Industrial Office A1 Salaries 100 17 7 8 Industrial Office A1 Salaries 200 0 6 Industrial Office A1 Salaries 200 0 6 Industrial Office A1 Salaries 100 17 7 8 Industrial Office A1 Salaries 200 0 6 Industrial Office A1 Salaries 210 16 Otexit Serevices <td></td> <td></td> <td>Al Salaries</td> <td>the second se</td> <td></td>			Al Salaries	the second se	
Public Library of New South Wales A1 Salaries 63 17 5 Conservatorium of Music A1 Salaries 214 19 6 Conservatorium of Music A1 Salaries 31 5 1 Total, PUBLIC INSTRUCTION 1 1 Secretarry FOR MINES A1 Salaries 413 1 Explosives A1 Salaries 413 1 Soil Conservation Service A1 Salaries 413 7 Total, Secretarry FOR MINES 41 Salaries 413 7 MINISTER FOR FORESTS A1 Salaries 621 0 5 MINISTER FOR FORESTS A1 Salaries 92 2 0 Field and Country Offices A1 Salaries 92 2 0 Field and Country Offices A1 Salaries 264 0 0 MINISTER FOR LABOUR AND INDUSTRY AND SOCIAL SERVICES A1 Salaries 266 19 10 Total, MINISTER FOR LABOUR AND INDUSTRY AND SOCIAL SERVICES A1 Salaries 200 0 6 Labour Exchanges and Social Services A1 Salaries 20 0 12 4 Monisterial Office A1 Salaries 21 9 5 Monisterial Office A1 Salaries 20 0 12 4 Division of Plant Industry. A1 Salaries 21 9 5 MOfficers on Retireme					
Public Library of New South Wales A1 Salaries 214 19 6 Conservatorium of Music A1 Salaries 31 Salaries Total, PUBLIC INSTRUCTION £ SECRETARY FOR MINES 56,751 10 10 SECRETARY FOR MINES 413 alaries Explosives A1 Salaries Soil Conservation Service A1 Salaries MINISTER FOR FORESTS 413 alaries Head Office A1 Salaries MINISTER FOR FORESTS 264 0 0 Head Office A1 Salaries Orotal, MINISTER FOR FORESTS 266 19 10 Total, MINISTER FOR FORESTS 623 1 10 MINISTER FOR LABOUR AND INDUSTRY AND SOCIAL SERVICES A1 Salaries Mindisterial Office A1 Salaries Ministerial Office A1 Salaries Monores A1 Salaries M			A6 Overtime	0 18 1	00 15 5
Conservatorium of Music	Public Library of New South Wales		A1 Salarias	·····	
Total, Public INSTRUCTION £ 56,751 10 10 SECRETARY FOR MINES— A1 Salaries 413 1 2 Explosives A1 Salaries 148 7 8 Soil Conservation Service A1 Salaries 148 7 8 Soil Conservation Service A1 Salaries 148 7 8 Soil Conservation Service A1 Salaries 148 7 8 MINISTER FOR FORESTS— A1 Salaries 264 0 0 Wood Technology Division A1 Salaries 266 19 10 Total, MINISTER FOR FORESTS— A1 Salaries 266 19 10 Total, MINISTER FOR FORESTS £	~	200.00	A1 Salarian		
SECRETARY FOR MINES— Mines Al Salaries					
Mines Al Salaries Al Salaries 148 7 8 Soil Conservation Service Al Salaries 148 7 6 Soil Conservation Service Al Salaries 148 7 6 Total, Secretary pon Mines £ 621 0 5 MINISTER FOR FORESTS— Al Salaries 264 0 0 Head Office Al Salaries 99 2 2 0 Field and Country Offices Al Salaries 92 2 0 Total, MINISTER FOR FORESTS £ Al Salaries 266 19 10 MINISTER FOR LABOUR AND INDUSTRY AND SOCIAL SERVICES— Al Salaries 200 0 6 Ministerial Office Al Salaries 200 0 6 Labour Exchanges and Social Services Al Salaries 200 0 6 Lobur Exchanges and Social Services Al Salaries 200 0 6 Lobur Exchanges and Social Services Al Salaries 21 4 5 Total, MINISTER FOR LABOUR AND INDUSTRY AND Social Services Al Salaries 200 0 6 Lobur Exchanges and Social Services Al Salaries 200 0 6 Lobur Exchanges and Social Services Al Salaries 21 9 5 Ad Officers on Retirement 219 5 40 0ficers on Retirement 219 5 DEPARTMENT OF AGRICU	TOTAL, PUBLIC INSTRUCTION .	£			56,751 10 10
Mines Al Salaries Al Salaries 148 7 8 Soil Conservation Service Al Salaries 148 7 6 Soil Conservation Service Al Salaries 148 7 6 Total, Secretary pon Mines £ 621 0 5 MINISTER FOR FORESTS— Al Salaries 264 0 0 Head Office Al Salaries 99 2 2 0 Field and Country Offices Al Salaries 92 2 0 Total, MINISTER FOR FORESTS £ Al Salaries 266 19 10 MINISTER FOR LABOUR AND INDUSTRY AND SOCIAL SERVICES— Al Salaries 200 0 6 Ministerial Office Al Salaries 200 0 6 Labour Exchanges and Social Services Al Salaries 200 0 6 Lobur Exchanges and Social Services Al Salaries 200 0 6 Lobur Exchanges and Social Services Al Salaries 21 4 5 Total, MINISTER FOR LABOUR AND INDUSTRY AND Social Services Al Salaries 200 0 6 Lobur Exchanges and Social Services Al Salaries 200 0 6 Lobur Exchanges and Social Services Al Salaries 21 9 5 Ad Officers on Retirement 219 5 40 0ficers on Retirement 219 5 DEPARTMENT OF AGRICU	GEODERADY FOD MINING				
Explosives	Minor		Al Selerier		419 1 0
Soil Conservation Service A1 Salaries 59 11 7 TOTAL, SECRETARY POR MINES 1 MINISTER FOR FORESTS— A1 Salaries 621 0 5 Head Office A1 Salaries 92 2 0 Field and Country Offices A1 Salaries 92 2 0 TOTAL, MINISTER FOR FORESTS A1 Salaries 266 19 10 TOTAL, MINISTER FOR FORESTS 1 623 1 10 MINISTER FOR LABOUR AND INDUSTRY A1 Salaries 241 4 5 AND SOCIAL SERVICES— A1 Salaries 241 4 5 Industrial Commission and Industrial Registrat A1 Salaries 200 0 6 Labour Exchanges and Social Services A1 Salaries 200 17 8 Homes for Unemployed Trust A1 Salaries 1,627 3 0 DEPARTMENT OF AGRICULTURE— A1 Salaries 261 7 2 Central Administration A1 Salaries 209 12 4 A1 Salaries 209 12 4 31 11 A1 Salaries 31 11	TA 1 ·		Al Salarian		
Total, SECRETARY FOR MINES £	Gail Concomption Comica		A1 Colonian	and a second definition of	
MINISTER FOR FORESTS— A1 Salaries 264 0 0 Head Office A1 Salaries					
Head Office	TOTAL, SECRETARY FOR MINES	£			621 0 5
Head Office	MINISTER FOR FORFSTS				
Wood Technology Division A1 Salaries 92 2 0 Field and Country Offices A1 Salaries 92 2 0 TotAL, MINISTER FOR FORESTS A1 Salaries 92 2 0 MINISTER FOR LABOUR AND INDUSTRY AND SOCIAL SERVICES— A1 Salaries 92 2 0 Ministerial Office A1 Salaries 623 1 10 MINISTER FOR LABOUR AND INDUSTRY AND SOCIAL SERVICES— A1 Salaries 92 2 0 Ministerial Office A1 Salaries 75 3 11 Factory Inspection and Scaffolding and Lifts A1 Salaries 90 0 6 Labour Exchanges and Social Services A1 Salaries 93 9 16 6 TotAL, MINISTER FOR LABOUR AND INDUSTRY AND SOCIAL SERVICES A1 Salaries 93 9 16 6 DEPARTMENT OF ACRICULTURE— Central Administration A1 Salaries 685 4 2 A2 Temporary Assistance 36 17 2 A3 Allowances Mai Salaries A1 Salaries 209 12 4 A2 Temporary Assistance 311 11 A3 Allowances 311 11 A3 Allowances 3213 4 6	Used Office		Al Salaries		964 0 0
Field and Country Offices A1 Salaries	III I I D'''		17 0 1 .		
MINISTER FOR LABOUR AND INDUSTRY AND SOCIAL SERVICES— Ministerial Office A1 Salaries 241 4 5 Ministerial Office A1 Salaries 200 0 6 Labour Exchanges and Social Services A1 Salaries 200 0 6 Homes for Unemployed Trust A1 Salaries 39 16 6 Total, MINISTER FOR LABOUR AND INDUSTRY AND Social Services A1 Salaries 39 16 6 Total, MINISTER FOR LABOUR AND INDUSTRY AND Social Services A1 Salaries 685 4 2 A2 Temporary Assistance A3 Allowances 219 5 4 Division of Plant Industry A1 Salaries 209 12 4 A2 Temporary Assistance A3 Allowances 31 11 11 A3 Allowances 31 11 31 11 A1 Salaries 31 11 31 31 A2 Temporary Assistance A3 Allowances 31 11 A1 Salaries 31 11 31 11 A1 Salaries 31 11 31 11 A1 Salaries 31 31 31 31 A1 Salaries 31 11 31 31 A1 Salaries 31 31 31 31 A1 Salaries 31 31 31 31 A1 Salaries 31 31 31 31 A1 Salaries<	Field and Country Offices				
MINISTER FOR LABOUR AND INDUSTRY AND SOCIAL SERVICES— Ministerial Office A1 Salaries 241 4 5 Ministerial Office A1 Salaries 200 0 6 Labour Exchanges and Social Services A1 Salaries 200 0 6 Homes for Unemployed Trust A1 Salaries 39 16 6 Total, MINISTER FOR LABOUR AND INDUSTRY AND Social Services A1 Salaries 39 16 6 Total, MINISTER FOR LABOUR AND INDUSTRY AND Social Services A1 Salaries 685 4 2 A2 Temporary Assistance A3 Allowances 219 5 4 Division of Plant Industry A1 Salaries 209 12 4 A2 Temporary Assistance A3 Allowances 31 11 11 A3 Allowances 31 11 31 11 A1 Salaries 31 11 31 31 A2 Temporary Assistance A3 Allowances 31 11 A1 Salaries 31 11 31 11 A1 Salaries 31 11 31 11 A1 Salaries 31 31 31 31 A1 Salaries 31 11 31 31 A1 Salaries 31 31 31 31 A1 Salaries 31 31 31 31 A1 Salaries 31 31 31 31 A1 Salaries<		0			
AND SOCIAL SERVICES— AI Salaries 241 4 5 Ministerial Office AI Salaries 75 3 11 Industrial Commission and Industrial Registrar AI Salaries 200 0 6 Labour Exchanges and Social Services AI Salaries 100 0 6 Labour Exchanges and Social Services AI Salaries 100 0 6 Industrial Commission and Industrial Registrar AI Salaries 100 0 6 Homes for Unemployed Trust AI Salaries 100 0 6 Total, MINISTER FOR LABOUR AND INDUSTRY AND SOCIAL SERVICES AI Salaries 1627 3 0 DEPARTMENT OF AGRICULTURE— AI Salaries 685 4 2 Central Administration AI Salaries 1627 3 0 Division of Plant Industry AI Salaries 725 19 4 A2 Temporary Assistance 31 11 31 11 A3 Allowances 0 0 3 213 4 6 Ouried forward 939 3 10	TOTAL, MINISTER FOR FOREST	s £			623 1 10
AND SOCIAL SERVICES— AI Salaries 241 4 5 Ministerial Office AI Salaries 75 3 11 Industrial Commission and Industrial Registrar AI Salaries 200 0 6 Labour Exchanges and Social Services AI Salaries 100 0 6 Labour Exchanges and Social Services AI Salaries 100 0 6 Industrial Commission and Industrial Registrar AI Salaries 100 0 6 Homes for Unemployed Trust AI Salaries 100 0 6 Total, MINISTER FOR LABOUR AND INDUSTRY AND SOCIAL SERVICES AI Salaries 1627 3 0 DEPARTMENT OF AGRICULTURE— AI Salaries 685 4 2 Central Administration AI Salaries 1627 3 0 Division of Plant Industry AI Salaries 725 19 4 A2 Temporary Assistance 31 11 31 11 A3 Allowances 0 0 3 213 4 6 Ouried forward 939 3 10	MINISTER FOR LABOUR AND INDU	STRY			
Industrial Commission and Industrial Registrar Factory Inspection and Scaffolding and LiftsAl Salaries		SII I			
Industrial Commission and Industrial Registrar Factory Inspection and Scaffolding and LiftsA1 Salaries	Ministerial Office		Al Salaries		241 4 5
Labour Exchanges and Social Services A1 Salaries 1,070 17 8 Homes for Unemployed Trust A1 Salaries 39 16 6 TOTAL, MINISTER FOR LABOUR AND INDUSTRY AND SOCIAL SERVICES 1,627 3 0 DEPARTMENT OF AGRICULTURE— Central Administration A1 Salaries Division of Plant Industry A1 Salaries 209 12 4 A2 Temporary Assistance 311 11 725 19 4 A2 Temporary Assistance 311 11 A3 Allowances 0 0 3 Quivision of Plant Industry £ A1 Salaries 939 3 10	Industrial Commission and Industrial Reg	gistrar			75 3 11
Homes for Unemployed Trust A1 Salaries 39 16 6 TOTAL, MINISTER FOR LABOUR AND INDUSTRY AND SOCIAL SERVICES £ 1,627 3 0 DEPARTMENT OF AGRICULTURE— Central Administration A1 Salaries 1,627 3 0 Division of Plant Industry A1 Salaries 685 4 2 2 Division of Plant Industry A1 Salaries 0 18 7 725 19 4 A2 Temporary Assistance A3 Allowances 0 0 3 213 4 6 Carried forward £	Factory Inspection and Scaffolding and Life				
TOTAL, MINISTER FOR LABOUR AND INDUSTRY AND SOCIAL SERVICES	Homes for Unemployed Trust	44			
SOCIAL SERVICES f		5 ()			39 10 6
SOCIAL SERVICES f	TOTAL, MINISTER FOR LABOUR AND INDUSTRY	AND			
Central Administration A1 Salaries 685 4 2 A2 Temporary Assistance 36 17 2 36 17 2 A3 Allowances 2 19 5 36 7 2 Division of Plant Industry A1 Salaries 0 18 7 Division of Plant Industry A1 Salaries 0 0 3 725 19 4 A2 Temporary Assistance 3 11 11 209 12 4 A2 Temporary Assistance 3 11 11 11 11 11 11 A3 Allowances 939 3 10 Carried forward £ 939 3 10	Contra Channes	£			1,627 3 0
Central Administration A1 Salaries 685 4 2 A2 Temporary Assistance 36 17 2 36 17 2 A3 Allowances 2 19 5 36 7 2 Division of Plant Industry A1 Salaries 0 18 7 Division of Plant Industry A1 Salaries 0 0 3 725 19 4 A2 Temporary Assistance 3 11 11 209 12 4 A2 Temporary Assistance 3 11 11 11 11 11 11 A3 Allowances 939 3 10 Carried forward £ 939 3 10					
Central Administration A1 Salaries 685 4 2 A2 Temporary Assistance 36 17 2 36 17 2 A3 Allowances 2 19 5 36 7 2 Division of Plant Industry A1 Salaries 0 18 7 Division of Plant Industry A1 Salaries 0 0 3 725 19 4 A2 Temporary Assistance 3 11 11 209 12 4 A2 Temporary Assistance 3 11 11 11 11 11 11 A3 Allowances 939 3 10 Carried forward £ 939 3 10	DEPARTMENT OF AGRICULTURE				
Division of Plant Industry £1 Temporary Assistance 36 17 2 Division of Plant Industry A1 Salaries 0 18 7 A2 Temporary Assistance 2 19 5 A4 Officers on Retirement 0 18 7 A2 Temporary Assistance 0 18 7 A2 Temporary Assistance 3 11 11 A2 Temporary Assistance 3 11 11 A3 Allowances 0 0 3 213 4 6 939 3 10 939 3 10		Mon M	A1 Salaries	685 4 2	
A3 Allowances 2 19 5 A4 Officers on Retirement 0 18 7 Leave 0 18 7 725 19 4 A2 Temporary Assistance 3 11 11 A3 Allowances 0 0 3 Carried forward £ Carried forward £ Opmicht forward 209 12 4 3 11 11 939 3 10			A2 Temporary Assistance		
Division of Plant Industry Leave 0 18 7 A1 Salaries 209 12 4 A2 Temporary Assistance 3 11 11 A3 Allowances 0 0 3 213 4 6 939 3 10			A3 Allowances	2 19 5	
Division of Plant Industry A1 Salaries 209 12 4 725 19 4 A2 Temporary Assistance 3 11 11 0 0 3 213 4 6 Carried forward £ 939 3 10 Carried forward 2 939 3 10					
Division of Plant Industry A1 Salaries 209 12 4 A2 Temporary Assistance 3 11 11 3 11 11 A3 Allowances 0 0 3 Carried forward £ 939 3 10 Carried forward 213 4 6			Leave	0 18 7	795 10 4
A2 Temporary Assistance 3 11 11 A3 Allowances 0 0 3 213 4 6 Carried forward £ 939 3 10	Division of Plant Industry		A1 Salaries	209 12 4	725 19 4
A3 Allowances 0 0 3 Carried forward £ 939 3 10 Carried forward £ 939 3 10			A2 Temporary Assistance	The second se	
Carried forward £			A 9 Allomona	The second	
					213 4 6
	Carried forward	c			020 0.10
Carried forward £ 87,113 14 9		x			939 3 10
	Carried forward	£			87,113 14 9

84

DETAIL STATEMENT OF PAYMENTS on account of Departments to meet further increases in State and Federal Basic Wages to Departments generally during the year ended 30th June, 1942—continued.

DEPARTMENT AND SECTION.	HEAD OF EXPENDITURE.	AMOUNT.	TOTAL.
Brought forward£		£ s. d.	£ s. d. 87,113 14
DEPARTMENT OF AGRICULTURE—contd.			
Brought forward£			939 3 1
Division of Horticulture	A1 Salaries A2 Temporary Assistance	$\begin{array}{rrrrrrrrrrrrrrrrrrrrrrrrrrrrrrrrrrrr$	300 1 9
Division of Dairying	A1 Salaries A2 Temporary Assistance	$\begin{array}{cccc}158&3&8\\&2&0&10\end{array}$	160 4 (
Hawkesbury Agricultural College	A1 SalariesA2 Temporary AssistanceA3 AllowancesA6 OvertimeB2 Repairs to Buildings	$\begin{array}{cccccccccccccccccccccccccccccccccccc$	
Experiment Farms, Stations and Nurseries	A1 Salaries A2 Temporary Assistance A3 Allowances A4 Officers on Retirement Leave	$\begin{array}{cccccccccccccccccccccccccccccccccccc$	297 1 1
	A6 Overtime B2 Repairs to Buildings	$\begin{array}{cccc} 14 & 16 & 8 \\ 4 & 16 & 9 \end{array}$	775 14 :
Division of Animal Industry, Head and District Offices	A1 Salaries A2 Temporary Assistance A6 Overtime	$\begin{array}{cccccccccccccccccccccccccccccccccccc$	
Division of Animal Industry—Queensland Border Area	A1 Salaries A2 Temporary Assistance A4 Officers on Retirement	$ \begin{array}{rrrrrrrrrrrrrrrrrrrrrrrrrrrrrrrrrrrr$	268 0 '
Division of Animal Industry—Tick Quarantine Area	Leave A1 Salaries A3 Allowances A4 Officers on Retirement	$ \begin{array}{cccccccccccccccccccccccccccccccccccc$	167 2 1
Botanic Gardens and Allied Activities	Leave A1 Salaries A4 Officers on Retirement	375 10 6	3,178 5
Trading Section—	Leave	11 15 3	387 5
Grain Elevators	A1 Salaries A2 Temporary Assistance A4 Officers on Retirement Leave	$\begin{array}{cccccccccccccccccccccccccccccccccccc$	
	A6 Overtime		643 6 1
Total, Department of Agriculture \pounds			7,116 6
WATER CONSERVATION AND IRRIGA- TION COMMISSION— Head Office and Sundry Services	Al Salaries		577 15 1
Head Office and Sundry Services Coomealla Irrigation Area	A1 Salaries	1 7 0	
	A3 Allowances	0 0 10	1 7 1
	A1 Salaries A3 Allowances	0 19 0 0 0 10	$\begin{array}{c} 0 & 19 & 10 \\ 1 & 5 & 7 \end{array}$
Hay Irrigation Area Total, Water Conservation and Irri- GATION COMMISSION f	A1 Salaries		1 5 581 9
Grand Total (see page 30) £			94,811 10 8

Sydney, 11th August, 1942.

Accountant.

Under Secretary and Comptroller of Accounts.

DETAIL STATEMENT of Payments on Account of Departments to meet difference between Civil and Military Pay of Officers and Employees on unrestricted service with the Defence Forces.

	D	EPART	MENT .	AND S	ECTION.					AMOUNT.	Тота	AL.	
THE LEGISLATU	DT									£ s. d.	£	s,	. d
Legislative Asser			:							100 0 0			
Legislative Counc	cil and	Assem	hlv		•••		•••		•••	$\begin{array}{cccc} 488 & 3 & 6 \\ 166 & 1 & 1 \end{array}$			
Parliamentary L	ibrary					•••		•••		$\begin{array}{cccc}166&1&1\\45&4&10\end{array}$			
									-		699	9	E
PREMIER— Head Office													
Vice-President of	Execu	tive C		•••		•••		•••		1,571 18 10			
Leader of the Op	positio	n	ounch 		•••	•••	•••			$242 15 0 \\ 54 9 11 $			
State Governor's	Establ	lishme	nts and	l Exec	utive Co	ouncil		···· ···		$54 9 11 \\ 33 7 1$			
Auditor-General										1,178 9 2			
Public Service Bo	oard	•••	••• .	•••			•••			549 6 0			
INISTER FOR T	RANS	PORT								THE PARTY OF THE PARTY OF	3,630	6	1
Head Office		LOIL							1.00		7E	0	
					•••		•••	•••		••••••	75	2	-
DLONIAL SECRE	TARY	-								tere net al la company			
Head Office Fisheries and Gar					•••					$536 \ 16 \ 2$			
Aborigines Welfar	re Boar	 rd	•••	•••	•••	•••		•••	• • • •	77 11 3			
Police		·			•••	•••	•••	•••	•••	106 16 0			
Weights and Meas	sures				•••	•••		•••	•••	$\begin{array}{c ccccccccccccccccccccccccccccccccccc$			
Government Tour	ist Bu	reau ar	nd Tou	rist Re	esorts			•••		$ \begin{array}{cccccccccccccccccccccccccccccccccccc$			
									-		5,863	17	4
NISTER FOR H Central Administr	EALT]												
Scientific Activitie		•••	•••		• • •	•••	•••	• • •		1,454 8 6			
Inspectorial Servi						•••		•••		$54 19 6 \\ 39 5 11$			
Maternal and Bab	y Welf	fare						•••		879 3 4			
State Hospitals ar	nd Hon	nes								1,621 16 3			
Other Health Serv	rices			•••						246 6 11			
Mental Hospitals Master in Lunacy'	 • Office	• • • •	•••	•••		•••				9,520 4 6			
Miscellaneous Boa	s Omee rds	e 	•••				•••	•••		227 1 8			
David Berry Hos	oital		•••				•••	•••		$\begin{array}{c ccccccccccccccccccccccccccccccccccc$			
									•••	110 0 0	14,186	6 1	11
REASURER— Head Office													
Ministerial Motor	 Sorvioo	•••	•••	•••			• • •			1,197 9 3			
Stamp Duties (Ad	minist	ration	Costs)		•••		•••			40 5 5			
Government Store	s Depa	rtmen	t	• • •	••••		•••		••••	597 5 10			
Government S	Stores]	Depart	ment							513 16 10			
Government (lleanin	g Serv	rice							98 8 1			
Maritime Services	Board	of Nev	w Sout	h Wal	es—								
Navigation Observatory 1	 Hill Re	sumed	Area	•••	•••		•••	•••		796 19 11			
Resumed Properti	es			•••		••••		•••		$\begin{array}{c ccccccccccccccccccccccccccccccccccc$			
Bureau of Statistic	s and	Econo	mics					•••		$ \begin{array}{cccccccccccccccccccccccccccccccccccc$			
Registry of Co-op	erative	e Socie	ties an	nd Reg	gistry o	f Frier	ndly So	ocieties	and				
Trade Unions Government Print		•••	•••	•••	•••	•••	•••			341 7 10			
			•••	•••	•••		* * *	•••	•••	4,520 9 0		-	
TORNEY-GENER	AL A	ND M	INIST	ER O	F JUS	TICE_			-	The second second	8,724	0	7
Accorney-General-	-Head	Office								50 17 7			
Urown Solicitor	•••	•••	•••			• •••				803 5 5			
Court Reporters The Judges			•••	•••		•••		•••		838 16 0			
Legal Aid Office	···· ···			•••	•••	•••	•••	•••	•••	938 0 1			
Minister of Justice	-Head	d Office	•••• e		•••	•••	••••	•••	•••	$\begin{array}{c ccccccccccccccccccccccccccccccccccc$			
rothonotary and	Registi	car in]	Divorce	e				•••	•••	$ \begin{array}{cccccccccccccccccccccccccccccccccccc$			
Waster in Family										377 4 2			
Public In Equity			•••							3,406 7 11			
Public Trustee			•••			•••				218 4 2			
Probate Office	•••				212/21					$225 \ 4 \ 2$			
Public Trustee Probate Office Sheriff District Courts	•••		•••										
Public Trustee Probate Office Sheriff District Courts Petty Sessions	···· ···	···· ···		•••				•••	•••	316 11 10			
District Courts Petty Sessions Prisons	•••			••••		•••	•••	••••	•••	6,193 2 10			
Public Trustee Probate Office Sheriff District Courts Petty Sessions Prisons	 	 	••• •••	•••				···· ···	••••	$\begin{array}{ccccccc} 6,193 & 2 & 10 \\ 3,267 & 5 & 3 \end{array}$			
Public Trustee Probate Office Sheriff District Courts Petty Sessions Prisons	···· ··· ···	···· ····	···· ···	•••• ••• •••	 	 	···· ···	••••	•••	$\begin{array}{cccccc} 6,193 & 2 & 10 \\ 3,267 & 5 & 3 \end{array}$	20,033	6	8

DETAIL STATEMENT of Payments on Account of Departments to meet difference between Civil and Military Pay of Officers and Employees on unrestricted service with the Defence Forces—continued.

	Departm	ENT A	ND SEC	TION.					Amount.	TOTAL.
Br	ought for	ward						£	£ s. d.	£ s. d 53,212 9
		vuru								
SECRETARY FOR LAN Lands Administration									3,742 18 6	
Survey of Lands									263 5 9	
Western Lands Office			•••			•••			806 14 11	4,812 19
MINISTER FOR PUBL Central Administration	IC WOR n, Head a	KS— and Di	strict C	Offices						8,217 01
MINISTER FOR LOCA	L GOVE	RNM	ENT A	ND H	OUSIN	G—				
Local Government and	d Housing	g	•••		•••	•••		•••	$\begin{array}{cccccccccccccccccccccccccccccccccccc$	
Valuer General	•••	•••			•••	•••			1,021 11 0	2,380 13
PUBLIC INSTRUCTION	N—									
Head Office							•••		2,194 6 10 1 047 6 1	
Medical Branch			•••				• • •		$\begin{array}{cccccccc} 1,047 & 6 & 1 \\ 81,052 & 0 & 7 \end{array}$	
Primary Education Secondary Education			•••						17,352 3 8	
Technical Education									2,215 1 8	
Training of Teachers						•••			942 3 10	
Child Welfare-									1,391 19 7	
Head Office Institutions									831 10 8	
Australian Museum								••••	$150\ 17\ 4$	
National Art Gallery	 			•••	•••			•••	$\begin{array}{cccccccccccccccccccccccccccccccccccc$	
Public Library of New	r South V								87 1 1	
Conservatorium of Mu Furniture Workshops	: Drumr	 noyne	 						$150 \ 16 \ 7$	
a minimulo (, classe)								-		107,761 7
SECRETARY FOR MI	NES-								1 222 0 1	
Mines					•••	•••			1,680 8 1 234 14 5	
Explosives Soil Conservation			•••						252 13 4	
										2,167 15 1
MINISTER FOR FORE									956 1 6	
Head Office Wood Technology Div		•••• •••							273 4 3	
Field and Country Of									1,078 9 8	0.007.15
								-		2,307 15
MINISTER FOR LABO	UR ANI	D INI	OUSTR	Y ANI	SOCI	AL SE	RVICE	IS-	462 16 3	
and roll roll habe				•••					308 8 7	
Ministerial Office	and Ino	IIIST FIA	L Regist	trar					$379 \ 12 \ 4$	
Ministerial Office Industrial Commission Factory Inspection an	nd Scaffol	lding a	nd Lift	S		•••	···· ···		TO	
Ministerial Office Industrial Commission Factory Inspection an Labour Exchanges an	d Scaffol d Social	lding a Service	nd Lift es	s	··· ···	•••	 	•••	5,751 16 7 237 0 7	
Ministerial Office Industrial Commission Factory Inspection an	d Scaffol d Social	lding a Service	nd Lift es	s	··· ···				$5,751 \ 16 \ 7 \\ 237 \ 0 \ 7$	7,139 14
Ministerial Office Industrial Commission Factory Inspection an Labour Exchanges an Homes for Unemploye	nd Scaffol d Social a ed Trust	lding a Service 	nd Lift es 	s	··· ···	•••	 	•••	237 0 7	7,139 14
Ministerial Office Industrial Commission Factory Inspection an Labour Exchanges an	d Scaffol d Social ed Trust RICULT	lding a Service CURE- 	nd Lift es 	s	··· ···	•••	 	•••	237 0 7 3,569 19 4	7,139 14
Ministerial Office Industrial Commission Factory Inspection an Labour Exchanges an Homes for Unemploye DEPARTMENT OF AG Central Adminstration Division of Plant Ind	d Scaffol d Social a ed Trust RICULT n ustry	lding a Service CURE- 	nd Lift es 	·S 	···· ····	•••• •••	···· ···	••••	$\begin{array}{rrrrrrrrrrrrrrrrrrrrrrrrrrrrrrrrrrrr$	7,139 14
Ministerial Office Industrial Commission Factory Inspection an Labour Exchanges an Homes for Unemploye DEPARTMENT OF AG Central Adminstration Division of Plant Ind Division of Horticultu	d Scaffol d Social a ed Trust RICULT n ustry ne	Iding a Service CURE- 	nd Lift es 	·S 	···· ··· ···	···· ···	···· ··· ···	•••• ••••	$\begin{array}{rrrrrrrrrrrrrrrrrrrrrrrrrrrrrrrrrrrr$	7,139 14
Ministerial Office Industrial Commission Factory Inspection an Labour Exchanges an Homes for Unemploye DEPARTMENT OF AG Central Adminstration Division of Plant Ind Division of Horticultu	d Scaffol d Social a ed Trust RICULT n ustry ne	Iding a Service CURE- 	nd Lift es 	·S 	···· ····	•••• •••	···· ···	••••	$\begin{array}{cccccccccccccccccccccccccccccccccccc$	7,139 14
Ministerial Office Industrial Commission Factory Inspection an Labour Exchanges an Homes for Unemploye DEPARTMENT OF AG Central Adminstration Division of Plant Ind Division of Horticultu Division of Dairying Hawkesbury Agricult	d Scaffol d Social a ed Trust RICULT a ustry are ural Colle	URE- 	nd Lift es 	·S 	···· ···· ··· ···	···· ··· ··· ···	···· ··· ··· ···	····	$\begin{array}{rrrrrrrrrrrrrrrrrrrrrrrrrrrrrrrrrrrr$	7,139 14
Ministerial Office Industrial Commission Factory Inspection an Labour Exchanges an Homes for Unemployo DEPARTMENT OF AG Central Adminstration Division of Plant Ind Division of Horticultu Division of Dairying Hawkesbury Agricult Experiment Farms an Division of Animal In	d Scaffol d Social a RICULT a ustry are ural Colle ad Nurser adustry—	URE- Service CURE- ege ries .Head	nd Lift es and Di	.s strict C	 Offices	···· ··· ··· ··· ··· ···	···· ··· ··· ··· ··· ···	···· ··· ··· ···	$\begin{array}{rrrrrrrrrrrrrrrrrrrrrrrrrrrrrrrrrrrr$	7,139 14
Ministerial Office Industrial Commission Factory Inspection an Labour Exchanges an Homes for Unemploye DEPARTMENT OF AG Central Adminstration Division of Plant Ind Division of Horticultu Division of Horticultu Division of Dairying Hawkesbury Agricult Experiment Farms an Division of Animal In Division of Animal In	d Scaffol d Social a ed Trust RICULT n ustry ne ural Colle nd Nurser idustry— idustry—	URE- ege Head	nd Lift es and Di Juarant	s strict O tine Are	 Offices eas	···· ··· ··· ··· ··· ···	···· ···· ··· ··· ···	····	$\begin{array}{rrrrrrrrrrrrrrrrrrrrrrrrrrrrrrrrrrrr$	7,139 14
Ministerial Office Industrial Commission Factory Inspection an Labour Exchanges an Homes for Unemploye DEPARTMENT OF AG Central Adminstration Division of Plant Ind Division of Horticultu Division of Dairying Hawkesbury Agricult Experiment Farms an Division of Animal In	d Scaffol d Social a ed Trust RICULT a ustry ire ural Colle ad Nurser idustry— Allied Ac	URE- ege ies Head ctivitie	nd Lift es and Di Juarant	s strict O tine Are	 Offices	···· ··· ··· ··· ··· ···	···· ··· ··· ··· ··· ···		$\begin{array}{cccccccccccccccccccccccccccccccccccc$	
Ministerial Office Industrial Commission Factory Inspection an Labour Exchanges an Homes for Unemployed DEPARTMENT OF AG Central Adminstration Division of Plant Ind Division of Horticultu Division of Horticultu Division of Dairying Hawkesbury Agricult Experiment Farms an Division of Animal In Division of Animal In Division of Animal In	d Scaffol d Social a ed Trust RICULT a ustry ire ural Colle ad Nurser idustry— Allied Ac	URE- ege ies Head ctivitie	nd Lift es and Di Quarant s	 strict O tine Are	 Offices eas	···· ···· ··· ··· ··· ···	···· ··· ··· ··· ··· ···	····	$\begin{array}{cccccccccccccccccccccccccccccccccccc$	
Ministerial Office Industrial Commission Factory Inspection an Labour Exchanges an Homes for Unemploye DEPARTMENT OF AG Central Adminstration Division of Plant Ind Division of Plant Ind Division of Horticultu Division of Horticultu Division of Animal In Division of Animal In Division of Animal In Botanic Gardens and Grain Elevators	Ad Scaffol ad Social i ad Trust ar Trust a	URE- 	nd Lift es and Di Quarant s 	 strict O tine Are 	 Offices eas 	···· ···· ··· ··· ··· ··· ···	···· ··· ··· ··· ··· ···	····	$\begin{array}{cccccccccccccccccccccccccccccccccccc$	9,526 4
Ministerial Office Industrial Commission Factory Inspection an Labour Exchanges an Homes for Unemployed DEPARTMENT OF AG Central Adminstration Division of Plant Ind Division of Horticultu Division of Horticultu Division of Dairying Hawkesbury Agricult Experiment Farms an Division of Animal In Division of Animal In Division of Animal In	Ad Scaffol ad Social i ad Trust ar Trust a	URE- 	nd Lift es and Di Juarant s 	 strict O tine Are 	 Offices eas 	···· ···· ··· ··· ··· ··· ···	···· ··· ··· ··· ··· ···	····	$\begin{array}{cccccccccccccccccccccccccccccccccccc$	9,526 4 5,222 7
Ministerial Office Industrial Commission Factory Inspection an Labour Exchanges an Homes for Unemploye DEPARTMENT OF AG Central Adminstration Division of Plant Ind Division of Plant Ind Division of Horticultu Division of Horticultu Division of Animal In Division of Animal In Division of Animal In Botanic Gardens and Grain Elevators	d Scaffol d Social a ed Trust RICULT a ustry are ural Colle d Nurser adustry— Allied Ac CON ANI ry Servic	CURE- CURE- ege ies Head -Tick C ctivitie D IRR ces	nd Lift es and Di Juarant s LIGATI 	S strict O tine Are 	 Offices eas 	···· ···· ··· ··· ··· ··· ···	···· ··· ··· ··· ··· ···	····	$\begin{array}{cccccccccccccccccccccccccccccccccccc$	9,526 4

DETAIL STATEMENT of Payments on Account of Departments to meet difference between Civil and Military Pay of Officers called up for short-term Military Training.

I)EPARTM	ENT .	and Si	ECTION	•				Amount.	TOTAL.
THE LEGISLATURE— Legislative Assembly Legislative Council and	 Assemt	 oly				···				£ s.
										46 15
PREMIER— Head Office								Sand I.		and With set
Head Office Auditor General	•••	•••	•••	•••	•••		•••		17 8 5	and shares
Public Service Board	•••	••••	···· ···	•••	•••	••••		•••	$\begin{array}{rrrrrrrrrrrrrrrrrrrrrrrrrrrrrrrrrrrr$	
										377 17 1
COLONIAL SECRETARY	Y—									
Head Office	•••	•••	•••			•••			$15 \ 2 \ 5$	
Fisheries and Game Aborigines Welfare Boa	 nd		•••	•••	•••	•••			29 16 11	
T U T		•••	•••	•••	•••	•••	•••		4 7 10	
Weights and Measures	•••		••••	•••	••••	•••		•••	$\begin{array}{cccc} 64 & 9 & 11 \\ 2 & 16 & 5 \end{array}$	
			•••		•••				2 10 0	116 13
MINISTER FOR HEALT	-H.									110 10
Central Administration	•••								7 13 4	
Scientific Activities	•••		•••	•••	• • •				6 6 3	
State Hospitals and Ho Other Health Services			•••	•••	•••	•••	•••		4 3 1	
Mental Hospitals	•••	•••	•••	•••	•••	•••	•••		24 13 8	
Master in Lunacy		••••	••••	•••	•••	···· ···	•••		$\begin{array}{rrrrrrrrrrrrrrrrrrrrrrrrrrrrrrrrrrrr$	
								•••	10 0 2	482 2
TREASURER—										102 2
Head Office		•••	•••		•••				87 18 1	
Ministerial Motor Service				••••	•••	•••	•••		12 0 10	
Stamp Duties (Adminis Government Stores Dep			•••	•••	•••	•••	•••	•••	41 1 10	
Government Stores									95 0 5	
Government Cleani									$130 \ 2 \ 5$	
Maritime Services Boar	d of Nev	v Sou	th Wal	les—					100 - 0	
	•••		••••						$39 \ 3 \ 1$	
Resumed Properties			•••	•••	•••		•••		$11 \ 6 \ 7$	
Bureau of Statistics and Registry of Co-operativ			nd Ro		of Frio	ndly Q	···		9 9 1	
Trade Unions			nu ne	gisti y	or rife				79 19 10	
Government Printer							•••		157 5 7	
								_		663 7
ATTORNEY-GENERAL			TER (OF JU	STICE-					
Crown Solicitor The Judges	•••		•••	•••	•••	•••	•••	•••	39 0 2	
The Judges Minister of Justice—He	ad Offici		••••			•••	•••		13 6 8	
Prothonotary and Regis					***		•••	•••	$\begin{array}{cccccccccccccccccccccccccccccccccccc$	
Public Trustee							•••	•••	162 5 6	
Sheriff									6 7 10	
District Courts									13 2 7	
Petty Sessions	•••	•••		•••	•••				68 5 2	
Prisons Begistrar Conoral	•••		•••	•••					21 3 0	
Registrar-General	•••	•••	• • •	• • •	•••	•••	•••	•••	235 13 2	F00 11
SECRETARY FOR LAN	DS—									586 11
Lands Administration									141 12 10	
Letter Delivery Bureau									38 19 6	- toronza pita
								-		180 12
Ca	rried for	ward						£		2,454 1

DETAIL STATEMENT of Payments on Account of Departments to meet difference between Civil and Military Pay of Officers called up for short term Military Training—continued.

										AMOUN			L.	
	Bro	ught fo	rward						£	£	s. d.	£ 2,454		s. 1
MINISTER FOR P	PUBLIC	WOR	KS_											
Central Administ						•••	•••	•••		•••••••	••	261	2	2
MINISTER FOR L	OCAL	GOVE	RNMF	ENT A	ND HO)USII	NG—					1233.815		
Local Governmer Valuer-General	it and I		g		•••	•••	•••	•••	• • •	91 1 co				
					•••	•••	•••	•••	•••	69	5 1	161	1	1
PUBLIC INSTRUC		-								Salitie and get		101	1	4
Head Office Primary Educati			• • •			•••					3 6			
Primary Education Secondary Educa	tion	•••	***	•••	•••	•••			•••	5,519 1		C. Carlo		
Technical Educat	sion		•••	•••			•••	•••		$\begin{array}{c}1,428\\242 1\end{array}$	9 4			
Child Welfare-					•••	•••		• • •	•••	242 1	2 10			
										245 1	8 1	I denote y		
Institutions Australian Museu		•••	•••	•••		•••	•••			6 1				
Australian Museu		•••		•••	•••	•••	• • • •	•••		$225 \ 1$	0 6			
ECRETARY FOR	MINE	S—									-	7,690	8	1
Mines										103 13	3 4	1 Salar		
Explosives			•••		• • •		•••			29 12				
INISTER FOR FO	OPEST	10							1.24		-	133	5	5
TT I OM										9 8				
Field and Country	y									14 13				
Wood Technology	У			***							Î Û			
INISTER FOR L	ABOUT	2 ANT	INDI	IGTIDA	J				-			33	12	
Ministerial Office										57 5	8			
Industrial Commi	ssion ar	nd Indu	istrial	Registi	rar					33 2				
Factory Inspectio	n and S	Scaffold	ing an	d Lifts						36 14				
Labour Exchange	s and S	ocial S	ervices			•••				429 17	1000			
Homes for Unemp	pioyea .	Trust				•••	•••	•••	• • •	20 8	3 10		10	
EPARTMENT OF	AGRI	CULTI	JRE—									577	10	
Central Administr	ation									132 12	10			
Division of Plant	Industr	у	•••	• • •		•••	•••			13 1				
Division of Hortic Division of Dairyi	ng	•••	•••			•••	•••	•••		15 2				
Hawkesbury Agric	cultural	Colleg	e		···· ···		•••	•••		$\begin{array}{ccc} 23 & 1 \\ 19 & 15 \end{array}$				
Experiment Farm	s and N	Jurserie	S							31 15 31 15				
Division of Anima	I Indus	try-H	lead an	d Dist	rict Offi	ces	• • • •			278 4				
Division of Anima Botanic Gardens a	I Indus	try—T	ick Qu					•••	- • • •	156 9	2			
Dotalite Gardens a	and An	eu Act	i viues			•••	•••	•••		18 2	4	690	E	
ATER CONSERVA	ATION	AND	IRRI	GATIO	N COM	IMISS	SION-					688	5	
Head Office and S	undry S	Services	5									508	4	
EPARTMENT OF	RAILV	VAYS										695 1		
				Gran	nd Total	(see	page 3	0)	£			13,203	3 1	1

DETAIL STATEMENT of Payments on account of Departments to meet cost of Contribution to State Superannuation Fund in respect of Officers called up for short-term Military Training.

		DEPART	MENT .	and Si	ECTION.						AMOUNT.	TOTAL.
PREMIER— Head Office Auditor-General Public Service Bos	 ard	• •••							•••		$ \begin{array}{cccccccccccccccccccccccccccccccccccc$	£ s. d.
MINISTER FOR TH	RANSPOR	т—				•••	•••	•••		•••	27 19 8	77 4 2
COLONIAL SECRET	 ГА́RY— 		•••	•••			•••					8 10 1
Fisheries and Gam Aborigines Welfard				··· ···	••••		···· ···	···· ···	···· ···	••• •••	$\begin{array}{c ccccccccccccccccccccccccccccccccccc$	
Weights and Meas			•••	···· ···	•••	···· ···	••••	···· ···	···· ···	•••	$ \begin{array}{cccccccccccccccccccccccccccccccccccc$	
MINISTER FOR HE Central Administra											17 19 9	33 18 2
Inspectorial Servic State Hospitals and				···· ···	••••		··· ···	•••	•••	••••	$\begin{array}{c ccccccccccccccccccccccccccccccccccc$	
			••••				•••	··· ···	··· ···	•••	$\begin{array}{cccccccccccccccccccccccccccccccccccc$	
TREASURER-												161 15 1
Head Office Stamp Duties (Adr	 ninistration	n Costs)		•••		··· ···	•••		····		$\begin{array}{cccccccccccccccccccccccccccccccccccc$	
Maritime Services	···· ····		th Wale	eś— …							28 15 2	
Stores Department Resumed Propertie	s		···· ···	•••• •••			•••				$\begin{array}{cccccccccccccccccccccccccccccccccccc$	
Bureau of Statistic Registry of Co-oper	ative Socie	nomics eties and	 l Regis	 trar of	 Friend						$ \begin{array}{cccccccccccccccccccccccccccccccccccc$	
Government Printe	r	•••	•••	•••	•••		•••	•••			5 19 11	273 16 10
TTIL T I	••• •••	***	FER 0 	F JUS	STICE-						19 10 6	210 10 10
Minister of Justice-	-Head Off	 ice	 	 		···					$ \begin{array}{cccccccccccccccccccccccccccccccccccc$	
D.LL', M.		n Divorc	e	 	 	···					$\begin{array}{c} 0 & 4 & 5 \\ 0 & 11 & 5 \\ 4 & 9 & 3 \end{array}$	
Sheriff	··· ···	···· ···	···· ···		 	•••	····		•••		$ \begin{array}{cccccccccccccccccccccccccccccccccccc$	
Petty Sessions	•••• ••••	··· ···	···· ···	····	••••	····		•••			$\begin{array}{c ccccccccccccccccccccccccccccccccccc$	
Registrar-General				•••	••••	••••	•••	•••		•••	197 2 2	322 11 5
SECRETARY FOR L Lands Administration	on										124 13 2	522 11 5
Letter Delivery Bur			•••			•••	••••	•••	•••		9 12 7	134 5 9
MINISTER FOR PUI Central Administrat	ion. Head	and Dis	trict O	ffices								85 12 2
MINISTER FOR LOC Local Government a Valuer-General	and Housin	ng		D HC)USIN(д— 					30 4 11	
PUBLIC INSTRUCTION				•••	•••	•••		•••	•••	•••	46 5 4	76 10 3
Head Office Primary Education				•••							31 8 3	
Secondary Education Technical Education	n	•••	•••	•••	···· ···	•••	•••	 	····		$\begin{array}{cccc}189&6&0\\20&13&2\end{array}$	and the second second
Training of Teachers Conservatorium of M	3	 	··· ···	 	 	···· ···	··· ···		···	•••	$\begin{array}{cccc} 9 & 16 & 2 \\ 3 & 10 & 5 \end{array}$	
Furniture Workshop Child Welfare—Head	s-Drumn		•••	···· ···	 	•••	•••	····	····		$\begin{array}{cccc}1&5&1\\1&5&1\\1&4&8\end{array}$	
SECRETARY FOR M		•••		•••	•••	•••		•••	••••		27 18 8	285 2 5
Minor		•••										
Head Office Field and Country .											10 8 10	12 10 1
MINISTER FOR LAB		··· D INDI	 ISTRV	···		···	···	•••		•••	6 7 10	16 16 8
Ministerial Industrial Commission						•••	RVICE 	2S— 			60 16 4	
Labour Exchanges a Homes for Unemploy	nd Social S	Services			 	···· ···		 	•••• •••	•••	$\begin{array}{cccc} 38 & 9 & 0 \\ 153 & 19 & 2 \end{array}$	
DEPARTMENT OF A	GRICULT	URE_		•••		•••	•••	•••	•••		26 19 2	280 3 8
Central Administrati Division of Plant Inc	on lustrv				•••		•••				70 16 1	
Hawkesbury Agricul	tural Colles	 90	•••	•••	•••• •••	··· ···	···· ···	···· ···	···· ···		$egin{array}{ccccc} 34 & 19 & 2 \ 11 & 3 & 9 \end{array}$	
Botanic Gardens and	ndustry	Tick Qua	arantin			···· ···	··· ···	 	•••	•••	$\begin{array}{ccc}11&9&7\\0&19&0\end{array}$	
Grain Elevators		••••	•••	····	····	···· ···	···· ···	···· ···	···· ···		$\begin{array}{ccc}11&10&11\\&4&12&1\end{array}$	
WATER CONSERVAT Head Office and Sun	ION AND) IRRI(ATIO							-		145 10 7
and pull	-J 1501 VICE		 Gr		····	•••		•••	•••			119 5 1
	and the second second		ur	anu 10	otal (see	o page	30)	•••	•••	£		2,034 1 11

90

CONSOLIDATED REVENUE FUND.

Government Stores Department for Departments Generally.

DETAIL STATEMENT OF PAYMENTS for Stationery, Furniture, etc., on account of Departments, as shown hereunder, during the year ended 30th June, 1942.

DEPARTMENTS AND SECTIONS.	Stationery and Office Requisites.	Furniture, Typewriters, Accounting Machines and other like Office Appliances.	Clothing and Drapery,	General Stores,	Total.
EXECUTIVE AND LEGISLATURE£	£ s. d. 128_10 3	£ s. d. 1,071 17 8		£ s. d. 266 8 1	£ s. d. 1,909 1 6
PREMIER. Head Office	151 15 11	941 9 2	41 15 5	50 8 3	1 105 0 0
State Governor's Establishment and Executive Council		$ \begin{array}{cccccccccccccccccccccccccccccccccccc$	41 13 5 23 11 7	94 15 1	$\begin{array}{cccccccccccccccccccccccccccccccccccc$
Auditor-General's Department Public Service Board	$38 \ 2 \ 11$	$\begin{array}{cccccccccccccccccccccccccccccccccccc$	4 15 11	$ \begin{array}{cccccccccccccccccccccccccccccccccccc$	$\begin{array}{cccccccccccccccccccccccccccccccccccc$
State War Effort Co-ordination Committee	89 16 0	923 11 5	272 10 2		$\begin{array}{c} 255 & 9 & 0 \\ 1,415 & 11 & 10 \end{array}$
Total£	358 9 11	2,287 1 6	342 13 1	298 15 5	3,286 19 11
MINISTER FOR TRANSPORT.					
Head Office Emergency Supply and Emergency Transport	$ \begin{array}{ccccccccccccccccccccccccccccccccc$	$\begin{array}{rrrrrrrrrrrrrrrrrrrrrrrrrrrrrrrrrrrr$	12 6 8	$\begin{array}{ccc} 0 & 16 & 7 \\ 3 & 10 & 0 \end{array}$	$\begin{array}{rrrrrrrrrrrrrrrrrrrrrrrrrrrrrrrrrrrr$
Total£	36 3 1	443 13 4	12 6 8	4 6 7	496 9 8
MINISTER FOR NATIONAL EMERGENCY SERVICES.					
National Emergency Services	211 15 4	1,637 11 1	29 8 3	85 6 9	1,964 1 5
COLONIAL SECRETARY.					
Head Office and Fisheries Aborigines Welfare Board	$\begin{array}{rrrrrrrrrrrrrrrrrrrrrrrrrrrrrrrrrrrr$	$\begin{array}{rrrrr}172&3&9\\480&14&0\end{array}$	$\begin{array}{rrrrrrrrrrrrrrrrrrrrrrrrrrrrrrrrrrrr$	$\begin{array}{rrrrrrrrrrrrrrrrrrrrrrrrrrrrrrrrrrrr$	$\begin{array}{rrrrrrrrrrrrrrrrrrrrrrrrrrrrrrrrrrrr$
Police Department Weights and Measures Branch	1,416 7 3	$\begin{array}{cccccccccccccccccccccccccccccccccccc$	$16,134 \ 7 \ 8 \ 7 \ 13 \ 2$	1,255 2 8 8 13 5	$\begin{array}{rrrrrrrrrrrrrrrrrrrrrrrrrrrrrrrrrrrr$
Total£		2,009 15 9	21,335 11 2	1,444 13 11	26,324 16 9
MINISTER FOR HEALTH. Central Administration		719 1 6	91 4 8	128 0 0	1,097 11 6
Scientific Activities Inspectorial Services	2 2 8		7 8 10	8 18 9	2 2 8
Maternal and Baby Welfare Institutions and Services for the Indigent, Aged and Infirm. Institutions and Services for the Care of		76 19 7	44 18 0	115 16 11	245 9 4
the Sick	99 16 8	3,991 1 2	9,636 3 11	$2,461 \ 17 \ 1 \\ 6,464 \ 3 \ 2$	16,188 18 10
Mental Hospitals Master in Lunacy Miscellaneous Boards	27 6 7	$ \begin{array}{c ccccccccccccccccccccccccccccccccccc$	$\begin{array}{cccccccccccccccccccccccccccccccccccc$	$\begin{array}{cccccccccccccccccccccccccccccccccccc$	$\begin{array}{cccccccccccccccccccccccccccccccccccc$
Total£		7,796 3 4	50,550 0 8	9,181 10 6	67,974 12 4
TREASURER. Head Office	143 19 2	1,340 19 7	13 2 1	63 3 1	1,561 3 11
Stamp Duties Office Bureau of Statistics	377 5 8	$\begin{array}{cccc} 20 & 6 & 9 \\ 55 & 7 & 11 \end{array}$	$\begin{array}{c} \cdots \cdots \\ 9 \hspace{0.1cm} 15 \hspace{0.1cm} 1 \end{array}$	$\begin{array}{cccc} 26 & 5 & 10 \\ 67 & 8 & 3 \end{array}$	$\begin{array}{rrrrrrrrrrrrrrrrrrrrrrrrrrrrrrrrrrrr$
Government Stores Department Ministerial Motor Depot		$\begin{array}{rrrrrrrrrrrrrrrrrrrrrrrrrrrrrrrrrrrr$	$\begin{array}{rrrrrrrrrrrrrrrrrrrrrrrrrrrrrrrrrrrr$	$\begin{array}{cccc}119&17&0\\4&3&4\end{array}$	$\begin{array}{rrrrrrrrrrrrrrrrrrrrrrrrrrrrrrrrrrrr$
Resumed Properties Department		14 19 5	1 18 6		42 16 2
Total£ ATTORNEY GENERAL AND MINISTER OF	890 15 6	1,783 8 7	319 5 3	291 0 8	3,284 10 0
JUSTICE. Ministerial Office and other Branches not enumerated	76 13 4	1,101 7 4	35 7 7	32 15 5	1,246 3 8
Crown Solicitor's Branch Land and Valuation Court	42 8 8	$\begin{array}{c} 1,101 & 7 & 4 \\ 9 & 18 & 4 \\ 0 & 12 & 6 \end{array}$	5 16 7 7 17 10	$ \begin{array}{cccccccccccccccccccccccccccccccccccc$	$\begin{array}{cccccccccccccccccccccccccccccccccccc$
Legal Aid Office Prothonotary and Registrar in Divorce	$5 \ 3 \ 2$	$\begin{array}{cccccccccccccccccccccccccccccccccccc$	1 7 9	$\begin{array}{cccc} 0 & 1 & 0 \\ 0 & 1 & 2 \\ 0 & 2 & 5 \end{array}$	$\begin{array}{rrrrrrrrrrrrrrrrrrrrrrrrrrrrrrrrrrrr$
Master in Equity Probate Office	7 13 9	0 13 9	$3 \ 1 \ 5$	$ \begin{array}{cccccccccccccccccccccccccccccccccccc$	$ \begin{array}{cccccccccccccccccccccccccccccccccccc$
Sheriff	$17 \ 6 \ 2$	$\begin{array}{c} 40 & 9 & 1 \\ 0 & 18 & 8 \end{array}$	$\begin{array}{c} 34 & 7 & 1 \end{array}$	$91 6 7 \\ 0 19 2$	$ 183 8 11 \\ 10 17 8 $
District Courts Coroner and Morgue	6 0 7	7 16 6	$151 \ 0 \ 2$	51 7 0	$\begin{array}{cccccccccccccccccccccccccccccccccccc$
Petty Sessions Prisons Registers Concerl's Department	70 14 10	558 19 8 255 4 6 255 16 10	$\begin{array}{rrrrrrrrrrrrrrrrrrrrrrrrrrrrrrrrrrrr$	$509 6 11 \\ 1,036 0 8 \\ 346 0 7$	$\begin{array}{cccccccccccccccccccccccccccccccccccc$
Registrar-General's Department£ Total		2,244 14 11	9,431 5 1	$\frac{346 \ 0 \ 7}{2,073 \ 15 \ 5}$	14,968 14 11
SECRETARY FOR LANDS.					
Lands Administration Survey of Lands	$0 \ 16 \ 5$	$\begin{array}{cccc} 464 & 16 & 9 \\ 2 & 3 & 2 \\ \end{array}$	$\begin{array}{rrrrrrrrrrrrrrrrrrrrrrrrrrrrrrrrrrrr$	393 6 11	2,537 18 7 4 3 10
Western Land Board Letter Delivery Bureau		10 8 0	$\begin{array}{ccccccccc} 11 & 14 & 7 \\ 3 & 11 & 4 \end{array}$	$ \begin{array}{ccccccccccccccccccccccccccccccccccc$	$\begin{array}{rrrrrrrrrrrrrrrrrrrrrrrrrrrrrrrrrrrr$
Total£	1,545 13 1	477 7 11	194 5 8	415 12 3	2,632 18 11
Carried forward£	6,372 0 5	19,751 14 1	82,657 1 4	14,061 9 7	122,842 5 5

Government Stores Department for Departments Generally.

PETAIL STATEMENT OF PAYMENTS for Stationery, Furniture, etc., on account of Departments, as shown hereunder, during the year ended 30th June, 1942—continued.

DEPARTMENTS AND SECTIONS.	Stationery and Office Requisites.	Furniture, Typewriters, Accounting Machines, and other like office Appliances.	Clothing and Drapery.	General Stores.	Total.
	£ s. d.	£ s. d.	£ s. d.	£ s. d.	£ s. d.
Brought forward	6,372 0 5	19,751 14 1	82,657 1 4	14,061 9 7	122,842 5 5
MINISTER FOR PUBLIC WORKS. Central Administration, Head and District Offices	3,363 14 1	1,966 11 6	313 5 4	989 14 3	6,633 5 2
MINISTER FOR LOCAL GOVERNMENT AND HOUSING.	98 1 2				
Local Government Valuer-General Housing Commission of N.S.W.	160 8 0	$504 \ 18 \ 3 \\ 19 \ 0 \ 4 \\ 84 \ 14 \ 7$	$ \begin{array}{rrrrrrrrrrrrrrrrrrrrrrrrrrrrrrrrr$	$\begin{array}{cccccccccccccccccccccccccccccccccccc$	$ \begin{array}{rrrrrrrrrrrrrrrrrrrrrrrrrrrrrrrrr$
Totalf	266 4 2	608 13 2	25 4 1	44 6 2	944 7 7
PUBLIC INSTRUCTION. Ministerial Office Medical Branch Technical Education Training of Teachers Conservatorium of Music Child Welfare—Head Office Institutions Australian Museum National Art Gallery Public Library Observatory	$\begin{array}{cccccccccccccccccccccccccccccccccccc$	$\begin{array}{cccccccccccccccccccccccccccccccccccc$	$\begin{array}{rrrrrrrrrrrrrrrrrrrrrrrrrrrrrrrrrrrr$	$\begin{array}{cccccccccccccccccccccccccccccccccccc$	$\begin{array}{cccccccccccccccccccccccccccccccccccc$
Total£	991 11 0	13,854 10 0	19,090 12 7	2,280 0 11	36,216 14 6
SECRETARY FOR MINES. Ministerial Office Explosives Branch Erosion Committee	$egin{array}{ccccc} 163 & 6 & 6 \\ 0 & 15 & 5 \\ 5 & 16 & 4 \end{array}$	$\begin{array}{cccccccccccccccccccccccccccccccccccc$	$\begin{array}{cccccccccccccccccccccccccccccccccccc$	$\begin{array}{cccccccccccccccccccccccccccccccccccc$	$\begin{array}{ccccc} 478 & 19 & 8 \\ 93 & 7 & 7 \\ 12 & 0 & 1 \end{array}$
Total£	169 18 3	243 7 0	122 10 9	48 11 4	584 7 4
MINISTER FOR FORESTS. Head Office Field and Country Offices Wood Technology	$\begin{array}{rrrrrrrrrrrrrrrrrrrrrrrrrrrrrrrrrrrr$	$\begin{array}{cccccccccccccccccccccccccccccccccccc$	$\begin{array}{cccccccccccccccccccccccccccccccccccc$	$\begin{array}{rrrrrrrrrrrrrrrrrrrrrrrrrrrrrrrrrrrr$	$533\ 13\ 7\\944\ 8\ 7\\86\ 3\ 3$
Total \dots £	472 18 7	956 19 1	$42\ 1\ 2$	92 6 7	1,564 5 5
MINISTER FOR LABOUR AND INDUSTRY AND SOCIAL SERVICES. Ministerial Office Industrial Registrar Immigration and Labour Exchanges Factory Inspection Industrial Commission	$\begin{array}{cccccccc} 246 & 11 & 2 \\ 4 & 13 & 0 \\ 15 & 2 & 11 \\ 4 & 0 & 8 \\ 1 & 16 & 0 \end{array}$	$\begin{array}{cccccccccccccccccccccccccccccccccccc$	$ \begin{array}{rrrrrrrrrrrrrrrrrrrrrrrrrrrrrrrrrrrr$	$\begin{array}{cccccccccccccccccccccccccccccccccccc$	$\begin{array}{cccccccccccccccccccccccccccccccccccc$
Total£	272 3 9	384 1 1	134 7 9	410 17 11	1,201 10 6
DEPARTMENT OF AGRICULTURE. Ministerial Office Division of Plant Industry Division of Horticulture Division of Dairying Division of Animal Industry Hawkesbury Agricultural College. Experiment Farms, Stations and Nurseries Botanic Gardens and Activities Grain Elevators Branch.	$\begin{array}{cccccccccccccccccccccccccccccccccccc$	$\begin{array}{cccccccccccccccccccccccccccccccccccc$	$\begin{array}{c} 38 \ 13 \ 10 \\ \hline 1 \ 12 \ 7 \\ 2 \ 17 \ 0 \\ 19 \ 6 \ 5 \\ 84 \ 6 \ 10 \\ 60 \ 17 \ 3 \\ 12 \ 1 \ 1 \\ 0 \ 12 \ 9 \end{array}$	$\begin{array}{cccccccccccccccccccccccccccccccccccc$	$\begin{array}{cccccccccccccccccccccccccccccccccccc$
Total \ldots	417 1 1	709 15 5	220 7 9	361 9 9	1,708 14 0
WATER CONSERVATION AND IRRIGATION COMMISSION. Head Office Country Services	$\begin{array}{cccccccccccccccccccccccccccccccccccc$	$\begin{array}{rrrrrrrrrrrrrrrrrrrrrrrrrrrrrrrrrrrr$	27 14 7	$\begin{array}{c ccccccccccccccccccccccccccccccccccc$	$\frac{416\ 12\ 11}{7\ 7\ 8}$
Total£	233 4 0	132 18 2	27 14 7	30 3 10	424 0 7
GRAND TOTAL (see page 35)£	12,558 15 4	38,608 9 6	102,633 5 4	18,319 0 4 1	72,119 10 6
					Section and the section of the secti

The Treasury, New South Walcs, Sydney, 11th August, 1942.

M. K. WEIR, Under Secretary and Comptroller of Accounts.

H. T. THOMPSON,

Accountant.

Government Stores Department for Departments Generally.

STATEMENT OF PAYMENTS for Government Cleaning Services on Account of Departments as shown hereunder during the year ended 30th June, 1942.

			Departn	nent.				Amount	t.	
								£	8.	d.
Premier				•••		 		1,361	18	5
Minister for 7	Franspor	t				 		1,081	1	2
Colonial Secr	etary					 •••		3,734	6	0
Public Healt	h					 		2,106	5	7
Baby Health	Centres					 		2,761	11	1
Treasurer						 		3,407	13	3
Attorney-Ger	neral and	i Just	ice			 	•••	11,285	0	3
Lands						 		3,190	11	10
Public Works	s					 		5,059	4	2
Public Instru	iction					 		25,776	14	10
Mines						 		1,007	11	4
Labour and	Industr	y and	Social	Services	3	 		3,702	19	5
Agriculture		•••				 		3,445	0	0
Total	(see pag	es 35,	81, 85	and 87)		 	£	67,919	17	4

M. K. WEIR, Under-Secretary and Comptroller of Accounts. The Treasury, New South Wales, Sydney, 11th August, 1942. H. T. THOMPSON, Accountant.

Government Printer for Departments Generally.

DETAIL STATEMENT OF PAYMENTS for Printing on Account of Departments as shown hereunder during the year ended 30th June, 1942.

HE LEGISLATURE- f s. d. f s. d. Debates. 4889 811 589 811 Legislative Assembly. 4511 12 41 4511 12 Legislative Assembly. 4511 12 13 1570 14 Legislative Assembly. 91 1570 14 1570 14 Parliamentary Reporting Staff 931 940 1500 14 18 10 11 12,180 5 REMUER- Head Office and other Sections not provided for below 951 0 6 5 14 18 10 11 12,180 5 REMUER- Head Office 91 0 6 16 14 16 16 16 17 16 17 16 17 16 17 16 18 19 2,324 16 INISTRY OF TRANSPORT Head Office and Electoral Office 911 9 343 11 18 11 19 3 13 11 10 12 2 12 11 10	D	EPARTMI	ENTS AI	nd Se	CTIONS	5.				Actual Expenditure 1941–42.	Total.
Debates 4.889 8.11 Legislative Assembly 4.511 12 Legislative Assembly 1.5711 11 Legislative Assembly 1.5711 11 Legislative Assembly 1.5711 11 Legislative Assembly 1.5711 11 Legislative Assembly 1.51011 12,180 Parliamentary Hours 1.51011 12,180 REMIER- 1.51011 12,180 Head Office and other Sections not provided for below 3012 2 State Governor's Establishment 1.61811 12,180 5 Multor-General 1.011 12,180 5 INISTER FOR NATIONAL EMERCENCY SERVICES- 1.23 2 National Emergency Services	UF IFAISI AMUDE									£ s. d.	£ s.
Legislative Connel 357 11 11 Legislative Assembly 431 12 4 Legislative Assembly 828 13 4 Parliamentary Library 540 13 4 Parliamentary Reporting Staff 18 10 11 Legislative Connel and Assembly 541 11 2 4 Legislative Connel 891 0 6 EXEMPER— 362 2 5 Head Office and other Sections not provided for below 891 0 6 Executive Connel 362 2 5 State Governor's Establishment 441 8 4 Public Service Joard 648 18 9 Auditor General 648 18 9 JINSTER FOR NATIONAL EMERGENCY SERVICES— 4,937 9 OLONIAL SECRETARY— 4,937 9 Head Office and Beseros 341 9 3 Aborignes Welfare Board 232 4 11 Poice 341 9 3 Mortines Welfare Board 242 4 11 Poice 341 9 3 Mental Measures 212 4 11 Poice 341 9 3 Mental Measures 212 4 11 Poice 323 17 8 Mental Hopitals 323 17 8 Mental Hopitals 4431 10 2										4 889 8 11	
Legislative Assembly	Legislative Counci	1									
Legislative Conneil and Assembly	Legislative Assem	bly									
Parliamentary Reporting Staff	Legislative Assem	bly—Pul	blic Bil	ls			•••	•••			
Parliamentary Reporting Staff 18 10 11 12,180 5 REMIER— Head Office and other Sections not provided for below 36 2 5 5 State Governor's Establishment 36 1 0 6 State Governor's Establishment 44 18 4 Public Service Board Auditor-General INISTER FOR NATIONAL EMERGENCY SERVICES—	Parliamentary Lib	i and As rary									
REMIER— 12,180 5 Head Office and other Sections not provided for below 391 0 6 State Governor's Establishment 36 2 5 State Governor's Establishment 36 2 5 Auditor-General 44 18 4 Public Service Board 703 16 1 Auditor-General 648 18 9 2,324 16 123 2 INISTER FOR NATIONAL EMERGENCY SERVICES— 4,937 9 OLONIAL SECRETARY— 4,937 9 Head Office and Electoral Office 341 9 3 Aborgines Welfare Board 2,544 11 Police 244 14 11 Police 341 9 3 Aborgines Welfare Board 254 1 11 Police 341 9 3 Motal Beaures 90 10 8 Fisheries 391 10 5 Bush Fires Advisory Committee 3233 17 8 Montal Hospitals 301 15 11 Mostal Board 115 11 Master in Lanacy 115 5 Mental Hospitals 3,918 1 1 Mental Hospitals 3,918 1 1 Mental Hospital 3,918 1 1 Mental Hospital Board 115 5 Med	Parliamentary Rep	porting S	Staff						- 15 Lty		
Head Office and other Sections not provided for below											12,180 5
Head Office and other Sections not provided for below											
Executive Connecid		ther Sect	ions no	ot n e o	vided f	for helo	W			801 0 6	
State Governor's Establishment	Executive Council									and the second	
Public Service Board 703 16 1 Auditor-General 703 16 1 Auditor-General 648 18 9 2,324 16 123 2 INISTER FOR NATIONAL EMERGENCY SERVICES— 123 2 National Emergency Services 4,337 9 OLONIAL SECRETARY— 4,337 9 Head Office and Electoral Office 341 9 3 Adorigines Welfare Board 254 1 11 Police 8,454 1 14 Weights and Measures 242 4 11 Bash Fires Advisory Committee 242 4 11 Bush Fires Advisory Committee 559 10 6 9,941 18 9,941 18 INISTER FOR PUBLIC HEALTH— 90 10 7 Director-General of Public Health 3,233 17 8 Mental Hospitals 401 15 11 Master in Lunacy 10 17 7 Medical Board 13 7 11 Pharmacy Board 91 15 5 3,918 1 3,918 1 REASURER— 143 10 2 Head Office and General Printing 13 7 15 10 The Unions and Registry of Friendly Societies and 3,856 9 2 Government Stories 3,856 9 2 Government Printer <td></td> <td>Establish</td> <td>ment</td> <td></td> <td></td> <td></td> <td></td> <td></td> <td></td> <td></td> <td></td>		Establish	ment								
INISTRY OF TRANSPORT— Head Office 2,324 16 INISTER FOR NATIONAL EMERGENCY SERVICES— National Emergency Services 123 2 INISTER FOR NATIONAL EMERGENCY SERVICES— National Emergency Services 4,937 9 OLONIAL SECRETARY— Head Office and Electoral Office 341 9 3 Aborigines Welfare Board 241 11 Police 341 9 3 Aborigines Welfare Board 242 4 11 Police 90 10 8 Stata 1 99 10 0 Brisheries 90 10 6 Jush Fires Advisory Committee 242 4 11 Director General of Public Health 3233 17 8 Mental Hospitals 401 15 11 Master in Lunacy 166 6 9 Dontal Board 10 17 7 Mental Hospitals 106 17 7 Mental Board 10 17 7 Mental Board 11 15 5 Stamp Duties 2,224 1 10 Government Stores 17,45 14 4 Resumed Properties 137 15 10 Bureau of Statistics and Economics, Registry of Friendly Societies and 3,856 9 2 Government Printer 1,770 8 11 Government Printer 1,770 8 11 Govern										$703 \ 16 \ 1$	
INISTRY OF TRANSPORT— Head Office 123 2 INISTER FOR NATIONAL EMERGENCY SERVICES— National Emergency Services 4,337 9 OLONIAL SECRETARY— Head Office and Electoral Office 341 9 3 Aborigines Welfare Board 254 1 11 Police 341 9 3 Aborigines Welfare Board 254 1 11 Police 90 10 8 Pisheries 242 4 11 Bush Fires Advisory Committee 242 4 11 Director-General of Public Health 3,233 17 8 Mental Hospitals 401 15 11 Master 10 17 7 Mental Board 10 17 8 Mental Board 13 7 11 Pharmacy Board 137 15 10 Bureau of Statistics and Economics, Registry of Friendly Societies and 3,856 9 2 Government Printer 1,770 8 11 Government Gazette 1,770 8 11 Government Gaze	Auditor-General		•••	•••	•••	•••	•••	•••		648 18 9	9 994 10
Head Office 123 2 INISTER FOR NATIONAL EMERGENCY SERVICES— 4,937 9 National Emergency Services 4,937 9 OLONIAL SECRETARY— 254 11 11 Head Office and Electoral Office 254 11 11 Police 8,454 1 4 Weights and Measures 90 10 8 Fisheries 242 4 11 Bush Fires Advisory Committee 242 4 11 Director-General of Public Health 559 10 6 9,941 18 9,941 18 INISTER FOR PUBLIC HEALTH— 166 6 9 Dental Board 10 17 7 Mental Board 13 7 11 Pharmacy Board 13 7 11 Pharmacy Board 13 7 11 Pharmacy Board 14 13 10 2 Covernment Stores 17,475 14 4 Resumed Properties 17,70 8 11 Government Gazette 3,856 9 2 Government Gazette 20,063 19 11											2,324 10
INISTER FOR NATIONAL EMERGENCY SERVICES— National Emergency Services 4,937 9 OLONIAL SECRETARY— Head Office and Electoral Office 341 9 3 Aborigines Welfare Board 254 111 Police 242 41 Bush Fires 242 41 Bush Fires Advisory Committee 242 41 Director-General of Public Health 3,233 17 Master in Lunacy 166 6 Pontal Board 10 17 Medical Board 13 11 Pharmacy Board 17.45 4 REASURER— 4,431 10 2 Head Office and General Printing 4,431 2 2,224 Nurserau of Statistics and Economics, Registry of Friendly Societies and 3,856 2 Ourreau of Statistics and Recommics, Registry of Friendly Societies and 3,856 2 Ourreau of Statistics and Recommics, Registry of Friendly Societies and 3,856	TT I O M	PORT-									
National Emergency Services 4,937 9 OLONIAL SECRETARY—	Head Office		•••	•••		•••	•••	•••			123 2
National Emergency Services	INISTED FOD NATIO	NAT DI	MEDO	DINOT	7 000	ULODO					
DLONIAL SECRETARY— Head Office and Electoral Office 341 9 3 Aborgines Welfare Board 254 1 11 Police 242 4 11 Police 90 10 8 Fisheries 242 4 11 Bush Fires Advisory Committee 242 4 11 Director-General of Public HEALTH— 3,233 17 8 Mental Hospitals 401 15 11 Master in Lunacy 166 6 9 Dental Board 13 7 11 Pharmacy Board 91 15 5 Stamp Duties 2,224 1 10 Government Stores 4,431 10 2 Stamp Duties 2,224 1 10 Bureau of Statistics and Economics, Registry of Friendly Societies and Trade Unions and Registry of Co-operative Societies 3,856 9 2 Government Gazette 3,897 19 8 20,063 19 11	National Emergend	cy Servic	es es		SER	VICES-	 				4,937 9
Head Office and Electoral Office 341 9 3 Aborigines Welfare Board 254 1 11 Police 254 1 11 Weights and Measures 90 10 8 Fisheries 90 10 8 Fisheries 90 10 6 Bush Fires Advisory Committee 924 2 4 11 Bush Fires Advisory Committee 9323 17 8 Mental Hospitals 401 15 11 Master in Lunacy 10 17 7 Medical Board 10 17 7 Medical Board 91 15 5 Stamp Duties 91 15 5 Stamp Duties 10 17 7 Medical Board 91 15 5 Stamp Duties 1745 14 4 REASURER— 137 15 10 Bureau of Statistics and Economics, Registry of Friendly Societies and Trade Unions and Registry of Co-operative Societies 3,856 9 2 Government Gazette 1,770 8 11 Government Gazette 5,897 19 8 20,063 19 11											
Aborigines Welfare Board			Off an								
Police											
Weights and Measures	Police	, Duaru									
Fisheries											
Note 10 0 9,941 18 INISTER FOR PUBLIC HEALTH— Director-General of Public Health 3,233 17 8 Mental Hospitals 401 15 11 Master in Lunacy 166 6 9 Dental Board 10 17 7 Medical Board 13 7 11 Pharmacy Board 91 15 5 REASURER— 4,431 10 2 Resumed Properties 2,224 1 10 Government Stores 1,745 14 4 Bureau of Statistics and Economics, Registry of Friendly Societies and 3,856 9 2 Trade Unions and Registry of Co-operative Societies 3,856 9 2 Government Gazette 1,770 8 11 Government Gazette 5,897 19 8											
INISTER FOR PUBLIC HEALTH— 3,233 17 8 Director-General of Public Health 3,233 17 8 Mental Hospitals 401 15 11 Master in Lunacy 166 6 9 Dental Board 10 17 7 Medical Board 13 7 11 Pharmacy Board 91 15 5 3,918 1 3,918 1 REASURER— 4,431 10 2 Head Office and General Printing 4,431 10 2 Stamp Duties 2,224 1 10 Government Stores 1,745 14 4 Bureau of Statistics and Economics, Registry of Friendly Societies and 137 15 10 Bureau of Statistics and Economics, Registry of Co-operative Societies 3,856 9 2 Government Printer 1,770 8 11 Government Gazette 5,897 19 8 20,063 19 11	Bush Fires Advisor	ry Comm	nittee	•••		•••		•••	•••	559 10 6	0.041.10
Director-General of Public Health 3,233 17 8 Mental Hospitals Master in Lunacy Dental Board Medical Board Pontal Board Medical Board											9,941 18
Mental Hospitals 401 15 11 Master in Lunacy 401 15 11 Master in Lunacy 401 15 11 Dental Board 10 17 7 Medical Board 13 7 11 Pharmacy Board REASURER— Head Office and General Printing Stamp Duties Government Stores Bureau of Statistics and Economics, Registry of Friendly Societies	INISTER FOR PUBLI	C HEAI	TH-								
Master in Lunacy 166 6 9 Dental Board 10 17 7 Medical Board 13 7 11 Pharmacy Board 91 15 5 REASURER— Head Office and General Printing 91 15 5 Stamp Duties				•••			•••				
Dental Board 100 10 17 7 Medical Board 113 7 11 Pharmacy Board 13 7 11 Pharmacy Board 91 15 5 REASURER— Head Office and General Printing 91 15 5 Stamp Duties 2,224 10 Government Stores 137 15 10 Bureau of Statistics and Economics, Registry of Friendly Societies and <td></td>											
Medical Board 10 17 11 Pharmacy Board 13 7 11 Pharmacy Board 91 15 5 REASURER Head Office and General Printing 91 15 5 Stamp Duties 2,224 10 Government Stores 137 15 10 Bureau of Statistics and Economics, Registry of Friendly Societies	Dental Board										
Pharmacy Board 91 15 5 3,918 1 REASURER— Head Office and General Printing 4,431 10 2 3,918 1 3,918	Medical Board										
REASURER— Head Office and General Printing 4,431 10 2 Stamp Duties 2,224 1 10 Government Stores 2,224 1 10 Government Stores 1,745 14 4 Resumed Properties 137 15 10 Bureau of Statistics and Economics, Registry of Friendly Societies and 3,856 9 2 Government Printer 1,770 8 11 Government Gazette 20,063 19 11	Pharmacy Board										
Head Office and General Printing 4,431 10 2 Stamp Duties 2,224 1 10 Government Stores 1,745 14 4 Resumed Properties 137 15 10 Bureau of Statistics and Economics, Registry of Friendly Societies and 3,856 9 2 1,770 8 11 Government Printer Government Gazette 5,897 19 8 20,063 19 11											3,918 1
Head Office and General Printing 4,431 10 2 Stamp Duties 2,224 1 10 Government Stores 1,745 14 4 Resumed Properties 137 15 10 Bureau of Statistics and Economics, Registry of Friendly Societies and 3,856 9 2 1,770 8 11 Government Printer Government Gazette 5,897 19 8 20,063 19 11	REASURER-									The states	
Stamp Duties 2,224 1 10 Government Stores 1,745 14 4 Resumed Properties 137 15 10 Bureau of Statistics and Economics, Registry of Friendly Societies and Trade Unions and Registry of Co-operative Societies 137 15 10 Government Printer 1,770 8 11 Government Gazette 5,897 19 8 20,063 19 11	Head Office and Ge	eneral Pr	inting							4,431 10 2	
Government Stores 1,745 14 4 Resumed Properties 137 15 10 Bureau of Statistics and Economics, Registry of Friendly Societies and Trade Unions and Registry of Co-operative Societies 3,856 9 2 Government Printer 1,770 8 11 Government Gazette 5,897 19 8	Stamp Duties										
Bureau of Statistics and Economics, Registry of Friendly Societies and Trade Unions and Registry of Co-operative Societies 101 10 10 Government Printer 3,856 9 2 Government Gazette 1,770 8 11 Government Gazette 5,897 19 8 20,063 19 11							•••			1,745 14 4	
Trade Unions and Registry of Co-operative Societies 3,856 9 2 Government Printer 1,770 8 11 Government Gazette 1,770 8 11 Government Gazette 20,063 19 11	Bureau of Statistic	s s and Fe	onomi	 Ps Do	···	of Frie	ndl_ G			137 15 10	
Government Printer 1,770 8 11 Government Gazette 1,770 8 11 Government Gazette 1,770 8 11 Government Gazette 1 5,897 19 8 20,063 19 11	Trade Unions a	and Regi	istry of	Co-ou	perativ	e Societ	ties		1	2 956 0 0	
Government Gazette	Government Printe	r									
Causial former 1	Government Gazette										
Carried forward £ £									-		20,063 19 11
53,489 12 10				Car	ried for	ward			e	-	59 400 10 0

94

CONSOLIDATED REVENUE FUND.

Government Printer for Departments Generally.

DETAIL STATEMENT OF PAYMENTS for Printing on Account of Departments as shown hereunder during the year ended 30th June, 1942—continued.

Depa	RTMEN	TS AN	D SEC	TIONS.					ACTUAL EXPENDI- TURE 1941-42.	Тота	L.	
			Broi	ight for	ward			£	£ s. d.	£ 53,489		d 1(
ATTORNEY-GENERAL AN	ND MI	NISTI	ER OI	F JUSI	ICE-	_		<u>.</u>				
									2,201 9 6			
Land and Valuation					• • •				45 18 10			
~ ~ ~		•••		•••	***	•••	•••	•••	24 18 4			
Crown Solicitor Petty Sessions and ot	 ther So				for be		•••	•••	$\begin{array}{cccccccccccccccccccccccccccccccccccc$	1.526		
Prothonotary and Re									398 16 1			
Master in Equity									52 4 11			
Probate Office									401 7 3	Second and the		
Sheriff		•••							242 5 0			
District Courts	•••		•••		•••	•••			$139 \ 16 \ 6$			
		•••		•••	•••	•••	•••	• • •	29 4 8			
Prisons Registrar-General	•••		•••	•••	•••	•••			$\begin{array}{rrrrrrrrrrrrrrrrrrrrrrrrrrrrrrrrrrrr$			
Judges, Supreme Cou						••••			$462 \ 1 \ 2$			
o uugoo, supromo oou	a contract	court	mopor	COLD					102 1 2	8,730	13	
SECRETARY FOR LANDS												
Lands Administration		•••				***			1,940 6 3			
	•••	•••		•••	•••		•••		1,818 4 7			
Western Lands Office	9			•••	•••	•••	•••	•••	51 7 0	9 900	17	1
MINISTER FOR PUBLIC	WORK									- 3,809	11	1
Central Administratio			Distri	et Offic	es					3,415	3	
										-,		
MINISTER FOR LOCAL G	FOVER	NME	NT AI	ND HO	USIN	₩G—						
Valuer-General						•••			1,197 0 9			
Local Government ar	id Hou	sing		•••	•••	•••	***	•••	901 5 11	0.000	0	
PUBLIC INSTRUCTION-										- 2,098	-6	1
Head Office and othe	r Sectio	ons no	t provi	ided for	belo	W			8,363 3 11			
Education Gazette									1,329 1 4			
Child Welfare									948 8 8			
		•••			• • •				56 0 5			
National Art Gallery					•••		•••		$34\ 12\ 2$			
Public Library, includ					• • •	•••	•••	•••	4,476 10 8			
Conservatorium of M Technical Education		••••	•••	•••	•••	•••	•••	•••	$\begin{array}{rrrrrrrrrrrrrrrrrrrrrrrrrrrrrrrrrrrr$			
Museum					•••	•••		•••	$91 \ 4 \ 4$			
										20,067	6	1
SECRETARY FOR MINES	-											
Mines							***		987 16 7			
Explosives	•••	•••			•••	•••	•••		89 17 9	1.055	14	
MINISTER FOR FORESTS	Terr	ator (Tommi	agion					the second s	1,077 2,172		
BIINISIEN FOR FORESIS	5- F 0 f (stry (Johnnis	551011	•••	•••	•••			2,172	10	•
MINISTER FOR LABOUR	AND	INDU	ISTRY	AND	SOCI	AL SE	RVICES	<u>s</u>				
Head Office and othe									3,972 19 8			
Social Services							•••		653 5 10			
Industrial Registrar	•••	••••	•••	•••		•••			2,569 0 3	-	2	
MINISTED FOR ACDICIU	TUDE	1								7,195	5	10
MINISTER FOR AGRICUI Head Office and other			t provi	ded for	halor	W			4,739 15 8			
	r Sectio	ons no	t provi			w	•••	•••	4,739 15 8 2,513 19 6			
									351 15 0			
									63 1 10 0			
State Marketing Bure												
	1.7.7.		0.1.000			areas				7,668	12	(
WATER CONSERVATION	AND	IRRI	GATIC	ON COL	MMIS	SION-	-			==0	0	r
Head Office	•••	•••			•••	•••	•••	•••	••••••	776	4	e
GENERAL SERVICE PRI	NTING	ACC	OUNT							1,470	18	ç
OBMERAL SERVICE INI	arma	AUU	JUNI				•••	•••		1,110	10	
			Tot	tal (see	page	38)		£		111,972 1	12	3
										. Thompson	-	-

M. K. WEIR, Under-Secretary and Comptroller of Accounts. H. T. THOMPSON, Accountant.

The Treasury, New South Wales, Sydney, 11th August, 1942.

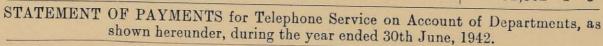
Department of Public Works for Departments Generally.

STATEMENT OF PAYMENTS for Repairs, Maintenance and Renewals—Public Buildings—on Account of Departments as shown hereunder, during the year ended 30th June, 1942.

	Departm	ient.					Amount	t.	
The Test 1				271	1		£	8.	d.
The Legislature							1,471	12	8
Premier							1,100	16	9
Minister for Transport							771	2	11
National Emergency Service	es							11	1
Colonial Secretary								18	8
Public Health					•••	•••	21,367	8	4
Treasurer			•••	•••	•••	•••	and the second se		
Attorney-General and Justi			•••	•••	•••	•••			10
Landa		•••	•••	•••	•••	•••	11,235	8	10
Public Works	•••	•••	***	•••	•••		1,726	5	9
		•••		•••			4,664	5	11
Local Government and He	ousing						414	6	9
Public Instruction							3,070	19	8
Mines							462	15	3
Forestry							478	9	10
Labour and Industry and	Social Se	rvices					1,725	2	9
Agriculture							2,858	7	7
Public Buildings generally								18	7
			•••	•••					
Services for Corporate Radi	on and -t	L					and the second sec	11	2
Services for Corporate Bodi	es and ot.	ner Ac	tivities	to be i	recoupe	ed	20,531	16	3
	Tota	I (see	page 49	1		£	94,330	7	5

STATEMENT OF PAYMENTS for Electricity, Gas, etc., on Account of Departments, as shown hereunder, during the year ended 30th June, 1942.

		1	Departn	nent.					Amoun	it.	
The Legislature								1	£	8,	d.
Die Legislature	•••	•••	•••	•••		•••			1,075	16	11
Premier	•••	•••	•••	•••					562	10	6
National Emerge	ncy Se	ervices							257	9	1
Colonial Secretar	y								1,041	8	10
Public Health									13,871	11	2
Treasurer								•••	State and and a second		
Attorney-General	and a	Justice				•••	•••	•••	912	7	8
Lands					•••	•••	•••	•••	6,018	2	6
Public Works				•••	•••	•••	•••	•••	1,473	17	7
Local Governmen		Housi	•••	•••	•••	•••	•••		1,349	9	6
Public Instructio	n		18	* * *			•••		95	1	2
Miner		•••	•••	•••	•••				22,140	7	3
Character and the second se	•••	•••	•••	•••	•••				278	5	1
Forestry		•••							646	8	9
Labour and Indu	stry a:	nd Soci	al Ser	vices					652	9	2
Agriculture									2,216	16	4
			Tot	al (coo	nome					10	
and the second se			101	tal (see	page 4	19)		£	52,592	1	6



]	Departme	nt.					Amoun	it.	
The Legislature								£	s.	d.
Dromion		•••	••	•••	•••	•••		4,542	0	6
		•••	••	***	•••			2,036	11	1
Minister for Transpo	rt	•••		•••				205	19	5
National Emergency	Services							683		8
Colonial Secretary		•••			2			1,135		2
Public Health								4,200	8	ĩ
Treasurer		•••						1,542		5
Attorney-General an	d Justice	•••						5,855		9
Lands								1,401	8	57
Public Works							•••	3,119	11	
Local Government an	nd Housin	1g				•••	•••	(CONTRACT)	-	10
Public Instruction							•••	845	6	5
Mines					•••	•••	•••	The second		3
Forestry				•••	•••	•••	•••		11	3
Labour and Industry	and Soci	al Sorvi		•••	•••	•••	•••	and the second sec	13	6
Agriculture			005		•••	•••		3,502	5	2
	•••	•••		•••	•••	•••		2,880	11	0
		Total	(see p	age 49)			£	41,302	6	1

The Treasury, New South Wales, Sydney, 11th August, 1942.

M. K. WEIR, Under-Secretary and Comptroller of Accounts.

H. T. THOMPSON, Accountant.

Resumed Properties Department for Departments Generally.

STATEMENT of Payments for Sewerage, Water Rates, City, Municipal and Shire Rates on Government Properties, and Costs in connection with Appeals on account of Departments as shown hereunder, during the year ended 30th June, 1942.

		Depa	rtments.			Amo	unt.	
https://www.				 	 		Ale ale	
						£	8.	d.
Premier				 	 	2,795		11
Colonial Secretary				 	 	5,172		0
Public Health				 	 	4,200		4
Treasurer				 	 	1,646		11
Attorney-General an		ice		 	 	6,583		4
Lands				 	 	489	4	6
Public Works				 	 	496	7	1
Public Instruction				 	 	37,789	15	1
Mines				 	 	73	6	5
Forestry				 	 	85	14	7
Labour and Indust			Services	 	 	108	3	1
Agriculture				 	 	1,740	5	2
Local Government				 	 	41	7	9
National Emergenc				 	 	94	12	4
					-			
Tot	al (see	page 3	7)	 	 £	61,317	19	6

M. K. WEIR, Under Secretary and Comptroller of Accounts.

H. T. THOMPSON, Accountant

The Treasury, New South Wales, Sydney, 11th August, 1942.

STATEMENT C.

SECTION 32, SUBSECTION 3, OF AUDIT ACT, 1902.

STATEMENT of unpaid Accounts rendered during the year 1941-42, which, at the close of the year, were lying in the Treasury and the various Departments of the Service.

DEPARTMENT.	TOTAL CLAIMS TO 30TH JUNE, 1942.					
GOVERNMENTAL.	£ s. d.	£ s. d				
The Legislature	215 7 5					
Premier	46 3 0					
National Emergency Services	2,014 10 9					
Treasurer	3,720 10 9					
Department of Attorney-General and Minister of Justice	13 6 5					
Lands	56 4 0					
Minister for Works	1,501 17 4					
Department of Public Instruction	6,438 11 8					
Minister for Forests	945 17 7					
Labour and Industry and Social Services	2,840 12 10					
Department of Agriculture	$240 \ 13 \ 1$	10.000 14.10				
		18,033 14 10				
Total£		18,033 14 10				
		10,000 14 10				

STATEMENT D.

Section 32, Subsection 3, of Audit Act, 1902.

STATEMENT of all Revenue and Receipts payable by law to the Consolidated Revenue Fund on or before the 30th day of June, 1942, which had not reached the Treasury at the close of the year.

COLLECTING OFFICER.	Амо оn 30тн Ju			
GOVERNMENTAL. Clerks of Petty Sessions, Crown Land Agents, Mining Registrars, etc	£ s. d.	£ 363,173	8. 2	đ
Total£		363,173	2	(
Total, per Statement C Total, per Statement D		£ 18,033 363,173	14	
Revenue and Receipts in excess of Payments not brought to Account on 30th	June, 1942	£345,139	7	

M. K. WEIR,	H. T. THOMPSON,	W. J. MCKELL,
Under-Secretary and Comptroller of Accounts.	Accountant.	Treasurer.

The Treasury, New South Wales, Sydney, 11th August, 1942.

No. 2. SPECIAL DEPOSITS ACCOUNT.

STATEMENT of DEPOSITS and RE-ISSUES in the Year ended 30th June, 1942.

		and the second	and the second se		
ACCOUNTS.	CREDIT BALANCES ON 30TH JUNE, 1941.	Deposits in the Year ended 30th June, 1942.	TOTAL.	RE-ISSUES IN THE YEAR ENDED 30TH JUNE, 1942.	Credit Balances on 30th June, 1942.
	1041.	born borns, rorer			
	£ s. d.	£ s. d.	£ s. d.	£ s. d.	£ s. d.
Burns Philp Trust Company Limited	25,000 0 0	812 10 0	25,812 10 0	812 10 0	25,000 0 0
Duris Finip Hust company Limited	C 001 100 10 11		6,094,423 12 11	165,628 4 8	5,928,795 8 3
	975 000 0 0		375,000 0 0	25,000 0 0	350,000 0 0
			0.0,000 0 0	20,000 0 0	
Companies Act 1936 (Secs. 326 (3) and 327 (2))-Surplus Moneys received by the		976 9 5	2,626 2 10	200 0 0	2,426 2 10
	2,249 19 5	$376 \ 3 \ 5$		40 0 0	115 0 0
CIOWII LICUDED DEDUILITY DEPOSIT LICES and the	155 0 0		155 0 0	828 8 0	20,710 0 0
Elder's Trustee and Executor Co., Ltd. (Private Act 24th December, 1920)	20,710 0 0	828 8 0	21,538 8 0		
	20,050 0 0	2,791 18 8	22,841 18 8	2,791 18 8	20,050 0 0
	1,100,000 0 0		1,100,000 0 0	250,000 0 0	850,000 0 0
Government Insurance Office of New South Wales-					
	185,118 18 1	359,587 3 7	544,706 1 8	309,530 0 4	235,176 1 4
	189,781 9 0	1,823 15 3	191,605 4 3	1,592 10 7	190,012 13 8
	23,101 4 3	57,756 15 0	80,857 19 3	60,462 13 5	20,395 5 10
T' IN ' T Evel Consel Decouve	395,937 1 4	52,664 4 8	448,601 6 0	36,398 5 0	412,203 1 0
	17 750 11 7	25,234 17 3	42,985 8 10	22,760 13 2	20,224 15 8
	66 904 0 10	8,696 3 8	75,000 13 6	4,869 6 3	70,131 7 3
deficial notident instantios a tint official and		1,871 3 11	2,875 13 11	2,285 18 10	589 15 1
incubility of automotion and the the the	1,004 10 0	1,403 4 5	42,925 2 7	89 3 8	42,835 18 11
ficuoury culturentees a dealer and a second and a second	41,521 18 2	1,405 4 5	42,525 2 1	00 0 0	
Housing Fund (Acts Nos. 7, 1912, and 31, 1919)-	1000 10 0		1 220 10 0	4,339 19 0	
Capital Account	4,339 19 0		4,339 19 0		
Itereduce in the ter	455 9 8	13 13 9	469 3 5	469 3 5	
Duccy durited Nabers are formed and the	110,335 15 6	46,819 16 3	157,155 11 9	157,155 11 9	9.011 11 4
Liquidators' Unclaimed Moneys Account, Sec. 317 (1), Companies Act, 1936	1,835 9 11	$176 \ 1 \ 5$	2,011 11 4		2,011 11 4
	74,503 10 9	63 5 9	74,566 16 6		74,566 16 6
	139 12 4	$11 \ 12 \ 10$	151 5 2		151 5 2
The state of the s	313,511 3 0	6,058 8 10	$319,569\ 11\ 10$	122,641 8 10	196,928 3 0
	16,355 17 4		16,355 17 4		16,355 17 4
State Debt Commissioners' Trus & Accounts (Act No. 19, 1904)-		PERCENT AND ALL THE		A.S. States and	
T 1 1 1 1 1 1 05 1000)	10,657 11 9	361 5 0	11,018 16 9		11,018 16 9
T = 1 $T = 1$ $T = 1$ $T = 1$ $T = 1$ $(A = 1)$ $(A = 1)$ $(A = 1)$	91 409 1 0	5,784 7 1	37,267 8 10	5,000 0 0	32,267 8 10
Bankruptcy Unclaimed Dividend Fund (Act No. 25, 1895)	00,000 0 0		20,000 0 0		20,000 0 0
Tormulouv Trabese over a state the state of		20 000 0 0	40,000 0 0	20,000 0 0	20,000 0 0
	20,000 0 0	325 17 9	7,341 16 4		7,341 16 4
Testamentary and Trust Fund (Perpetual and Permanent Trustee Companies' Acts)	7,015 18 7		7,311 10 4 7,287 12 7		7,287 12 7
	7,287 12 7	2 0 0 5 9 7		3,839 0 5	4,351 0 11
Unclaimed Moneys	4,264 12 9	3.925 8 7	8,190 1 4	0,000 0 0	1,001 0 11
	0 100 001 0 0	EOF 800 5 1	0 777 690 14 7	1,196,734 16 0	8,580,945 18 7
Carried forward	£ 9,180,294 9 6	597,386 5 1	9,777,680 14 7	1,190,754 10 0	0,000,010 10 1

. *

SPECIAL DEPOSITS ACCOUNT.

STATEMENT OF DEPOSITS AND RE-ISSUES IN THE YEAR ENDED 30TH JUNE. 1942 -continued.

ACCOUNTS.	Credit Balances on 30th June, 1941.	DEPOSITS IN THE YEAR ENDED 30rh JUNE, 1942.	TOTAL.	RE-ISSUES IN THE YEAR ENDED 30TH JUNE, 1942.	Credit Balances on 30th June, 1942.
Brought forward £	£ s. d. 9,180,294 9 6	£ s. d. 597,386 5 1	£ s. d. 9,777,680 14 7	£ s. d. 1,196,734 16 0	£ s. d. 8,580,945 18 7
The Dame Eadith Walker Convalescent Hospital for Men-Constitution and Establish-					
ment Account	28,194 9 11		28,194 9 11	3,535 1 2	24,659 8 9
The Trustees, Executors and Agency Co. Ltd	20,110 0 0	2,801 4 9	22,914 4 9	2,804 4 9	20,110 0 0
The Union Trustee Company of Australia, Limited (Private Act)	20,000 0 0	20,725 0 0	40,725 0 0	20,725 0 0	20,000 0 0
Treasury Fire Risks Account	199,497 16 5	85,086 16 7	284,584 13 0	84,584 13 0	200,000 0 0
War Damage Insurance Collections Account		10,890 1 5	10,890 1 5	9,904 9 7	985 11 10
Workers' Compensation Act No. 15, 1926-Security Deposits	551,298 16 0	144,930 0 0	696,228 16 0	151,470 0 0	544,758 16 0
Industrial Undertakings Act (No. 22, 1912)-					
Craven and Gloucester Sawmills and Hewn Timber Supply Works	357 2 0	588	362 10 8		362 10 8
Murrumbidgee Irrigation Areas Working Account	140,627 16 7	196,605 6 4	337,233 2 11	337,233 2 11	
State Brickworks, Homebush, Working Account	$382 \ 16 \ 0$		382-16 0	52 8 2	330 7 10
State Metal Quarries Working Account	27 13 8		27 13 8	04 0 4	27 13 8
State Monier Pipe and Reinforced Concrete Works Working Account	146 16 8		146 16 8		146 16 8
State Motor Garage Working Account	4,678 3 4	24,772 16 5	29,450 19 9	24,253 15 9	5,197 4 0
State Timber Yards and Building Workshops at Uhr's Point	$127 \ 13 \ 5$	25 17 10	153 11 3		153 11 3
Water Conservation and Irrigation Commission Working Account		353,039 15 6	353,039 15 6	162,650 7 2	190,389 8 4
Advances to Public Officers for purchase of Motor Cars Working Account	21,319 10 10	2 052 10 7	05 059 10 5	205 10 11	
Arabitasta' Fund (Asta Nog & 1021 and 20 1024)	8,030 3 2	3,953 19 7	$25,273 \ 10 \ 5$	625 18 11	24,647 11 6
Architects Fund (Acts Nos. 6, 1921, and 29, 1924)	0,000 0 2	1,217 8 9	9,247 11 11	644 18 6	8,602 13 5
Broken Hill Water Supply Administration Act No. 43, 1915	30,267 17 7	141 4 2	30,409 1 9	19,964 6 1	10,444 15 8
Building Construction Branch Working Account	4,492 15 2		4,492 15 2	4,450 0 0	42 15 2
Bungendore-Captains Flat Railway Agreement Ratification Act, 1937 - Transactions				1,100 0 0	12 10 1
under Clause 6 (E) of Agreement Account	1,611 0 11	2,032 9 7	3,643 10 6	2,920 7 10	723 2 8
Centenary Park Land Sales Account Act No. 23, 1904	100 0 0		100 0 0		100 0 0
Coal Mine Workers' Pensions Fund		251,357 13 7	$\begin{array}{rrrrrrrrrrrrrrrrrrrrrrrrrrrrrrrrrrrr$	169 677 1 7	100 0 0
Oil Shale Mine Workers' Pensions Fund		980 3 6	201,507 15 7 980 3 6	$ \begin{array}{rrrrrrrrrrrrrrrrrrrrrrrrrrrrrrrrrrrr$	82,680 9 0 611 0 1
Commonwealth Government Advances to Settlers, Act 1923, for supply of Wire			000 0	903 9 9	011 0 1
Netting to New South Wales Settlers	695 6 6	774 19 3	1,470 5 9	1,027 18 10	442 6 11
Commonwealth Immigration Account	590 8 9	43 10 0	633 18 9	1,021 10 10 195 3 1	438 15 8
					100 10 0
Carried forward f	10,212,850 16 5	1,696,773 1 0	11 000 699 17 5	9 109 999 10 0	0.710.000.17
	10,212,000 10 0	1,000,110 1 0	11,909,623 17 5	2,192,822 19 9	9,716,800 17 8

SPECIAL DEPOSITS ACCOUNT. STATEMENT OF DEPOSITS AND RE-ISSUES IN THE YEAR ENDED 30TH JUNE, 1942-continued.

ACCOUNTS.	CREDIT BALANCES ON 30TH JUNE, 1941.	DEPOSITS IN THE YEAR ENDED 30TH JUNE, 1942.	Total.	RE-ISSUES IN THE YEAR ENDED 30TH JUNE, 1942.	CREDIT BALANCES ON 30TH JUNE, 1942.
Brought forward f	£ s. d. 10,212,850 16 5	£ s. d. 1,696,773 1 0	f s. d. 11,909,623 17 5	£ s. d. 2,192,822 19 9	£ s. d. 9,716,800 17 8
Commonwealth Territory Trust AccountCountry Main Roads FundCounty of Cumberland Main Roads FundDevelopmental Roads FundDepartment of Education—Purchase of Text Books Working AccountDepartment of Education Physical Education Equipment Working AccountDiamond Drills Working AccountDried Fruits Board	00 10 5	$\begin{array}{rrrrrrrrrrrrrrrrrrrrrrrrrrrrrrrrrrrr$	$\begin{array}{rrrrrrrrrrrrrrrrrrrrrrrrrrrrrrrrrrrr$	$\begin{array}{rrrrrrrrrrrrrrrrrrrrrrrrrrrrrrrrrrrr$	$\begin{array}{rrrrrrrrrrrrrrrrrrrrrrrrrrrrrrrrrrrr$
Flour Acquisition Act, No. 10, 1931	775 9 5	$\begin{array}{rrrrrrrrrrrrrrrrrrrrrrrrrrrrrrrrrrrr$	$\begin{array}{rrrrrrrrrrrrrrrrrrrrrrrrrrrrrrrrrrrr$	190,210 7 10	$\begin{array}{rrrrrrrrrrrrrrrrrrrrrrrrrrrrrrrrrrrr$
Gas Producer Units—Advance for Purchase—Working Account Government Dockyard and Newcastle Workshops Store Advance and Working Account Government Printing Office Working Account and Stores Advance Account Government Railways Superannuation Account (Act No. 30, 1912) Government Stores Department Working Account	$\begin{array}{rrrrrrrrrrrrrrrrrrrrrrrrrrrrrrrrrrrr$	$\begin{array}{rrrrrrrrrrrrrrrrrrrrrrrrrrrrrrrrrrrr$	$\begin{array}{rrrrrrrrrrrrrrrrrrrrrrrrrrrrrrrrrrrr$	$\begin{array}{rrrrrrrrrrrrrrrrrrrrrrrrrrrrrrrrrrrr$	$\begin{array}{rrrrrrrrrrrrrrrrrrrrrrrrrrrrrrrrrrrr$
Homes for Unemployed Account (Act No. 4, 1934)	4,220 17 11	$\begin{array}{rrrrrrrrrrrrrrrrrrrrrrrrrrrrrrrrrrrr$	$\begin{array}{rrrrrrrrrrrrrrrrrrrrrrrrrrrrrrrrrrrr$	$\begin{array}{rrrrrrrrrrrrrrrrrrrrrrrrrrrrrrrrrrrr$	
Junee Water Supply Account (Acts Nos. 59, 1915, and 37, 1927) Junee Water Supply Renewal Account		$\begin{array}{rrrr} 44,708 & 2 & 10 \\ 4,025 & 8 & 11 \end{array}$	$\begin{array}{rrrrrrrrrrrrrrrrrrrrrrrrrrrrrrrrrrrr$	25,167 8 4	$\begin{array}{cccccccccccccccccccccccccccccccccccc$
Main Roads Account (Acts Nos. 24, 1924, and 51, 1927) <th< td=""><td>$\begin{array}{cccccccccccccccccccccccccccccccccccc$</td><td>$\begin{array}{rrrrrrrrrrrrrrrrrrrrrrrrrrrrrrrrrrrr$</td><td>2,026,872 13 11 10,661 16 10</td><td>$\begin{array}{rrrrrrrrrrrrrrrrrrrrrrrrrrrrrrrrrrrr$</td><td>$\begin{array}{rrrrrrrrrrrrrrrrrrrrrrrrrrrrrrrrrrrr$</td></th<>	$\begin{array}{cccccccccccccccccccccccccccccccccccc$	$\begin{array}{rrrrrrrrrrrrrrrrrrrrrrrrrrrrrrrrrrrr$	2,026,872 13 11 10,661 16 10	$\begin{array}{rrrrrrrrrrrrrrrrrrrrrrrrrrrrrrrrrrrr$	$\begin{array}{rrrrrrrrrrrrrrrrrrrrrrrrrrrrrrrrrrrr$
National Emergency Services-Working Account		5,910 15 9	5,910 15 9	427 16 3	5,482 19 6
Porice Superannuation and Reward Fund (Act No. 28, 1906)PoundagePrickly Pear Destruction Fund (Act No. 31, 1924)Public Instruction Furniture Workshops—Working AccountPublic Vehicles AccountProducer Gas from Charcoal Working Account	$\begin{array}{rrrrrrrrrrrrrrrrrrrrrrrrrrrrrrrrrrrr$	$\begin{array}{rrrrrrrrrrrrrrrrrrrrrrrrrrrrrrrrrrrr$	$\begin{array}{rrrrrrrrrrrrrrrrrrrrrrrrrrrrrrrrrrrr$	$\begin{array}{rrrrrrrrrrrrrrrrrrrrrrrrrrrrrrrrrrrr$	$\begin{array}{rrrrrrrrrrrrrrrrrrrrrrrrrrrrrrrrrrrr$
Carried forward £	11,409,302 17 3	13,037,077 12 1	24,446,380 9 4	12,961,699 9 2	11,484,681 0 2

ACCOUNTS. Brought forward f Department of Works and Local Government— Bethungra Water Supply Account	CREDIT BALANCES ON 30TH JUNE, 1941. £ s. d. 11,409,302 17 3 306 16 0 50,861 18 0	Deposits in the Year ended 30th June, 1942. £ s. d. 13,037,077 12 1 317 10 2	TOTAL. £ s. d. 24,446,380 9 4	RE-ISSUES IN THE YEAR ENDED 30TH JUNE, 1942. £ s. d. 12,961,699 9 2	CREDIT BALANCES ON 30TH JUNE, 1942. £ s. d. 11,484,681 0 2
Department of Works and Local Government— Bethungra Water Supply Account	$\begin{array}{rrrrrrrrrrrrrrrrrrrrrrrrrrrrrrrrrrrr$	13,037,077 12 1			
Bethungra Water Supply Account	50,861 18 0	317 10 2			
Bethungra Water Supply Account	50,861 18 0	317 10 2	A CARLES & REAL AND A CARLES		
	50,861 18 0	317 10 21			
*Burrinjuck Electricity Supply Working Account (Act No. 17, 1929)			$624 \ 6 \ 2$	460 0 2	164 6 0
DUITINIUCK DIECTICITY SUDDIV-Renewal Reserve Account	015 105 F 10 1	224,096 1 4	274,957 19 4	220,664 14 9	54,293 4 7
1 Uoal Sulpments at Port Kembla Working Account	245,105 5 10	79,374 9 2	324,479 15 0	40,166 11 11	284,313 3 1
Dyke End Worksnop Working Account	6,718 5 9	65,825 19 4	72,544 5 1	64,479 3 11	8,065 1 2
Government Engineering and Shiphuilding Undertaking Working Account	7,508 12 10	57,397 11 1	64,906 3 11	64,906 3 11	
Leichnardt Store Depot Working Account	1.970 6 7	149,573 10 3	149,573 10 3	65,044 4 3	84,529 6 0
1 1010 Membra Electricity Supply Working Account (Act No 18 1090)	1,379 6 7	20,059 2 1	21,438 8 8	20,782 5 8	656 3 0
I ort Membra Electricity Supply—Renewal Reserve Account	9,990 7 8	201,157 18 5	211,148 6 1	198,311 10 10	12,836 15 3
Tore Remote fraulage and Shipment Kenewal and Reserve Account	254,328 17 11	133,622 13 10	387,951 11 9	76,203 3 10	311,748 7 11
Fublic Works and Railway Construction Stores Advance Account	30,202 3 9	30,717 14 11	60,919 18 8	28,935 2 3	31,984 16 5
Fublic Works Department Testing Branch Working Account	$\begin{array}{cccccccccccccccccccccccccccccccccccc$	203,185 11 10	218,309 5 4	176,620 19 0	41,688 6 4
I uplic works Department Working Account	1,861 1 11	12,987 17 3	14,101 1 2	10,514 16 6	3,586 4 8
South-west lablelands Water Supply Working Expenses Account	1,788 15 11	119,008 5 0	120,869 6 11	117,376 11 4	3,492 15 7
South-west Tablelands Water Supply Renewal Reserve Account	24,167 15 8	62,319 8 5	64,108 4 4	64,079 15 9	28 8 7
I alloo rower Station Working Expenses Account	9,606 17 0	38,622 4 9	62,790 0 5	30,000 0 0	32,790 0 5
Registration of Urchards and Nurseries (Plant Diseases Act No. 38 1094)	6,449 1 6	39,264 4 1	48,871 1 1	41,742 11 7	7,128 9 6
I mener to medessibous farmers and Graziers' Working Canital Account	395 11 6	414 18 8	6,864 0 2	1,072 2 5	5,791 17 9
Resumed Properties Working Account	1,790 6 0	910 17 0	395 11 6		395 11 6
Revenue Suspense Account	104,731 7 4	219 17 9	2,010 3 9	243 18 0	1,766 5 9
State Coal Mine Working Account	26,380 3 5	1,467,146 5 4	1,571,877 12 8	1,569,705 19 3	2,171 13 5
State Controller of Salvage Working Account	1,734 17 7	241,495 2 5	267,875 5 10	249,086 18 3	18,788 7 7
State Lotteries Account	66,458 8 0	18,866 17 3	20,601 14 10	14,023 5 9	6,578 9 1
State Superannuation Board Account	260,159 7 9	$\begin{array}{cccccccccccccccccccccccccccccccccccc$	2,238,028 9 3	2,166,800 0 0	71,228 9 3
Sydney Technical Education District Fund			1,210,545 14 2	1,205,828 14 5	4,716 19 9
Newcastle Technical Education District Fund	••••••		10,000 0 0	10,000 0 0	
Technical Education Board Fund	*************		10,000 0 0	10,000 0 0	
Sydney Harbour Bridge Account	15,091 10 3	$\begin{array}{cccccccccccccccccccccccccccccccccccc$	10,000 0 0	10,000 0 0	
Swine Compensation Fund (Act No. 36, 1928)	12,712 15 2	$\begin{array}{cccccccccccccccccccccccccccccccccccc$	321,039 2 9	319,273 18 6	1,765 4 3
The Compensation Fund (Liquor Amendment Act. No. 42, 1919)	300,495 0 0	135 13 4	38,645 6 9	19,194 0 10	19,451 5 11
The Falkiner Scholarship Fund	529 6 1		300,630 13 4	9,716 4 7	290,914 8 9
The Hospital Fund (Act No. 8, 1929)	201,054 4 1	243 18 0	773 4 1	108 4 2	664 19 11
Wild Dog Destruction Fund (Act No. 17, 1921)	6,700 7 3	2,091,174 1 10 6,851 14 0	2,292,228 5 11	1,958,385 0 5	333,843 5 6
Wire Netting Working Capital Account	44,396 19 8	22,296 17 4	13,552 1 3	6,941 2 8	6,610 18 7
	11,000 10 0	22,230 11 4	66,693 17 0	3,309 17 5	63,383 19 7
Carried forward £	13,118,445 5 1	21,807,289 11 8	34 095 794 10 0	01 705 050 11	
* These Accounts are to be amalgamated into the "So			34,925,734 16 9	21,735,676 11 6	13,190,058 5 3

SPECIAL DEPOSITS ACCOUNT. STATEMENT OF DEPOSITS AND RE-ISSUES IN THE YEAR ENDED 30TH JUNE, 1942-continued.

• These Accounts are to be amalgamated into the "Southern Electricity Supply Working Account," as on and from 1st July, 1942. † These Accounts are to be amalgamated into the "Southern Electricity Depreciation Reserve Account," as on and from 1st July, 1942.

*10543-H

SPECIAL DEPOSITS ACCOUNT.

STATEMENT OF DEPOSITS AND RE-ISSUES IN THE YEAR ENDED 30TH JUNE, 1942--continued.

	ACCOUN	TS.					CREDIT BALANCES ON 30TH JUNE, 1941.	DEPOSITS IN YEAR ENDED 30TH JUNE, 1942.	Total.	RE-ISSUES IN YEAR ENDED 30TH JUNE, 1942.	CREDIT BALANCES ON 30TH JUNE, 1942.
	Brought	forward				£	£ s. d. 13,118,445 5 1	£ s. d. 21,807,289 11 8	£ s. d. 34,925,734 16 9	£ s. d. 21,735,676 11 6	£ s. č 13,190,058 5
Sundry Security Deposit and T Compensation for Surface I Deposits under Mining Acts Agriculture Department Depose Government Railways Depa Government Stores Department Public Works Department I Lands Department Stamp S Public Instruction—Deposit Tender Board Deposit Trust Water Conservation and Deposits Public Works Department S Sundry Persons Securities Commonwealth Government Act	Damage posits on Ten sits on Tender artment Deposits Deposits on T Suspense No. ts on Tenders t Irrigation Security Depo	 ders rs soits on T enders 2 Commission posit Trust	enders lers		••• •••	 ecurity	$\begin{array}{rrrrrrrrrrrrrrrrrrrrrrrrrrrrrrrrrrrr$	$\begin{array}{cccccccccccccccccccccccccccccccccccc$	$\begin{array}{cccccccccccccccccccccccccccccccccccc$	$\begin{array}{cccccccccccccccccccccccccccccccccccc$	$\begin{array}{c} 275 \ 15 \\ 668 \ 8 \\ 401 \ 11 \\ 28 \ 19 \\ 45,160 \ 0 \\ 4,300 \ 0 \\ 1,090 \ 0 \\ 15,118 \ 9 \\ 167 \ 9 \\ 19,518 \ 19 \\ 1,301 \ 11 \\ 11,251 \ 16 \ 1 \\ 39,383 \ 0 \end{array}$
Programme Sundry Deposits Accounts	••••	•••			••• •••	•••	2 504 557 19 9	$\begin{array}{cccccccc} 1,408,000 & 0 & 0 \\ 9,023,172 & 8 & 11 \end{array}$	$\begin{array}{rrrrrrrrrrrrrrrrrrrrrrrrrrrrrrrrrrrr$	8,614,424 15 7	1,408,000 0 3,003,305 5
	TOTALS					.£	15,873,031 7 10	32,315,237 17 0	48,188,269 4 10	30,448,239 12 6	*17,740,029 12
heTreasury, New South Wales,							* See page 216.				
	gust, 1942.		17	ndor S		K. W	EIR, aptroller of Accounts.	Н.	T. THOMPSON, Accountant.	W	J. McKELL, Treasurer.

Statement E.

TRUST MONEYS (INSOLVENT' ESTATES) DEPOSIT ACCOUNT.

STATEMENT of TRUST MONEYS (Insolvent Estates) deposited in the TREASURY, and of the RE-ISSUES in the Year ended 30th June, 1942.

				and 00011 0 uno, 1012.	
OFFICER DEPOSITING.	CREDIT BALANCE ON 30TH JUNE, 1941.	Deposits in the Year ended 30th June, 1942.	Total.	RE-ISSUES IN THE YEAR ENDED 30TH JUNE, 1942.	CREDIT BALANCE ON 30TH JUNE, 1942.
Official Assignee in Insolvency—	£ s. d.	£ s. d.	£s.d.	£ s. d.	£ s. d.
A. E. Campbell	. 7,287 12 7	•••••	7,287 12 7	••••••	7,287 12 7
Тотаls (see page 98) е. £	7,287 12 7		7,287 12 7		7,287 12 7
M. K. WEIR, Under-Secretary and Comptroller of Accounts. The Treasury, New South Wales, Sydney, 11th August, 1942.	T. THOMPSON, Accountant.		ĺ	W. J.	McKELL, Treasurer.

Sydney, 11th August, 1942.

No. 3. SPECIAL ACCOUNTS.

STATEMENT of RECEIPTS and PAYMENTS in the Year ended 30th June, 1942.

	ACC	DUNT	S.			•			CREDIT BALANCES ON 30TH JUNE, 1941.	RECEIPTS IN THE YEAR ENDED 30TH JUNE, 1942.	Total.	PAYMENTS IN THE YEAR ENDED 30TH JUNE, 1942.	CREDIT BALANCES ON 30TH JUNE, 1942.
								•					
Colonial Treasurer's									£ s. d.	£́s. d.	£s.d.	£ s. d.	£ s. d.
Master in Equity Account			•••		***	•••	•••		72,989 4 3	37,668 11 11	110,657 16 2	41,486 15 1	69,171 1 1
Master in Lunacy Account	•		***	***		•••	•••		36,798 5 0	242,847 19 5	279,646 4 5	257,678 13 0	21,967 11 5
Public Trustee Account		5-9-0			68	•••	•••	•••	434,690 17 4	1,412,772 8 1	1,847,463 5 5	1,473,164 3 8	374,299 1 9
Prothonotary Account		•••			•••		•••		10,974 8 11	59,006 12 7	69,981 1 6	62,172 12 2	7,808 9 4
Registrar of Probates Account 🕳	•	•••			***	•••			150 0 0	100 0 0	250 0 0	100 0 0	150 0 0
Т	OTAL	s			***			£	555,602 15 6	1,752,395 12 0	2,307,998 7 6	1,834,602 3 11	*473,396 3 7
M. K. WEIR, Under-Secretary and Comptrol The Treasury, New South Wales,	ller o	f Acco	ounts.			·			* See page 216. H. T. THOMPSON, Accounts	nt.	· ·	W	J. McKELL, Treasurer.

No. 4.

THE CLOSER SETTLEMENT ACCOUNT.

ACCOUNT CURRENT

ÓF

RECEIPTS AND PAYMENTS

IN THE

YEAR ENDED 30TH JUNE, 1942.

106			107	
	Toon	No,	4.	
Dr. CJ	LOSEI RRENT 0	R SETTLE	MENT ACCOUNT. PAYMENTS in the Year ended 30th June, 1942.	Cr.
	DUNT.	Total.	PARTICULARS OF PAYMENTS.	TOTAL.
£	s. d.	£ s. d,		£ s, d.
To Receipts :-			By Payments :	
Repayment to credit of the undermentioned Votes-Previous years-				
To Provide for Administration Expenses in connection with Closer Settlement (Including Printing and Advertising)—further sum— Act No. 40, 1940		2 12 5	To provide for Advances to assist Soldier Settlers under the Returned Soldiers' Settlement Act, No. 21, 1916—further sum—Act No. 21, 1939	116 14 4
			To provide for the cost of Subdivision, Maintenance, Improvement, and disposal (including re-disposal) of land acquired for Closer Settlement under the Closer Settlement Acts, the Crown Lands Consolidation Act, 1913, and the Returned Soldiers' Settlement Act, 1916, and the cost of works in connection therewith, and other expenses incidental thereto further sum—Act No. 21, 1939	2,358 14 3
			To provide for Administrative Expenses in connection with Closer Settlement (including Printing and Advertising)-further sum-Act No. 40, 1940 Act No. 46, 1941	$\begin{array}{cccccccccccccccccccccccccccccccccccc$
			Contribution to Sinking Fund in respect of Loans raised and Debentures issued under the Closer Settlement Acts	68,781 13 5
	33 5 10 06 8 5	474,856 17 5	Fire Insurance Premiums in respect of improvements erected on lands acquired, or in course of acquisition under the Closer Settlement Acts or Crown Lands Consolidation Act, 1913, or otherwise for disposal under the Closer Settlement Acts, or the Returned Soldiers' Settlement Act, 1916, whether such lands have been or are so disposed of or not	2,781 19 5
Repayments in terms of Section 3 of Crown Lands and Closer Settlement (Amendment) Act No. 29, 1938		4,209 10 6	Recoup (under section 6, subsection 2, of Closer Settlement Fund Act, 1928) to the Consolidated Revenue Fund of Interest charged on loans raised	420,055 0 0
Fees under Real Property Act		118 10 11	Under Real Property Act	$467 \ 14 \ 6$
Total	£	479,187 11 3	Total £	515,434 2 11
" Balance on 30th June, 1942, carried forward		*543,121 18 4	"Balance on 30th June, 1941, brought forward £	506,875 6 8
Тотаl	£	1,022,309 9 7	TOTAL	1,022,309 9 7
* See page 218.			W. J.	McKELL,

M. K. WEIR, Under-Secretary and Comptroller of Accounts,


The Treasury, New South Wales, Sydney, 11th August, 1942.

REFER CERTIFY that the above Account represents the actual receipts and expenditure of the Treasurer on account of the Closer Settlement Account during the year ended 30th June, 1942, and is in accordance with the requirements of the Audit Act, 1902, Section 58.

Given under my hand this 22nd day of September, 1912.

W. J. McKELL, Treasurer.

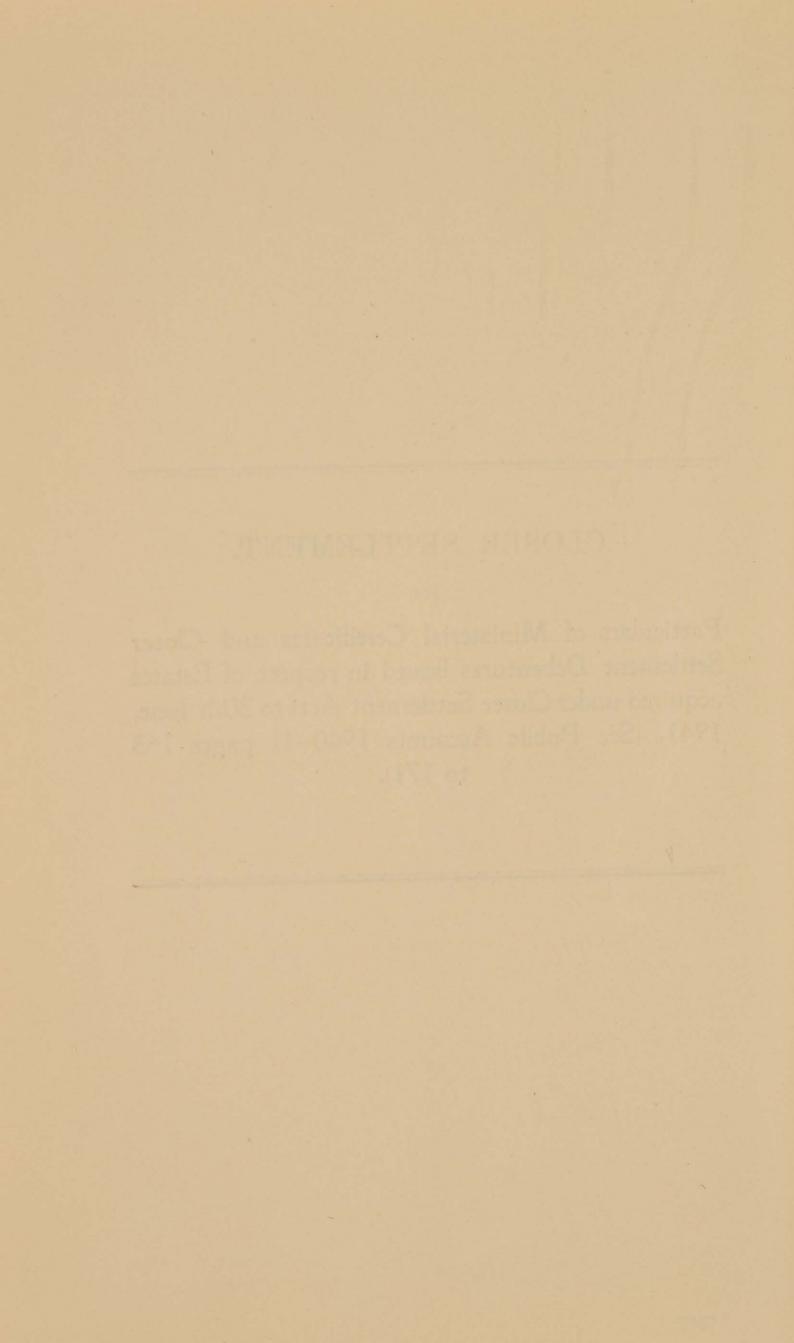
E. H. SWIFT, Auditor-General,



CLOSER SETTLEMENT.

FOR

Particulars of Ministerial Certificates and Closer Settlement Debentures issued in respect of Estates acquired under Closer Settlement Acts to 30th June, 1941, (See Public Accounts 1940–41 pages 163 to 171).



No. 5.

111

THE GENERAL LOAN ACCOUNT

ACCOUNT CURRENT

OF

RECEIPTS AND PAYMENTS

IN THE YEAR ENDED 30TH JUNE, 1942.

t.

112

GENERAL LOAN ACCOUNT CURRENT of RECEIPTS and Dr. PARTICULARS OF RECEIPTS. AMOUNT. TOTAL. To Repayments to Credit of the undermentioned Votes, previous years, viz. :-£ s. d. £ s. d. MINISTER FOR PUBLIC HEALTH-Metropolitan Meat Industry Commissioner-Erection of Cold Storage Accommodation—Act No. 9, 1942 25,000 0 0 Total, Minister for Public Health 25,000 0 0 CHIEF SECRETARY-TREASURER-TREASURER-To provide for Relief of Unemployment-(Amount to be carried to Special Deposits Account)-Unemployment Relief Fund-Act No. 40, 1932 124,870 7 3 Act No. 22, 1933 3,100 0 9 ... Act No. 53, 1934 2,098 10 6 ... Act No. 56, 1935 564 14 7 Act No. 53, 1936 1,768 17 7 132,402 10 8 To provide for Relief of Unemployment (Christmas Relief)-Act No. 40, 1932 3,405 17 4 Loans to Shire and Municipal Councils for Public Works (to be repaid)-Act 12,416 15 7 ********** 9 6 7 Rural Bank of New South Wales, Government Agency Department-Rural Industries Agency—Act No. 56, 1935 75,000 0 0 Farmers' Relief Agency-Act No. 53, 1936 85,000 0 0 160,000 0 0 Sydney Harbour Trust-Towards Construction of Works generally, and for the Improvement of the Port-further sum-Act No. 16, 1909 2,750 0 0 Act No. 43, 1910 87 13 3 Act No. 25, 1911 3,320 8 0 Act No. 56, 1915 10,070 12 0 Act No. 22, 1923 80 0 0 Act No. 22, 1924 23 2 3 ... Act No. 48, 1927 ----210 7 10 ... Act No. 1, 1928 221 13 7 Act No. 53, 1934 108 18 10 16,872 15 9 Darling Harbour Resumptions-Act No. 10, 1900 25 5 3 Total, Treasurer 325,132 11 2 £ DEPARTMENT OF RAILWAYS-Railways-Railways-Rolling Stock-Act 39 Victoria No. 18 4,037 17 3 Rolling Stock, to meet additional Traffic Requirements, including Equip ment of New Lines, Additions to Railway Lines, Stations and Buildings, and for other purposes, and towards equipment of Refreshment Rooms-Act No. 7, 1917 1,320 9 0 Act No. 27, 1919 79 6 10 Act No. 27, 1920 295 9 4 Act No. 18, 1922 26 0 0 *** ... Act No. 22, 1923 43 7 6 *** Railways-carried forward 5,802 9 11 350,132 11 2 Carried forward

PAYMENTS in the Year ended 30th June, 194

PARTICULARS OF PAYN

By Payments on account of the undermentioned.

MINISTER FOR PUBLIC HEALTH-

Subsidised Hospitals - New Buildings, Im Equipment and Furnishings-further sur Metropolitan Meat Industry Commissionercommodation—Act No. 9, 1942 ...

Total, Minister for Pub.

CHIEF SECRETARY-

Aborigines Welfare Board-

New Buildings-Improvements and Addition

Total, Chief Secretary

Maritime Services Board of New South Wales Sydney Harbour Section-Towards Construction of Works Generally the Port-further sum-Act No. 47, 1940 Act No. 9, 1942

Resumed Properties Department-Improvement of Observatory Hill Resumed Dwellings, &c.-Act No. 22, 1923 ...

Total, Treasurer ...

DEPARTMENT OF RAILWAYS-

Rolling-stock, to meet Additional Traffic Red ment of New Lines, Additions to Railway I and for other purposes, and towards Rooms-Further sum-

> Act No. 47, 1940

Act No. 9, 1942

Railways-carried forwa

... ...

Carried forward

1	6
	100
- H	 • >
	-

42.		Cr.
MENTS.	AMOUNT.	TOTAL.
Services, viz. :—	£ s. d.	£ s. d.
mprovements, Additions, New m—Act No. 47, 1940] —Erection of Cold Storage Ac		93,520 8 8
··· ·· ·· ·· ·· ··		
olic Health	£	240,020 8 8
	Per sa an	
ns—Act No. 9, 1942		1,726 9 10
		1,726 9 10
		The second second
	and the second	an gunnes k
	-	
3		
and for the Improvement of		
···· ··· ··· ··· ···	17 100 0 0	79,200 0 0
ed Area, Erection of Shops,		202 15 11
	••••••	203 15 11
£		79,403 15 11
quirements, including Equip- Lines, Stations, and Buildings, Equipment of Refreshment		
··· ··· ··· ··· ···	841,018 1 1	
	725,531 18 11	
ard £	1,566,550 0 0	
£	••••••	321,150 14 5

Dr.

GENERAL LOAN ACCOUNT CURRENT of RECEIPTS a

Dr. GENERAL LOAN ACCOUNT	T CURRENT of	RECEIPTS and	PAYMENTS in the Year ended 30th June, 19
PARTICULARS OF RECEIPTS.	Amount.	TOTAL.	PARTICULARS
To Repayments to Credit of the undermentioned Votes, previous years-continued.	£ s. d.	£ s. d.	By Payments on account of the undermentioned
Brought forward f	••••••	350,132 11 2	Brought forward
DEPARTMENT OF RAILWAYS—continued.			DEPARTMENT OF RAILWAYS-continued.
Brought forward £	5,802 9 11	A Busher B	Diffiction of trainward-commuted.
Railways—continued.			Brought forward
Rolling-stock, to meet Additional Traffic Requirements, including Equipment of New Lines, Additions to Railway Lines, Stations, and Buildings, and		Carl Bridge Contraction	I The second sec
for other purposes, and towards Equipment of Refreshment Rooms-			a contraction of the second seco
Further sum—continued.			
Act No. 22, 1924			
Act No. 52, 1920		DESCRIPTION STREET	
Act No. 40, 1932	531 10 8		
Act No. 53, 1934			
Act No. 56, 1935	1 0-0 10 0	and the state of the	
Act No. 40, 1937	00.000 10 0		
Act No. 33, 1938	1,323 13 6		
Act No. 34, 1939			
Act No. 47, 1940 Additional Rolling Stock, Act 40, Victoria No. 12		A TRACK SCO	/
Electrification of Railway Lines-Act No. 22, 1923	10 - 0		
Act No. 25, 1926	157 0 0		
Additions, Alterations and Improvements to Roads, Stations and Buildings and for other purposes, including purchase of land required for			
extending works—Act 53 Victoria, No. 23			
Act 54 Victoria, No. 33	52 0 0		
Additions, Alterations and Improvements to Roads, Stations and Buildings			
and for other purposes including purchase of Land required for ex- tending Works; also for providing Safety Appliances-			
Act 55, Victoria No. 35	26 13 5		
Additions to Railway Lines, Stations, Buildings, Workshops; for Rolling	-0 10 0		
Stock, and for other purposes including Safety Appliances-			
Act No. 36, 1898 Additions to Railway Lines, Stations, Buildings, Workshops and for	55 13 11		
other purposes—Act No. 60, 1900	348 14 6	200	
Additions to Railway Lines, Stations, and Buildings, and for other			
purposes including Duplication of Lines-Act No. 16, 1909	$996 \ 13 \ 5$		
Additions to Railway Lines, Stations and Buildings and for other purposes— Act No. 43, 1910	0 1107 10 0		
Act No. 25, 1910	001 11 0	A Stand West	
Act No. 57, 1912	1 0 - 1 1 - 1		
Act No. 5, 1914			
Act No. 56, 1915	$\begin{array}{cccccccccccccccccccccccccccccccccccc$		
Duplication of Lines-	100 0 0	24 31 32 42	Duplication of Lines-
Act No. 25, 1918	435 0 0		Act No. 9, 1942
Act No. 27, 1920	97 10 6	and second and	
Act No. 22, 1925	$\begin{array}{cccccccccccccccccccccccccccccccccccc$		
Act No, 25, 1926	1,144 4 11		
Railway Construction— Extension of the Great Northern Line—Act 29 Victoria No. 23	10 0 0	531,354 14 6	
Great Western Line from Penrith towards Bathurst-Act 25 Victoria No. 19	$\begin{array}{cccc} 10 & 0 & 0 \\ 111 & 10 & 2 \end{array}$		
Great Southern Railway to Goulburn-Act 25 Victoria No. 19	258 7 8		Railway Construction-
Completion of Lines already santioned—Act 35 Victoria No. 5	1,294 4 0		
For the Construction of a Line from Murrurundi to Tamworth-Act 36 Victoria No. 17	50.10.0		Sathal 14 C H F
Orange to Wellington 56 miles—Act 40 Victoria No. 12	$53 12 2 \\ 35 17 5$	THE STREET	Sutherland to Cronulla Railway-further sum- Act No. 47, 1940
Tamworth to District of Armidale, Great Northern Line 75 miles-Act 40	00 11 0		
Victoria No. 12	34 16 1		Sandy Hollow to Maryvale and Reconditioning
Railway Works-Extension to Bathurst and Goulburn-Act 31 Victoria 11 Wellington to Dubbo, including Bridge over Macquarie River, 30 miles-	32 0 0		block to Sandy Hollow—further sum
Act 40 Victoria No. 12	37 11 8	A. Carlos	Act No. 47, 1940
Wallerawang to Mudgee—Act 43 Victoria No. 11	20 0 0		Act No. 9, 1942
Goulburn to Cooma—Act 44 Victoria No. 28	25 0 0	man of the local sectors and	
Cootamundra to Gundagai—Act 44 victoria No. 28	136 5 4		City Electric Railway-further sum-Act No. 53
Railway Construction—carried forward £	2,049 4 6		Railway Construction-ca
Railways-carried forward f		531,354 14 6	Railways-carried forward
Carried forward £	-	350,132 11 2	and the second of the second s
		000,102 11	Carried forward

115		
ne, 1942—continued.		Cr.
ARS OF PAYMENTS.	AMOUNT.	TOTAL.
tioned Services—continued.	£	£ s. d. 321,150 14 5
ued.		
	£ 1,566,550 0	0
/	a stand	
/		
		and provide the second
		a el controllo la
and the second second second		
	590,325 6 2	
		2,156,875 6 2
sum—		
··· ··· ··· ···	5,800 0 0	
tioning of existing line, Muswell-		
	114,479 4 2	
	77,520 15 10	
No. 53, 1936	6,000 0 0	
on-carried forward £	203,800 0 0	
forward £		2,156,875 6 2
£		321,150 14 5
	and the second se	

116

110 D- CENEDAL LOAN ACCOUNT	OTTODENT of	DECEIDES -	
Dr. GENERAL LOAN ACCOUNT	1949404.0111.2.73	- algert yp	PAYMENTS in the Year ended 30th June, 1942-
PARTICULARS OF RECEIPTS.	AMOUNT.	TOTAL.	PARTICULARS OF PAYN
To Repayments to Credit of the undermentioned Votes, previous years-contd.	£ s. d.	£ s. d.	By Payments on account of the undermentioned Se
Brought forward £		350,132 11 2	Brought forward
DEPARTMENT OF RAILWAYS—continued.			DEPARTMENT OF RAILWAYS—continued.
Brought forward £	•••••	531,354 14 6	Brought forward
Railway Construction—continued.			Railway Construction—continued.
Brought forward £	2,049 4 6		Brought forward
Sydney to Wollongong and Kiama—Act 44 Victoria No. 28 Homebush to Waratah—Act 44 Victoria No. 28	$\begin{array}{rrrrrrrrrrrrrrrrrrrrrrrrrrrrrrrrrrrr$		
Towards Construction of a Line from North Shore to junction with Southern and Northern Junction Railway—Act 46 Victoria No. 23	225 0 0		
Purchase of Mount Keira Railway Line—Act 53 Victoria No. 23 Orange to Molong, via Borenore, 21 miles; Borenore to Forbes, via Cudal,	50 0 0		
60 miles—Act 48 Victoria No. 26	47 0 0		
miles—Act 48 Victoria No. 26	$\begin{array}{rrrrrrrrrrrrrrrrrrrrrrrrrrrrrrrrrrrr$		
Towards the Construction of a Line of Railway from Marrickville to Burwood Road—Act 54 Victoria No. 33	732 5 6		
Towards the Construction of a Line from Goulburn to Wagga Wagga— Act 36 Victoria No. 17Berrigan to Finley Railway—Act 60 Victoria No. 32	128 0 0		
Tamworth to Manilla Railway—Act 60 Victoria No. 32	$\begin{array}{cccc} 66 & 7 & 7 \\ 11 & 10 & 0 \end{array}$		
Rosehill Railway from Clyde to Carlingford including the Branch Line to the Parramatta River, Timber Wharf at the terminating point of the			
Branch Line, with the loading appliances upon it, Turntable, Land, Stations, Platforms, and Siding Accommodation, and everything provided			
or carried out in connection with the Railway under Bennett and Simpson's Railway Acts—Purchase of (as recommended by the Public Works Committee in their			
Works Committee in their report on the proposed Railway from the terminus of the Rosehill Railway to Dural)—Act No. 36, 1898	140 0 0		
Towards the Improvements of Grades and Curves, further sum—Act No.42, 1899To further Improvements of Grades—Act No. 31, 1904	$\begin{array}{cccc} 115 & 0 & 0 \\ 23 & 3 & 0 \end{array}$		
To further Improvements of Grades—Act No. 31, 1904 Belmore-Chapel-Road Railway—further sum—Act No. 19, 1907 Kyogle to Casino—further sum—Act No. 16, 1909	$\begin{array}{cccccccccccccccccccccccccccccccccccc$		
Towards construction of Flemington to Belmore, and Wardell Road to Glebe Island and Darling Island Railways—Act No. 43, 1910	. 1,236 13 7		
Further sum—Act No. 57, 1912 Act No. 56, 1915	$\begin{array}{cccccccccccccccccccccccccccccccccccc$	in the second second	
Act No. 73, 1916 Land Resumption for Authorised Railways—Act No. 25, 1911	$\begin{array}{cccccccccccccccccccccccccccccccccccc$		
Further sum—Act No. 31, 1914 Act No. 73, 1916	$\begin{array}{cccccccccccccccccccccccccccccccccccc$		
Act No. 7, 1917 Rozelle Bay to Darling Island Railway—Act No. 56, 1915	$\begin{array}{rrrr} 4 & 5 & 0 \\ 360 & 18 & 3 \end{array}$		
Glenreagh to Dorrigo—further sum—Act No. 18, 1922 City and Suburban Railways—Land Resumptions and Costs—	10 2 6		
Act No. 56, 1915 Further sum—Act No. 73, 1916	$\begin{array}{rrrrrrrrrrrrrrrrrrrrrrrrrrrrrrrrrrrr$	and the second second	
City and Suburban Railways and Railways generally-Land Resumptions		articularites.	City and Suburban Railways and Railways Ger
and Costs— Act No. 27, 1919	23 6 8		and Costs—Act No. 40, 1937
Act No. 21, 1921	$\begin{array}{cccccccccccccccccccccccccccccccccccc$	Log Room	1
Act No. 22, 1924	$\begin{array}{cccccccccccccccccccccccccccccccccccc$		
Act No. 1, 1928 <th< td=""><td>$\begin{array}{rrrrrrrrrrrrrrrrrrrrrrrrrrrrrrrrrrrr$</td><td></td><td></td></th<>	$\begin{array}{rrrrrrrrrrrrrrrrrrrrrrrrrrrrrrrrrrrr$		
Act No. 40, 1937	892 18 11	31,071 17 9	
Total, Railways £		562,426 12 3	Total, Railways
Carried forward £	•••••	912,559 3 5	Carried forward

*10543-K

1	17	
+	11	

YME	ENTS.				Амор	NT.		Тота	40	
										_
Servi	ices—co	mtinued	ł.		£	8.	d.	£		d.
		***	• • •	£		••••		321,150	14	5
				£				2,156,875	6	2
	11.		424	4				A south of		
					000 000	0	0			
				£	203,800	0	0			
				/			194			
			/							
		1	/							
		1								
	/									
	/			1			_			
/										
/										
Tomor	allu T	and D	ogu ma d	ion						
····	ally—I	•••			9,150	0	0			
							-			
								212,950	0	0
7.50		•••	***	£		••••		2,369,825	6	2
	•••	•••	•••	£	••••	•	£	2,690,976	0	7

PAYMENTS in the Year ended 30th June, 1942-continued.

PARTICULARS OF RECEIPTS. AMOUNT. Total. To Repayments to Credit of the undermentioned Votes, previous years—contd. £ s. d. £ s. d. £ s. d. By Payments on account of the undermentioned Services—continued. £ s. d. E s. d.	Dr. GENERAL LOAN ACCOL	INT OLIDDENT	of DECEIDING	PAYMENTS in the Year ended 30th June, 1942—continued.		Cr.
To Departments to Carlis of the number scale of the scale memory in the first of the number scale of the number sca				PARTICULARS OF PAYMENTS.	IOUNT.	Total.
DPS-RATESING OF ROAD PERAPPORE AND FRANKPARS- Mailton. 20000 9 5 mailton process 20000 9 5 mailton process 10 plainties of Transver LassAnt No. 50, 100 9,002 14 0 Train Conduction 20000 9 5 mailton process 20000 9 5 mailton process 10 plainties of Transver LassAnt No. 50, 100 9,002 14 0 Train Conduction 20000 9 5 mailton process 2000 9 5 mailton process 10 plainties of Transver LassAnt No. 50, 100 9,002 18 0 Train Combridd Mile Boat Fund- Control Ant No. 50, 100 0,002 19 0 1000 0 0 0,000 0 0 Ant No. 50, 100 0,000 1 0 0,000 0 0 0,000 0 0 0,000 0 0 Control Mile Boats Fund- Control Mile Boats Paid- Control Mile Boats Paid- Mile Mile				By Payments on account of the undermentioned Services—continued. Brought forward f		£ s. d. 2,690,976 0 7
1264.1.0 Department of load Panapet and Texanarys I 200.05 3 6 MAIN ROADS DEPARTMENT- 200.05 3 6 Yes Construction and Honorestim of Main Reads- 200.05 3 6 Schematics 200.05 3 6 Contry of Cambridge Main Reads Fund- 200.05 3 7 Act No. 65, 1282 11 Act No. 65, 1282 11 Contry Main Reads Fund- 211, 14 Act No. 65, 1282 211, 14 Contry Main Reads Fund- 211, 14 Act No. 65, 1282 11 Act No. 65, 1282 11 Contry Main Reads Fund- 211, 14 Act No. 65, 1282 11 Partures and Rever 11 NUNSTER FOR Public Modes 11 Act No. 65, 1282 11 Act No. 65, 1282 11 Act No. 65, 1282 11 <	TRAMWAYS— Additions to Lines, Workshops and Buildings, Duplication of Lines and for other purposes— Act No. 5, 1914 Tramway Construction— Tramways Generally— Act No. 43, 1910 Act No. 5	$23 \ 12 \ 5$		Duplication of Tramway Lines—further sum—Act No. 56, 1935		5,652 18 0
Per proper data base brand- county of Comberdad Main Roads- County of Comberdad Main Roads- add No. 25, 1555 County of Comberdad Main Roads- main Roads- Act No. 2, 1552 County of Comberdad Main Roads- main Roads- Act No. 2, 1552 County of Comberdad Main Roads- main Roads- Act No. 2, 1552 County of Comberdad Main Roads- main Roads- Act No. 2, 1552 County of Comberdad Main Roads- main Roads- Act No. 2, 1552 County of Comberdad Main Roads- main Roads- Act No. 2, 1552 County Main Roads- main Roads- Proper and No. 7, 1562 County Main Roads- main Roads- Proper and Land Statement met Main Norther main- main Roads- No. 7, 152 County Main Roads- Proper and No. 7, 152 County Main Roads- Proper and N		••••••	203,915 8 6			5,652 18 0
Act No. 45, 1927	For Construction and Reconstruction of Main Roads— Subsidies— County of Cumberland Main Roads Fund— Act No. 22, 1925 Act No. 25, 1926 Act No. 48, 1927 Act No. 1, 1928 Act No. 52, 1928 Act No. 52, 1929 Act No. 52, 1928	$\begin{array}{cccccccccccccccccccccccccccccccccccc$		Widening and Construction of Metropolitan Main Roads— 44,00 Further sum—Act No. 34, 1939 44,00 Act No. 9, 1942 6,00 Construction of Strategic Roads—Act No. 9, 1942 6,00 Construction of Strategic Roads—Act No. 9, 1942 6,00 Construction and Reconstruction of Country Main Roads— Further sum—Act No. 47, 1940 32,98	<u>20 0 0</u> 	224,260 0 0
Index, Main Roads Department	Act No. 48, 1927 <td>2,035 7 8 18,539 18 11</td> <td></td> <td>Total, Main Roads Department</td> <td>_</td> <td>301,203 11 3</td>	2,035 7 8 18,539 18 11		Total, Main Roads Department	_	301,203 11 3
Migration-Act No. 22, 1924 71 1 5 Total, Scoretary for Lands 71 1 5 Total, Scoretary for Lands 71 1 5 MINISTER FOR PUBLIC WORKS- 71 1 5 Bridges- Sydney Harbour Bridge-further sum- 2.343 5 8 Act No. 12, 1932 2.343 5 8 Marbours and Rivers- 2.560 16 11 Nexcastle Harbour Improvements, including Wharfage, Shipping, Dredging, and other Plant-further sum- Act No. 40, 1937 Act No. 21, 1921 24 18 8 Act No. 21, 1931 13,327 16 7 Act No. 40, 1937 13,327 16 7 Act No. 40, 1937 13,327 16 7 Act No. 47, 1940 Minister for Public Works-carried forward <td></td> <td></td> <td>62,385 19 4</td> <td>SECRETARY FOR LANDS-</td> <td></td> <td></td>			62,385 19 4	SECRETARY FOR LANDS-		
MINISTER FOR PUBLIC WORKS— Bridges— Bridges— Sydney Harbour Bridge—further sum— Act No. 12, 1932	Migration—Act No. 22, 1924					
Harbours and Rivers— Newcastle Harbour Improvements, including Wharfage, Shipping, Dredging, and other Plant—further sum— Act No. 21, 1921 13,327 16 7 Act No. 22, 1924 301 8 10 Act No. 22, 1924 24 18 8 Act No. 33, 1938 20 0 Act No. 47, 1940 13,352 15 3 Harbours and Rivers—carried forward £ 924 2 10 Harbours and Rivers—carried forward £ 924 2 10 Minister for Public Works—carried forward £ 2,560 16 11 Carried forward £ 1178 931 12 8 Carried forward £	Bridges- Sydney Harbour Bridge-further sum- Act No. 12, 1932		2500 16 11	Harbours and Rivers- Newcastle Harbour Improvements, including Wharfage, Shipping, Dredging, and other Plant-further sum-		
Harbours and Rivers—carried forward \pounds $924 \ 2 \ 10$ Harbours and Rivers—carried forward \pounds Minister for Public Works—carried forward \pounds $2,560 \ 16 \ 11$ $1178 \ 931 \ 12 \ 8$ $Garried forward$ μ μ	Newcastle Harbour Improvements, including Wharfage, Shipping, Dredging, and other Plant—further sum— Act No. 21, 1921 <t< td=""><td>$\begin{array}{cccc} 301 & 8 & 10 \\ 24 & 18 & 8 \\ 2 & 0 & 0 \end{array}$</td><td></td><td>Act No. 47, 1940</td><td></td><td></td></t<>	$\begin{array}{cccc} 301 & 8 & 10 \\ 24 & 18 & 8 \\ 2 & 0 & 0 \end{array}$		Act No. 47, 1940		
Carried forward £ £ £ £			924 2 10	Harbours and Rivers—carried forward £		
	Carried forward f	•••••	1,178,931 12 8	Carried forward £	3,3	339,092 9 10

120			121	
Dr. GENERAL LOAN ACCOUT	NT CURRENT	of RECEIPTS and	PAYMENTS in the Year ended 30th June, 1942—continued.	Cr.
PARTICULARS OF RECEIPTS.	Amount.	TOTAL.	PARTICULARS OF PAYMENTS. AMOUNT	. TOTAL.
To Repayments to Credit of the undermentioned Votes, previous years —continued.	£ s. d.	£ s. d.	E s By Payments on account of the undermentioned Services—continued.	. d. £ s. d.
Brought forward f		1,178,931 12 8	Brought forward £	3,339,092 9 10
				and the line of
MINISTER FOR PUBLIC WORKS—continued.			MINISTER FOR PUBLIC WORKS—continued.	
Brought forward f	•••••	2,560 16 11	Harbours and Rivers—continued.	The American A
Harbours and Rivers—continued. Brought forward f		924 2 10	Brought forward f	13,352 15 3
Port Kembla Harbour Works, including Land—further sum—Act No. 62, 1901			Port Kembla Harbour Improvements—further sum—Act No. 34, 1939 10,475 1 Act No. 47, 1940 47,493 1	
Port Kembla Harbour Improvements—further sum—Act No. 34, 1939 Act No. 47, 1940	$\begin{array}{cccccccccccccccccccccccccccccccccccc$		Coff's Harbour Improvements, Jetty Extension, etc.—further sum—	
Coff's Harbour Improvements, Jetty Extension, etcfurther sum-		5,415 7 10	Act No. 33, 1938 45 1 Act No. 34, 1939 1,328 1	N N
Act No. 34, 1939	Construct strain	$\begin{array}{c ccccccccccccccccccccccccccccccccccc$	Act No. 34, 1939 1,328 1 New Dredging Plant—further sum—Act No. 33, 1938	1,374 12 3
Cook's River Improvements—towards—Act No. 31, 1914	Trading to a	6,867 13 10	Macleay River Improvements—further sum—Act No. 40, 1937	. 136 14 7
		13,861 6 5		74,372 14 5
Public Watering Places Generally-further sum- Act No. 52, 1929 Act No. 52, 1929 Act No. 40, 1932 Water Supplies	$\begin{array}{rrrrrrrrrrrrrrrrrrrrrrrrrrrrrrrrrrrr$	48 15 4	Water Supplies_ Country Towns Water Supplies_further sum_ Act No. 56, 1935	. 11,355 18 6
Sewerage Construction— Metropolitan—Sewerage and Stormwater Channels— Generally—further sum—Act No. 43, 1910		- 219 19 3		
Metropolitan Sewerage and Stormwater Channels—further sum— Act No. 21, 1921 <	1.944 5.11		Sewerage Construction—	
Country Towns Sewerage and Stormwater Channels—further sum— Act No. 27, 1919 Act No. 56, 1935 Mewcastle Sewerage—further sum—		3,099 1 8	Country Towns Sewerage and Stormwater Channels—further sum— Act No, 56, 1935	365 13 5
Newcastle Sewerage Act No. 18, 1922 <th< td=""><td>27 0 0</td><td>175 0 0</td><td></td><td></td></th<>	27 0 0	175 0 0		
		$- \frac{152 \ 0 \ 0}{5,803 \ 9 \ 1}$		11,721 11 1
Minister for Public Works—carried forward	2	22,494 7 0	Minister for Public Works—carried forward £	96.004 6
Carried forward £		1,178,931 12 8	Carried forward £	3,339,092 9 10

122

Dr.

GENERAL LOAN ACCOUNT CURRENT of RECEIPTS and

	PARTICUI	LARS OF RE	ECEIPJ	rs.				Амот	INT.		Тот.	AL.	
								£		d	0	-	
To Repayments —continued.	to Credit of	the underme	ntioned	Votes	s, prev	vious	years		8.	d.	£	8.	•
	Brough	t forward		•••			£				1,178,931	12	2
MINISTER	FOR PUBLIC	WORKS-co	ontinued	₹.				. Argentit.					
	Brough	t forward					£		••••		22,494	7	1
	g s — pitals—New J urther sum—	Buildings, In	nprovei	nents	and .	Additi	ons						
	47, 1940			•••			۰۰۰		••••		0	0	
Imp	als and Asylum provements and	Additions-fr	urther s	sum—		Buildi	ngs,				0		
National Lib	47, 1940 rary Additions- 47, 1940	-further sum	<u> </u>				•••		••••		0		
Extension of Kogarah, Berry, Dar Coonamble Maclean, D	and additions Fernmount, M linghurst, Pam e, Crookwell, Da Marrickville, M iver Heads,	to Public H Iurrumburrah bula, Surry H tysdale, Forbe arsden, Moru Yandarlo, Cu	Building , Pen lills, Til es, Gero ya, Mo umnock	rith, I lpa, Tu gery, J unt D c, Ma	, at B Rylstor imut, A lindera rysdale thoura	roadw ne, So Alexan , Kya e, Tru ,Act	ofala, idria, mba, ndle, 58,						
Public Buildi	ngs Generally— uisition of Sites	-Construction,	Additi				and		•••		18	10	
Act No.	52, 1929 47, 1940					 			$\begin{array}{c} 15\\ 0 \end{array}$				
												16	. 7
	of Wollongong-		hting—							-		12	
	27, 1920 ic Schemes—fu 34, 1939	rther sum	•••		•••	•••		5,315	10	5	264	3	19
Act No.	A CONTRACTOR OF		•••	•••	•••	•••	•••		13	5 6	5,379	19	1
	Power Station	and Transmi	ssion S	ystem-	-Augn	ientati	ion—				0,010	14	T
Act No. Act No.				•••				$59 \\ 1,932$		8			
Yanco Power	Station—Augn Kembla Electri										$1,991 \\ 284 \\ 134$	15	100
Sjuney 1010				1100 1					••••	-	8,054		-
Miscellaneous- Grain Elevat	tors—Towards	construction	of Grai	in Silos	s and	Perma	nent			-			_
	louses—Act No y Improvement		 3, 1938		····	•••	•••	••••••	•••		$\begin{array}{c} 4\\ 450\end{array}$	17 18	
										-	455		-
Special Expendit Roads and Br	ure— idges—further s	sum-Act No.	53, 193	36				1,000	0	0			-
		Act No. Act No.	33, 193	38	•••	•••	•••	2,829 1,017	17	9			
Harbours and	l Rivers-furthe		and the second s					1	12.1	1	4,847	14	8
C T	Wete G		No. 47,		***		••••	179	0	5	180		6
Country Town	ns Water Suppl ns Sewerage—A	ct No. 53, 193	34				•••	••••••	•••		25,499	$\begin{array}{c} 2\\ 7\\ \end{array}$	T CO CH
	Orainage Works nerally—further				, 1940		•••		• • •	-	$51\\14$	$17 \\ 3$	56
	Minor Works-					•••		••••••				7	4
										-	30,913	0	7
		Total, Minis	ter for	Public	Works	3	£		•••		61,966	12	10
	Carried fo	orward					£			1	1,240,898	5	6

YMENTS in the Ye	ar ended 3	Oth Ju	ne, 19	42 — cc	123 ontinued	l.						Cr	
PARTICULARS OF PAYMENTS.									Amount.	TOTAL.			
y Payments on accou	unt of the u	nderme	ntione	d Serv	ices —cc	ontinue	<i>d</i> .		£ s. d.	£	8.	d.	
, ,	Brought							£		3,339,092	9	10	
	Divugit	, 101 // 41	u										
MINISTER FOR I	PUBLIC W	ORKS-	—conti	nued.									
	Brought	t forwar	rd				•••	£	•••••	86,094	6	4	
Public Buildings- Mental Hospitals- sum-	—New Bui	ldings, I	[mprov	vement	ts, and .	Additio	ons—fu	rther					
Act No. 34, 1 Act No. 47, 1									$\begin{array}{rrrrrrrrrrrrrrrrrrrrrrrrrrrrrrrrrrrr$	and and a			
State Hospitals		ns, inclu	uding (v Build			- 5,486	18	0	
Act No. 53, 1	1934				•••	•••		•••	1,781 6 3 5,305 4 5				
Act No. 47, 1			•••				•••			- 7,086	10	8	
National Library Act No. 47, 1 Act No. 9, 19	1940			m— 	 	 	 		$\begin{array}{rrrrrrrrrrrrrrrrrrrrrrrrrrrrrrrrrrrr$	11.900		0	
Public Buildings	Generally-	-Constr	uction,	, Addi	tions, I	mprove	ements,	, and		- 41,369	4	9	
	ion of Sites 1940								$5,493 \ 17 \ 2$ $12,707 \ 16 \ 2$				
Child Welfare-1		nd Erec	ction o	of Bui	ildings,	and A	ddition	ns to		- 18,201			
Building	gs for Acqu	irement	of Sit	es— Λ	ct No. 4	40, 193	57	•••		6,024			
										78,169	4	7	
Electrical-													
Hydro-Electric So Act No. 34, Act No. 47, 1	1939	rther su	ım— 						30,824 12 0 68,366 12 5				
Port Kembla Po				ission	System	-Aug	mentati	ion—		- 99,191	4	5	
further s Act No. 34, 1	sum—				-					10,627	15	5	
Yanco Power Sta		montati	on Act	No 4	17 1940)				2,274			
								•••		73,356		4	
Sydney–Port Ker	neta Electr	icai int	er-con	nectio	n Act N	(0. 9, 1	944	•••					
Miscellaneous— Grain Elevators—	Towards	Constru	etion .	of Gra	in Silo	s and	Perms	anent		185,449	10	3	
Working Further sum-	Houses— —Act No.	47, 1940)							5,266	16	4	
River Murray Cor Act, and Act No. 34, 1	Hydro-Ele	ectric D	evelop	ment-	-furthe	r sum-				13,100	0	0	
Circular Quay Im	provements	s—Act	No. 33	, 1938						2,081	1	6	
For the purpose o 10, 1900—1						umptio	on Act	, No.		115	4	1	
Government Dock sions and I	nvestigatio	ns of D	ockya	rd Site	-Act]	No. 9,	1942			324	19	0	
for Ship Co	Newcastle Government Engineering and Ship-building Yards—Facilitie for Ship Construction—Act No. 9, 1942									4,915	19	1	
Border Railways- for Constru	-Prelimina action Purp	oses—f	vey Ex urther	penses sum-	and A Act No	cquisit 5. 40, 1	ion of 1 932	Land		106	19	7	
										25,910	19	7	
		Tota	l, Min	ister fo	or Publ	ic Wor	ks	£		375,624	6	9	
	Carried :	forward			•••	•••		£		3,714,716	16	7	
and the second s										and the second second		-	

PAY

1	0	9	
T	4	0	

124 CENTRAL LOAN ACCOUN	T OUDDING	1 DECELODA	PAYMENTS in the Year ended 30th June, 1942-continued.	Cr.
Dr. GENERAL LOAN ACCOUN	A AND THE AND A AND A AND AND AND AND AND AND AND		PARTICULARS OF PAYMENTS. AMOUNT.	TOTAL.
PARTICULARS OF RECEIPTS.	AMOUNT.	TOTAL.		
To Repayments to Credit of the undermentioned Votes, previous years -contd.	£ s. d.	£ s. d.	By Payments on account of the undermentioned Services—continued. £ s. c	• £ s. d
Brought forward £	•••••	1,240,898 5 6	Brought forward £	3,714,716 16
MINISTER FOR LOCAL GOVERNMENT AND HOUSING.			MINISTER FOR LOCAL GOVERNMENT AND HOUSING.	
To provide for Roads of Access and Bridges and Development of Tourist		570 0 0	To provide for Roads of Access and Bridges and Development of Tourist Traffic in Shires and Municipalities—	
Traffic in Shires and Municipalities—further sum—Act No. 40, 1937 To provide for the Construction of Drainage Works and Storm Water Channels in Shires and Municipalities—further sum—Act No. 40, 1937		$576 \ 6 \ 2$ $950 \ 13 \ 3$	further sum—Act No. 40, 1937 3,021 12 4 Act No. 34, 1939 35,689 12 4	
To provide for the Construction of Water and Sewerage Works in Shires and		814 8 10	To provide for the Construction of Drainage Works and Stormwater Channels	- 38,711 4 1
Municipalities— further sum—Act No. 33, 1938	2,545 7 0		in Shires and Municipalities—further sum—Act No. 47, 1940	11,834 1 2
$\underbrace{\operatorname{Act}\operatorname{No.}34,1939}_{\operatorname{Hom}} \dots \dots \dots \dots \dots \dots \dots \dots$	139 14 11	2,685 1 11	Act No. 56, 1935 To provide for the Construction of Water and Sewerage Works in Shires and	6,439 4
To provide for the Construction of Public Baths in Shires and Municipalities —Act No. 56, 1935 To provide for Improvement and Embellishment of Public Reserves and		515 17 1	further sum—Act No. 33, 1938 1.013 10 (
Places of Public Recreation or Resort in Shires and Municipalities— further sum—Act No. 40, 1937	45 19 8		Act No. 34, 1939 76,272 7 5	
Act No. 33, 1938 Act No. 34, 1939	$\begin{array}{rrrrrrrrrrrrrrrrrrrrrrrrrrrrrrrrrrrr$		To provide for Improvement and Embellishment of Public Reserves and Places of Public Recreation or Resort in Shires and Municipalities— further sum—Act No. 34, 1939 7,413 16 11	
To provide for Miscellaneous Works to be carried out by Shires and Munici-	100 9 1	- 6,229 17 7	further sum—Act No. 34, 1939 7,413 16 11 Act No. 47, 1940 5,146 11 11	
palities—further sum—Act No. 40, 1937 Act No. 34, 1939	$\begin{array}{rrrrrrrrrrrrrrrrrrrrrrrrrrrrrrrrrrrr$	597 15 2	To provide for Miscellaneous Works to be carried out by Shires and Municipal- ities-further sum-	- 12,500 8 10
Work undertaken by or for Shires and Municipalities under contract for Repayment—Act No. 52, 1928	ener o	302 9 9	Act No. 34, 1939 537 12 3 Act No. 47, 1940 84,009 15 11	
Works undertaken by Shires and Municipalities for Unemployed Returned Soldiers and Sailors and other Unemployed (to be repaid)—Act No. 18,		10164		- 84,547 8 2
1922 Towards Construction and Reconstruction of Main, Developmental, and	•••••	882 4 1		
Arterial Roads—Act No. 22, 1923 Towards Construction and Reconstruction of Main, Developmental and Arterial Roads or payment of Subsidies to Main Roads Board—Act No. 22,		865 18 11		Transfer and
1924		668 6 9		
Total, Minister for Local Government and Housing \dots £		15,088 19 6	Total, Minister for Local Government and Housing £	231,378 5 2
METROPOLITAN WATER, SEWERAGE AND DRAINAGE BOARD-			METROPOLITAN WATER, SEWERAGE AND DRAINAGE BOARD-	
Sydney Water Supply—			A A A A A A A A A A A A A A A A A A A	r Galler
City of Sydney Water Debentures, 5 per cent., maturing 1st July, 1904- Act No. 14, 1903	547 10 0			
Sydney Water Supply Amplification—Act No. 43, 1910 Sydney Water Supply—Act 43 Victoria No. 11	$\begin{array}{ccc} 0 & 6 & 3 \\ 37 & 10 & 0 \end{array}$			
General Reticulation, Improvements, etc., including Sydney Water Supply Amplification—further sum—				
Act No. 18, 1922	$\begin{array}{rrrrrrrrrrrrrrrrrrrrrrrrrrrrrrrrrrrr$	- 727 15 6		
Sewerage-				
Completion of Western Suburbs Sewerage Scheme (Schedule B of Act 54 Victoria No. 17)—Act 54 Victoria No. 33	180 19 9			
Sydney Sewerage Works— Works in Progress, Contracts to be Let, and Resumption of Land—Act 50 Victoria No. 28				A settlement of
50 Victoria No. 28 City Low-level Sewerage—further sum—Act No. 31, 1904 Construction and ventilation of Sewers generally; Land Buildings, etc.,	10 0 0			1
and for other purposes, further sum—Act No. 16 of 1909 Construction and Ventilation of Sewers generally—further sum—	30 0 0			
Act No. 31, 1914	$\begin{array}{cccc} 120 & 0 & 0 \\ 188 & 6 & 9 \end{array}$			
		609 6 6		
Total, Metropolitan Water, Sewerage and Drainage Board f		1,337 2 0		
Carried forward f	••••••	1,257,324 7 0	Carried forward f	3,946,095 1 9
		and the second sec	*10543—L	

GENERAL LOAN ACCOUNT CURRENT of RECEIPTS and

Dr. GENERAL LOAN ACCOU	NT CURRENT	of RECEIPTS and	127	
PARTICULARS OF RECEIPTS.	Amount.	TOTAL.	PAYMENTS in the Year ended 30th June, 1942—continued.	Cr.
	0 1		PARTICULARS OF PAYMENTS. AMOUNT.	TOTAL.
To Repayments to Credit of the undermentioned Votes, previous years- continued.	£ s. d.	£ s. d.	£ s d.	£ s. d.
Brought forward £		1,257,324 7 0	By Payments on account of the undermentioned Services—continued.	2.046.005 1 0
PUBLIC INSTRUCTION-			Brought forward f	3,946,095 1 9
Miscellaneous- School Buildings, Teachers' Residences, and other Buildings, School and			PUBLIC INSTRUCTION-	
Residence Sites—Act No. 22, 1925	84 11 3		Miscellaneous-	
existing Buildings, School and Residence Sites, Purchase and Erection of Plant and Equipment—		Contraction of	School Buildings, Teachers' Residences, and other Buildings, Additions to existing Buildings, School and Residence Sites, Purchase and Erection of Plant and Equipment—further sum—	Papa States W
Further sum—Act No. 53, 1934	158 7 1		Act No. 47, 1940 170,691 8 11 Act No. 9, 1942 130,860 15 8	
Act No. 47, 1940		- 1,086 6 2	Sydney University—New Buildings, Improvements and Additions -Act No. 34, 1939	$\begin{array}{c ccccccccccccccccccccccccccccccccccc$
Total, Public Instruction £		1,086 6 2	-AU HO. 04, 1900	010 15 9
			Total, Public Instruction £	302,163 0 4
DEPARTMENT OF ATTORNEY-GENERAL AND OF JUSTICE-				
Extension of Emu Plains Prison Farm—Purchase of Land—Act No. 53, 1936		11 10 7	DEPARTMENT OF ATTORNEY-GENERAL AND OF JUSTICE-	(al pleases)
Total, Department of Attorney-General and of		11.10.7		
		11 10 7		
DEPARTMENT OF AGRICULTURE-			DEDADWINENW OF ACDICITIONIDE	
For Promotion of Agriculture, Agricultural Colleges, Experiment Farms, etc., including Purchase of Land, Buildings, etc.—further sum—		2 19 9	DEPARTMENT OF AGRICULTURE— For promotion of Agriculture, Agricultural Colleges, Experiment Farms, etc.,	
Act No. 33, 1938			including purchase of Land, Buildings, etc.—further sum— Act No. 33, 1938 237 13 10	
Hawkesbury Agricultural College-Towards Cost of Transmission Line for		94 12 1	Act No. 47, 1940	- 782 4 7
Electric Supply to Windsor Municipal Council—Act No. 22, 1923		JT 12 1	Glenfield Veterinary Research Station—Buildings and Improvements, etc.— further sum— Act No. 40, 1937	1 12 5
			Public Watering Places in the Western Division of the State-further sum-	
Total, Department of Agriculture £	•••••	97 11 10	Act No. 40, 1937	
	4		Total, Department of Agriculture £	
WATER CONSERVATION AND IRRIGATION COMMISSION-				
Wentworth Irrigation Area — Extension, including additional Pumping Plant — further sum—		0 1 2	WATER CONSERVATION AND IRRIGATION COMMISSION	
Act No. 33, 1938			Plant—further sum— Act No. 33, 1938	29 18 9
including Factories, Plant, and Subsidiary Works; payment of tenant rights: deferred rents and water rates, Murrumbidgee Irrigation Areas	;		To provide for the Construction of Burrinjuck Dam Developmental Works	20 10 0
and Advances to Individual Settlers, or Organisations of Settlers (to be subsequently repaid) on Irrigation Areas generally—further sum—	9	3	including Factories, Plant, and Subsidiary Works; payment of tenant rights; deferred rents and water rates, Murrumbidgee Irrigation Areas; and Advances to Individual Settlers, or Organisations of Settlers (to be	
Act No. 25, 1926		L 12,394 16 2	subsequently repaid), on Irrigation Areas generally—further sum— Act No. 47, 1940 51,561 3 9	
Water Conservation and Irrigation		12,394 17 4	Act No. 9, 1942	- 52,423 2 6
Commission—carried forward	£		Water Conservation and Irrigation Commission—carried forward f	59.452 1 0
Carried forward	ε	1,258,519 15 7		
			Carried forward f	4,249,773 19 1

Dr. GENERAL LOAN ACCOU	NT CURRENT O	f RECEIPTS and	and PAYMENTS in the Year ended 30th June, 1942—continued.					
PARTICULARS OF RECEIPTS.	AMOUNT.	Total.	PARTICULARS OF PAYMENTS.	Amount.	TOTAL.			
o Repayments to Credit of the undermentioned Votes, previous years- continued.	£ s. d.	£ s. d.	By Payments on account of the undermentioned Services—continued.	£ s. d.	£ 8.			
Brought forward	£	1,258,519 15 7	Brought forward £		4,249,773 19			
WATER CONSERVATION AND IRRIGATION COMMISSION—continued Brought forward	£	12,394 17 4	WATER CONSERVATION AND IRRIGATION COMMISSION—continued. Brought forward £		52,453 1			
Shallow Boring—To provide Water Supplies for Settlers—further sum— Act No. 56, 1935 Act No. 47, 1940 Monomealla Irrigation Area—Additional Works—further sum—Act No. 33, 193	25 9 0	2,132 8 5 1,168 18 9	Shallow Boring—To provide Water Supplies for Settlers—further sum— Act No. 47, 1940 Act No. 9, 1942 Act No. 9, 1942Coomealla Irrigation Area—Additional Works— Further sum—Act No. 33, 1938	13,332 0 0 14,996 13 11	28,328 13 1,388 4			
Works under the Water Act No. 44, 1912—further sum— Act No. 22, 1933 Act No. 47, 1940To provide for the Construction of a Storage Reservoir on the Namoi Rive at Keepit, and for Works incidental thereto—Act No. 40, 1937 Act No. 47, 1940	. 1,417 1 10	31,242 18 8 9,017 16 11	Works under the Water Act, No. 44, 1912—further sum— Act No. 47, 1940 Act No. 9, 1942 To provide for the Construction of a Storage Reservoir on the Namoi River 	$ \begin{array}{rrrrrrrrrrrrrrrrrrrrrrrrrrrrrrrrrrrr$	176,384 1			
Hunter River Irrigation—Cost of Investigations—Act No. 47, 1940		613	Hunter River Irrigation—Cost of Investigations—Act No. 47, 1940 North-west District Water Conservation Scheme—Cost of Investigations —Act No. 9, 1942		$\begin{array}{rrrr} 130,000 & 0 \\ 4,907 & 5 \\ 5,847 & 5 \end{array}$			
	Nersen (Hay Irrigation Area—Additional Pumping Plant, &c.—further sum— Act No. 9, 1942		ر 259 16			
Burrinjuck Dam—To provide for Reconstruction, Alterations, etc.— Act No. 33, 1938 <t< td=""><td>$\begin{array}{cccccccccccccccccccccccccccccccccccc$</td><td>20,776 14 6</td><td>Burrinjuck Dam—To provide for Reconstruction, Alteration, etc.— Further sum—Act No. 47, 1940 Act No. 9, 1942 </td><td>$\begin{array}{rrrrrrrrrrrrrrrrrrrrrrrrrrrrrrrrrrrr$</td><td>173,241 5</td></t<>	$\begin{array}{cccccccccccccccccccccccccccccccccccc$	20,776 14 6	Burrinjuck Dam—To provide for Reconstruction, Alteration, etc.— Further sum—Act No. 47, 1940 Act No. 9, 1942	$\begin{array}{rrrrrrrrrrrrrrrrrrrrrrrrrrrrrrrrrrrr$	173,241 5			
Total, Water Conservation and Irrigation Commission	£	76,739 15 10	Total, Water Conservation and Irrigation Commission \pounds		572,809 13			
MIGRATION-			MIGRATION-					
To provide for the Construction of a Storage Reservoir on the Lachlan Rive at Wyangala, and for Works incidental thereto—Act No. 52, 1928	er	282 9 0						
Total, Migration	£	282 9 0 * 124,846 5 2						
Loan Repayments Account	££	1,460,388 5 7	Total, Public Works and Services £		4,822,583 12			
Carried forward	£	1,460,388 5 7	Carried forward £		4,822,583 12			

100	1000	-
1	0	n
	1	м
		U

PAYMENTS in the Year ended 30th June, 1942 -continued.

130		11 1 1 1 1 1 1 1 1 1 1 1 1 1 1 1 1 1 1	PAYMENTS in the Year ended 30th June, 1942 —continued.				
Dr. GENERAL LOAN ACCOUN	T CURRENT of	RECEIPTS and	PARTICULARS OF PAYMENTS.	Amount.	TOTAL.		
PARTICULARS OF RECEIPTS.	Amount. £ s. d	Тотаг. £ s. d. 1,460,388 5 7	Brought forward f	£ s. d.	£ s. d. 4,822,583 12 11		
 Proceeds of Sale of Commonwealth Registered Stock and Debentures (in London) issued under Acts Nos. 51, 1912, and 30, 1914, 3 per cent. due 1st October, 1943-44 at £99 10s Proceeds of Sale of Commonwealth Government Sterling Debentures (in London) issued under Acts Nos. 51, 1912, and 30, 1914, at £99 10s. 3 per cent. due 1st April, 1942	571,627 10 0 571,627 10 0 571,627 10 0 571,627 10 0	7,462,211 16 7	Repayment of Loans— Commonwealth Treasury Bills— Under Act No. 40, 1937—matured 15th December, 1941 Australian Consolidated Inscribed Stock and Bonds— Issued under Acts Nos. 27 and 60, 1931— 4:06875 per cent., matured 10th August, 1941 4:06875 per cent., matured 10th May, 1942 4:2625 per cent., matured 26th May, 1942 4:2625 per cent., matured 26th May, 1942 4:2625 per cent., matured 15th November, 1941 5:3:3:3:3:3:3:3:3:3:3:3:3:3:3:3:3:3:3:3	$ \begin{bmatrix} 6,177,000 & 0 & 0 \\ 3,756,260 & 0 & 0 \\ 700,000 & 0 & 0 \\ 18,397,044 & 0 & 0 \\ 753,126 & 0 & 0 \end{bmatrix} $	495,000 0 0 29,783,430 0 0		
	95,000 0 0 665,851 1 9 224,138 17 5	984,989 19 2	3 per cent., matured 1st October, 1941 New South Wales Debenture issued under— Act No. 27, 1919—5½ per cent., matured 1st December, 1930		9,766,563 13 0 5 0 0		
31 per cent. due 15th November, 1950-58	$\begin{array}{c ccccccccccccccccccccccccccccccccccc$	-29,738,069 0 0 495,000 0 0	2nd November, 1941	. 4,502,524 0 0 . 4,502,524 0 0			
"2nd February, 1942 <	4,502,524 0 4,502,524 0 4,502,524 0 4,502,524 0 4,502,524 0 1,617,197 1 1,617,197 1 1,617,197 1 1,617,197 1 1,617,197 1 1,617,197 1 1,928,054 12 1,928,054 12 1,928,054 12 1,928,054 12 1,917,500 0 1,917,500 0 1,917,500 0		"" 2nd February, 1942 <td>. 4,502,524 0 0 . 4,502,524 0 0 . 1,617,197 1 0 . 1,928,054 12 9 . 1,917,500 0 0 . 1,917,500 0 0 . 1,917,500 0 0</td> <td>- 39,861,102 15 0</td>	. 4,502,524 0 0 . 4,502,524 0 0 . 1,617,197 1 0 . 1,928,054 12 9 . 1,917,500 0 0 . 1,917,500 0 0 . 1,917,500 0 0	- 39,861,102 15 0		
Total Proceeds of Loans Carried forward	£ £	80,827,883 10 9 82,288,271 16 4	Total Repayment of Loans Carried forward	££	79,906,101 8 0 84.728.685 0 11		

CONTRACTOR ALAT THE OTHER

GENERAL LOAN ACCOUR	NI CORRENT	of RECEIPTS and	PAYMENTS in the Year ended 30th June, 19
PARTICULARS OF RECEIPTS.	Amount.	TOTAL.	PARTICULARS OF PAYN
Brought forward £	£ s. d.	£ s. d. 82,288,271 16 4	Brought forward
			Joans Receipts Returned— Stam Duty on Transfers—London— Under Acts Nos. 51, 1912; 30, 1914; 22, Due 1947-57 (£15,803,100) Under Acts Nos. 51, 1912; 30, 1914; 22, Due 1945-65 (£14,500,000) Under Acts Nos. 51, 1912; and 30, 19 Due 1st October 1941 (£12,420,113) Due 1st October 1941 (£12,420,113) Due 1st October 1944 (£7,517,642) Due 1st October 1944 (£7,517,642) Due 1st October, 1948 (£9,527,090) Due 1st December, 1952 (£12,360,50) Due 15th March, 1949 (£2,980,400) Due 15th March, 1949 (£2,980,400) Due 15th Petermber, 1953 (£4,901,233) Due 15th September, 1953 (£4,901,233) Due 15th April, 1958 (£21,657,000) Due 15th June, 1959 (£3,970,050) Due 15th June, 1959 (£3,970,050) Due 1st June, 1959 (£3,970,050) Due 1st June, 1959 (£3,970,050) Due 1st July, 1970 (£9,621,846) Due 1st July, 1975 (£150,320) Due 1st July, 1975 (£150,320) Due 1st July, 1975 (£12,553) Due 1st July, 1975 (£243,161)
	A A A A A A A A A A A A A A A A A A A		Total Loans Receipts Ret
To Balance on 30th June, 1941—Brought forward		82,288,271 16 4 2,673,437 9 8	By Balance on 30th June, 1942-carried forward
Total	£	84,961,709 6 0	Total
M. K. WEIR, Under Secretary and Comptroller of Accounts. The Treasury, New South Wales,	Н. Т. Т	HOMPSON, Accountant.	*S I HEREBY CERTIFY that the above account reprint

Sydney, 11th August, 1942.

1

EREBY CERTIFY that the above account represents the actual receipts and expenditure of the Treasurer on account of the General Loan Account during the year ended 30th June, 1942, and is in accordance with the requirements of the Audit Act, 1902, Section 58.

Given under my hand this 22nd day of September, 1942.

1201	
- 11	66
	33
	00

42-continued.

Cr.

	and the party statement of the	North Division in which the party of	and the second s	Contraction of the local division of the loc	CARL CONTRACTOR OF THE OWNER	All and a second	-	The state of the second			-
YMEN	TS.				Амот	UNT.	•	То	TAL		
	•••		•••	£	£		d.	£ 84,728,68		s. d 0 1	
22, 192	4: and	48.19	27-								
 B; and					1,821	12	6				
					1,408	7	6				
1914— 3)					0.750	~					
))	•••		••••		$6,759 \\ 2,464$			1302			
					867						
0)					1,035	18	1	1. Total			
)	•••	••		•••	323		8				
60,958) 233)	•••	•••	•••	••1	$1,945 \\ 597$	$\frac{10}{2}$	0 9				
65)	•••		· · · ·	•••	1,281						
					4,784		0		1		
•••					416		2				
•••	••••	•••	•••		1,079	11	10				
					115	16	2				
					19		1				
•••	• • •	•••		•••	21	11	5				
			···			18 5	10 7				
							•				
											ļ
				×							
											1
											ļ
				*							
						-	-				
								24,989	7	0	
Returne										1.6	
recurne	a	600	•••		•••••••	•••	£	24,989	7	0	
										-	
							£8	84,753,674	7	11	
l			1.2.1				£	*208,034	10	7	
					********	••	L	208,034	18	1	
							-			-	
										1.	
	***	074		•••	••••••	••	£8	4,961,709	6	0	
School and the Stationage and			-					4 - 4		1	
*See no	010				and the second se		-			Distance of	

See page 218.

W. J. McKELL, Treasurer.

E. H. SWIFT, Auditor General.

SERVICES PROVIDED FOR BY LOANS.

DETAILS of Net Loan Expenditure for Public Works and other Services provided for by Loan Acts (including expenditure from Loans Expenditure Suspense Account) and other Loan charges for the years 1932-33 to 1941-42.

	1932-33.	1933-34.	1934-35.	1935-36.	1936-37.	1937-38.	1938-39.	1939–40.	1940-41.	1941-42.
COLONIAL SECRETARY. Fish Hatcheries, Sheds, Launches and Boats	£ s. d.	£ s. d.	£ s. d.	£ s. d.	£ s. d.	£ s. d. 853 5 3	£ s. d. 77 10 6	£ s. d. 325 0 0	£ s. d.	£ s. d.
Aborigines Welfare Board—Establishment of Aboriginal Station at Walgett New Buildings, Improvements and Additions									6,684 9 10	$\frac{\dots}{1,726} 9 10$
Total, Colonial Secretary£									6,684 9 10	1,726 9 10
DEPARTMENT OF PUBLIC HEALTH. Subsidised Hospitals, New Buildings, etc Metropolitan Meat Industry Commissioner—				56,620 11 5	180,000 0 0	250,000 0 0	318,556 18 9	215,183 6 0	126,676 4 0 50,000 0 0	93,520 8 8 96,500 0 0
Additional Cold Storage Accommodation							******		30,000 0 0	
Total, Department of Public Health£				56,620 11 5	180,000 0 0	250,000 0 0	318,556 18 9	215,183 6 0	176,676 4 0	190,020 8 8
TREASURER. To provide for relief of Unemployment (Special) Do do Do do Do do O do O do O do To Provide Charcoal for Producer Gas Units Loans to Shire and Municipal Councils for Public Works Newnes Shale Oil Undertaking Nural Bark of New South Wales— Government Agency Department— Home Building Scheme Agency Rural Industries Agency Building Relief Agency Advances to Settlers Agency Irrigation Agency Furmers' Relief Agency Closer Settlement Agency	2,097,946 6 9 198,890 10 0 402,621 4 5 	4,633,556 0 0 400,000 0 0 151,343 19 1 2,000 0 0 	4,614,856 7 8 14,379 11 10 162,000 0 0 	$\begin{array}{cccccccccccccccccccccccccccccccccccc$	$\begin{array}{cccccccccccccccccccccccccccccccccccc$	<u> </u>	$\begin{array}{cccccccccccccccccccccccccccccccccccc$	$\begin{array}{cccccccccccccccccccccccccccccccccccc$	879,248 0 0 22,480 14 2 100,000 0 0 10,402 1 0	
Soldiers' Families Housing Government Printer—Purchase of New Machinery and Plant					6,288 12 9	4,341 10 0	500 0 0	12,485 6 4	10,000 0 0	
Government Printer—Extension of Premises Government Printer—Supplementation of Working and Stores Advance Account Erskineville Housing Scheme Royal Agricultural Society of N.S. Wales— Erection of Commemorative Pavilions		······	······	······		35,000 0 0 143,500 0 0	34,500 0 0 11,500 0 0		50,000 0 0 0 5,300 0 0	······
				3,551,155 2 10	1,504,865 10 10	182,843 2 4	221,393 2 11	1,192,924 12 3		
Treasurer—Carried forward£ Carried forwardf		5,186,899 19 1	4,791,235 19 6	56,620 11 5	1,304,303 10 10	250,853 5 3	318,634 9 3	215,508 6 0	183,360 13 10	191,746 18 6

DETAILS of Net Loan Expenditure for Public Works and other Services provided for byLoan Acts (including expenditure from Loans Expenditure Suspense Account) and other Loan charges for the years 1932-33 to 1941-42—continued.

								A REAL PROPERTY AND ADDRESS OF TAXABLE PROPERTY.		
	1932-33.	1933-34.	1934-35.	1935-36.	1936-37.	1937-38.	1938-39.	1939-40.	1940-41.	1941-42.
Brought forwardf	£ s. d.	£ s. d.	£ s. d.	£ s. d. 56,620 11 5	£ s. d. 180,000 0 0	$\begin{array}{cccccccccccccccccccccccccccccccccccc$	£ s. d. 318,634 9 3	£ s.d. 215,508 6 0	£ s. d. 183,360 13 10	£ s. d. 191,746 18 6
Treasurer Brought forward£	2,699,858 1 2	5,186,899 19 1	4,791,235 19 6	3,551,155 2 10	1,504,865 10 10	182,843 2 4	221,393 2 11	1,192,924 12 3	1,077,430 15 2	
MARITIME SERVICES BOAED OF N.S.W. Sydney Harbour—Construction of Works generally, etc Resumed Properties Department—Improve-	4,960 6 7	• 10,000 0 0	18,804 5 9	44,500 0 0	54,000 0 0	27,000 0 0	43,093 10 0	$66,606\ 10\ 0$	58,500 0 0	79,200 0 0
ment of Observatory Hill Resumed Area- Erection of Shops, Dwellings, etc Construction of New Pilot Steamer	204 5 5	459 11 2	360 0 9	428 11 4	$368 \ 13 \ 1$ $7,500 \ 0 \ 0$	310 13 1	800 0 0 63,750 0 0	$681 \ 13 \ 10 $ $4,463 \ 10 \ 6$	122 14 4	203 15 11
" Captain Cook " Total Maritime Services Board of N.S.W.	5,164 12 0	10,459 11 2	19,164 6 6	44,928 11 4	61,868 13 1	27,310 13 1	107,643 10 0	71,751 14 4	58,622 14 4	79,403 15 11
Total Treasurer£		5,197,359 10 3		3,596,083 14 2	1,566,734 3 11	210,153 15 5	329,036 12 11	1,264,676 6 7	1,136,053 9 6	79,403 15 11
DEPARTMENT OF RAILWAYS. Rolling Stock, etc Electrification of Lines		$\begin{array}{rrrrrrrrrrrrrrrrrrrrrrrrrrrrrrrrrrrr$	$\begin{array}{cccccccccccccccccccccccccccccccccccc$	2,535,351 0 7	1,746,759 3 9	1,916,370 3 7	$\begin{array}{rrrrrrrrrrrrrrrrrrrrrrrrrrrrrrrrrrrr$	$\begin{array}{cccccccccccccccccccccccccccccccccccc$	1,267,628 6 11	1,566,550 0 0
Duplication of Lines Railway Construction	110,102 8 4	22,801 17 8	9,060 8 11	3,188 10 0	392,744 12 11	631,966 16 4	745,361 6 5	522,913 8 8	$\begin{array}{rrrrrrrrrrrrrrrrrrrrrrrrrrrrrrrrrrrr$	$\begin{array}{rrrrrrrrrrrrrrrrrrrrrrrrrrrrrrrrrrrr$
City and Suburban Railways, etc., Land Re- sumptions and Costs	40,905 9 7	30,655 1 9	3,623 14 1	3,446 9 5	120,494 18 10	26,663 0 1	60,699 13 6	23,205 13 6	18,757 3 3	9,150 0 0
Government Tourist Bureau, Additions, etc., to Government Tourist Resorts							·····		68,000 0 0	
Total, Railways£	373,410 19 7	440,630 19 4	1,767,011 6 0	2,541,986 0 0	2,259,998 15 6	2,575,000 0 0	2,310,000 0 0	1,802,327 16 5	1,818,000 0 0	2,242,500 0 0
DEPT. RCAP TRANSPORT AND TRAMWAYS. Additions to Rolling Stock Do Lines Duplication of Lines Extension to Sydney Harbour Bridge Erection of Administrative Building Trolley Bus Services	$\begin{array}{cccccccccccccccccccccccccccccccccccc$	$\begin{array}{cccccccccccccccccccccccccccccccccccc$	$\begin{array}{cccccccccccccccccccccccccccccccccccc$	$\begin{array}{cccccccccccccccccccccccccccccccccccc$	$\begin{array}{cccccccccccccccccccccccccccccccccccc$	$\begin{array}{cccccccccccccccccccccccccccccccccccc$	$\begin{array}{cccccccccccccccccccccccccccccccccccc$	3,224 6 6 244 18 9	······	5,652 18 0
Motor Omnibus Services National Emergency Services		Cr. 3,198 10 0	15,500 0 0	3,500 0 0	127,135 3 6		10,000 0 0	120,363 18 0	8,649 0 9	************
Total, Tramways	96,925 0 0	338,118 16 0	304,820 0 0	176,430 0 0	286,835 3 6	304,400 0 0	28,883 8 11	123,833 3 3	8,649 0 9	5,652 18 0
MAIN ROADS Country Main Roads Fund Do Strategic Roads Developmental Roads Fund		278 9 9		40,000 0 0 	330,841 0 0 	110,000 0 0 	92,500 0 0 	133,000 0 0 	$\begin{array}{cccccccccccccccccccccccccccccccccccc$	$\begin{array}{cccccccccccccccccccccccccccccccccccc$
County of Cumberland Main Roads F und Do Strategic Roads		••••••		20,000 0 0		••••••	39,500 0 0	64,000 0 0	32,500 0 0	$\begin{array}{rrrrrrrrrrrrrrrrrrrrrrrrrrrrrrrrrrrr$
Total, Main Roads£ Carried forward£		278 9 9 5,976,387 15 4	 6,882,231 12 0	$\begin{array}{c ccccccccccccccccccccccccccccccccccc$	430,841 0 0 4,724,409 2 11	$\begin{array}{c ccccccccccccccccccccccccccccccccccc$	$\begin{array}{c ccccccccccccccccccccccccccccccccccc$	253,000 0 0 3,659,345 12 3	$\begin{array}{c ccccccccccccccccccccccccccccccccccc$	$\begin{array}{ c c c c c c c c c c c c c c c c c c c$

DETAILS of Net Loan Expenditure for Public Works and other Services provided for by Loan Acts (including expenditure from Loans Expenditure Suspense Account) and other Loan charges for the years 1932-33 to 1941-42 -continued.

	1932–33.	1933–34.	1934–35.	1935-36.	1936–37,	1937-38.	1938-39.	1939-40.	1940-41.	1941-42.
Brought forward£	£ s. d. 3,175,358 12 9	£ s. d. 5,976,387 15 4	£ s. d. 6,882,231 12 0	£ s. d. 6,481,120 5 7	£ s. d. 4,724,409 2 11	£ s. d. 3,513,407 0 8	£ s. d. 3,227,554 11 1	£ s. d. 3,659,345 12 3	£ s. d. 3,306,755 4 1	£ s. d. 3,160,293 12 5
SECRETARY FOR LANDS. To provide for purchase of Wire Netting, etc. Advances to assist Necessitous Farmers Acquisition of land for purposes of Closer	40 5 3	25,000 0 0	20,000 0 0	••••••			••••••	••••••		
Settlement National Park Trust—Erection of Boatshed, etc	••••••		••••••	••••••	5,000 0 0	10,000 0 0 Cr. 500 0 0	••••••	(b) 45 7 6	••••••	
Total, Secretary for Lands£	52,040 5 3	25,000 0 0	20,000 0 0		5,000 0 0	9,500 0 0				
DEPARTMENT OF PUBLIC WORKS. Sydney Harbour Bridge Bridges generally	10 00 10 0	$\begin{array}{rrrrrrrrrrrrrrrrrrrrrrrrrrrrrrrrrrrr$	15,834 18 5 3,901 16 1	1,786 1 10	567 13 4	119 18 1	1,474 0 4 	43 10 4	64 4 4	
£	394,431 18 5	75,648 6 1	19,736 14 6	1,786 1 10	567 13 4	119 18 1	1,474 0 4	43 10 4	64 4 4	
Harbours and Rivers generallyf	73,559 1 1	88,990 15 7	131,047 11 2	114,018 9 4	107,312 8 2	119,978 16 6	104,137 0 0	215,769 15 9	106,575 5 10	74,372 14 5
Public Watering Places generally£	483 10 2	3,520 1 11	3,429 1 5	(<i>a</i>)						
Water Supplies. Country Towns Water Supplies	74,955 19 8	94,943 3 1	216,790 0 10	306,459 7 11	132,012 8 1	59,860 0 8	35,670 10 5	25,536 11 2	6,202 9 11	11,355 18 6
Severage Construction. Country Towns Sewerage and Stormwater Channels Newcastle Sewerage and Stormwater Channels	28,664 13 5 205,791 6 5	$\begin{array}{rrrrrrrrrrrrrrrrrrrrrrrrrrrrrrrrrrrr$	$\begin{array}{rrrrrrrrrrrrrrrrrrrrrrrrrrrrrrrrrrrr$	$\begin{array}{cccccccccccccccccccccccccccccccccccc$	106,655 9 4 12,159 9 9	127,295 6 7 556 17 3	27,968 13 10	3,940 9 3 	2,863 7 11	365 13 5
Metropolitan Sewerage and Stormwater Channels Cessnock Sewerage	1 11 4 39,500 18 3	$\begin{array}{rrrrrrrrrrrrrrrrrrrrrrrrrrrrrrrrrrrr$	582 6 2	<u></u> 46 15 2		 5 16 3				
£	273,958 9 5	222,656 4 4	189,756 7 6	297,013 16 6	118,912 3 7	127,858 0 1	27,968 13 10	3,940 9 3	2,863 7 11	365 13 5
Carried forward£	817,388 18 9	485,758 11 0	560,759 15 5	719,277 15 7	358,804 13 2	307,816 15 4	169,250 4 7	245,290 6 6	115,705 8 0	86,094 6 4
Carried forward£	3,227,398 18 0	6,001,387 15 4	6,902,231 12 0	6,481,120 5 7	4,729,409 2 11	3,522,907 0 8	3,227,554 11 1	3,659,390 19 9	3,306,755 4 1	3,160,29 12 5

(a) For expenditure after 1934-35, see under Agriculture.

(b) For expenditure prior to 1939-40, see under Migration.

DETAILS of Net Loan Expenditure for Public Works and other Services provided for by Loan Acts (including expenditure from Loans Expenditure Suspense Account) and other Loan charges for the years 1932-33 to 1941-42-continued.

		A State of the Sta		to design of the state of the sector of the	the second states and the second					
	1932-33.	1933-34.	1934-35.	1935-36.	1936-37.	1937-38.	1938-39.	1939-40.	1940-41.	1941-42.
Brought forward	£ s. d. 3,227,398 18 0	£ s. d. 6,001,387 15 4	£ s. d. 6,902,231 12 0		£ s. d. 4,729,409 2 11		f s. d. 3,227,554 11 1	£ s. d. 3,659,390 19 9	£ s. d. 3,306,755 4 1	£ s. d. 3,160,293 12 5
DEPARTMENT OF PUBLIC WORKS-contd. Brought forward£	817,388 18 9	485,758 11 0	560,759 15 5	719,277 15 7	358,804 13 2	307,816, 15 4	169,250 4 7	245,290 6 6	115,705 8 0	86,094 6 4
Public Buildings. Mental Hospitals, New Buildings, etc State Hospitals and Asylums-New Buildings,	91,839 11 7	131,234 3 2	72,538 17 2	47,841 2 7	23,829 5 11	41,810 0 3	14,354 3 6	67,901 5 7	29,414 3 0	5,486 18 0
etc National Library—Completion of New Build-		94,502 16 9	142,939 19 9	48,094 7 8	15,946 0 6	16,422 1 7	7,874 8 9	3,741 11 3	64,665 18 0	7,086 10 8
ing and additions Caves Houses and Tourist Resorts Hunter District Water Supply and Sewerage		443 17 1	4,450 7 10	$\begin{array}{cccccccccccccccccccccccccccccccccccc$	$\begin{array}{cccc} 448 & 1 & 1 \\ 679 & 8 & 7 \end{array}$	$\begin{array}{rrrrrrrrrrrrrrrrrrrrrrrrrrrrrrrrrrrr$	5,240 11 1	74,726 3 6	90,514 2 11	41,369 4 9
Board— Offices Public Buildings generally—Construction, etc. Child Weifaro—Purchase and Erection of	9,930 5 1	124,421 14 10	77,706 1 6	55,973 15 3	3,154 16 1 33,486 11 2	$\begin{array}{rrrrrrrrrrrrrrrrrrrrrrrrrrrrrrrrrrrr$		 14,330 11 8	 14,868 11 2	
Buildings						(a) 14,536 16 9	1,869 16 11	1,087 12 7	757 13 1	6,024 17 10
£	109,347 9 6	350,602 11 10	297,635 6 3	155,038 15 5	77,544 3 4	115,117 8 10	68,873 0 5	161,787 4 7	200,220 8 2	78,169 4 7
<i>Electrical.</i> Hydro Electric Schemes Port Kembla Power Station and Transmission	9,639 9 3	7,848 18 4	58,387 15 4	37,895 7 10	73,163 14 11	78,769 18 0	162,937 16 2	200,789 19 7	139,688 12 6	99,191 4 5
System—Augmentation Sydney-Port Kembla—Electrical Connection Yanco Power Station—Augmentation	1,752 8 0 	2,519 6 8 	2,223 19 11	1,063 18 0	19,407 11 1 	116,748 5 4	53,737 11 3	90,263 9 11	35,441 4 7 22,948 13 5 16.064 12 0	10,627 15 5 50,407 8 11
£ Miscellaneons.	11,391 17 3	10,368 5 0	60,611 15 3	38,959 5 10	92,571 6 0	195,518 3 4	216,675 7 5	291,053 9 6	16,964 13 9 215,043 4 3	$\frac{2,274\ 14\ 1}{162,501\ 2\ 10}$
River Murray Commission—Part Cost of Works, etc. Border Railways—Preliminary Survey Ex-	115,132 1 6	118,089 3 0	111,703 16 10	93,725 13 2	112,229 6 0	102,200 0 0	90,150 0 0	46,250 0 0	20,150 0 0	13,100 0 (
penses Darling Harbour Wharves Resumptions Frain Elevators—(Construction)	$\begin{array}{cccccccccccccccccccccccccccccccccccc$	$\begin{array}{rrrrrrrrrrrrrrrrrrrrrrrrrrrrrrrrrrrr$	90 2 7	175 0 0	67 17 8	$\begin{array}{rrrr} 4 & 6 & 3 \\ 68 & 18 & 8 \\ (b) & 25,513 & 10 & 5 \end{array}$	66 6 7	$\begin{array}{rrrrrrrrrrrrrrrrrrrrrrrrrrrrrrrrrrrr$	4 17 10	.106 19 7 .115 4 1
Circular Quay Inprovements	••••••		••••••	•••••	•••••		52,558 18 0 9,895 11 11	$\begin{array}{rrrrrrrrrrrrrrrrrrrrrrrrrrrrrrrrrrrr$	93,628 11 6 59,170 9 7	5,266 16 4 2,081 1 6
Dyke End Establishment Newcastle Government Engineering and Shipbuilding Yards		••••••	•••••	•••••	••••••					324 19 0
South-west Tableland Water Supply	************	••••••	······	••••••	••••••	••••••	4,000 0 0			4,915 19 1
Plant for use in Government Institutions	•••••			•••••••	•••••		7,000 0 0	29 4 3		***************
£	115,383 2 2	118,584 13 1	111,793 19 5	93,900 13 2	112,297 3 8	127,786 15 4	163,670 16 6	139,042 1 7	172,953 18 11	25,910 19 7
Carried forward£	1,053,511 7 8	965,314 0 11	1,030,800 16 4	1,007,176 10 0	641,217 6 2	746,239 2 10	618,469 8 11	837,17 ? 2	703,922 19 4	352,675 13 4
Carried forward£	3,227,398 18 0	6,001,387 15 4	NAME AND ADDRESS OF TAXABLE ADDRESS OF TAXAB	6,481,120 5 7	4,729,409 2 11	3,522,907 0 8	3,227,554 11 1	3,659,399 19 9	3,306,755 4 1	3,160,293 12 5

(a) For expenditure under this head-prior to 1937-38, see page 139-Child Welfare Department.

(b) For expenditure under this head-prior to 1937-38, see page 140-Department of Agriculture.

DETAILS of Net Loan Expenditure for Public Works and other Services provided for by Loan Acts (including expenditure from Loans Expenditure Suspense Account) and other Loan Charges for the years 1932-33 to 1941-42-continued.

	1932-33.	1933-34.	1934–35.	1935-36.	1936-37.	1937-38.	1938-39,	1939-40.	1940-41.	1941-42.
Brought forward£	£ s. d. 3,227,398 18 0	£ s. d. 6,001,387 15 4	£ s. d. 6,902,231 12 0	£ s. d. 6,481,120 5 7	£ s. d. 4,729,409 2 11	£ s. d. 3,522,907 0 8	£ s. d. 3,227,554 11 1	£ s. d. 3,659,390 19 9	£ s. d. 3,306,755 4 1	s. d. 3,160,293 12 5
DEPARTMENT OF PUBLIC WORKS-continued. Brought forward£		965,314 0 11	1,030,800 16 4	1,007,176 10 0	641,217 6 2	746,239 2 10	618,469 8 11	837,173 2 2	703,922 19 4	352,675 13 4
Special Expenditure. Roads and Bridges Harbours and Rivers Public Watering Places Country Towns Water Supplies Do Sewerage Stormwater Drainage Works Buildings generally	······		$\begin{array}{rrrrrrrrrrrrrrrrrrrrrrrrrrrrrrrrrrrr$	$\begin{array}{rrrrrrrrrrrrrrrrrrrrrrrrrrrrrrrrrrrr$	$\begin{array}{cccccccccccccccccccccccccccccccccccc$	$\begin{array}{cccccccccccccccccccccccccccccccccccc$	$\begin{array}{rrrrrrrrrrrrrrrrrrrrrrrrrrrrrrrrrrrr$	$\begin{array}{c} 163,784 \ 10 \ 5 \\ 190,419 \ 19 \ 11 \\ \hline \\ 5,014 \ 5 \ 2 \\ 40 \ 11 \ 1 \\ 102,804 \ 19 \ 1 \\ \hline \\ \hline \end{array}$		
Miscellaneous Minor Works			1,480,328 10 1	873,656 7 4	498,518 5 4	1,355,163 8 1	2,700,816 5 6	462,064 5 8		352,675 13 4
Total, Department of Public Works 2	1,053,511 7 8	965,314 0 11	2,511,129 6 5	1,880,832 17 4	1,139,735 11 6	2,101,402 10 11	3,319,285 14 5	1,299,237 7 10	703,922 19 4	
DEPARTMENT OF LOCAL GOVERNMENT AND HOUSING. Roads of Access and Bridges Drainage and Stormwater Channels Construction of Public Baths Water and Sewerage Works Improvement, etc., of Public Reserves Miscellaneous Works.			266,075 0 0 58,500 0 0 	76,494 6 2	$\begin{array}{cccccccccccccccccccccccccccccccccccc$	$\begin{array}{rrrrrrrrrrrrrrrrrrrrrrrrrrrrrrrrrrrr$	$\begin{array}{cccccccccccccccccccccccccccccccccccc$	$\begin{array}{cccccccccccccccccccccccccccccccccccc$	$\begin{array}{cccccccc} 79,478&17&9\\ 29,564&0&0\\ 9,476&18&9\\ 123,592&13&4\\ 36,161&5&9\\ 138,127&3&10\\ \end{array}$	$\begin{array}{rrrrrrrrrrrrrrrrrrrrrrrrrrrrrrrrrrrr$
Total, Department of Local Government and Housing			324,575 0 0	76,494 6 2	584,363 13 1	1,460,220 19 9	1,266,182 19 0	832,493 4 9	416,400 19 5	231,378 5 2
HUNTER DISTRICT WATER SUPPLY AND SEWERAGE BOARD. Water Supply Amplification, etc	f	22,927 15 5	14,110 14 0	16,809 11 5	31,405 18 9	25,816 12 2				
Stockton-Raymond Terrace Sandbeds Water Reserves, etc Sewerage Extension and Reticulation, etc Stormwater Drainage	1,631 11 9	$\begin{array}{c}\\ 1,432 \ 13 \ 2\\ 2,241 \ 11 \ 10 \end{array}$	$7,347 17 6 \\ 2,138 4 6$	$\begin{array}{rrrrrrrrrrrrrrrrrrrrrrrrrrrrrrrrrrrr$	19,735 6 8 9,836 14 8 89 7 1	$\begin{array}{c ccccccccccccccccccccccccccccccccccc$			······································	······
Total, Hunter District Water Supply and Sewerage Board		26,602 0 5	23,596 16 0	23,188 6 10	61,067 7 2	96,654 16 3				
Carried forward		6,993,303 16 8	9,761,532 14 5	8,461,635 15 11	6,514,575 14 8	7,181,185 7 7	7,813,023 4 6	5,791,121 12 4	4,427,079 2 10	3,744,347 10 11

138

(a) For expenditure after (1934-35), see under Agriculture.

DETAILS of Net Loan Expenditure for Public Works and other Services provided for by Loan Acts (including expenditure from Loans Expenditure Suspense Account) and other Loan Charges for the years 1932-33 to 1941-42-continued.

	1932-33.	1933–34.	1934–35.	1935-36.	1936–37.	1937-38.	1938-39.	1939-40.	1940-41.	1941-42.
Brought forward£	£ s. d. 4,299,742 11 7	£ s. d. 6,993,303 16 8	£ s. d. 9,761,532 14 5	£ s. d. 8,461,635 15 11	£ s. d. 6,514,575 14 8	£ s. d. 7,181,185 7 7	£ s. d. 7,813,023 4 6	£ s. d. 5,791,121 12 4	£ s. d. 4,427,079 2 10	£ s. d. 3,744,347 10 11
DEPARTMENT OF PUBLIC INSTRUCTION.										
School Buildings, etc Observatory—Site Resumption, etc Sydney University—New Buildings, etc		75,292 5 2	35,255 13 3 	156,990 2 0	$\begin{array}{cccccccccccccccccccccccccccccccccccc$	370,671 4 7	401,874 3 8	409,547 0 1 	172,212 17 11 25,403 8 7	$ \begin{array}{rrrrrrrrrrrrrrrrrrrrrrrrrrrrrrrrrrr$
CHILD WELFARE DEPARTMENT. Purchase and Erection of Buildings, etc Industrial School for Girls, Parramatta Riverina Welfare Farm, Yanco King Edward Home—Newcastle		848 3 1 	7,697 0 0 6,804 13 5 	3,327 4 11 2,800 0 0	102 10 0 2,200 0 0	(a)		······		
Total, Department of Public Instruction 4	ε 111,721 12 10	76,140 8 3	49,757 6 8	163,117 6 11	224,337 2 3	370,671 4 7	401,874 3 8	409,547 0 1	197,616 6 6	302,163 0 4
DEFARTMENT OF ATTORNEY-GENERAL AND OF JUSTICE.										
Emu Plains Prison Farm—Extension	£				5,863 0 11					
Total, Department of Attorney-Genera and of Justice					5,863 0 11					
Carried forward	£ 4,411,464 4 5	7,069,444 4 11	9,811,290 1 1	8,624,753 2 10	6,744,775 17 10	7,551,856 12 2	8,214,897 8 2	6,200,668 12 5	4,624,695 9 4	4,046,510 11 3

139

(a) For Expenditure under this head after 1936-37 see page 137 -Department of Public Works-Public Buildings.

DETAILS of Net Loan Expenditure for Public Works and other Services provided for by Loan Acts (including expenditure from Loans Expenditure Suspense Account) and other Loan charges for the years 1932-33 to 1941-42-continued.

	1		and the second se							
	193233.	1933-34.	1934-35.	1935-36.	1936-37.	1937-38.	1938-39.	1939-40.	1940-41.	1941-42.
Brought forward£	£ s. d. 4,411,464 4 5	£ s. d. 7,069,444 4 11	£ s. d. 9,811,290 1 1	£ s. d. 8,624,753 2 10	£ s. d, 6,744,775 17 10	£ s. d. 7,551,856 12 2	£ s. d. .8,214,897 8 2	£ s. d. 6,200,668 12 5	£ s. d. 4,624,695 9 4	£ s. d. 4,046,510 11 3
DEPARTMENT OF MINES.										
State Coal Mine, Lithgow	26,800 0 0			••••••						
Total, Department of Mines£	26,800 0 0									
				Nair mar 1						
DEPARTMENT OF AGRICULTURE.							-			
Promotion of Agriculture, Agricultural College, etc.	654 14 9	4,088 9 5	3,220 9 1	4,533 12 3	7,276 15 11	3,537 4 7	5,908 19 11	3,041 3 2	2,408 14 4	782 4 7
Glenfield Veterinary Research Station Rice Research Station-Murrumbidgee Irri-		**********	14 0 0	1,957 13 7	215 8 8	1,133 13 4	504 0 3	892 9 9	155 10 1	132 + 1 1 12 5
gation Areas Botanic Gardens, etc.—Erection of Insectary	302 0 0	671 12 0	••••••••••••••••••••••••••••••••••••••			973 10 2				
Conversion of Railway Carriages for con- veyance of Bulk Wheat Conservatorium of Music-Lighting of New		20,000 0 0	•••••							
Roadway		000 100 10 0	409 2 9							
Grain Terminal Elevators	68,667 7 9	275,460 15 7 20,234 9 6	$\begin{array}{rrrrrrrrrrrrrrrrrrrrrrrrrrrrrrrrrrrr$	204,594 3 7 3,495 19 10	28,794 19 5	(a) 343 14 4			•••••	
Do do Newcastle Public Watering Places in Western Division		6,962 6 10	102,488 15 8	89,115 12 3	15,863 5 10	$854 \hspace{0.1cm} 15 \hspace{0.1cm} 0$	•••••	•••••	••••••	
of the State Erection of Dressing Shed and Pavilion at		••••••		(b) 9,999 1 10		5,219 3 8	2,200 0 0	1,000 0 0	77 0 11	732 0 0
Queen's Park Rural Industries Branch—							773 8 2			
Relief to Necessitous Farmers and Graziers Advances to Farmers for Fallowing Land			$\begin{array}{rrrr}128&17&2\\&4&14&10\end{array}$							
Total, Department of Agriculture \dots, \pounds	69,624 2 6	327,419 2 11	297,036 10 10	313,696 3 4	52,150 9 10	12,062 1 1	9,386 8 4	4,933 12 11	2,641 5 4	1,515 17 0
Carried forward£	4,507,888 6 11	7,396,863 7 10	10,108,326 11 11	8,938,449 6 2			8,224,283 16 6	6,205,602 5 4	4,627,336 14 8	4,048,026 8 3

(a) See also expenditure under this head on page 137 under Department of Public Works—Miscellaneous.
 (b) For expenditure prior to 1935-36, see page 138 under Department of Public Works.

DETAILS of Net Loan Expenditure for Public Works and other Services provided for by Loan Acts (including expenditure from Loans Expenditure Suspense Account) and other Loan charges for the years 1932-33 to 1941-42—continued.

								A REAL PROPERTY AND ADDRESS OF TAXABLE PARTY.			and the second
Ž		1932-33.	1933-34.	1934-35.	1935-36.	1936-37.	1937-38.	1938-39.	1939-40.	1940-41.	1941-42.
Brought for	rward£	£ s. d. 4,507,888 6 11	£ s. d. 7,396,863 7 10	£ s. d. 10,108,326 11 11	£ s. d. 8,938,449 6 2	£ s. d. 6,796,926 7 8		£ s. d. 8,224,283 16 6	£ s. d 6,205,602 5 4	£ s. d.	£ s. d. 4,048,026 8 3
WATER CONSERVATION COMMISSIO	ON.									+,027,550 14 8	4,048,026 8 3
Construction of Burrinjuch Alterations, etc., to Burri Settlement of Discharged	injuck Danı	60,105 19 9 	50,159 2 3	106,952 14 7	70,742 7 10	70,830 16 4	86,444 11 10 51,871 14 2	$\begin{array}{rrrrrrrrrrrrrrrrrrrrrrrrrrrrrrrrrrrr$	$\begin{array}{rrrrrrrrrrrrrrrrrrrrrrrrrrrrrrrrrrrr$	$\begin{array}{rrrrrrrrrrrrrrrrrrrrrrrrrrrrrrrrrrrr$	52,423 2 6 173,241 5 2
tion Farms Shallow Boring—Water S Wentworth Irrigation Area	supplies for Settlers	$\begin{array}{rrrrrrrrrrrrrrrrrrrrrrrrrrrrrrrrrrrr$	5,308 2 10 25,030 3 6	$\begin{array}{rrrrrrrrrrrrrrrrrrrrrrrrrrrrrrrrrrrr$	30,335 17 9		34,237 13 11	41,003 18 5			
Coomealla Irrigation Area- Hay Irrigation Area-A Plant	—Extension dditional Pumping	424 18 1	$\begin{array}{cccccccccccccccccccccccccccccccccccc$	057	$\begin{array}{cccccccccccccccccccccccccccccccccccc$	669 9 10 6,822 11 10	660 9 6 24,277 1 4	939 6 4 31,081 4 11	$\begin{array}{cccccccccccccccccccccccccccccccccccc$	32,798 8 4 65 12 11 351 5 8	$\begin{array}{rrrrrrrrrrrrrrrrrrrrrrrrrrrrrrrrrrrr$
Works under the Water A Water Conservation Works	cts generally	39,237 2 6 8 10 11	135,482 3 5	2,570 8 7 239,900 14 3	$\begin{array}{c ccccccccccccccccccccccccccccccccccc$	$\begin{array}{rrrrrrrrrrrrrrrrrrrrrrrrrrrrrrrrrrrr$	$ \begin{array}{c ccccccccccccccccccccccccccccccccccc$		390,805 2 4	298,709 17 2	$\begin{array}{rrrrrrrrrrrrrrrrrrrrrrrrrrrrrrrrrrrr$
Keepit Storage Reservoir Hunter River Irrigation- tions	-Cost of Investiga-		······				523 4 9		44,921 14 5	$\begin{array}{rrrr} 2 & 7 & 0 \\ 140,447 & 6 & 11 \end{array}$	130,000 0 0
North-West Water Conse Cost of Investigations	ervation Scheme-					••••••	•••••	•••••	••••••	5,351 19 0	4,907 5 0
Total, Water Conserva Commission	ation and Irrigation	212,917 17 10	217,009 11 11	383,204 7 2	539,565 18 11	377,407 10 3				2,416 11 1	3,430 14 5
								562,209 0 4	739,362 1 0	837,651 17 8	570,393 2 9
MIGRATION For purposes of Land Dev connection with Migration	velopment, etc., in	18 0 5	953 12 6	1,099 4 1	000 1 11						
Wyangala Storage Reser Scheyville Training Farm	voir—Construction	$\begin{array}{rrrrrrrrrrrrrrrrrrrrrrrrrrrrrrrrrrrr$	183,267 4 3	1,055 4 1 114,444 18 10	360 1 11 12,733 1 2	46 8 0 8,142 16 11	$\begin{array}{rrrrrrrrrrrrrrrrrrrrrrrrrrrrrrrrrrrr$	$\begin{array}{rrrrrrrrrrrrrrrrrrrrrrrrrrrrrrrrrrrr$	$\begin{pmatrix} d \\ 406 & 18 & 8 \end{pmatrix}$		
Total, Migration TOTAL		190,030 4 11 (a 4,910,836 9 8	$\frac{184,220\ 16\ 9}{7,798,093\ 16\ 6}$	$\begin{array}{rrrrrrrrrrrrrrrrrrrrrrrrrrrrrrrrrrrr$	13,093 3 1	8,189 4 11	3,789 7 1	2,111 5 3	406 18 8		
Deduct Repayments on ac Year's Expenditure	count of Previous	589,404 19 11	793,615 16 10		9,491,108 8 2	7,182,523 2 10	8,110,740 16 5	8,788,604 2 1	6,945,371 5 0		4,618,419 11 0
Net Total—Public Works	and the second sec	4,321,431 9 9	7,004,477 19 8		$\begin{array}{rrrrrrrrrrrrrrrrrrrrrrrrrrrrrrrrrrrr$	846,445 7 7 6,336,077 15 3	$\frac{(b)3,009,875}{5,100,865}17$	(c)3,380,748 5 6	1,059,105 11 9	1,019,257 14 8	1,460,388 5 7
Stamp Duty on Transfers o	of Stock in London	72,979 15 9	36,952 6 10					5,407,855 16 7	5,886,265 13 3	4,445,749 5 4	3,158,031 5 5
Expenses of Flotation and 1 of Loans raised for conver-	Discount in respect sion or redemption	12,010 10 0	50,952 0 10	46,951 10 11	47,348 15 10	31,839 6 4	31,543 18 1	27,189 17 1	20,571 15 2	16,572 13 11	24,989 7 0
purposes not provided in Loan issues or by other fu	unds	291,704 2 3	320,057 9 0	51,964 0 11	439,863 13 5	156,198 18 5	237,724 15 0	64 196 7 0	44.305		
Loans paid off from Cash Ba Grand Total	f	856 8 8 4,686,971 16 5	288 14 4 7,361,776 9 10	$\frac{1,138\ 18\ 4}{9,824,816\ 7\ 2}$	7 200 640 16 4			$\begin{array}{cccccccccccccccccccccccccccccccccccc$	$\begin{array}{rrrrrrrrrrrrrrrrrrrrrrrrrrrrrrrrrrrr$	100 0 0	$63,202 \ 16 \ 5 \ 5 \ 0 \ 0$
		9d. cost of Exchange on t			7,209,649 16 4	6,524,116 0 0	5,370,134 7 11	5,499,432 0 11	5,957,070 8 5	4,462,421 19 3	

e on transfer of Treasury Bills from London to Australia. (b) Excludes £150,200 credited in adjustment of expenditure on Transport—Administrative Building and Trolley Bus Services (c) Excludes £924 5s. 7d. credited in adjustment of expenditure on Transport—Administrative Building. (d) For expenditure after 1938-39 see under—Secretary for Lands. for 1935 36, £9,200 and 1936-37, £141,000.

The Treasury, New South Wales, Sydney, 11th August, 1942.

* 10543-

M. K. WEIR, Under Secretary and Comptroller of Accounts.

H. T. THOMPSON, Accountant.

SERVICES PROVIDED FOR BY LOANS.

DETAILS of Net Expenditure for Public Works and other Services provided for by Loan Acts from Year 1853 to 30th June, 1942.

HEAD OF SERVICE	2.		Амот	JNT.		TOTAL.	
STATE UNDERTAKINGS-		£ s.	d.	£	s. d.	£ 8.	d.
BUSINESS— Commissioner for Railways— Railways 142, Add Amount written off 1,	233,884 7 3						
Less Transferred to :— 4 Public Schools 4,5 Child Welfare Department 5,1	00						
Railways—Duplication of po Trunk Lines, &c.—Loan (No. 4, 1910, No. 20, 191	Railways) Acts, 3, and No. 14,	143,969,009 7 7,789,373 13					
1915 From Harbours and Rivers, &c Tramways (a) 3, Add Amount written off	$\begin{array}{cccccccccccccccccccccccccccccccccccc$	716,789 5					
		3,115,585 3	3	155,590,757	9 1		
	ort and Tram- £ s. d. 168,714 5 0 196,427 10 10	7,365,141 15	10				
Metropolitan Omnibuses Less — Transferred to Newcastle & District Motor Omnibus Ser-	356,133 11 7	1,000,141 10	10				and the second
vices Newcastle and District	6,486 0 0	349,647 11	7				and the second se
	889,768 10 7 16,699 12 0	906,468 2	7				
Newcastle and District Motor Omnibus Ser- vices Add—Transferred from	85,428 0 0				V		
Metropolitan Omni- buses	6,486 0 0	91,914 0	0	8,713,171	10 0		
Metropolitan Water Supply, Drainage (b)— Water Supply Sewerage and Drainage	Sewerage and	15,431,394 11 13,190,801 16		0,110,111	10 0		
Hunter District Water Supply Water Supply £	and Sewerage 3,022,848 8 9			28,622,196	8 3		
Add Amount written off	1,198,013 11 8 2,017,530 15 2	4,220,862 0) 5				
Add Amount written off	1,170,219 11 5	3,187,750 6	5 7	7,408,612	7 0		
" Public Works Votes Darling Harbour Whary	··· ··· ···		2 7				
" Darling Harbour wharv	es resumptions	0,010,212 11		(c)12,066,002	1 7	212,400,739 15	11
Carried forwa	rd £					212,400,739 15	11

(a) Expenditure on Electric Power Stations, etc. transferred to Railway Capital.
 (b) These figures include expenditure not taken into Capital Debt of Metropolitan Water, Sewerage and Drainage Board.
 (c) Includes £336,060, the equivalent of Sinking Fund Contribution from 1/7/1908 to 30/6/1913 plus interest compounded to 30/6/1928, written off, and excludes £358,314 7s. 11d. Valuation Capital.

SERVICES PROVIDED FOR BY LOANS.

DETAILS of Net Expenditure for Public Works and Other Services provided for by Loan Acts from Year 1853 to 30th June, 1942—continued.

2

HEAD OF SERVICE.	th June, 1942—conti		TOTAL.
		1	
D. Li f.	£ s. d	. £ s. d.	£ s. d.
Brought forward £	•••••		212,400,739 15 11
STATE UNDERTAKINGS—continued.	in the second	and the second s	Contractor of the second
INDUSTRIAL— Government Dockyard, Newcastle Rozelle Joinery Works State Brickworks—Botany State Lime Quarry—Establishment		$egin{array}{rrrrrrrrrrrrrrrrrrrrrrrrrrrrrrrr$	
Uhr's Point Timber Yard and Depot State Cement Works State Trawlers State Power Station State Saw Mills	······	$\begin{array}{rrrrrrrrrrrrrrrrrrrrrrrrrrrrrrrrrrrr$	
£ s. d. Murrumbidgee Irrigation Area 10,238,555 7 8 Less—Transferred to Yanco Power Station 87,719 6 5		10,150,836 1 3	
Отнек— Government Tourist Bureau and Tourist Resorts†—			11,530,986 13 8
Jenolan Caves—Accommodation House Wombeyan Caves-Accommodation House Yarrangobilly Caves — Accommodation House	$\begin{array}{rrrrrrrrrrrrrrrrrrrrrrrrrrrrrrrrrrrr$	- Jane - State -	
Hotel Kosciusko The Creel, Thredbo Tourist Resorts Generally (Railway Dept.)	$\begin{array}{c} 3,111 \\ 11,734 \\ 18 \\ 10 \\ 25 \\ 0 \\ 68,000 \\ 0 \\ 0 \\ \end{array}$	172 677 0 0	male" well
Water Conservation and Irrigation— Water and Drainage Trusts, &c Storage Reservoir at Keepit Storage Reservoir at Wyangala Wentworth Irrigation Area Hunter River Irrigation	$\begin{array}{rrrrrrrrrrrrrrrrrrrrrrrrrrrrrrrrrrrr$	173,677 0 0	
North-West District Water Conservation River Murray Lands Settlement } Coomealla Irrigation Area } River Murray Commission	$\begin{array}{cccccccccccccccccccccccccccccccccccc$		
Country Towns Water Supply Country Towns Sewerage and Drainage	*3,139,102 12 4 *1,674,638 7 9	9,329,173 2 3	Andreas and a second se
Glebe Island Abattoirs New Public Abattoirs—Homebush Meat Distributing Depot, Pyrmont Erskineville Housing Scheme	·····	$\begin{array}{c cccccc} 4,813,741 & 0 & 1 \\ & 41,624 & 5 & 1 \\ 1,598,533 & 2 & 11 \\ & 99,783 & 10 & 3 \\ & 74,790 & 13 & 5 \end{array}$	
Housing Board— Housing Fund Stannumville Settlement Observatory Hill Resumed Area	$\begin{array}{rrrrrrrrrrrrrrrrrrrrrrrrrrrrrrrrrrrr$		
Rural Bank of New South Wales— Home Building Scheme Agency Rural Industries Agency	$\begin{array}{cccccccccccccccccccccccccccccccccccc$	1,693,960 7 7	Land-Land
Closer Settlement Agency Hydro-Electric Schemes Port Kembla Power Station and Transmission		410,167 3 6 1,637,888 6 4	and and a second
System, &c Sydney — Port Kembla Electrical Inter- connection		673,301 2 9 73,221 10 5	Annan SA.
Carried forward £		20,619,861 4 7 2	23,931,726 9 7

† Removed from the provisions of the Special Deposits (Industrial Undertakings) Act, 1912-30, as from 1st July, 1936. * Includes credit to General Loan Account representing balance of Capital Repayment not required for Sinking Fund purposes as follows:-

Water and Drainage Trusts									£	s.	d.	
Country Towns Water Supply	•••		***	 					 200,956	16	3	
Country Towns Sewerage	•••	***		 	***	***			 2,196,618	7	7	
country towns bewerage	***	***	***	 		100	469		 883,276		7	
							1.8	N.S.S.				

SERVICES PROVIDED FOR BY LOANS.

DETAILS of Net Expenditure for Public Works and other Services provided for by Loan Acts from Year 1853 to 30th June, 1942—continued.

HEAD OF SERVICE.	Амот	UNT.	TOTAL.
Brought forward £	£ s. d.	£ s. d. 20,619,861 4 7	£ s. d 223,931,726 9 7
STATE UNDERTAKINGS-continued.		control might offer any	
OTHER—continued.		Same Street and States I he	and the minister
Dyke End Dredge Repair Shop—Newcastle Government Dockyards, Newcastle, and Dyke		21,806 14 11	
End Establishment-Extensions and In-		Successive Internation	
vestigations of Dockyard Site Newcastle Government Engineering and Ship-		324 19 0	
building Yards—Facilities for Ship			Sand states
Construction State Coal Mine, Lithgow		$\begin{array}{rrrrrrrrrrrrrrrrrrrrrrrrrrrrrrrrrrrr$	
Yanco Power Station	6,954 12 2	,	In the Last of B
£ s. d. Add—Transferred from Mur-			A want shalls
rumbidgee Irrigation Area 87,719 6 5		St. La Braile I	
Less—Repayment 2,593 5 5	85,126 1 0		and the second second
		92,080 13 2	91 910 676 10
			21,319,676 10
MISCELLANEOUS.	Salara and		200 min 100
PUBLIC BUILDINGS AND SITES, &c			
Justice— Court-houses, Police-stations, Lockups, etc.	888,624 15 11		- martine 12
Gaols	$\begin{array}{rrrrrrrrrrrrrrrrrrrrrrrrrrrrrrrrrrrr$		
New Police Barracks, Redfern	33,012 15 5		a manager and
New Water Police Court, Sydney	9,923 13 7		
Central Police Court—Site and Buildings	$\begin{array}{rrrrrrrrrrrrrrrrrrrrrrrrrrrrrrrrrrrr$		
Supreme Court Law Offices, Chancery Square	1,900 0 0		and man the
Queen's Square Courts	2,521 0 7		Contraction of the
Steam Launch, Water Police	2,730 0 0		Provent Co.
Penitentiary, Long Bay	50,992 6 0		
Juvenile Reformatories	$\begin{array}{cccccccccccccccccccccccccccccccccccc$		
Site and Buildings, Boys' Reformatory Trial Bay Prison	33,610 6 0		
Emu Plains Prison Farm	8,365 1 1	1 494 979 9 7	at a most in the
Agriculture—		1,424,878 8 7	2 Calif
Tottenham and Trangie Wheat-growing			
Advances to Settlers for Fallowing Land			
Do Necessitous Farmers Veterinary Station, Glenfield	$\begin{array}{c ccccccccccccccccccccccccccccccccccc$		
Grain Elevators Construction—	21,100 10 0	Line hore 13	- Alter Alter
Cost of Plans and Specifications for complete		an disk List and a state	Bernard and
Scheme for Bulk-handling of Wheat		Part Parts	
Conversion of Railway Waggons for Carriage of Bulk Wheat	90,000, 0, 0		
Sydney Terminal Elevator Construction			Runday Fail
Newcastle Terminal Elevator	914 497 19 6	They be wanted	and the second second
Country Grain Elevator Construction		La trappolation of start	Canada Sara
Sundry Expenditure Act, 63 Vic. No. 42	1,874 2 0	7,163,200 8 0	
Land-Ordinary-		.,	Alexandra Manual
Migration-Land Development and Land	19 409 10 1	and some significant	
Loan to Pastures Protection Boards for Pur-	13,483 12 1		
chase of Wire-netting, &c			
Thinning-out and Improving Forest Reserves	4		CONTRACTOR NO.
and Crown Lands	110 0 0		
Advances to Settlers for Wheat-growing Advances t Settlers in Financial difficulties		Sale States	
owing to Drought, &c	17 650 5 11		Contra to
Prickly Pear Eradication on Crown Lands	23,234 9 9		
Animal Industry Depots	6,244 10 4		A STATE AND A STATE
Border Railways (Surveys)	8,065 13 11	and the second	
Returned Soldiers' Settlements-Lands, &c	3,203,587 19 0	3,852,679 19 11	
			245,251,403 0
Carried forward £		12,440,758 16 6	240,201,400 0

-

SERVICES PROVIDED FOR BY LOANS.

DETAILS of Net Expenditure for Public Works and other Services provided for by Loan Acts from Year 1852 to 30th June, 1942—continued.

30th June	, 1942—continued.		
HEAD OF SERVICE.	Амс	DUNT.	Total.
Brought forward	£ s. d.	£ s. d. 12,440,758 16 6	£ s. d. 245,251,403 0 1
MISCELLANEOUS—continued.			
PUBLIC BUILDINGS AND SITES, &Ccontinued.		Lange Conte	and a second of the second of
Closer Settlement—			
Purchase Myall Creek Estate Acquisition of Land —Advances Purchase—CanallyEstate	0 1 1 0	8,309,071 2 0	encarpii custreli hiterationitati potenationitati
Educational and Scientific— Sydney University New England University College £ s. d.	$\begin{array}{cccccccccccccccccccccccccccccccccccc$		All scales of the second
Public Schools 5,948,443 10 3 Add—Transferred from 4,500 0 0 Railways 4,500 0 0	5,952,943 10 3	Source and Constants Source Departments Inspect - Skewel Victory	And Langest
Sydney Grammar School—Purchase of Site Technical Colleges and Technological Museums Agricultural Colleges, Farms, and Viticultural Stations	$\begin{array}{rrrrrrrrrrrrrrrrrrrrrrrrrrrrrrrrrrrr$	and the second states	mail silder .
School of Mines—Metallurgical and Assay Works Free Public Library	$\begin{array}{rrrrrrrrrrrrrrrrrrrrrrrrrrrrrrrrrrrr$		bas winds
National Library, including Mitchell Library Observatory	$\begin{array}{cccccccccccccccccccccccccccccccccccc$	har marke small	- I AND - I AN
Australian Museum National Art Gallery	59,920 1 3 68,874 11 7		
Teachers' Training Colleges	115,665 1 10		No. 19 No. 19
Scheyville Training Farm	$\begin{array}{cccccccccccccccccccccccccccccccccccc$	ne-mainely behalf	
Charitable Institutions— Mental Hospitals State Hospitals and Homes—Institutions	1,659,919 19 7	8,351,469 10 1	
for Care of the Sick, Indigent, Aged and Infirm Woolloomooloo Day Nursery Child Welfare Department—	$\begin{array}{cccccccccccccccccccccccccccccccccccc$		and spectrum
Depots, Farms, Homes \pounds s. d. and Hostels 178,859 19 8 AddTransferred from Railways 5,150 0 0			
Subsidised Hospitals—New Buildings, Im- provements, Additions, New Equipment and Furnishings—	184,009 19 8		
$\begin{array}{cccc} & \pounds & \text{s. d.} \\ \text{Departmental Votes} & 1,185,731 & 16 & 1 \\ \text{Hospitals Commission} & 1,276,563 & 3 & 9 \\ \end{array}$	2,462,294 19 10	1 700 000	
Fire tation:	•••••	4,708,993 4 0 70,645 6 10	
Re reation-			Salaria Langel
Domain Botanical Gardens Public Baths National Park—Buildings and Improvements Public Reserves, Parks and Places of Public	$\begin{array}{cccccccccccccccccccccccccccccccccccc$	A second s	
Recreation or Resort Kuring-gai Chase—Improvements Sydney Sports Ground—Improvements Moore Park Sports Ground—Improvements Taronga Park—Improvements	$\begin{array}{rrrrrrrrrrrrrrrrrrrrrrrrrrrrrrrrrrrr$		
Carried forward £		956,350 4 5 34,837,288 3 10	245,251,403 0 1
2			210,201,405 0 I

SERVICES PROVIDED FOR BY LOANS.

DETAILS of Net Expenditure for Public Works and other Services provided for by Loan Acts from Year 1853 to 30th June, 1942 -continued.

Soun June, 19)42—continued.		
HEAD OF SERVICE.	Амот	JNT.	Total.
Les a l'Asia have and a la seconda de la	£ s. d.	£ s. d.	£ s. d.
Brought forward £	·	34,837,288 3 10	245,251,403 0 1
MISCELLANEOUS—continued.	A Transfer		ripping parents
PUBLIC BUILDINGS AND SITES, &ccontinued.		the strengt man the	
Administrative Establishments— Colonial Secretary's and Public Works Offices Public Works Department—Buildings other than Head Office Treasury Buildings	157,331 7 7 3,809 19 0 62,944 6 3		
Board of Health Offices Registrar-General's Offices Justice Department and Crown Law Offices Police and Prisons Department Lands Department—Head Office	$\begin{array}{cccccccccccccccccccccccccccccccccccc$		
Do —Buildings other than Head Office Public Instruction Department Department of Agriculture—New Offices Government Stores	$\begin{array}{cccccccccccccccccccccccccccccccccccc$		and under re-
Aborigines Protection Board Labour and Industry Department Taxation Department Director of Food Relief (Old Taxation Building, George-street North)	$\begin{array}{cccccccccccccccccccccccccccccccccccc$		
Government Relief Premises, Parramatta (Old Macquarie Street Asylum) Weights and Measures Office Forestry Commission—Country Offices	$\begin{array}{cccccc} 78 & 5 & 2 \\ 11,112 & 15 & 10 \\ 54 & 3 & 2 \\ 58 & 7 & 1 \end{array}$	and arright of contact	i ballandadi. Int handradi. IT anglesan Internation
Resumed Properties Department Government Motor Garage (Bay Street)	$ \begin{array}{cccccccccccccccccccccccccccccccccccc$	867,380 19 2	
SUNDRY WORKS AND SERVICES National Fitness Camp Observatory Hill—Buildings for Immigration	8,386 5 0		
RequirementsParliament HouseMortuary, Sydney and NecropolisRoyal MintGovernment House	$\begin{array}{cccccccccccccccccccccccccccccccccccc$		
"Hill View," Governor's Country Residence Central Electric Light Station—Plant, &c Fisheries Governor Phillip's Statue—Foundations	$\begin{array}{rrrrrrrrrrrrrrrrrrrrrrrrrrrrrrrrrrrr$	and an indul of	
Buildings, Martin-place Mercantile Explosives—Purchase of Launch Middle Harbour Magazine Station—Building and Equipping New Lighter Compensation, Sale, or Lease, Mining Act	$\begin{array}{rrrrrrrrrrrrrrrrrrrrrrrrrrrrrrrrrrrr$		
Land, Neild Avenue, Paddington, Act No. 23, 1909 Waterside Workers' Institute Royal Naval House	$\begin{array}{rrrrrrrrrrrrrrrrrrrrrrrrrrrrrrrrrrrr$		
Government Printing Office, Building and Machinery Pilot Steamer "Ajax" New Pilot Steamer "Captain Cook"	86,362 14 10 40,499 19 8 75,713 10 6		
Levelling, etc. of Crown Lands Land, Phillip and Bridge Streets Board of Health—Disinfecting Station and Machinery	$\begin{array}{rrrrrrrrrrrrrrrrrrrrrrrrrrrrrrrrrrrr$		ALC: MARK
Carried forward £	426,119 13 10	35,704,669 3 0	245,251,403 0 1

SERVICES PROVIDED FOR BY LOANS.

DETAILS of Net Expenditure for Public Works and other Services provided for by Loan Acts from Year 1853 to 30th June, 1942—continued.

30th Jur	ne, 1942—continued.		
HEAD OF SERVICE.	Ам	OUNT	TOTAL.
Brought forward :	£ s. d. 4 26,119 13 10	£ s. d. 35,704,669 3 0	£ s. d. 245,251,403 0 1
MISCELLANEOUS—continued.			
PUBLIC BUILDINGS AND SITES, &C.—continued.			
SUNDRY WORKS AND SERVICES—continued. Motor Garage and Timber Yard, Cumberland	and the second se		in the part of
Street New Store Depot at Leichhardt	. 24,166 9 10		
Do do (<i>Stock</i>) Land at Rhodes		Sroal Nontrustin in a	
Building, 211 Kent Street, Sydney Cottage, Long Bay, Resumed Propertie	. 13,818 17 0		Carl St. State State
Department Cottage—Unanderra, Resumed Properties	300 0 0		
Department			
Department of Public Works- Testing Branch Working Account	4,000 0 0		-
Waratah Quarry Working Account Furniture Workshops, Drummoyne-Build-	1,374 18 3		and the stand
ings, etc	8,630 15 10	-1. 12 P. C. S. S. S. S.	
Sundry Works charged to Railways and Tramways Votes	233,537 5 11	1 - D - Wald Law Start	C.S. March
Royal Agricultural Society of New South Wales—Erection of Commemorative			
Pavilions Ivanhoe Soldiers' Memorial Hall—Building	175,000 0 0	and the second	. south a start and a start a s
Electric Transmission—Hawkesbury Agricul-	300 0 0		
tural College to Windsor Council Newnes Shale Oil Undertaking — Loan to assist in the development of the Under-	189 4 4		
taking	166,000 0 0	1. P. S. Martin	
Aerodromes and Landing Grounds	4,936 0 0 49,633 6 3	A CONTRACTOR	
Sundry Works, Lithgow Establishment of Aboriginal Stations	$\begin{array}{rrrrrrrrrrrrrrrrrrrrrrrrrrrrrrrrrrrr$		Lenanselati
		1,271,906 11 5	
HARBOURS AND RIVERS NAVIGATION-			36,976,575 14 5
Improvements to Harbours and Rivers Wharves, Docks and Appliances, &c	$\begin{array}{rrrrrrrrrrrrrrrrrrrrrrrrrrrrrrrrrrrr$		ALL YZ PRANAL
Less Transferred to Sydney Harbour Trust		$\begin{array}{rrrrrrrrrrrrrrrrrrrrrrrrrrrrrrrrrrrr$	
			9,843,531 0 8
Circular Quay Improvements			145,768 13 6
ROADS, BRIDGES AND PUNTS			
Roads and Bridges generally		12,792,321 14 8	
Punts		36,040 1 4	
to the passing of the Sydney Harbour Bridge Act No. 23, 1922 Expenditure under Appropriations sub-	19,098 4 4		
sequent to the passing of the Sydney Harbour Bridge Act No. 23, 1922	8,085,091 10 8		
		8,104,189 15 0	20.000
Carried forward		-	20,932,551 11 0
Carried forward £	••••••	••••••	313,149,829 19 8

SERVICES PROVIDED FOR BY LOANS.

DETAILS of Net Expenditure for Public Works and other Services provided for by Loan Acts from Year 1853 to 30th June, 1942—continue1.

HEAD OF SERVICE.	Амс	OUNT.	TOTAL.
Brought forward £	£ s. d.	£ s. d.	£ s. 6 313,149,829 19
MISCELLANEOUS—continued.			
LOCAL GOVERNMENT WORKS AND SERVICES- Miscellaneous Works to be carried out by Shires and Municipalities			1,695,562 11
PUBLIC WATERING PLACES	••••••		50,936 16 1
RELIEF OF UNEMPLOYMENT— Advances to Shires and Municipalities under Contract for Repayment and to provide for relief of unemployment generally		the second second	17,291,340 10 1
DARLING HARBOUR WHARVES RESUMPTIONS— (Balance transferred to Sydney Harbour Trust,			Lance at hi history, 1 Ortuge, 1
	••••	••••••	14,658 13
IMMIGRATION	•••••	••••••	*569,930 0
NORTON GRIFFITHS & CO., AGREEMENT- General Expenses, Commission, &c	•••••		89,282 12
TOTAL, STATE SERVICES	•••••		332,861,541 4
COMMONWEALTH SERVICES— Construction of Telegraph and Telephone Lines Post and Telegraph Offices Post and Telegraph Offices Fortifications and Defence Works Lighthouses Customs Buildings Quarantine Buildings Government Dockyard—Cockatoo Island Naval Victualling Stores, Darling Harbour	······	$\begin{array}{cccccccccccccccccccccccccccccccccccc$	3,965,936 17 1
PUBLIC WORKS, QUEENSLAND (prior to separation from New South Wales on 10th December, 1859)—Public Works and BuildingsPublic Works and BuildingsHarbours and RiversRoads and Bridges	·····	$\begin{array}{rrrrrrrrrrrrrrrrrrrrrrrrrrrrrrrrrrrr$	49,855 8
TOTAL, ALL WORKS AND SERVICES		£	336,877,333 10
Old Loans and General Loan Account (see page 156) Railways Loan Account (see page 156)	••••••	$\begin{array}{rrrrrrrrrrrrrrrrrrrrrrrrrrrrrrrrrrrr$	$^{+442,267,823}$ 9 1
Grand Total			779,145,157 0

ount	a Debenfures, inscribed Stock and Treasur	y Bills, paid o	n, per Publi	ic Debt S	tatemen	it (see r	age 175)				749,493,638 12	6
	Less Paid from Consolidated Revenue Fun					(a) (a)		11,339,892		9	110,100,000 11	
	Paid off from Closer Settlement Fund				÷.				1.00			
	Paid off from Commonwealth Treasur							114.522.000				
	Paid off by State Debt Commissioners				• •							
	Paid off from Water and Drainage Lo	an Redematio	n Fund (Aat	No 14	1019)	***	** **					
	Daid off from National Daht Cinking I	an neuemptio	n runu (Act	110. 44,	1912)	••	** **	148,041	1000 C	1000		
	Paid off from National Debt Sinking I	und		· · ·	1	14		24,429,421				
	Municipal Debentures paid off, charg	ed to Works V	otes and Sir	iking Fu	nd (Tru	st Fund)	287,700	0	0		
	Treasury Bills paid from General Loa	n Funds						145,500,769	15	5		
	Included under head of Immigration				· · · · ·	24		375,500	0	0		
	Advances to Settlers' Stock, cancelled;	in terms of Sec	tion 18 of Go	vernmen	tSaving	s Bank	Act. 1906	305 000	0	Õ		
	Advances to Settlers' Stock-Conversi	on under Debt	Conversion	Agreem	ent Acts	Nos 2	7 and 60			R		
								120,050	Ő.	0		
	Debt taken over by the Commonwes	Ith Governme	ent in resne	ect of tr	ansferre	ad prop	arties in	120,000	U			
	accordance with the provisions	of Financial A	greeneut P	atificatio	n Aot 1	ase proj	ertres III		10	-		
	accordance with the provisions	or i manorar n	greement It	auncatio	n Act, 1	040	•• ••	4,788,004	14	1	007 005 015 9	7
								The state of the second	10 - 10 -	-	307,225,815 2	
											110 000 000 0	11

442,267,823 9 1

M. K. WEIR, Under Secretary and Comptroller of Accounts. The Treasury, New South Wales, Sydney, 11th August, 1942.

H. T. THOMPSON, Accountant.

LOANS EXPENDITURE SUSPENSE ACCOUNT.

STATEMENT of RECEIPTS and PAYMENTS during the Year ended 30th June, 1942.

SERVICE.	Dr. Balance on 30th June, 1941.	Payments during the Year ended 30th June, 1942.	Total.	Receipts during the Year ended 30th June, 1942.	Dr. Balance on 30th June, 1942.				
Minister for Public Health— Subsidised Hospitals—New Buildings, Improvements, Additions, New Equipment and Furnishings Metropolitan Meat Industry Commissioner—To provide for Additional Cold Storage Accommodation	£ s. d.	$\begin{array}{cccccccccccccccccccccccccccccccccccc$	$\begin{array}{cccccccccccccccccccccccccccccccccccc$	$\begin{array}{cccccccccccccccccccccccccccccccccccc$	£ s. d.				
Aborigines Welfare Board—Establishment of Aboriginal Station at Walgett		$\begin{array}{cccc} 492 & 0 & 0 \\ 1,150 & 0 & 0 \end{array}$	$\begin{array}{rrrr} 492 & 0 & 0 \\ 1,150 & 0 & 0 \end{array}$	$\begin{array}{cccc} 492 & 0 & 0 \\ 1,150 & 0 & 0 \end{array}$					
Relief of Unemployment To provide Charcoal for Producer Gas Units—Establishment of Production and Distribution Centres—Research, including Land, Buildings, Plant Equipment, etc	1,473 11 3 , 22,480 14 2	503,990 0 0 45,637 15 4	505,463 11 3	505,463 11 3					
To provide for Supplementation of the Government Printer's Working and Stores Advance Account in Special Deposits Account	50,000 0 0	40,057 10 4	$ \begin{array}{cccccccccccccccccccccccccccccccccccc$	$ \begin{array}{rrrrrrrrrrrrrrrrrrrrrrrrrrrrrrrrrrrr$	••••••••••				
Closer Settlement Agency	. 10,000 0 0	576 14 0	$\begin{array}{rrrrrrrrrrrrrrrrrrrrrrrrrrrrrrrrrrrr$	$\begin{array}{rrrrrrrrrrrrrrrrrrrrrrrrrrrrrrrrrrrr$	······				
Sydney Harbour Section—Towards Construction of Works Generally and for the Improvement of the Port		12,000 0 0	12,000 0 0	12,000 0 0					
Duplication of Railway Lines Railway Construction—Sandy Hollow to Maryvale and Reconditioning of Existing Line—Muswellbrook to Sandy Hollow	107 905 0 0	$\begin{array}{rrrrrrrrrrrrrrrrrrrrrrrrrrrrrrrrrrrr$	$\begin{array}{cccccccccccccccccccccccccccccccccccc$	$\begin{array}{cccccccccccccccccccccccccccccccccccc$					
National Emergency Services—To provide for Protection and other Services under the National Emergency Scheme Main Roads Department— Country Main Roads Fund—Construction and Reconstruction of Country Main Roads	. 8,649 0 9	16,682 8 7	25,331 9 4	25,331 9 4					
Department of Public Works— Harbours and Rivers—		$\begin{array}{cccccccccccccccccccccccccccccccccccc$	$\begin{array}{cccccccccccccccccccccccccccccccccccc$	$\begin{array}{cccccccccccccccccccccccccccccccccccc$	••••••				
Newcastle Floating Dock Construction of Shipbuilding Yards at Newcastle, Dyke End Area, Carrington	. 39 4 3	$\begin{array}{rrrrrrrrrrrrrrrrrrrrrrrrrrrrrrrrrrrr$	$\begin{array}{rrrrrrrrrrrrrrrrrrrrrrrrrrrrrrrrrrrr$	$\begin{array}{rrrrrrrrrrrrrrrrrrrrrrrrrrrrrrrrrrrr$					
National Library Additions Public Buildings Generally—Construction, Additions, Improvements and Acquisition of Sites Electrical—		$\begin{array}{ccccccccc} 3,500 & 0 & 0 \\ 11,802 & 19 & 0 \end{array}$	$\begin{array}{cccccccccccccccccccccccccccccccccccc$	$\begin{array}{cccccccccccccccccccccccccccccccccccc$					
To provide a Working Account for the Yanco Power Station—The amount to be carried to Special Deposits Account	$\begin{array}{cccccccccccccccccccccccccccccccccccc$	47,511 19 4	$\begin{array}{rrrrrrrrrrrrrrrrrrrrrrrrrrrrrrrrrrrr$	$\begin{array}{rrrrrrrrrrrrrrrrrrrrrrrrrrrrrrrrrrrr$	·····				
Erection of Cottages at Bathurst and Orange		73,704 12 0	73,704 12 0	73,704 12 0					
Department of Agriculture –		116,578 4 1	116,578 4 1	116,578 4 1					
North-west Water Conservation Scheme—Cost of Investigations		522 14 8	522 14 8	522 14 8					
To provide for the Construction of a Reservoir on the Namoi River at Keepit and for Works incidental thereto	2,416 11 1	$\begin{array}{rrrrrrrrrrrrrrrrrrrrrrrrrrrrrrrrrrrr$	$\begin{array}{rrrrrrrrrrrrrrrrrrrrrrrrrrrrrrrrrrrr$	$\begin{array}{rrrrrrrrrrrrrrrrrrrrrrrrrrrrrrrrrrrr$	······				
Totals £				2,570,288 14 8					
Totals f 307,333 1 2,262,955 13 7 2,570,288 14 8 2,570,288 14 14 14 14 14 14 14 14 14 14 14 14 <th< td=""></th<>									

*10543-0

No. 7.

GOVERNMENT RAILWAYS FUND, STATE TRANSPORT CO-ORDINATION FUND, METROPOLITAN TRANSPORT TRUST GENERAL FUND, ROAD TRANSPORT AND TRAFFIC FUND, NEWCASTLE AND DISTRICT TRANSPORT TRUST GENERAL FUND, AND SYDNEY HARBOUR TRUST FUND.

Accounts.	Balances on 30th June, 1941.	Receipts during the Year ended 30th June, 1942.	Total.	Payments during the Year ended 30th June, 1942.	Balances on 30th June, 1942. Cr.
Government Railways Fund	£ s. d. 730,994 2 3	£ s. d. 33,768,373 15 6	£ s. d. 34,499,367 17 9	£ s. d. 33,050,305 7 5	£ s. d. *1,449,062 10 4
State Transport Co-ordination Fund	2,357 17 0	60,460 16 9	62,818 13 9	26,382 3 3	*36,436 10 6
Metropolitan Transport Trust General Fund	525,469 18 9	6,049,250 1 11	6,574,720 0 8	6,082,983 19 0	*491,736 1 8
Road Transport and Traffic Fund	3,324 0 0	643 ,663 11 6	646,987 11 6	643,794 9 6	*3,193 2 0
Newcastle and District Transport Trust General Fund	44,590 6 5	485,011 0 7	529,601 7 0	476,130 19 2	*53,470 7 10
Sydney Harbour Trust Fund	1,080,977 5 11	2,246,426 6 4	3,327,403 12 3	1,965,557 18 7	*1,361,845 13 8

STATEMENT of RECEIPTS and PAYMENTS in the Year ended 30th June, 1942.

*See page 218.

M. K. WEIR, Under Secretary and Comptroller of Accounts.

H. T. THOMPSON, Accountant.

W. J. McKELL, Treasurer.

The Treasury, New South Wales, Sydney, 11th August, 1942.

I HEREBY CERTIFY that the above Statement represents the actual receipts and payments of the Treasurer on account of the Government Railways Fund, State Transport Co-ordination Fund, Metropolitan Transport Trust General Fund, Road Transport and Traffic Fund, Newcastle and District Transport Trust General Fund and Sydney Harbour Trust Fund during the year ended 30th June, 1942, and is in accordance with the requirements of the Audit Act, 1902, section 58.

Given under my hand this 22nd day of September, 1942.

E. H. SWIFT, Auditor General.

No. 8.

MISCELLANEOUS ACCOUNTS.

STATEMENT of RECEIPTS and PAYMENTS in the Year ended 30th June, 1942.

Accounts.	Balance on 30	0th June 1941.	Receipts during the year		Payments during the year	Balance on 30th June, 1942.			
	Dr.	Cr.	ended 30th June, 1942.	Total.	ended 30th June, 1942.	Dr.	Cr.		
Advances for Departmental Working Accounts and other	£ s. d.	£ s. d.	£ s. d	. £ s. d.	£ s. d.	£ s. d.	£ s. d.		
purposes, and Advances to be recovered	9,720,669 15 10		1,521,396 5 2	2 8,199,273 10 8	1,565,946 6 0	*†9,765,219 16 8			
Commonwealth Treasury Bills (Sydney) Account		31,925,000 0 0	131,140,000 0 0	163,065,000 0 0	131,135,000 0 0		*31,930,000 0 0		
Cornsacks Purchase Suspense Account	159 1 11		75 13 9	83 8 2		*83 8 2			
Grain Elevators-Freight Suspense Account	4,891 14 6		2,500 0 0	2,391 14 6	$5\ 19\ 2$	*2,397 13 8			
Metropolitan Water, Sewerage, and Drainage Board—Ad- vance Account (Act No. 50, 1924)	5,005,108 6 3		60 195 1F	1000.000 00.00					
Miners' Accident Relief (Repeal) Act, No. 46, 1916 (section 6)		77,000 0 0	68,135 15 4	4,936,972 10 11		*4,936,972 10 11			
Revenue Deficit Loans (Funding) Account			•••••	77,000 0 0			*77,000 0 0		
entre de la contra		6,290,000 0 0	••••••	6,290,000 0 0	395,000 0 0		*5,895,000 0 0		

* See page 218 and 220.

† See pages 152 to 153.

M. K. WEIR, Under Secretary and Comptroller of Accounts. The Treasury, New South Wales, Sydney, 11th August, 1942.

H. T. THOMPSON, Accountant.

W. J. McKELL, Treasurer.

Statement F.

ADVANCES FOR DEPARTMENTAL WORKING ACCOUNTS AND OTHER PURPOSES, AND ADVANCES TO BE RECOVERED.

PARTICULARS.	DEBIT BALANCES on 30th June, 1941.	Payments during Year ended 30th June, 1942.	Total.	Repayments during Year ended 30th June, 1942.	DEBIT BALANCES ON 30TH JUNE, 1942.
Advances for Departmental Working Accounts-	£ s. d.	£ s. d.	£ s. d.	£ s. d.	£ s. d.
Advances to Public Officers for Purchase of Motor Cars-Working Account	27,500 0 0	~ u.	27,500 0 0		27,500 0 0
Government Printer-Stamp Purchases Advance	2,500 0 0		2,500 0 0		2,500 0 0
State Coal Mine-Advance to meet Working Expenses	30,000 0 0		30,000 0 0		30,000 0 0
Public Instruction-Furniture Workshops Working Account	6,000 0 0		6,000 0 0	********	6,000 0 0
Resumed Properties Working Account	2,000 0 0		2,000 0 0		2,000 0 0
Producer Gas from Charcoal-Working Account	5,000 0 0	18,000 0 0	23,000 0 0	23,000 0 0	
Controller of Salvage-Advance for Working Account	1,000 0 0		1,000 0 0		1,000 0 0
Department of Public Works-		a la company a sur		A LEADER CONTRACT	
Dyke End Dredge Repair Shop, Newcastle—Working Account	8,000 0 0		8,000 0 0	8,000 0 0	
Engineering and Shipbuilding Undertaking, Newcastle-Working Capital		12,000 0 0	12,000 0 0	12,000 0 0	
Leichhardt Store Depot-Working Account	4,500 0 0		4,500 0 0		4,500 0 0
Hospitals' Working Account	50,000 0 0		50,000 0 0	********	50,000 0 0
Other Purposes—					
Board of Fire Commissioners of New South Wales-London Transactions Account		6 1 10	6 1 10	1 16 1	4 5 9
Commonwealth Government-Advances in London	25,000 0 0	953,000 0 0	978,000 0 0	953,000 0 0	25,000 0 0
Commonwealth Advance for Technical Training of skilled tradesmen for Defence Services		15,000 0 0	15,000 0 0	171 0 0	15,000 0 0
Dingo Extermination Board of Control	$628 \ 10 \ 3$	********	$628 \ 10 \ 3$	171 9 9	457 0 6
Commonwoolth Works		42,475 19 0	42,475 19 0	41,538 0 9	937 18 3
Family Endowmant Fund Advances	2,498,983 16 1	42,410 10 0	2,498,983 16 1	41,550 0 5	2,498,983 16 1
Forbes Hospital—Advance	750 0 0		750 0 0		750 0 0
Government Tourist Bureau-Advances re Interest and other Charges	95 440 1 2		25,449 1 3		25,449 1 3
Hay, Alexander-Advance re Mount Royal Copper Mines	9 750 0 0		2,750 0 0		2,750 0 0
Immobilisation of Small Craft within Eastern Command		13,426 13 5	13,426 13 5	455 11 2	12,971 2 3
London Payments-Adjustment Account	8,536 11 7	273,982 0 2	282,518 11 9	261,223 9 1	21,295 2 8
Moxham, H. P. and H. CAdvance to sink a Bore	408 19 10		408 19 10	164 0 7	244 19 3
National Park Trust-Advance	801 9 1		801 9 1		801 9 1
National Art Gallery of New South Wales—Purchase of Works of Art	•••••	347 4 11	347 4 11	94 14 11	$252 \ 10 \ 0$
New England University—London Transactions Account		33 11 5	33 11 5	23 6 5	10 5 0
New South Wales Agent General, London-Advance to cover cost of publications supplied by United States of America-Government Printing Office	1 0 0		4 2 2		$4\ 2\ 2$
Carried forward	2,699,812 10 3	1,328,271 10 9	4,028,084 1 0	1,299,672 8 9	2,728,411 12 3

STATEMENT of PAYMENTS and REPAYMENTS during the Year ended 30th June, 1942.

ADVANCES FOR DEPARTMENTAL WORKING ACCOUNTS, &c .- continued.

Statement of Payments and Repayments during the Year ended 30th June, 1942-continued.


PARTICULARS.	DEBIT BALANCES ON 30TH JUNE, 1941.	Payments during Year snded 30th June, 1942.	Total.	Repayments during Year ended 30th June, 1942.	DERIT BALANOFS ON 30TH JUNE, 1942.
Brought forward £	£ s. d. 2,699,812 10 3	£ s. d. 1,328,271 10 9	£ s. d. 4,028,084 1 0	£ s. d. 1,299,672 8 9	£ s. d. 2,728,411 12 3
Other Purposes—continued.					
Newcastle and District Transport Trust General Fund-Advance	132,324 13 2		132,324 13 2		120 204 12 0
Northern Riverina County Council—Loan in anticipation of Subsidy	0.074 10 11	6,728 6 11	9,002 19 10		132,324 13 2
Parliamentary Representatives' Allowances—Advances		4,910 18 4	4,910 18 4	4 010 18 4	9,002 19 10
Public Trustee—Advances re Estates of deceased persons	0.047 7 7	4,300 0 0	13,147 7 7	$\begin{array}{rrrrrrrrrrrrrrrrrrrrrrrrrrrrrrrrrrrr$	6 556 7 7
Railways and Tramways—Surveys	9 703 10 3		9,703 19 3		6,556 7 7
Railway Commissioners of New South Wales—Advances re Interest on Capital in respect	0,000 10 0		0,100 10 0	•••••	9,703 19 3
of Financial Year, 1929–30	2 600 000 0 0		2,600,000 0 0		2,600,000 0 0
Railway Commissioners of New South Wales—Advances re Interest on Capital and other	,,		2,000,000 0 0	*****	2,000,000 0 0
Unarges in respect of Financial Year, 1930-31	1 200 000 0 0		4,200,000 0 0		4,200,000 0 0
Royal North Shore Hospital-Erection of Nurses' Home	6,728 4 11		6,728 4 11		6,728 4 11
Sydney Hospital—Advance	0 500 0 0		8,500 0 0		8,500 0 0
Stamp Duty and other Expenses re Loans raised in London	2,871 5 6	1,684 13 8	4,555 19 2	3,107 0 10	1,448 18 4
Sydney County Council-London Transactions		38 14 2	38 14 2	30 18 6	7 15 8
Southern Riverina County Council—Loan in Anticipation of Subsidy		4,591 1 0	4,591 1 0		4,591 1 0
State Commissioner of Taxation—Allowance		278 1 1	278 1 1	$320 \ 16 \ 8$	Cr. 42 15 7
State War Effort Co-ordination Committee—Survey Party to Northern Territory		9,038 16 5	9,038 16 5	9 14 1	9,029 2 4
Sinking Fund Contributions on State Loans raised in New York	*********	204,425 8 1	204,425 8 1	204,425 8 1	
Sheep Blowfly-Printing of Report on General Investigation thereof	40 13 6		40 13 6	15 6	39 18 0
Treasury Accountant-Advance	500 0 0		500 0 0		500 0 0
Unemployment Relief Fund-Advances	42,446 3 0		42,446 3 0		42,446 3 0
Union of South Africa-Seed Account	75 0 0	28 5 0	103 5 0	82 11 6	20 13 6
University of Sydney—London Transactions Account		$1 \ 15 \ 3$	1 15 3	1 7 5	7 10
Works undertaken for Shires and Municipalities under Contract for Repayment	255 9 0		255 9 0	35 3 0	220 6 0
Workmen's Compensation (Broken Hill) Acts, 1920-34—Advance	•••••	1,120 19 4	1,120 19 4	1,120 19 4	
Workmen's Compensation Silicosis Fund, No. 2	2,000 0 0		2,000 0 0		2,000 0 0
Young District Producers' Co-operative Association Ltd.—Advance	4,289 16 9	••••••	4,289 16 9	559 7 2	3,730 9 7
Sundry Advances repaid during the financial year, 1941-42		$527 \ 16 \ 0$	$527 \ 16 \ 0$	527 16 0	
Totals £	9,720,669 15 10	1,565,946 6 0	11,286,616 1 10	1,521,396 5 2	*9,765,219 16 8
	* See pages 151 and 819				

* See pages 151 and 218.

M. K. WEIR,

Under Secretary and Comptroller of Accounts. The Treasury New South Wales, Sydney, 11th August, 1942. H. T. THOMPSON,

W. J. McKELL, Treasurer.



155 G. OLD LOANS AND GENERAL LOAN ACCOUNT GENERAL ACCOUNT. **RECEIPTS AND PAYMENTS**

TO

30TH JUNE, 1942.

STATEMENT

OLD LOANS AND GENERAL

GENERAL ACCOUNT of RECEIPTS and

PARTICULARS.	TOTAL.		T
To PAYMENTS made to 30th June, 1942, under Loan Appropriations, on account of Railways (exclusive of Duplication of portions of Main Trunk Lines, &c., £7,789,373 13s. 2d.) Public Works, and other Services, as per Abstract of Expenditure (page 148)	£ 329,087,959	s. d	
'To REPAYMENT of Loans (exclusive of repayment of Railway Loans, £1,991,864) (page 148)	440,275,959	9 1	1
To TREASURY BILLS, paid off (exclusive of repayment of Treasury Bills issued under Loan (Railways) Act No. 14, 1915)	1M1 MOO MOO	15 (5
To PAYMENTS from amount recovered from the Mercantile Mutual Insurance Company Limited	1,513	0 (0
To REPAYMENT of Advances from the Consolidated Revenue Fund made pending Realisation of Loans Authorised	1,500,000	0 ()
To REPAYMENT to the Curator of Intestate Estates of Advances made pending Realisation of Loans Authorised	50,000	0 ()
			-
Carried forward £	922,616,202	2 7	

LOAN ACCOUNT.

G.

PAYMENTS to 30th June, 1942.

PARTICULARS.

- By PROCEEDS of SECURITIES (other than TRI Public Works and other Services provide Liability to Commonwealth Statement) ...
- By PROCEEDS of TREASURY DEFICIENCY BI Commonwealth Statement)
- By PROCEEDS of Sale of COMMONWEALTH INS issued in respect of Consolidated Reve 30th June, 1928 (per Loan Liability to Comm
- By PROCEEDS of Sale of COMMONWEALTH INSC issued in respect of Revenue Deficience Commonwealth Statement)
- By PROCEEDS of Sale of COMMONWEALTH INSU issued for Reconversion of Securities in Closer Settlement Debentures (per Loan L Statement)
- By ADVANCES to SETTLERS STOCK (per Loan Statement)
- By PROCEEDS of Sale of TREASURY BILLS Loan Liability to Commonwealth Statement)
- By PROCEEDS of Sale of TREASURY BILLS, issue to extent of £1,902,900 for redemption under Act No. 46, 1899 (per Loan Liability
- By PROCEEDS of Sale of TREASURY BILLS issued (Renewals) Amendment Act No. 30, 191 6s. 8d. (per Loan Liability to Commonwealth S
- By PROCEEDS of Sale of COMMONWEALTH TRE Revenue Services (per Loan Liability to Comm
- By PROCEEDS of Sale of Treasury Bills issued (Issue and Renewals) Act No. 51, (Renewals) Amendment Act No. 30, 19 (Issue and Renewals) Amendment Act Liability to Commonwealth Statement) ...
- By PROCEEDS of Sale of SECURITIES (other than under Inscribed Stock (Issue and Rene and Inscribed Stock (Renewals) Amend (per Loan Liability to Commonwealth Statement
- By PROCEEDS of Sale of TREASURY BILLS issued (Issue and Renewals) Act No. 51, 191 (Renewals) Amendment Act, No. 30, 191 Commonwealth Statement)
- By PROCEEDS of Sale of AUSTRALIAN CONSOLIDAT TREASURY BONDS under Debt Conversion and 60, 1931 (per Logn Liability to Commonwe
- By PROCEEDS of Sale of COMMONWEALTH TR Renewals—Revenue Services (per Loan Statement)
 - Amount of Proceeds credited to Railw Amount of Proceeds not credited to either Loan Account, viz. :---
 - Immigration Commonwealth Inscribed Stock and Acts Nos. 11, 1929, and 42, 1930 Australian Consolidated Inscribed Stoc
 - Bonds issued for Revenue Deficienc Reconversion of Australian Consol Inscribed Stock and Bonds, issued for
 - version of Closer Settlement Debent Australian Consolidated Inscribed Stoo
 - Bonds, Acts Nos. 51, 1912, and 30 issued on account of Revenue Defic
 - Commonwealth Treasury Bills-Revenue Services ...

Renewals—Revenue Services ... Treasury Bills, Act 53 Vic. No. 9 ... Treasury Bills, Act 59 Vic. No. 22 ... Treasury Bills, Acts Nos 68, 1900 & Treasury Bills, Act No. 30, 1905 ...

Dr.

Ĉr.

i de la companya de la			
	AMOUNT.	TOTAL	
EASURY BILLS) issued for	£ s. d.	£ s.	. d.
led for by Loans (per Loan 		362,233,294 18	4
••• ••• •••	•••••	4,769,653 4	8
SCRIBED STOCK and BONDS enue Fund Deficiency to monwealth Statement)		4,922,592 1	4
RIBED STOCK and BONDS ies (per Loan Liability to		5,895,000 0	0
CRIBED STOCK and BONDS issued for Conversion of		0,000,000 0	U
Liability to Commonwealth n Liability to Commonwealth		613,740 0	0
for Public Works (per		120 ,0 50 0	0
ed under Act No. 8, 1904,		103,502,052 19	0
of Treasury Bills issued by to Commonwealth Statement) d under Inscribed Stock		1,901,928 15	0
$4, \text{ to extent of } \pounds 2,333,461$ Statement)		2,330,783 14	6
REASURY BILLS, issued for monwealth Statement)		49,256,000 0	0
1 under Inscribed Stock 1912; Inscribed Stock 914, and Inscribed Stock t No. 1, 1931 (per Loan			
n TREASURY BILLS) issued ewals) Act No. 51, 1912,	•••••	46,926,654 11	6
alment Act No. 30, 1914 <i>ent</i>) d under Inscribed Stock 12, and Inscribed Stock		308,137,216 16	2
14 (per Loan Liability to 	•••••	9,965,275 13	9
wealth Statement) EASURY BILLS issued for Liability to Commonwealth		106,695,871 9	6
··· ··· ··· ···		87,996,000 0	0
ways Loan Accounts or Old Loans or General \pounds s. d.		1,095,266,114 3 12,781,237 13	9 2
724,733 3 1 Bonds,			
0 4,922,592 1 4 ck and			
cies 5,895,000 0 0 lidated or Con-			
tures 613,740 0 0 ck and 0, 1914,			
ciencies 411,228 4 0			
$\dots 49,256,000 0 0 \\ \dots 87,996,000 0 0$			
2,502,884 0 0			
1,174,700 0 0			
8,1902 755,179 4 8 336,890 0 0			
£154,588,946 13 1	•••••	1,082,484,876 10	7
	COMPLET OFFICE AND A TONY	14.00 10 10 10 10 10 10 10 10 10 10 10 10 1	1

OLD LOANS AND GENERAL GENERAL ACCOUNT of RECEIPTS and

LOAN ACCOUNT.

PAYMENTS to 30th June, 1942.

Dr. GEN	ERAL ACCOUNT	or RECEIPTS and	
PARTICULARS.	Amount.	TOTAL.	PARTICULARS.
	£ s. d.	£ 3, d.	Brought forward
Brought forward £		922,616,202 2 7	Less-Amount of Proceeds not credited to either of Loan Account-continued.
			Brought forward
			Municipal Council of the City of Sydney- Waterworks Sewerage Works Municipal Council, Darlington—Sewerage
			Municipal Council, Redfern—Sewerage Worl Newcastle Borough Council—Water Supp
			Works North Sydney Borough Council—Sewera
			Works Balmain Municipal Council—Sewerage Worl Ashfield Municipal Council—Sewerage Worl Glebe Municipal Council—Sewerage Works. Advances to Settlers Act of 1899
			Conversion under Debt Conversion Agreement 60, 1931- Conversion of-
			Advances to Settlers' Stock Closer Settlement Debentures Commonwealth Inscribed Stock and Bonds- Consolidated Revenue Fund Deficiency t
			30th June, 1928 Re-conversion of Australian Consolidate Inscribed Stock and Bonds for conversion of Closer Settlement Debentures
			Act 16 Victoria No. 39— Amount over-raised on issue of £200,000, an paid over to Sydney Railway Company Less Amount short-raised on issue of £17,50 provided from Consolidated Rovenue
			Amounts over-raised and credited to Consolidat viz.:—Act 35 Victoria No. 5 Act 36 Victoria No. 2 Act 41 Victoria No. 7
			Less-Expenses not debited to old Loans or Gene
			NET PROCEEDS credited to old Loans and General by AMOUNT TRANSFERRED from the CONSOLIDATED I terms of Act 41 Victoria No. 8, to make good raised in negotiation of Debentures authorised Act 36 Victoria No. 17. (Issue, £1,901,50 £1,725,661 6s. 11d.)
			 By AMOUNT RECOVERED from the MERCANTILE M COMPANY (Limited), to make good damage by f Agricultural College Buildings, Richmond By AMOUNT ADVANCED from CONSOLIDATED REVENU the realisation of Loans authorised By AMOUNT ADVANCED by CURATOR OF INTESTATE the realisation of Loans authorised
To CREDIT BALANCE, GENERAL LOAN ACCOUNT 30th June, 1942 Total	•• ••••••	£ 922,616,202 2 7 *208,034 18 1 £ 922,824,237 0 8	Total
M. K. WEIR, *See page 133. Under Secretary and Comptroller of Accounts,	Н.	T. THOMPSON, Accountant.	

The Treasury, New South Wales, Sydney, 11th August, 1942.

159

0		
	r	
0		

l'and a second					UI.	•	
	Амоц	NT.		Тотаг	ù.		
£	£	s.	d.	.£ 1,082,484,87		d.	
old Loans or General							
£ s. d. 154,588,946 13 1							
y— 85,000 0 0							
126,000 0 0							
$\begin{array}{cccccccccccccccccccccccccccccccccccc$			4	~			
16,000 0 0 age							
4,400 0 0							
$\begin{array}{rll} {\bf rks} & 2,500 & 0 & 0 \\ {\bf rks} & 9,700 & 0 & 0 \\ {\bf s} \dots & 9,100 & 0 & 0 \end{array}$							
424,450 0 0	155,298,629	4	11	1213			
T ACTS, Nos. 27 and	100,200,020	T					
£120,050 0 0							
907,950 0 0							
to 4,923,725 0 0							
of							
111,300 0 0	6,063,025	0	0			S RA	
nd							
$\begin{array}{cccccccccccccccccccccccccccccccccccc$						00	
ated Revenue Fund,	6,436	3	4				
£444 19 6							
$\begin{array}{cccccccccccccccccccccccccccccccccccc$	41 205	0	0				
	41,395		0				
neral Loan Account	21,494		3	161,387,991	3	0	
al Loan Account £				921,096,885	3 7	7	
REVENUE FUND, in l the amount short- d to be issued under				021,000,000			
500; net proceeds,				175 020 1	5	,	
MUTUAL INSURANCE fire to Hawkesbury				175,838 1	.0	1	
NUE FUND, pending	••••••				0	0	
E ESTATES, pending	••••	• • • • • •			0	0	
	••••	•••••			0	0	
			£	922,824,237	0	8	
••• ••• •••	•••••••••••		£	922,824,237	0	8	

W. J. McKELL, Treasurer.

Statement H.

APPENDIX TO STATEMENT OF LOAN LIABILITY TO THE COMMONWEALTH.

STATEMENT showing the result of Sales of Debentures, Bonds, Treasury Bills and Inscribed Stock from 1st July, 1941, to 30th June, 1942.*

								Charges for	Negotiation.			
Particulars.	Date of Maturity.	Amount of Principal.	Nominal Rate of Interest.		Price of Issue per cent.	Gross Amount raised.	Brokerage and Bank Commission.	Under- writing.	Advertising, Postage, and other Expenses including Stamp Duty.	Total Charges.	Net Amount credited to various Accounts.*	Annual Interest Payable.
NEGOTIATED IN AUSTRALIA-		£ s. d.	%		£ s. d.	£ s. d.	£ s. d.	£ s. d.	£ s. d.	£ s. d.	£ s. d.	£ s. d.
Commonwealth Treasury Bills-			10									
Act No. 40, 1937	15 Dec., 1941	495,000 0 0	(d)	15 Oct., 1941							495,000 0 0 (a)	7,425 0 0
	2 Mar., 1942	350,000 0 0	21 81	12 Dec., 1941	******	•••••					350,000 0 0 (b)	5,250 0 0
Revenue Services	2 ,, 1942	650,000 0 0	3.275	15 ,, 1941	•••••	*********			*******		$\begin{array}{cccccccccccccccccccccccccccccccccccc$	9,750 0 0 7,500 0 0
	16 Feb., 1942	500,000 0 0	(d)	29 ,, 1941		********					300,000 0 0 (0)	1,000 0 0
Australian Consolidated Inscribed Stock and Treasury Bonds	E.											
Act No. 53, 1936	15 Aug., 1956	95,000 0 0	31	26 Aug., 1911	100 0 0	95,000 0 0					95,000 0 0 (a)	3,087 10 0
			5	Various dates from	C	419,007 8 8]					224,138 17 5 (a)	10,475 3 9
Act No. 40, 1937	15 ,, 1946	$(e) \begin{cases} 419,007 & 8 & 8 \\ 569,992 & 11 & 4 \end{cases}$	$\left \right \right\} \left 2\frac{1}{2} \right $	30 April to 1 August, 1941.	100 0 0	569,992 11 4	1,549 1 0		737 1 7	2,286 2 7	$(e) \subset Dr.150,251 \ 18 \ 6 \ (c)$	14,249 16 3
Act No. 40, 1937		682,428 11 1	n r	Various dates from	ſ	682,428 11 1				Same in the	$\int 665,851 \ 1 \ 9 \ (a)$	22,178 18 7
Acts Nos. 51, 1912, and 30, 1914	15 ,, 1956	(e) < 100 4 8	> 31	30 April to >	100 0 0	100 4 8	2,523 5 6		1,200 12 9	3,723 18 3		3 5 2
Revenue Deficit (Funding)		928,471 4 3	JU	1 August, 1941. J	L	928,471 4 3					$Dr.244,748 \ 1 \ 6 \ (c)$	30,175 6 3 200,752 10 0
	15 ,, 1956	6,177,000 0 0	31	10 Aug., 1941	100 0 0	6,177,000 0 0					$\begin{array}{cccccccccccccccccccccccccccccccccccc$	38.655 12 0
	15 Nov., 1946	1,546,224 0 0	21	15 Nov., 1941	100 0 0	1,546,224 0 0					$(f)_{17,562,247}^{10,10} = 2 (a)$	572,128 4 11
Acts Nos. 51, 1912, and 30, 1914	15 ,, 1957	$\begin{array}{rrrrrrrrrrrrrrrrrrrrrrrrrrrrrrrrrrrr$	31 31	15 ,, 1941 10 May, 1942	100 0 0 0 100 0 0	17,603,946 0 0 3,756,260 0 0					$3,756,260 \ 0 \ 0 \ (a)$	122.078 9 0
	15 ,, 1958 15 ,, 1958	5,756,260 0 0	31	26 ,, 1942	100 0 0	700,000 0 0					700,000 0 0 (a)	22,750 0 0
NEGOTIATED IN LONDON- Commonwealth Registered Stock and Debentures-	19 ,, 1900	100,000 0 0										
Acts Nos. 51, 1912, and 30, 1914	. 1 Oct., 1944	7,517,641 17 7	3	1 Oct., 1941	99 10 0	7,480,053 13 0	16,447 0 5		1,394 16 0	17,841 16 5	7,462,211 16 7 (a)	225,529 5 2
Commonwealth Government Sterling Debentures—	1 April, 1942	574,500 0 0	1		ſ	571,627 10 0					571,627 10 0 (a)	17,235 0 0
Acts Nos. 51, 1912, and 30, 1914	1 Oct., 1942	574,500 0 0	63	1 ,, 1941	99 10 0	571,627 10 0				******	$571,627 \ 10 - 0 \ (a)$	17,235 0 0
Acts 105, 51, 1912, and 50, 1914	1 April, 1943	574,500 0 0	1	1 ,, 1011	00 10 0]	571,627 10 0					$571,627 \ 10 \ 0 \ (a)$	$17,235 0 0 \\ 17,235 0 0$
	1 Oct., 1943	574,500 0 0	1		L	571,627 10 0					571,627 10 0 (a)	17,200 0 0

* Does not include issues in respect of Renewal of Treasury Bills in Australia (see pages 174 to 175). (a) Credited to GeneralLoan Account. (b) Credited to Commonwealth Treasury Bills (Sydney) Account. (c) Credited to Revenue Deficit Loans (Funding) Account. (d) Treasury Bills discounted at 1¹/₂ per cent. per annum. (e) State's proportion of ±35,000,000 (±35,872,050 raised) Commonwealth Loan issued 30th April, 1941; balance of proceeds credited 1940-1941 (f). Balance of expenses to be brought to account 1942-1943.

STATEMENT

OF THE

PARTICULARS OF THE LOAN LIABILITY OF THE STATE

OF

NEW SOUTH WALES,

то

THE COMMONWEALTH

то

30TH JUNE, 1942.

STATEMENT OF PARTICULARS OF THE LOAN LIABILITY

YEAR Raised,	SERVICES.	AUTHORITY,	Amount Authorised to be raised,	AMOUNT OF DEBENTURES SOLD.	NET AMOUNT RAIBED.		
 185 4 –9	OLD LOANS. DEBENTURES. *Loans paid off Sydney Sewerage	 17 Vic., No. 34	£ s. d. 8,527,173 19 7 200,000 0 0	£ s. d. 8,955,900 0 0 209,030 0 0	£ s. d. 8,577,033 0 0 200,970 18 3		
1855-7 1856-61 1860-2 1868	RailwaysPublic WorksTo pay off Railway DebenturesRailways and other purposes	 18 Vic., No. 40 19 Vic., Nos. 38 & 40. 23 Vic., No. 5 29 Vic., No. 23 	$\begin{array}{cccccccccccccccccccccccccccccccccccc$	$\begin{array}{rrrrrrrrrrrrrrrrrrrrrrrrrrrrrrrrrrrr$	$\begin{array}{rrrrrrrrrrrrrrrrrrrrrrrrrrrrrrrrrrrr$		
	Total, Old Loans	£	10,920,830 18 3	11,365,830 0 0	10,872,367 17 4		

TO THE COMMONWEALTH, TO 30TH JUNE, 1942.

1			PARTICULARS OF THE SEVERAL ISSUES OF DESENTURES.											
Amount over-raised.		Amount of Rach Issur Sold.	PAID OFF.	Outstanding.	DUR DATES.	RATES OF INTEREST PRE ANNUM.	ANNUAL INTEREST ON TOTAL LOAN OUTSTANDING FOR RACH SERVICE.							
	£ s. d.	£s.d.	£	£s.d.			£ s. d.							
	25,969 6 5	8,955,900 0 0	8,955,900											
		209,030 0 0	208,980	50 0 0	1882	3 ¹ 4d. per cent. per diem, and 4 and 5 per cent. per annum.								
	·····	666,800 0 0	665,800	1,000 0 0	Permanent		50_0_0							
		410,500 0 0	410,300	200 0 0	1882	5 per cent.								
		365,600 0 0	365,400	200 0 0	1 Jan., 1890	1								
		758,000 0 0	757,600	400 0 0	1 July, 1896									
	25,969 6 5	11,365,830 0 0	11,363,980	1,850 0 0			50 0 0							

For details see Public Accounts 1940-41, pages 240 to 241.

STATEMENT OF PARTICULARS OF LOAN LIABILITY

YEAR RAISED. AMOUNT AUTHORISED DESCRIPTION OF AMOUNT OF SERVICES AUTHORITY. NET AMOUNT RAISED. TO BE RAISED. SECURITY SOLD. SECURITIES SOLD. SUBSEQUENT LOANS. £ s. d. £ s. d. £ s. d. *Loans paid off 151,529,497 7 4 141,877,011 18 4 137,367,889 16 0 1881-3 Railways and other purposes ... 41 Vic., No. 7 1,120,000 0 0 Debentures... ³1,120,000 0 0 1,145,116 18 9 Inscribed Stock 550,000 0 0 549,114 19 5] 816,854 0 0 815,731 10 7 1903-5 Railways, Repayment of Loans, No. 60, 1900... 2,703,385 0 0 Debentures... ⁶1,000,000 0 0 975,745 9 4 (and other purposes. 131,100 0 0 131,100 0 0 Inscribed Stock 1,000,000 0 0 1,000,000 0 0) 1904-9 Railways, repayment of Loans, No. 62, 1901... Debentures... 61,000,000 2,997,213 0 0 975,745 9 3 [0 0 and other purposes. Inscribed Stock 499,981 0 0 498,046 5 3 399,876 0 0 398,950 19 0 " No. 93, 1902.. 199,775 0 1906 Water and Drainage 4200,000 0 0 0 198,850 17 6 22 0 131,922,904 0 11 2,000,000 0 ,, ... 1906-12 Railways, repayment of Loans, No. 108, 1902 3,070,472 0 0 ⁵100,000 0 0 1394,256 3 7 Debentures... 11970,472 0 and other purposes. 0 942,596 11 5 5100,000 0 0 1394,256 3 7 1909-10 Railways, and other purposes ... No. 36, 1905 ... Inscribed Stock { 968,430 0 0 849,337 0 0 848,170 18 91 969,999 0 0 968,839 14 11 1908-10 Railways, repayment of Loans, No. 19, 1907.. 3,970,981 0 0 and other purposes. 51,300,000 0 0 131,225,330 6 4 1909-10 Railways, repayment of Loans, No. 22, 1908.. 5,256,521 0 0 133,000,000 0 0 2,853,661 0 0] and other purposes. 2,579,152 10 8) 102,750,000 0 0 125,000 0 0 125,000 0 0 > 1910-11 Railways, repayment of Loans, No. 16, 1909... 6,112,912 0 0 3,237,813 0 0 3,234,100 5 4 and other purposes. Railways, and other purposes ... No. 13, 1912 ... 405,000 0 0 ¹²405,000 0 0 381,803 0 9 1913 60.000 0 0 ¹²60,000 0 0 56,563 8 3 1913 No. 44, 1912... Waterworks, etc. 1473,680 0 0 } ... 1916 100,000 0 0 96,427 17 0 Debentures... 1426,320 0 0 1,974,166 0 0 2,889,365 17 4 Inscribed Stock 995,306 0 0 1912-15 Railways, repayment of Loans, No. 57, 1912 ... 8,924,520 0 0 1,917,774 8 11 1,920,048 0 0 27 and other purposes. 4,035,000 0 0 3,878,913 17 6 1914 Railways (duplications, Rolling No. 20, 1913... 3,000,000 0 3.000.000 0 2,791,913 16 0 Stock, etc.). 3,000,000 0 0 2,870,132 4 11 Inscribed Stock 1914-15 Railways and other purposes ... No. 5, 1914 ... 7,522,100 0 0 and Debentures ,, $\left. \begin{array}{c} 1916-17\\ 1927-28 \end{array} \right\} \text{Railways and other purposes } \dots \text{ No. 31, 1914.}.$ Debentures... 7,560,702 0 195,378,232 18 4 189,288,294 0 6 205,501,733 7 4 Carried forward

TO THE COMMONWEALTH TO 30TH JUNE, 1942-continued.

					PARTICULARS	OF	SECURITIES		
AMOUNT OVER-RAISED.	Amount of Rach issue Sold.			PAID OFF.	Outstanding,		DUR DATES.	RATES OF INTEREST PER ANNUM.	Annual Interes on 'Total Loan outstanding foi kach Service.
			1						
£ s. d.	£	s. d		£ s. d.	£ s. d.				£ s. (
	141,877,011 1	18 4	ŧ 1	141,877,011 18 4					•••••
² 25,116 18 9	1,120,000	0 (1,119,700 0 0	1300 0 0)	1 July, 1910	4 per cent	•••••
ſ	550,000	0 ()	550,000 0 0			10 Aug., 1907	4 ,,	•••••
J		0 (816,854 0 0			10 Aug., 1909	4 ,,	
J		0 (1.	999,950 0 0	¹ 50 0 0)	1 Mar., 1915	4 ,,	
ļ		0 (23.11	131,100 0 0			1 Apr., 1915	4 ,,	
	1,000,000	0 (1,000,000 0 0	¹ 150 0 0		10 Feb., 1915 1 Mar., 1915	4 ,, 4 ,,	•••••
Į	¹⁶ 1,000,000	0 0	23	$999,850 \ 0 \ 0 \\ 499,981 \ 0 \ 0$	1	1	10 Feb., 1915	91	
	499,981 399.876	0 (0	399,876 0 0			10 Aug., 1919	$3\frac{3}{4}$,,	
L	199,775		õ	199,775 0 0			10 Aug., 1921	$3\frac{1}{2}$,,	
*****	(2,000,000	100	0	542,722 8 3	1,457,277 11 9)	1 July, 19507	31 ,,	51,004 14
	100,000		õ		100,000 0 0	10	1 July, 19507	31 ,,	3,500 0
******	970,472		0	970,472 0 0			1 Oct., 1922	4 ,,	
	100,000		0		100,000 0 0	0	1 July, 19507	$3\frac{1}{2}$,,	3,500 0
	1 849,337	0 (0	849,337 0 0			10 Aug., 1919		
	3 969,999	0 (0	969,999 0 0		-	10 Aug., 1919	$3\frac{3}{4}$,,	
	3,000,000	0	0		3,000,000 0 0	0	1 July, 1950 ⁷		105,000 0
	Č 950,000	0	0	950,000 0 0			10 Aug., 1919		
	$\{1,300,000$		0		1,300,000 0	2	1 July, 1950 ⁷	$3\frac{1}{2}$,,	45,500 0
	$\lfloor 3,000,000$		0	••••		0	1 July, 1950 ⁷	$3\frac{1}{2}$,,	105,000 0
	2,750,000		0		2,750,000 0	0	1 July, 1950 ⁷		96,250 0
*******	{ 125,000	100	0	125,000 0 0			10 Aug., 1919		
	3,237,813		$\begin{bmatrix} 0 \\ 0 \end{bmatrix}$	3,237,813 0 0	208,396 0	8	10 Aug., 1919 1 July, 1962 ⁸		8,335 16
*****	405,000	3.5 7		196,603 19 4	and the second	0	1 July, 1962 [*] 1 July, 1962 [*]	4	9 400 0
•••••	60,000 (73,680		0	73,680 0 0	3	0	2	ester encomposition	2,100 0
•••••	26,320		0	26,320 0 0	>		1 July, 1923 ¹⁵	5 ,,	
7	1,974,166		ŏ	1.974.166 0 0		1	+	+	
*******	3 995,306		0	995,306 0 0			+	+	
	1,920,048	22	0	1,920,048 0 0			10 May, 19238		
	4,035,000		0	20,000 0 0		0	1 July, 1962 ⁸	4 per cent	160,600 0
	3,000,000	0	0	•••••	3,000,000 0	0	1 July, 1962 ⁸	4 ,,	. 120,000 0
j	3,000,000	0	0	,	3,000,000 0	0	1 July, 1962 ⁸	4 ,,	. 120,000 0
}	3,291,086	0	0	3,290,586 0 0	1500 0	0	1 July, 1927 ⁹	41 ,,	
******	1,231,014	0	200	1,231,014 0 0	2738-32		1 July, 1927 ⁹	$4\frac{1}{2}$,,	
•••••••••••••••••••••••••••••••••	\$6,924,794	0	100	6,924,794 0 0			+	†	
*****	1 494,600	0		494,200 0 0		0	15 Aug., 1922 ¹⁷	$5\frac{1}{4}$ per cent	
41,395 9 0	195,378,232	18	4	173,386,159 5 11	21,992,073 12	5		•••••	821,090 11

* For details see Public Accounts 1940-41, pages 242 to 253.

For Reference to notes

STATEMENT OF PARTICULARS OF LOAN LIABILITY 10 THE COMMONWEALTH TO 30TH JUNE, 1942-continued.

		an and a state of the second state of the seco								PARTICULARS O	of Securities.		
YEAR Raised.	SERVICES.	ĮAUTHORITY .	AMOUNT AUTHORISED TO BE RAISED.	DESCRIPTION OF SECURITY SOLD.	AMOUNT OF SECURITIES SOLD.	NET AMOUNT RAIBED.	' AMOUNT OVER-RAISED.	Amount of Each issue Sold.	Paid off.	OUTSTANDING.	DUR DATES.	RATES OF INTEREST PER ANNUM.	ANNUAL INTEREST ON TOTAL LOAN OUTSTANDING FOR BACH SERVICE.
	Subsequent Loans—continued		£ s. d.		£ s. d.	£ s. d.	£ s. d	£ s. d.	£ s. d.	£ s. d.			£ s. d.
	Brought forward £	******	205,501,733 7 4		$\begin{array}{cccccccccccccccccccccccccccccccccccc$	$\begin{array}{cccccccccccccccccccccccccccccccccccc$		195,378,232 18 4 255,530 0 0	$\begin{array}{rrrrrrrrrrrrrrrrrrrrrrrrrrrrrrrrrrrr$	21,992,073 12 5			821,090 11 2
1919-27	Railways and other purposes	No. 27, 1919	13,110,400 0 0	Inscribed Stock and Debentures Inscribed Stock	12.853.315 0 0	12,695,553 15 10		$\begin{array}{c} 12,853,315 & 0 & 0 \\ 12,853,315 & 0 & 0 \\ 4,000,000 & 0 & 0 \end{array}$	$\begin{array}{cccccccccccccccccccccccccccccccccccc$		1 Dec., 1930 † 1 July, 1945 ¹⁸	+	
1922-25	Public Works and Services, and for other purposes.	No. 18, 1922	10,250,000 0 0	Commonwealth	$^{21}3,250,000$ 0 0 $^{20}2,981,850$ 0 0		······	3,250,000 0 0 2,981,850 0 0	$\begin{cases} 445,000 & 0 & 0 \\ 2,187,540 & 0 & 0 \\ 794,310 & 0 & 0 \end{cases}$	2,805,000 0 0	1 Dec., 1965 ²¹ 15 Mar., 1930 15 Mar., 1935	5 ,, 6 ,,	140,250 0 0
1923-25	and for other purposes.			Stock	$\begin{array}{cccccccccccccccccccccccccccccccccccc$	$\begin{array}{c ccccccccccccccccccccccccccccccccccc$		$\begin{array}{c ccccccccccccccccccccccccccccccccccc$	7,580,997 4 11	3,250,000 0 0	+	+	 162,500 0 0
1925–27	Railways and other purposes	No. 22, 1924	8,700,000 0 0	{ ,, ,	$\begin{array}{cccccccccccccccccccccccccccccccccccc$	$\begin{array}{cccccccccccccccccccccccccccccccccccc$		$\begin{array}{c ccccccccccccccccccccccccccccccccccc$	3,391,976 0 0	5,000,000 0 0 4,000,000 0 0	1 July, 1957 ²⁷ 1 Dec., 1965 ²²	-	262,500 0 0
1926-27	Public Works and Services, and for other purposes.	No. 22, 1925	11,255,190 0 0	Inscribed Stock		$\begin{array}{cccccccccccccccccccccccccccccccccccc$	·········	4,000,000 0 0 3,139,944 10 3	3,139,944 10 3	4,000,000 0 0	1 Dec., 1965 ²³ †	5 " †	200,000 0 0 200,000 0 0
1927	Public Works and Services and for other purposes.	No. 25, 1926	11,316,873 0 0	Gold Bonds. ," Inscribed Stock and Deben- tures.	$\begin{array}{cccccccccccccccccccccccccccccccccccc$	$\begin{array}{rrrrrrrrrrrrrrrrrrrrrrrrrrrrrrrrrrrr$	······ }	5,137,162 4 8 5,137,162 4 8 796,601 0 0	$\begin{array}{cccccccccccccccccccccccccccccccccccc$	$\begin{array}{rrrrrrrrrrrrrrrrrrrrrrrrrrrrrrrrrrrr$	$\begin{array}{cccccccccccccccccccccccccccccccccccc$	5 per cent 5 ,, †	203,323 14 10 205,537 17 2
				Inscribed Stock, Debentures, Commonwealth	3,814,714 11 11	3,778,255 12 8		3,814,714 11 11	3,814,714 11 11		†	†	
1927-29	Public Works and Services and for other purposes.	No. 48, 1927	5,922,400 0 0	Commonwealth Stock. Commonwealth Inscribed Stock									
				and Bonds. Inscribed Stock. Commonwealth Gold Bonds.	$2,000,000 \ 0 \ 0$ $^{28}3,955,614 \ 18 \ 4$	$\begin{array}{cccccccccccccccccccccccccccccccccccc$		2,000,000 0 0 3,955,614 18 4	62,981 12 3	$2,000,000 0 0 \\ 3,892,633 6 1$	1 July, 1957 ²⁷ 1 May, 1956 ²⁸	51 per cent 41 ,,	$\begin{array}{rrrrrrrrrrrrrrrrrrrrrrrrrrrrrrrrrrrr$
1000 01				Commonwealth Registered Stock,	²⁹ 3,212,000 0 0	3,097,653 8 1		3,212,000 0 0	³⁰ 2,339,497 12 1		1 July, 1975 ²⁹		43,625 2 5
1928-31	Public Works and Services and for other purposes.	No. 1, 1928	11,764,437 0 0	Commonwealth Inscribed Stock, Bonds and Deben-	3,911,694 12 9	3,909,203 14 9	····· J	3,911,694 12 9	3,911,694 12 9		†	†	
1929-33	Public Works and Services and for other purposes.	No. 52, 1928	13,491,447 0 0	tures. , Commonwealth Reg. Stock. Australian Con- solidated In- scribed Stock and Bonds.		$5,775,842 5 0 \\ 300,618 0 2 \\ 1,732,212 4 2 \\ \end{array}$	{	$\begin{array}{cccccccccccccccccccccccccccccccccccc$	5,850,617 1 0 315,560 0 0	162,518 0 0	† 1 July, 1975 1 July, 1975 15 Dec., 1942	5	$\begin{array}{cccccccccccccccccccccccccccccccccccc$
1930–34	Public Works and Services and for other purposes.	No. 52, 1929	12,989,267 0 0	Commonwealth Inscribed Stock and Bonds. Commonwealth RegisteredStock Commonwealth Debentures. Australian Con- solidated In- scribed Stock and Bonds.	$\begin{array}{ccccccc} 2,540,875 & 0 & 0 \\ & & & 3^{1}355,714 & 0 & 0 \\ & & & 4,502,524 & 0 & 0 \\ & & & & 170,000 & 0 & 0 \\ & & & 2,142,550 & 0 & 0 \end{array}$	$\begin{array}{rrrrrrrrrrrrrrrrrrrrrrrrrrrrrrrrrrrr$	{ 	$\begin{array}{cccccc} 2,540,875 & 0 & 0 \\ 112,553 & 0 & 0 \\ \\ 243,161 & 0 & 0 \\ 4,502,524 & 0 & 0 \\ \\ 170,000 & 0 & 0 \\ 2,142,550 & 0 & 0 \end{array}$	2,540,875 0 0 4,502,524 0 0 170,000 0 0 75,790 0 0	112,553 0 0 243,161 0 0 	15 Nov., 1938 1 July, 1975 1 July, 1975 30 Apr., 1931 15 Dec., 1938 15 Aug. 1943	5 ,, 5 ,, $3\frac{1}{2}$,, 4	5,627 13 0 12,158 1 0 72,336 12 0
1932-34	Public Works and Services and for other purposes.	No. 23, 1931	7,106,439 0 0	Commonwealth Debentures. Australian Con- solidated In- scribed Stock and Bonds.	$\begin{array}{cccccccccccccccccccccccccccccccccccc$	$\begin{array}{c ccccccccccccccccccccccccccccccccccc$	······································	$\begin{array}{cccccccccccccccccccccccccccccccccccc$	2,065,000 0 0 12,800 0 0	3,709,490 0 0	29 Dec., 1934 15 Dec., 1938 15 Dec., 1942 15 Aug. 1943	$2\frac{1}{2}$,,	139,105 17 6 77,472 10 0 62,798 11 9
1932-34	Public Works and Services and for other purposes.	No. 12, 1932	2,908,312 0 0	299 ···· 299 ···· 299 ····	$\begin{array}{cccccccccccccccccccccccccccccccccccc$	$\begin{array}{cccccccccccccccccccccccccccccccccccc$	····· }	$\left \begin{array}{cccc} 303,381 & 0 & 0 \\ 60,750 & 0 & 0 \\ 30,000 & 0 & 0 \\ \end{array}\right $	·····	30,000 0 0	15 Dec., 1942 15 Dec., 1942 15 Dec., 1942 1942	$1\frac{1}{4}$,, $3\frac{3}{4}$,, $3\frac{1}{4}$	$\begin{array}{cccccccccccccccccccccccccccccccccccc$
1933–35	Public Works and Services and for other purposes.	No. 40, 1932	8,105,187 0 0	39 ···· 39 ···· 39 ···· 39 ···· 39 ···· 39 ····	$\begin{cases} 900,000 & 0 & 0 \\ 6.852,767 & 0 & 0 \\ 4^{7}58,426 & 0 & 0 \\ 6,055,774 & 0 & 0 \\ 84,113 & 0 & 0 \\ 2,000 & 0 & 0 \end{cases}$	$ \begin{array}{c ccccccccccccccccccccccccccccccccccc$		$\begin{array}{cccccccccccccccccccccccccccccccccccc$	2,666,030 0 0	$\begin{array}{cccccccccccccccccccccccccccccccccccc$	15 Dec., 1942 15 Dec., 1942 15 Oct., 1948 15 Oct., 1948 15 Oct., 1948 15 Oct., 1948 15 Oct., 1948	$3\frac{3}{4}$,,, $3\frac{3}{4}$,,, $3\frac{1}{12}$,,, $3\frac{1}{4}$,,, $3\frac{1}{4}$,,,	$\begin{array}{cccccccccccccccccccccccccccccccccccc$
1934-39	Public Works and Services and for other purposes.	No. 22, 1933	9,256,304 0 0	17 ···· 39 ···· 39 ···· 39 ···· 39 ···· 57 ···· 59 ···· 39 ····	$\begin{array}{cccccccccccccccccccccccccccccccccccc$	$\begin{array}{cccccccccccccccccccccccccccccccccccc$		$\begin{array}{cccccccccccccccccccccccccccccccccccc$	18,200 0 0 	70,000 0 1,995,570 0 491,030 0 218,000 0 40,000 0	15 Oct., 1948 15 Oct., 1949 15 Nov., 1951 15 Nov., 1951 15 Oct., 1948 15 Nov., 1951 15 Dec. 1954 ⁶⁵	$ \begin{array}{cccccccccccccccccccccccccccccccccccc$	$\begin{array}{cccccccccccccccccccccccccccccccccccc$
1935–40	Public Works and Services and for other purposes.	No. 53, 1934	7,832,280 0 0	<pre> "" "" "" "" "" "" "" "" "" "" "" "" "" "" "" </pre>	$\begin{array}{cccccccccccccccccccccccccccccccccccc$	$\begin{array}{cccccccccccccccccccccccccccccccccccc$		30,000 0 0 6,879,169 6 10 24,220 0 0 99,000 0 0 3,694,193 12 4	51,495 7 1 	$\begin{array}{c ccccccccccccccccccccccccccccccccccc$	 15 Dec., 1955⁶⁶ 15 Oct., 1949 15 Nov., 1951 15 Aug., 1956⁷¹ 15 Nov., 1949 	$ \frac{3}{4}, 3, \dots, \frac{1}{4}, 3, \dots, \frac{1}{4}, 3, \dots, \frac{1}{4} $	$\begin{array}{rrrrrrrrrrrrrrrrrrrrrrrrrrrrrrrrrrrr$
1935–37	Public Works and Services and for other purposes.	No. 56, 1935	12,006,800 0 0	yy yy yy yy y, y,	$\begin{array}{rrrrrrrrrrrrrrrrrrrrrrrrrrrrrrrrrrrr$	$\begin{array}{rrrrrrrrrrrrrrrrrrrrrrrrrrrrrrrrrrrr$	······	$\begin{array}{cccccccccccccccccccccccccccccccccccc$	······	$\begin{array}{cccccccccccccccccccccccccccccccccccc$	15 Nov., 1949 15 Nov., 1951 15 Oct., 1948 15 Nov., 1951	33 ** •*<	$\begin{array}{cccccccccccccccccccccccccccccccccccc$
	Carried forward £		362,380,419 7 4		341,038,602 13 8				39,326,160 5 5]	.01,712,442 8 3			,130,265 18 0
			an lakan depak anan selamba ayan depaken na sag	and the second	Canada and a construction of the	For reference to notes tails see Public Accounts,	Me pages 176 to 179. 140-41, pages 248 to 251.		M MANAGER THE THE STREET	Manual Constitution of the state of the state of			

For reference to notes † For details see Public Accounts,

ht pages 176 to 179. 140-41, pages 248 to 251. 10543—Q

STATEMENT OF PARTICULARS OF LOAN

							LIABILITY TO) THE COMMON	NWEALTH
YEAR RAISED.	SERVICES.	AUTHORITY.	AMOUNT AUTHORISED TO BE RAISED.	DESCRIPTION OF SECURITY SOLD.	AMOUNT OF SECURITIES SOLD.	NET AMOUNT RAISED.	AMOUNT OVER-RAISED.	A MOUNT OF EACH ISSUE SOLD.	PAID OF
1	Subsequent Loans—continued.		C 1		£ s. d.	£ s. d.		1	
	Brought forward £		£ s. d. 362,380,419 7 4		341,038,602 13 8	331,473,920 7 5	£ s. d. 41,395 9 0	£ s. d. 341,038,602 13 8	£ 239,326,160
				Australian Con- solidated In- scribed Stock and Bonds.	384,513 1 1	$\begin{array}{cccccccccccccccccccccccccccccccccccc$	······	2,180,861 14 6 384,513 1 1	
1937-41	Public Works and Services, and for other purposes.	No. 53, 1936	11,613,797 0 0	{ ,, ,,	$\begin{array}{c ccccccccccccccccccccccccccccccccccc$	$\begin{array}{ c c c c c c c c c c c c c c c c c c c$	······ }	$\begin{array}{cccccccccccccccccccccccccccccccccccc$	•••••••
				Commonwealth Inscribed Stock and Bonds.				$\begin{array}{cccccccccccccccccccccccccccccccccccc$	
1940-41	Public Works and Services, and	No. 40, 1937	8,786,287 0 0	Australian Con solidated In scribed Stock and Bonds.	- 1,116,119 3 0	784,747 15 4		$\begin{cases} 95,000 & 0 & 0 \\ \{1,135,232 & 0 & 11 \\ 1,116,119 & 3 & 0 \end{cases}$	
	for other purposes.			,, ,, ,,	$\begin{array}{cccccccccccccccccccccccccccccccccccc$	$\begin{array}{c ccccccccccccccccccccccccccccccccccc$		$ \left\{ \begin{array}{cccc} 787,000 & 0 & 0 \\ 2,129,000 & 0 & 0 \\ 419,007 & 8 & 8 \\ 682,428 & 11 & 1 \end{array} \right. $	77,190
1932-38	Reconversion of Securities issued for Conversion of Closer Settle	<u>1</u>	616,550 0 0	,, ,, ,,	$\begin{array}{cccccccccccccccccccccccccccccccccccc$	71,800 0 0 91,919 12 6 92,150 0 0		$\begin{array}{cccccccccccccccccccccccccccccccccccc$	81,800
c	ment Debentures. Liability assumed as from 1s			,, .,	$\begin{array}{c ccccccccccccccccccccccccccccccccccc$	77,655 7 6		$\begin{array}{cccccccccccccccccccccccccccccccccccc$	••••••••••
1933	July, 1933, in respect of Ad vances from the Common wealth of Australia for th Settlement of Returned Sol diers in accordance with th	e L- No 1 1935	. 7,531,261 9 2	9 *	$\left\{\begin{array}{cccccccccccccccccccccccccccccccccccc$	7,531,261 9 2		$\begin{array}{cccccccccccccccccccccccccccccccccccc$	753,127 753,126
	provisions of the Financia Agreement (Returned Soldiers Settlement) Ratification Act 1935.				$\left(\begin{array}{ccccc} 753,126 & 0 & 0 \\ 753,126 & 0 & 0 \\ 753,126 & 0 & 0 \\ 753,126 & 0 & 0 \\ 753,126 & 0 & 0 \\ 435,196 & 0 & 3 \end{array}\right)$			$\begin{array}{cccccccccccccccccccccccccccccccccccc$	•••••••••••
1935-36	Revenue Deficit1935-36 (Funding	g)		3	$\begin{array}{cccccccccccccccccccccccccccccccccccc$	3 35,000 0 0 0 787,000 0 0	L {	$753,126 ext{ 0 } 0 ext{ 0 } 3 ext{ 435,196 } 0 ext{ 3 } 3 ext{ 25 } 286 ext{ 7 } 8 ext{ 7 } 8 ext{ 10 } 126 ext{ 10$	
1939	Revenue Deficit 1938-3 (Funding)	9		Z	$\begin{array}{cccccccccccccccccccccccccccccccccccc$	$\begin{array}{c ccccccccccccccccccccccccccccccccccc$	{	$\begin{array}{cccccccccccccccccccccccccccccccccccc$	
1940-41	Revenue Deficit 1939-4 (Funding)	.0	>]	$\begin{array}{cccccccccccccccccccccccccccccccccccc$	1 243,446 3 1		$\begin{array}{rrrrrrrrrrrrrrrrrrrrrrrrrrrrrrrrrrrr$	
1941	Revenue Deficit 1940-4 (Funding)	n		12 "	325,982 7 4 530,998 11 9	5 325,228 16 11	······ {	$\begin{array}{cccccccccccccccccccccccccccccccccccc$	•••••••
10	Total, Subsequent Loans .		£ 390,928,314 16 6		371,921,986 3 :	3 362,202,626 10 6	····· 5	530,998 11 9	••••••
			I CALLER AND A DESCRIPTION OF A DESCRIPR		and the second	For reference to notes	41,395 9 0	371,921,986 3 3	240,991,403 1

For reference to notes

see pages 176 to 179.

166

167

WEALTH TO 30TH JUNE, 1942-continued.

-		Contraction of the local division of the loc	A REAL PROPERTY OF A REAL PROPER	A DESCRIPTION OF A DESC	Construction of the second state and the second state of the secon
		PARTICULARS OF	SECURITIES.		
OFF.		OUTSTANDING.	DUE DATES.	RATES OF INTEREST PER ANNUM.	ANNUAL INTEREST ON TOTAL LOAN OUTSTANDING FOR EACH SERVICE.
s. 0 5	. d. 5	£ s. d. 101,712,442 8 3			£ s. d. 4,130,265 18 0
		2,180,861 14 6	15 Aug., 1954 ⁶¹	3 ³ / ₄ Per cent	. 81,782 6 3
		384,513 1 1	15 Nov. 1951	33 ,,	. 14,419 4 10
		4,020 0 0	15 Aug. 1954 ⁶⁴	31, ,,	$150 \ 15 \ 0$
		2,812,440 0 0	15 Dec. 1955 ⁶⁶	37 ,,	108,982 1 0
		1,415,577 7 9	15 Dec. 1955 ⁶⁶	37 ,,	54,853 12 6
		1,213,000 0 0	15 Dec., 1942	31/2 ,,	42,455 0 0
		1,213,000 0 0	15 Dec., 1943	$3\frac{1}{2}$,,	42,455 0 0
		1,214,000 0 0	15 Dec., 1944	31/2 ,,	10 100 0 0
		95,000 0 0	15 Aug., 1956	34 ,,	3,087 10 0
		1,135,232 0 11	15 Aug., 1945	33 ,,	90 914 1 0
		1,116,119 3 0	15 Aug., 1956 ⁷¹	35 ,,	40,459 6 5
		787,000 0 0	15 Aug., 1945	$2\frac{3}{4}$,,	91 649 10 0
) ()	0	2,051,810 0 0	15 Aug., 1956 ⁷¹	34 ,,	66 600 16 C
		419,007 8 8	15 Aug., 1946	$2\frac{1}{2}$,,	10,475 3 9
		682,428 11 1	15 Aug., 1956 ⁷¹	34 ,,	22,178 18 7
) ()	0		15 Dec., 1938	4	
		105,400 0 0	15 Dec., 1942	93	$3,952 \ 10 \ 0$
		71,800 0 0	15 Jan., 1943	21	2,513 0 0
•••••		92,150 0 0	15 Oct., 1948	2	2,764 10 0
•••••		92,150 0 0	15 Nov., 1949	23	3,455 12 6
•••••		95,400 0 0	15 Nov., 1951	93	3,577 10 0
• • • • •		77,850 0 0	15 Nov., 1951	23	2,919 7 6
9	2		15 Dec., 1938	4	-,010 7 0
Ö	õ		15 Nov. 1941	4	
	0	753,126 0 0	15 Oct., 1944	4	30,125 0 10
•••••		753,126 0 0	15 Sept., 1947	1	30,125 0 10
• • • • •		753,126 0 0	15 Aug., 1950	4	30,125 0 10
•••••			15 July, 1953	4	
• • • • •		$753,126 ext{ 0 } 0 ext{ 0 } 0 ext{ 753},126 ext{ 0 } 0 ext{ 0 } 0$	15 Dec., 1955	1	$\begin{array}{cccccccccccccccccccccccccccccccccccc$
•••••		753,126 0 0 753,126 0 0	15 Nov., 1957	1	
•••••		753,126 0 0 753,126 0 0	15 Oct., 1959	1	
•••••		753,126 0 0 753,126 0 0	15 Sept., 1959	4	
			15 Oct., 1949	23	
		435,196 0 3 25.286 7 8		$3\frac{3}{8}$,,	14,687 17 4
		35,286 7 8	15 Nov., 1949	$3\frac{3}{4}, , \dots$	1,323 4 9
		803,481 1 0 222,826 5 8	15 Nov., 1951 15 Dec. 1955 ⁶⁶	$3\frac{3}{4}$,,	30,130 10 9
		$\begin{array}{rrrrrrrrrrrrrrrrrrrrrrrrrrrrrrrrrrrr$		$3\frac{7}{8}$,,	12,548 5 4
			15 Aug. 1943	$3\frac{1}{2}$,,	46,550 0 0 25 102 2 4
••••		743,767 19 1 764 251 4 9	15 Aug., 1945	3 ³ / ₈ ,,	
••••		764,351 4 2	15 Aug., 1956 ⁷¹	$3\frac{5}{8}$,,	
****		244,010 3 11	15 Aug., 1946	$2\frac{1}{2}$,,	6,100 5 1
		397,472 12 6	15 Aug., 1956 ⁷¹	$3\frac{1}{4}$,,	12,917 17 2
••••		325,982 7 5	15 Aug., 1946	$\frac{21}{2}$,,	8,149 11 2
••••		530,998 11 9	15 Aug., 1956 ⁷¹	31 ,,	17,257 9 1
14	7	130,930,582 8 8			5,183,352 19 9

the second se

STATEMENT OF PARTICULARS OF LOAN LIABILITY TO THE COMMONWEALTH TO 30TH JUNE, 1942-cominued.

1	THE THE THE THE TO THE TO THE THE TO THE					The state of the s	TO THE COMMONWEALTH TO 30TH JUNE, 1942—cominued.						
							T			PARTICULARS OF SE	SCURITIES.		
YEAR RAISED.	SERVICES.	AUTHORITY.	AMOUNT AUTHORISED TO BE RAISED,	DESCRIPTION OF SECURITY SOLD.	AMOUNT OF SECURITIES SOLD.	NET AMOUNT RAISED.	AMOUNT over-Raised.	AMOUNT OF EACH ISSUE SOLD.	PAID OFF.	OUTSTANDING,	DUE DATES.	RATES OF INTEREST PER ANNUM.	ANNUAL INTEREST ON TOTAL LOAN OUTSTANDING FOR EACH SERVICE.
	RENEWAL LOANS.		£ s. d.	Introduced Steel	£ s. d.	£ s. d.	£ s. d.	£ s. d.	£ s. d.	£ s. d.		The A GLASSIN	£ s. d.
1915-42	Renewals	No. 30, 1914	\$2 320,499,004 15 0	Inscribed Stock Debentures Com- monwealth Reg- istered Stock In- scribed Stock Bonds and De- bentures, and Australian Con- solidated Incribed Stock and Bonds. Inscribed Stock Debentures Australian Con- solidated In- scribed Stock and Bonds. Commonwealth Registered Stock and Bonds. Commonwealth Registered Stock and Bonds. Commonwealth Registered Stock and Bonds. Commonwealth Registered Stock and Bonds. Commonwealth Debentures. Commonwealth Debentures. Commonwealth Registered Stock and Bonds. Solidated In- scribed Stock and Bonds. Commonwealth Debentures. Commonwealth Registered Stock and Treasury Bonds. 	*148,330,962 16 10 ²⁶ 8,803,100 0 0 ²⁶ 2,192,000 0 0 ⁷⁴¹⁰ 0 0 ⁷⁴¹⁰ 0 0 ⁷⁴¹⁰ 0 0 ³⁸⁹ ,621,845 15 8 ^{341,800,710 0 0 ^{35203,800 0 0} ^{399,527,089 10 11 ^{404,901,232 10 1} ^{412,980,400 0 0 0 ^{432,234,830 0 0} ^{432,234,830 0 0} ^{432,234,830 0 0} ^{432,234,830 0 0} ^{432,234,830 10} ^{432,234,830 0 0} ^{5010,729,242 4 3} ^{5010,729,242 4 3} ^{525,200,712 8 88} ^{525,753,887 11 4} ^{53450,305 14 9} ^{55158,643 15 6} ^{5612,360,958 8 0} ^{626,427,465 0 0} ^{61240,878 5 6} ^{67140,000 0 0} ^{6965,596 6 7} ^{70461,180 0 0} ^{704,347,300 0 0} ^{75574,500 0 0} ^{756,596,041 17 7} ^{75921,600 0 0} ⁸⁰4,456,260 0 0 ⁸⁰4,456,260 0 0 ⁸⁰4,456,260 0 0}}}	$ \left. \begin{array}{c} 40 & 0 & 0 \\ 10 & 0 & 0 \\ 10 & 0 & 0 \\ 10 & 0 & 0 \\ 10 & 0 & 0 \\ 9,488,510 & 9 & 2 \end{array} \right. \\ \left. \begin{array}{c} 1,800,710 & 0 & 0 \\ 203,800 & 0 & 0 \\ 9,285,805 & 8 & 3 \\ 4,728,299 & 15 & 1 \\ 2,904,734 & 3 & 2 \\ 3,798,161 & 0 & 8 \end{array} \right. \\ \left. \begin{array}{c} 2,234,830 & 0 & 0 \\ 12,237,197 & 15 & 9 \\ 20,369,613 & 14 & 7 \\ 10.674,040 & 1 & 11 \end{array} \right. $		$\begin{array}{c} 148,330,962 16 10\\ 8,803,100 & 0 & 0\\ 2,192,000 & 0 & 0\\ 10 & 0 & 0\\ 10 & 0 & 0\\ 10 & 0 & 0\\ 9,621,845 15 & 8\\ 1,800,710 & 0 & 0\\ 203,800 & 0 & 0\\ 9,527,089 10 & 11\\ 4,901,232 & 10 & 1\\ 2,980,400 & 0 & 0\\ 3,979,050 & 0 & 0\\ 2,234,830 & 0 & 0\\ 1,690,871 & 4 & 0\\ 10,729,242 & 4 & 3\\ 21,657,000 & 0 & 0\\ 5,200,712 & 8 & 8\\ 5,753,887 & 11 & 4\\ 450,305 & 14 & 9\\ 158,643 & 15 & 6\\ 12,360,958 & 8 & 0\\ 6,427,465 & 0 & 6\\ 240,878 & 5 & 6\\ 140,000 & 0 & 0\\ 10,276,770 & 0 & 0\\ 65,596 & 6 & 7\\ 461,180 & 0 & 0\\ 50,529 & 12 & 10\\ 270,100 & 4 & 8\\ 574,500 & 0 & 0\\ 574,500 & 0 & 0\\ 574,500 & 0 & 0\\ 574,500 & 0 & 0\\ 574,500 & 0 & 0\\ 574,500 & 0 & 0\\ 574,500 & 0 & 0\\ 574,500 & 0 & 0\\ 1,546,224 & 0 & 0\\ 1,546,224 & 0 & 0\\ 1,546,224 & 0 & 0\\ 1,546,224 & 0 & 0\\ 1,546,224 & 0 & 0\\ 1,546,224 & 0 & 0\\ 1,546,224 & 0 & 0\\ 1,546,224 & 0 & 0\\ 1,546,224 & 0 & 0\\ 1,546,224 & 0 & 0\\ 1,546,224 & 0 & 0\\ 1,546,224 & 0 & 0\\ 1,546,200 & 0\\ 1,546,200 & 0\\ 1,546,200 & 0\\ 1,546,200 & 0\\ 1,546,200 & 0$	$148,330,962 16 10 \\ 124,600 0 0 \\ 40 0 0 \\$	$\begin{array}{c} \begin{array}{c} 8,678,500 & 0 & 0 \\ 2,192,000 & 0 & 0 \\ \hline \\ 10 & 0 & 0 \\ 10 & 0 & 0 \\ 9,273,445 & 15 & 8 \\ \hline 1,708,710 & 0 & 0 \\ 203,800 & 0 & 0 \\ 9,527,089 & 10 & 11 \\ 4,866,232 & 10 & 1 \\ 2,741,400 & 0 & 0 \\ 3,829,050 & 0 & 0 \\ \hline \\ 2,234,830 & 0 & 0 \\ \hline \\ 2,703,00,900 & 0 & 0 \\ \hline \\ 3,829,050 & 0 & 0 \\ \hline \\ 2,234,830 & 0 & 0 \\ \hline \\ 2,703,00 & 0 & 0 \\ \hline \\ 2,203,00,900 & 0 & 0 \\ \hline \\ 2,234,830 & 0 & 0 \\ \hline \\ 2,234,830 & 0 & 0 \\ \hline \\ 2,234,830 & 0 & 0 \\ \hline \\ 2,203,00,900 & 0 & 0 \\ \hline \\ 2,203,000 & 0 & 0 \\ \hline \\ 2,234,830 & 0 & 0 \\ \hline \\ 2,203,000 & 0 \\ \hline \\ $	<pre>15 Nov., 1941 15 Oct , 1944 15 July, 1953 1 July, 1970³⁸ 15 Dec., 1942 15 Oct., 1948³⁹ 15 Dec., 1953⁴⁰ 15 Mar., 1949⁴¹ 1 June, 1959⁴² 15 Dec., 1942 15 Dec., 1941⁵⁰ 15 April, 1958^{\$1} 1 Jan., 1943⁵²</pre>	$\begin{array}{cccccccccccccccccccccccccccccccccccc$	$\begin{array}{cccccccccccccccccccccccccccccccccccc$
		·· ··£	320,499,004 15 0	••••••	314,455,593 7 2	308,137,216 16 2		314,455,593 7 2	164,586,506 5 1	149,869,087 2 1	••••		5,301,945 2 10
			A NOT THE OWNER OF THE OWNER OF	and the second second second second	The second	For reference to notes	see Dages 176 to 179				annes a second a second second second		

For reference to notes * For details see Public Accounts

see pages 176 to 179 1940-41, pages 254 to 257.

TO THE COMMONWEALTH TO 30TH JUNE, 1942-continued.

170

		STATI	EMENT OF PART	ICULARS OF L	OAN LIABILITY	TO THE COMMONWEALTH TO JOINE, 1942—continuea. Particulars of Securities.						
Year Raised.	SERVICES.	AMOUNT AUTHORISED TO BE RAISED.	DESCRIPTION OF SECURITIES SOLD.	AMOUNT OF SECURITIES SOLD.	NET AMOUNT RAISED.	AMOUNT OVER-RAISED.	AMOUNT OF EACH ISSUE SOLD.	PAID-OFF.	OUTSTANDING.	DUE DATES.	RATES OF INTEREST PER ANNUM.	ANNUAL INTEREST ON TOTAL LOAN OUTSTANDING FOR EACH SERVICE.
	NATIONAL DEBT CONVERSION. Conversions under Debt Conversion Agree- ment Acts Nos. 27 and 60, 1931	£ s. d.		£ s. d.	£ s. d.	£ s. d.	£ s. d.	£s.d.	£s.d.			£s.d.
	Conversion of New South Wales Tax Free Funded Stock to the face value of £29,180,475 3s. 8d		Australian Consoli- dated Inscribed Stock—Tax Free. """""""""""""""""""""""""""""""""""	$\begin{array}{cccccccccccccccccccccccccccccccccccc$	29,177,764 13 9	·······	$\begin{array}{rrrrrrrrrrrrrrrrrrrrrrrrrrrrrrrrrrrr$	21,866,702 4 9 93 0 0	500,000 0 0 250,000 0 0 250,000 0 0 362,806 10 7 5,019,421 15 6 645,602 14 2 285,848 18 8	1 Mar., 1943 1 Sept., 1943 1 Jan., 1944 Interminable Govt. option "	$\begin{array}{cccccc} 4\cdot 2625 & \text{per cent.} \\ 4\cdot 2625 & ,, \\ 4\cdot 06875 & ,, \\ 3\cdot 1 & ,, \\ 3 & ,, \\ 2\cdot 325 & ,, \\ 2\cdot 7125 & ,, \end{array}$	$\begin{array}{c} 21,312 \ 10 \ 0 \\ 10,656 \ 5 \ 0 \\ 10,171 \ 17 \ 6 \\ 11,247 \ 0 \ 1 \\ 150,582 \ 13 \ 1 \\ 15,010 \ 5 \ 3 \\ 7,753 \ 13 \ 1 \end{array}$
	Conversion of Advances to Settlers—Tax Free Inscribed Stock to the face value of £120,050			120,000 0 0 50 0 0	120.031 5 4	{	$\begin{array}{rrrrrrrrrrrrrrrrrrrrrrrrrrrrrrrrrrrr$		$\begin{array}{rrrrrrrrrrrrrrrrrrrrrrrrrrrrrrrrrrrr$	27 73	3 ,, 2·325 ,,	$\begin{array}{rrrrrrrrrrrrrrrrrrrrrrrrrrrrrrrrrrrr$
	Conversion of New South Wales Tax Free Inscribed Stock transferred from London to the face value of £777,333 4s. 11d		,,	$\begin{array}{cccccccccccccccccccccccccccccccccccc$	777,240 17 6	{	$\begin{array}{cccccccccccccccccccccccccccccccccccc$	229,796 8 3 432,910 9 1	$\begin{array}{cccccccccccccccccccccccccccccccccccc$	1 July, 1945	4.65 per cent. 3.875 ,, 3.4875 ,, 3 ,, 2.7125 ,, 3.1 ,,	56 3 9 10 9 3 15 0 0 151 3 0 3,310 18 5
	Conversion of New South Wales Tax Free Debentures transferred from London to the face value of £200	Contractor (Contractor)	, ,	200 0 0	199 19 6		200 0 0	200 0 0		1 Nov., 1932	4.45625 "	
	Conversion of New South Wales Tax Free Debentures to the face value of £1,050,200		{ " …	*1,049,300 0 0 900 0 0		{	1,049,300 0 0 900 0 0	1,049,300 0 0	900 0 0	Permanent	3.875 per cent.	34 17 6
1931	Conversion of New South Wales Tax Free Closer Settlement Debentures. To the face value of £818,550		37 4.4 37 4.4 37 4.4 37 4.4 37 4.4 37 4.4 37 4.4 37 4.4 37 4.4 37 4.4 37 4.4 38 4.4 39 39	$\begin{array}{cccccccccccccccccccccccccccccccccccc$			$\begin{array}{cccccccccccccccccccccccccccccccccccc$		$\begin{array}{cccccccccccccccccccccccccccccccccccc$	28 June, 1943 20 Aug., 1943 30 Oct., 1943 24 Feb., 1944 1 Mar., 1944 14 Aug., 1944 1 Jan., 1945 11 Mar., 1945 13 Sept., 1947 13 Sept., 1947 14 Dec., 1947 27 Mar., 1948 2 April, 1948 20 Aug., 1948 20 Aug., 1948 20 Aug., 1948 24 Feb., 1949 1 Mar., 1949 1 Jan., 1950 11 Mar., 1952 31 Oct., 1952 31 Oct., 1952 31 Oct., 1952 32 April, 1953 20 Aug., 1953 20 Aug., 1953 20 Aug., 1954 14 Aug., 1954 14 Aug., 1954 14 Aug., 1954 14 Aug., 1954 14 Dec., 1953 20 Aug., 1953 20 Aug., 1953 20 Aug., 1954 20 Aug., 1955 20	3.875 per cent. 3.4875 , 3.4875 ,	$\begin{array}{c} & & & & & & & & & & & & & & & & & & &$
	Carried forward£	31,946,808 8 7		31,946,808 8 7	31,943,793 19 0	see pages 176 to 179.	31,946,808 8 7	24,340,152 2 1	7,606,656 6 6			235,925 1 8

For reference to notes. * For details see Public Accounts

⁸⁶⁸ pages 176 to 179. ¹⁹⁴⁰⁻⁴¹, pages 258 to 261.

STATEMENT OF PARTICULARS OF LOAN LIABILITY TO THE COMMONWEALTH TO 30TH JUNE, 1942-continued.

YEAR		The second	MENT OF FART		Immini	T	PARTICULARS OF SECURITIES.					
RAISHD.	SERVICES.	AMOUNT AUTHORISED TO BE RAISED.	DESCRIPTION OF SECURITIES SOLD.	AMOUNT OF SECURITIES SOLD.	NET AMOUNT RAISED.	AMOUNT OVER-RAISED.	AMOUNT OF EACH ISSUE SOLD.	PAID-OFF.	OUTSTANDING.	DUE DATES.	RATES OF INTEREST PER ANNUM.	ANNUAL INTEREST ON TOTAL LOAN OUTSTANDING FOR EACH SERVICE.
	National Debt Conversion—continued. Conversions under Debt Conversion Agree-	£ s. d.		£s.d.			£ s. d.	£ s. d.	£s.d.			£ s. d.
	ment Acts, Nos. 27 and 60, 1931—contd. Brought forward £	31,946,808 8 7		£ s. d. 31,946,808 8 7	£ s. d. 31,943,793 19 0	£ s. d.	31,946,808 8 7	24,340,152 2 1	7,606,656 6 6			235,925 1 8
	Conversion of New South Wales Securities as follows :	17,201,750 0 0 {	Australian Consoli- dated Inscribed Stock and Bonds —Taxable. "	$\begin{array}{cccccccccccccccccccccccccccccccccccc$	17,077,492 11 4		$\begin{array}{cccccccccccccccccccccccccccccccccccc$	2,837,220 0 0 1,922,190 0 0 210,730 0 0	$\begin{array}{c} & & \\ 1,671,950 & 0 & 0 \\ 485,270 & 0 & 0 \\ 66,700 & 0 & 0 \\ 1,504,830 & 0 & 0 \\ 1,555,710 & 0 & 0 \\ 1,425,790 & 0 & 0 \\ 1,418,330 & 0 & 0 \\ 1,371,880 & 0 & 0 \\ 1,405,810 & 0 & 0 \\ 1,325,340 & 0 & 0 \end{array}$	15 Oct., 1944 15 Sept., 1947 15 Sept., 1947 15 Aug., 1950 15 July, 1953 15 Dec., 1955 15 Nov., 1957 15 Oct., 1959	4 per cent. 4 ,, 3 ,, 3 .875 ,, 4 ,,	$\begin{array}{c} \hline \\ 66,878 & 0 & 0 \\ 14,558 & 2 & 0 \\ 2,584 & 12 & 6 \\ 60,193 & 4 & 0 \\ 62,228 & 8 & 0 \\ 62,228 & 8 & 0 \\ 57,031 & 12 & 0 \\ 56,733 & 4 & 0 \\ 56,733 & 4 & 0 \\ 54,875 & 4 & 0 \\ 56,232 & 8 & 0 \\ 53,013 & 12 & 0 \\ \end{array}$
1931 {	Conversion of New South Wales Taxable Securities to the face value of £11,777,377 7s., held by Government Savings Bank of New South Wales (now Commonwealth Savings Bank)— £ s. d. Funded Stock	11,777,360 0 0	13 37 18 19 19 19 19 19 19 19 19 19 19 19 10 11 12 13 14 15 15 16 17 18 19 10 11 12 13 14 15 16 17 18 19 10 <td< td=""><td>$\begin{array}{cccccccccccccccccccccccccccccccccccc$</td><td>11,776,749 15 2</td><td>{</td><td>$\begin{array}{rrrrrrrrrrrrrrrrrrrrrrrrrrrrrrrrrrrr$</td><td>368,340 0 0 6,177,000 0 0 3,756,260 0 0 700,000 0 0</td><td> 674,060 0 0 101,700 0 0</td><td>10 Aug., 1941 10 May, 1942 26 ,, 1942 1 July, 1942 20 Dec., 1942</td><td>4.06875 per cent. 4.06875 ,, 4.2625 ,, 4.2625 ,, 4.2625 ,, 4.06875 ,,</td><td>28,731 16 2 4,137 18 5</td></td<>	$\begin{array}{cccccccccccccccccccccccccccccccccccc$	11,776,749 15 2	{	$\begin{array}{rrrrrrrrrrrrrrrrrrrrrrrrrrrrrrrrrrrr$	368,340 0 0 6,177,000 0 0 3,756,260 0 0 700,000 0 0	 674,060 0 0 101,700 0 0	10 Aug., 1941 10 May, 1942 26 ,, 1942 1 July, 1942 20 Dec., 1942	4.06875 per cent. 4.06875 ,, 4.2625 ,, 4.2625 ,, 4.2625 ,, 4.06875 ,,	28,731 16 2 4,137 18 5
	Conversion of Commonwealth Taxable In- scribed Stock issued to Government Departments and Institutions and inscribed at the State Treasury, Sydney, to the face value of £3,129,910	3,194,280 0 0	79 79 79 79 79 79 79 79 79 79 79 79 79 79 79 79 79 79 79	$\begin{array}{cccccccccccccccccccccccccccccccccccc$	3,129,724 8 9		$\begin{array}{cccccccccccccccccccccccccccccccccccc$	885,780 0 0 284,960 0 0	$\begin{array}{cccccccccccccccccccccccccccccccccccc$	15 Nov., 1941 28 Feb., 1943 15 Oct., 1944 15 Sept., 1947 15 Aug., 1950 15 July, 1953 15 Dec., 1955 15 Nov., 1957 15 Oct., 1959 15 Sept., 1961	4 per cent. 4.06875 ,, 4 ,, 4 ,, 4 ,, 4 ,, 4 ,, 4 ,, 4 ,, 4 ,, 4 ,, 4 ,, 4 ,, 4 ,, 4 ,, 4 ,, 4 ,, 4 ,,	$\begin{array}{c} \hline \hline \\ 20,343 \ 15 \ 0 \\ 7,662 \ 8 \ 0 \\ 7,620 \ 0 \ 0 \\ 7,620 \ 0 \ 0 \\ 7,612 \ 16 \ 0 \\ 7,612 \ 0 \ 0 \\ 7,610 \ 8 \ 0 \\ 7,610 \ 8 \ 0 \\ 7,604 \ 0 \ 0 \\ 7,600 \ 0 \ 0 \\ \end{array}$
1931-34	Conversion of Commonwealth Taxable In- scribed Stock and Bonds inscribed at Com- monwealth Bank Registries to the face value of £29,960,305	30,313,813 10 8	92 +++ 93 +++ 93 +++ 93 +++ 93 +++ 93 +++ 93 +++ 93 +++ 93 +++ 93 +++ 93 +++ 93 +++	$\begin{array}{cccccccccccccccccccccccccccccccccccc$	>29,892,960 0 11		$\begin{array}{cccccccccccccccccccccccccccccccccccc$	$\begin{array}{cccccccccccccccccccccccccccccccccccc$	$\begin{array}{c} & & & \\ 3,497,066 & 0 & 0 \\ 2,250,991 & 0 & 0 \\ 2,166,637 & 0 & 0 \\ 2,139,139 & 0 & 0 \\ 2,111,225 & 0 & 0 \\ 2,118,698 & 0 & 0 \\ 2,066,298 & 0 & 0 \\ 1,993,636 & 0 & 0 \end{array}$	15 Sept., 1947 15 Aug., 1950 15 July, 1953 15 Dec., 1955 15 Nov., 1957 15 Oct., 1959	4 " 4 " 4 " 4 " 4 " 4 " 4 " 4 " 4 " 4 " 4 " 4 " 4 "	139,882 12 10 90,039 12 10 86,665 9 7 85,565 11 2 84,449 0 0 84,747 18 5 82,651 18 5 79,745 8 10
	scribed Stock—Tax-free, maturing prior to 1st January, 1935 TOTAL, NATIONAL DEBT CONVERSION£	12,875,320 0 0 107,309,331 19 3		12,875,320 0 0 07,309,331 19 3 1	12,875,150 16 4 106,695,871 9 6		12,875,320 0 0 107,309,331 19 3	12,875,320 0 0 66,328,075 12 9	40,981,256 6 6	15 Nov., 1941	4 "	1,568,156 1 10
					For reference to notes,	560 pages 176 to 179.						

For reference to notes, * For details see Public Accounts

800 pages 176 to 179. 1940-41, pages 260 to 263.

173

STATEMENT OF PARTICULARS OF LOAN LIABILITY

TO THE COMMONWEALTH TO 30TH JUNE 1942-rootinued.

1 1 1 1 1 1 1	and the second sec	AND REAL PROPERTY.				TO THE COMP	HONWEALTH T	O 30TH JUNE	1942-continued.			
YEAR RAISED.	SERVICES.	AUTHORITY.	AMOUNT AUTHORISED TO BE RAISED.	AMOUNT OF SECURITIES SOLD.	NET AMOUNT RAISED.				PARIMULARS OF SEC	UBITIKS,		
	4	1		CARCHITTED DOLD.		AMOUNT OVER RAISED.	A MOUNT OF EACH ISSUE SOLD,	PAID OFF.	OUTSTANDING,	DUE DATES.	RATES OF INTEREST FER ANNUM.	ANNUAL INTEREST ON TOTAL LOAN OUTSTANDING FOR
	MISCELLANEOUS.		£ s. d.	£ s. d.	£ s. d.		-	1	1			EACH SERVICE.
	*Treasury and Commonwealth Bills		159,791,039 13 9	159,693,923 0 1			£ s. d.	£ s. d.	£ s. d.			£ s. d.
1941	Commonwealth Treasury Bills for Public Works pending the issue of Stock or	No. 40, 1027	10* 000 0 0	105 000 0 0	107.000		159,693,923 0 1	159,693,923 0 1	••••••		•••••	
	Bonds	No. 40, 1937	495,000 0 0	495,000 0 0	495,000 0 0		495,000 0 0	495,000 0 0		15 Dec., 1941		
1941	Commonwealth Treasury Bills for Revene	ſ	350,000 0 0	350,000 0 0	350,000 0 0							
	Services		650,000 0 0 500,000 0 0	650,000 0 0 500,000 0 0	650,000 0 0		350,000 0 0 650,000 0 0	350,000 0 0 650,000 0 0		2 Mar., 1942 2 Mar., 1942		
1936-41	Commonwealth Sterling Treasury Bills for	No. 51, 1912	4,502,524 0 0 1,617,197 1 0	⁵⁷ 4,502,524 0 0 ⁵⁸ 1,617,197 1 0	4,502,524 0 0 1,617,197 1 0		500,000 0 0	500,000 0 0		16 Feb., 1942		
	Renewals pending the issue of Stack or { Bonds	No. 30, 1914 No. 1, 1931	$\begin{array}{cccccccccccccccccccccccccccccccccccc$	591,928,054 12 9 601,917,500 0 0	1,928,054 12 9		4,502,524 0 0 1,617,197 1 0	•••••		2 Aug., 1942 15 Aug., 1942	57 58	101,306 15 10 36,386 18 8
			47,756,000 0 0	47,756,000 0 0	47,756,000 0 0		$\begin{array}{rrrrrrrrrrrrrrrrrrrrrrrrrrrrrrrrrrrr$	••••••	$\begin{array}{rrrrrrrrrrrrrrrrrrrrrrrrrrrrrrrrrrrr$	2 Sept., 1942 30 Sept., 1942	59 6 0	43,381 4 7 43,143 15 0
							47,756,000 0 0	47,756,000 0 0				
			14,126,000 9 0	14,126,000 0 0	14,126,000 0 0		8,371,000 0 0 420,000 0 0	8,371,000 0 0 420,000 0 0		1 Oct., 1941		
					1		5,335,000 0 0		5,335,000 0 0	1 July, 1942	•••••	80,025 0 0
			11,975,000 0 0	11,975,000 0 0	11,975,000 0 0		$ \begin{bmatrix} 5,780,000 & 0 & 0 \\ 475,000 & 0 & 0 \end{bmatrix} $	5,780,000 0 6 475,000 0 0		15 July, 1941		
							$\left\{\begin{array}{cccc} 70,000 & 0 & 0 \\ 5,650,000 & 0 & 0 \end{array}\right.$	70,000 0 0	5,650,000 0 0	15 July, 1941 15 July, 1942		84,750 0 0
1931-41	Commonwealth Treasury Bills for Renewals, etc. —Revenus Services	{	16,385,000 0 0	16,385,000 0 0	16,385,000 0 0		10,905,000 0 0 200,000 0 0	10,905,000 0 6 200,000 0 0		1 Ang 1041		
1 and	THE REAL PROPERTY AND A		C. S. Bernstein				5,280,000 0 0		5,280,000 0 0	1 Aug., 1941 1 Aug., 1942	••••••	79,200 0 0
			13,985,000 0 0	13,985,000 0 0	13,985,000 0 0		$\begin{bmatrix} 7,800,000 & 0 & 0 \\ 345,000 & 0 & 0 \end{bmatrix}$	7,800,000 0 0 345,000 0 0		15 Aug., 1941		
							750.000 0 0 5,090,000 0 0	750,000 0 0		15 May, 1942 15 Aug., 1942		76,350 0 0
A sector	Martin Providence Commercial State		18,795,000 0 0	18,795,000 0 0	18,795,000 0 0		12,760,000 0 0	12,760,000 0 0				
							$ \begin{array}{c ccccccccccccccccccccccccccccccccccc$	65,000 0 0 750,000 0 0	5,220,000 0 0	1 Sept., 1941 2 June, 1942 1 Sept., 1942	••••••	
		ł	12,730,000 0 0	12,730,000 0 0	12,730,000 • 0		6,890,000 0 0	6,890,000 0 0	3,220,000 0 0	1 3000., 1842		78,300 0 0
	†Municipal Councils Water and Sewerage-Loans and Advances to Settlers-Loans		1,287,700 0 0	712,750 0 0	709,682 11 10		485,000 0 0 5,355,000 0 0	485,000 0 0	5,255,000 0 0	15 Sept., 1941 15 Sept., 1942	•••••	80,325 0 0
	TOTAL, MISOBLLANEOUS			308,118,948 13 10			712,750 0 0	712,750 0 0				
	TOTAL, OLD LOANS		10,920,830 18 3	11,365,830 0 0		••••••	308,118,948 13 10	266,223,673 0 1	41,895,275 13 9			703,168 14 1
a freedor	TOTAL, SUBSEQUENT LOANS		390,928,314 16 6	371,921,986 3 3	362,202,626 10 6	25,969 6 8	5 11,365,830 0 0	11,363,980 0 0	1,850 0 0	·····		ō0 0 0
	TOTAL RENEWAL LOANS		320,499,004 15 0	314,455,593 7 2	308,137,216 16 2	41,395 9 0	371,921,986 3 3	240,991,403 14 7	130,930,582 8 8			5,183,352 19 9
	TOTAL, NATIONAL DEST CONVERSION		107,309,331 19 3	107,309,331 19 3	106,695,871 9 6		314,455,593 7 2	164,586,506 5 1	149,869,087 2 1		•••••	5,301,045 2 10
	GRAND TOTALS	£	21,138,448,497 16 6	1,113,171,690 3 6	1,095,266,114 3 9		107,309,331 19 3	66,328,075 12 9	40,931,256 6 6		••••••	1,568,156 1 10
		ce to notes, see pa				67,364 15 5	1,113,171,690 3 6	**749,493,638 12 6	363,678,051 11 0		•••••	12,756,672 18 6
	* For details see Public Accounts 1940-41, pages 20	64 to 277. † I	for details see Public Acco	cants 1940-41, pages 276	6 te 277.	Advances from Grafton-Krow	Commonwealth Gove gle to South Brisbane	rnment in terms of				
						Ratification A	et, 1924	Ivanway Agreement	†1,416,762 0 0	1 July, 1975	5 per cent.	70,838 2 0
	A THE REAL PROPERTY AND A REAL					and the second						
						Total Lo	an Liability to Commo	nwealth	365,094,818 11 0 (a)			12,827,511 0 6

(e) Includes debts due to the Commonwealth, and debts of the State taken over by the Commonwealth in respect of which the Commonwealth has assumed as between the Commonwealth and the State the liabilities of the State to bondholders under Part III of the Agreement set out in the Schedule to the Financial Agreement Ratification Act No. 14, 1928, as amended by the financial Agreement (Returned Soldiers Settlement) Ratification Act No. 1, 1935. † Securities to the face value of £26,814 have been paid off from Sinking Fund.

M. K. WEIR, Under Secretary and Comptroffer of Accounts.

The Treasury, New South Wales, Sydney, 11th August, 1942.

175

H. T. THOMPSON, Accountant.

NOTES .- STATEMENT OF LOAN LIABILITY TO COMMONWEALTH.

1. Overdue and unpresented.


2. Credited to the Consolidated Revenue Fund.

- 3. Of these sums, £2,050,000 were issued in Debentures. The £2,000,000 loan of 1882 was issued in Debentures also, but they were subsequently authorised to be exchanged for Inscribed Stock at the option of the holders—a privilege which was availed of to the extent of £1,186,300 only.
- 4. Authority for further issue of Stock under the provisions of section 3, subsection (1), of the Act has lapsed.
- 5. Loan of £1,500,000 under these Acts conjointly floated in London in February, 1909.
- 6. Debentures issued under Act 36 Vic. No. 17, maturing 1st July, 1905, and Treasury Bills issued under Act No. 46, 1899, matured 1st March, 1905, were exchanged to the extent of £564,600 and £646,500 respectively, for Debentures issued under Acts No. 60, 1900, and No. 62, 1901, conjointly, in London in January, 1905.
- 7. At Government option on and after 1st July, 1930, on giving six months' notice.
- 8. At Government option on and after 1st July, 1942, on giving six months' notice.
- 9. At Government option on and after 1st July, 1922, in whole or in part, on giving three months' notice.
- Debentures issued under Acts 41 Vic. No. 7 and 43 Vic. No. 11, maturing 1st July, 1910, were exchanged, to the extent of £1,279,500, for Inscribed Stock issued under Act No. 16, 1909, in London in February, 1910.
- 11. Loan of £1,500,000 under these Acts conjointly floated in London in October, 1912.
- 12. Loan of £1,500,000 under these Acts conjointly floated in London in August, 1913.
- 13. £28,782 11s. 6d. representing interest earned on proceeds of various Loans raised in London transferred in year 1909-1910 to Unclassified Receipts, Consolidated Revenue Fund, at the request of the Auditor-General, viz. :--£17,534 6s. 9d. on account of Loan of £2,000,000 issued in Fabruary, 1906, under Act No. 108, 1902; £1,523 16s. 7d. on account of Loan of £3,000,000 issued in March, 1908, under Act No. 19, 1907; £177 9s. 5d. on account of Loan of £1,500,000 issued in February, 1909, under Acts No. 108, 1902, No. 36, 1905, and No. 22, 1908; and £9,546 18s. 9d. on account of Loan of £3,000,000 issued in May, 1909, under Act No. 22, 1908;
- 14. Debenture Loan of £2,000,000 under these Acts conjointly floated in London in January, 1916. Debentures converted into Inscribed Stock to exten 4 of £1,473,600.
- 15. At Government option on or after 1st July, 1921, in whole or in part, on giving three months' notice.
- 16. Debentures issued under Inscribed Stock (Issue and Renewals) Act No. 51, 1912, and Inscribed Stock (Renewals) Amendment Act No. 30, 1914, to extent of £2,000,000 for renewal of Debentures to a like amount under Acts No. 60, 1900, and No. 62, 1901, matured 1st March, 1915.
- 17. At Government option on or after 15th August, 1920, upon giving three months' notice.
- 18. Loan of £6,000,000, in London, issued under Acts Nos. 51, 1912, and 30, 1914, and Act No. 18, 1922, for renewal of the following Stock and Debentures maturing 1st July, 1923, at 5 per cent. :--Stock, £1,473,600; Debentures, £526,400. Balance of amount, viz., £4,000,000, raised for Works and Services. Government option of redemption, in whole or in part, at par on or after 1st July, 1935, on giving three months' notice.- Option exercised to redeem Loan on 15th September, 1936.
- Inscribed Stock Loan of £10,000,000, in London, issued under Inscribed Stock (Issue and Renewals) Acts Nos. 51, 1912, and 30, 1914, to extent of £4,419,002 15s. 1d.; for renewal of part of Loan of £16,419,002 15s. 1d., maturing 1st October, 1924, at 3½ per cent.; and under Loan Act No. 22, 1923, to extent of £5,580,097 4s. 11d. Government option of redemption, in whole or in part, at par on or after 1st October, 1935, on giving three calendar months' notice. —Option exercised to redeem Loan on 15th April, 1936.
- 20. Loan of £2,981,850 from Commonwealth Government under States Loan Act, 1924 (Commonwealth Act). An annual payment of 10s. per cent. was payable to the Commonwealth Government, as a contribution to a Sinking Fund, the accumulation of which would be available in reduction of the amount of the loan on maturity. This provision is superseded as from 1st July, 1927, by Sinking Fund payments in accordance with the Financial Agreement Ratification Act, 1928.
- 21. Inscribed Stock Loan of £6,500,000, in London, issued under Acts Nos. 18, 1922, and 22, 1923. Government option of redemption on or after 1st December, 1945, on giving three months' notice.
- 22. Inscribed Stock Loan £4,000,000 in London, issued under Act No. 22, 1925. Government option of redemption on or after 1st December, 1945, on giving three months' notice. Coupon of 10s. per cent. payable 1st June, 1926, attached to the scrip.
- 23. Inscribed Stock Loan £4,000,000, in London, issued under Act No 22, 1925. Government option of redemption on or after 1st December, 1945, on giving three months' notice.
- 24. \$25,000,000 Loan, raised in New York under Act No. 25, 1926, callable as a whole only, on 1st February, 1942, or any interest date thereafter, on at least thirty days' prior published notice, at 100 and accrued interest. Cumulative Sinking Fund provided, payable semi-annually, and calculated to be sufficient to retire at least one-half of the Bonds of this issue by maturity, by purchase at, not exceeding 100 with accrued interest, or if not so obtainable by annual drawings for redemption on 1st February of each year, on at least thirty days' prior published notice, at 100 and accrued interest.
- 25. \$25,000,000 Loan, raised in New York, under Act No. 25, 1926, callable as a whole only, on 1st April, 1942. Similar conditions provided as set forth in Note 24.
- 26. Inscribed Stock and Debenture Loan of £10,995,100, in I ondon, issued under Acts Nos. 51, 1912, and 30, 1914, for renewal of Stock and Debentures as follows :—£1,613,400, 5½ per cent. Debentures, and £4,383,400, 5½ per cent. Stock, maturing 1st June, 1927, and £2,087,700, 4½ per cent. Debentures, and £2,910,600, 4½ per cent. Stock, maturing 1st July, 1927. Government option of redemption, in whole or in part, at par, on or after 1st July, 1947, on giving three calendar months' notice. Holders of the 5½ per cent. Debentures and Stock maturing 1st June, 1927, to receive 7s. per cent., being one month's interest at the rate of 5½ per cent. per annum, 8s. 9d., less tax, 1s. 9d. A Sinking Fund at the rate of one-half per cent. per annum was to be provided in respect of this issue commencing 1st July, 1928. This provision has been superseded by Sinking Fund payments in accordance with the Financial Agreement Ratification Act, 1928.
- 27. Inscribed Stock Loan £7,000,000 in London, issued conjointly under Acts Nos. 22, 1924, and 48, 1927. Government option of redemption in whole or in part at par, on or after the 1st July, 1947, on giving three calendar months' notice.

- 28. New South Wales' proportion (\$19,250,000) of Commonwealth of Australia Gold Bonds External Loan of \$50,000,000, issued in New York. Commonwealth Government option of redemption, as a whole or in part, upon sixty days notice, on any interest payment date at 100 per cent. and accrued interest.
- 29. £3,212,000, New South Wales' proportion of Commonwealth of Australia Registered Stock Loan of £8,000,000, floated in London, January, 1929; Commonwealth Government option of redemption in whole or in part, on or after 1st July, 1945, on giving three months' notice.
- 30. £4,788,004 12s. 1d. Debt taken over by the Commonwealth Government in respect of transferred properties in accordance with the provisions of the Financial Agreement Ratification Act, 1928, was 5 per cent. Commonwealth Registered Stock, maturing 1st July, 1975, in London, which was issued as follows: Act No. 27, 1920, £2,969,055; Act No. 48, 1927, £56,800; Act No. 1, 1928, £1,762,149 12s. 1d.
- Liability in respect of advances by Commonwealth Government under Migration Agreement from proceeds of £7,000,000
 5 per cent. Loan raised in London 17th July, 1928. (See also page 196.)
- 32. Excludes amount authorised in respect of renewals of Securities issued under this Act (see notes 113 to 115 and 158 Public Accounts 1940-41, pages 282 and 285.)
- 33. Liability in respect of expenditure in terms of Migration Agreement (see also page 196.)
- 34. Australian Consolidated Inscribed Stock and Treasury Bonds, issued for renewal of £1,690,030, 4.06875 per cent., and £110,680, 4.2625 per cent. Australian Consolidated Inscribed Stock and Bonds under Acts Nos. 27 and 60, 1931, maturing 10th May, 1933.
- 35. Australian Consolidated Inscribed Stock and Treasury Bonds, issued for renewal of 4.06875 per cent. Australian Consolidated Inscribed Stock and Treasury Bonds under Acts Nos. 27 and 60, 1931, maturing 10th May, 1933.
- 36. Australian Consolidated Inscribed Stock and Treasury Bonds, issued for renewal of Australian Consolidated Inscribep Stock and Treasury Bonds under Acts Nos. 27 and 60, 1931, £81,200, 3.875 per cent., maturing 1st February, 1932 and £600, 3.4875 per cent. maturing 13th September, 1932.
- 37. Australian Consolidated Inscribed Stock and Treasury Bonds issued for renewal of Australian Consolidated Inscribed Stock and Treasury Bonds under Acts Nos. 27 and 60, 1931, £54,300, 3.875 per cent. and £51,000, 2.90625 per cent. maturing 1st February, 1933.
- 38. Commonwealth Registered Stock Loan of £9,621,845 15s. 8d., issued in London under Acts Nos. 51, 1912, and 30, 1914, for renewal of New South Wales 4 per cent. Inscribed Stock maturing 1st July, 1933, as follows :--£5,544,545 15s. 8d., under Act 43, Vic. No. 11; £1,262,000 under Act 44 Vic. No. 12; £315,300 under Act 44 Vic. No.28; £2,027,557 under Act 54 Vic. No. 33; £472,443 under Acts 55 Vic. No. 35 and 56 Vic. No. 1. Government option of redemption at par, in whole or in part, on or after 1st July, 1955, on giving three months' notice.
- 39. Commonwealth Registered Stock Loan of £17,221,191 12s. 9d.; New South Wales' proportion £9,527,089 10s. 11d. issued in London under Acts Nos. 51, 1912, and 30, 1914, for renewal of New South Wales 6 per cent. Inscribed Stock (£7,000,000 issued under Acts Nos. 51, 1912, and 30, 1914, and £2,527,089 10s.11d. issued under Act No. 7, 1917) maturing 1st November, 1940, with Government option of redemption at part in whole or in part, on or after 1st November, 1930, on giving three months' notice. Option exercised to redeem Stock 16th October, 1933. New Stock has Government option of redemption at part, in whole or in part, on or after 15th October, 1943, on giving three months' notice.
- 40. Commonwealth Registered Stock Loan of £20,951,225 13s. 6d.; New South Wales' proportion £4,901,232 10s. 1d. issued in London under Acts Nos. 51, 1912, and 30, 1914, for renewal of New South Wales 5⁴/₄ per cent. Inscribed Stock (£2,187,390 issued under Act No. 31, 1914, and £1,359,142 10s. 1d., issued under Acts Nos. 51, 1912, and 30, 1914), and 5⁴/₄ per cent. Debentures (£739,900 issued under Act No. 31, 1914, and £1,369,142 10s. 1d., issued under Acts Nos. 51, 1912, and 30, 1914) maturing 1st January, 1935, with Government option of redemption at par, in whole or in part, after 1st January, 1925, on giving three months' notice. Option exercised to redeem Securities 15th December, 1933. New Stock has Government option of redemption at par, in whole or in part, on or after 15th December, 1948, on giving three months' notice.
- 41. Commonwealth Registered Stock Loan of £16,647,348 15s. 1d.; New South Wales' proportion £2,980,400, issued in London under Acts Nos. 51, 1912, and 30, 1914, for renewal of New South Wales 5½ per cent. Inscribed Stock (£1,923,266 13s. 4d. issued under Act No. 73, 1916, and £589,633 6s. 8d. issued under Act No. 7, 1917), and 5½ per cent. Debentures (£357,133 6s. 8d. issued under Act No. 73, 1916, and £110,366 13s. 4d. issued under Act No. 7, 1917) maturing 1st June, 1934, with Government option of redemption at par, in whole or in part, after 1st June, 1924, on giving three months' notice. Option exercised to redeem Securities 15th March, 1934. New Stock has Government option of redemption at par, in whole or in part, on or after 15th March, 1946, on giving three months' notice.
- 42. Commonwealth Registered Stock Loan of £21,636,550; New South Wales' proportion £3,979,050 issued in London under Acts Nos. 51, 1912, and 30, 1914, for renewal of New South Wales 5 per cent. Inscribed Stock issued under Act No. 21, 1921, maturing 1st September, 1942 with Government option of redemption at par, in whole or in part, on or after 1st September, 1932, on giving three months' notice. Option exercised to redeem Stock 1st June, 1934. New Stock has Government option of redemption at par, in whole or in part, on or after 1st June, 1954, on giving three months' notice.
- 43. Australian Consolidated Inscribed Stock and Treasury Bonds issued for renewal of 3.875 per cent. Australian Consolidated Inscribed Stock under Acts Nos. 27 and 60, 1931, maturing 10th August, 1933.
- 44. Australian Consolidated Inscribed Stock and Treasury Bonds issued for renewal of Australian Consolidated Inscribed Stock under Acts Nos. 27 and 60, 1931, £18,450, 3.875 per cent. and £53,350,2.90625 per cent. maturing 1st February, 1934.
- 45. Commonwealth Debentures issued in London for renewal of 2½ per cent. Commonwealth Debentures, maturing 30th June, 1936, issued for renewal of 2½ per cent. Debentures maturing 30th March, 1936, issued for renewal of 2½ per cent. Debentures maturing 31st December, 1935, issued for renewal of £2,065,000 (£147,500 redeemed by National Debt Commission) 2½ per cent. Debentures maturing 30th September, 1935, issued for renewal of 2½ per cent. Debentures maturing 20th June, 1935, issued for renewal of 2½ per cent. Debentures maturing 20th September, 1935, issued for renewal of 2½ per cent. Debentures maturing 20th September, 1935, issued for renewal of 2½ per cent. Debentures maturing 20th June, 1935, issued for renewal of 2½ per cent. Debentures maturing 20th March, 1935, issued for renewal of 2½ per cent. Debentures under Act No. 52, 1929, maturing 20th December, 1934, issued for replacement of Treasury Bills. (See note 110, Public Accounts 1940-41, page 281.)
- 46. Australian Consolidated Inscribed Stock and Treasury Bonds, issued for renewal of £41,800, 2.90625 per cent., and £50,350, 3.875 per cent. Australian Consolidated Inscribed Stock under Acts Nos. 27 and 60, 1931, maturing 1st February, 1935.
- 47. Liability in respect of expenditure in terms of Migration Agreement. (See page 196.)
- 48. £6,000,987 4s. 2d. from Consolidated Revenue Fund; £4,681,585 1s. 4d. by State Debt Commissioners; £148,041 14s. 6d. from Water and Drainage Loan Redemption Fund (Act No. 44, 1912); £24,429,421 15s. 1d. by National Debt Commission; £20,623,719 5s. 2d. by renewals under Loan Acts; £321,334,901 16s. 10d. by renewals under Inscribed Stock (Issue and Renewals) Act No. 51, 1912, and Inscribed Stock (Renewals) Amendment Act No. 30, 1914; £105,877,874 4s. 11d.—Conversion under Debt Conversion Agreement Act Nos. 27 and 60, 1931 (National Debt Conversion); £1,583 3s. 0d.—frections of £10 of Tax Free Securities paid off from General Loan Fund on conversion into Taxable Securities; £46,944,523 8s. 4d. Treasury Bills renewed under Inscribed Stock (Issue and Renewals) Act No. 51, 1912, Inscribed Stock (Renewals) Amendment Act No. 30, 1914, and Inscribed Stock (Issue and Renewals) Act No. 1, 1931; £87,996,000 Renewals etc. of Treasury Bills issued for Revenue Services, £56,846,000 Treasury Bills issued for Revenue Services retired; £287,700 Municipal Debentures charged Works Loan Votes, £375,500 account Immigration; £68,236,246 7s. 1d. Treasury Bills paid off from General Loan Fund; £305,000 Advances to Settlers' Stock cancelled in terms of section 18 of Government Savings Bank Act, 1906; £4,788,004 12s. 1d. taken over by Commonwealth Government in respect of transferred properties; £616,550 Reconversion of Securities issued for Conversion of Closer Settlement Debentures.

- Australian Consolidated Inscribed Stock and Treasury Bonds issued for renewal of £92,150, 2.90625 per cent. Australian Consolidated Inscribed Stock under Acts Nos. 27 and 60, 1931, maturing 1st February, 1936.
- 50. Commonwealth Registered Stock and Debenture Ioan, £13,469, 981 12s. 2d.; New South Wales proportion, £12,420,113 Ss. 3d. issued in London under Acts Nos. 51, 1912, and 30,1914, for renewal of New South Wales 3 per cent. Inscribed Stock maturing 1st October, 1935; (£2,542,713 Ss. 3d. issued under Act 50 Vic. No. 28; £2,100,000 under Act 52 Vic. No. 17; £4,144,000 under Act 53 Vic. No. 23; £633,400 under Act 59 Vic. No. 5; £3,000,000 under Act No. 10, 1900). Government option of redemption at par, in whole or in part, on or after 1st October, 1939, on giving three months' notice.
- 51. Commonwealth Registered Stock loan of £21,657,000 issued in London, under Acts Nos. 51, 1912 and 30, 1914 for renewal of New South Wales 5 per cent. Inscribed Stock (£16,076,002 15s. 1d. issued under Acts Nos. 51, 1912 and 30, 1914, and £5,580,997 4s. 11d. issued under Act No. 22, 1923) maturing 1st October, 1955, with Government option of redemption at par, in whole or in part, on or after 1st October, 1935, on giving three months' notice. Option exercised to redeem Stock on 15th April, 1936. New Stock has Government option of redemption at par, in whole or in part, on giving three months' notice.
- 52. Commonwealth Registered Stock and Debenture Ioan £16,551,402; New South Wales proportion £10,954,600 issued in London under Acts Nos. 51, 1912, and 30, 1914, for renewal of 4½ per cent. Inscribed Stock (£4,954,600, issued under Act No. 27, 1920, £4,000,000 under Act No. 18, 1922, £2,000,000 under Acts Nos. 51,1912, and 30, 1914, maturing 1st July, 1945, with Government option of redemption at par, in whole or in part, on or after 1st July, 1935, on giving three months' notice. Option exercised to redeem Ioan on 15th September, 1936. New issue has Government option of redemption at par, in whole or in part, on or after 1st January, 1941, on giving three months' notice.
- 53. Australian Consolidated Inscribed Stock and Treasury Bonds issued in respect of £50 discount on account of £20,000 loan (see note 165, Public Accounts 1940-41, page 285) and expenses of renewal loans £157,806 16s. 2d. on account of £12,420,113 8s. 3d. loan (see note 50), £282,063 0s. 7d. on account of £21,657,000 loan, (see note 51)—and expenses, including discount, of this issue.
- 54. Australian Consolidated Inscribed Stock and Treasury Bonds issued for renewal of £95,400, 2.90625 per cent. Australian Consolidated Inscribed Stock under Acts Nos. 27 and 60, 1931, maturing 1st February, 1937.
- 55. Australian Consolidated Inscribed Stock and Treasury Bonds issued in respect of expenses of renewal loans—£156,142 15s. 1d. on account of £10,954,600 loan (see note 52)—and expenses including discount of this issue.
- 56. Commonwealth Registered Stock Loan of £12,360,958 8s. issued in London under Acts Nos. 51, 1912, and 30, 1914, for renewal of £8,335,258 8s. 3½ per cent. Commonwealth Registered Stock, and £4,025,700 3½ per cent. Commonwealth Debentures issued under Acts Nos. 51, 1912, and 30, 1914, maturing 1st November, 1937, with Government option of redemption at par, in whole or in part, on or after 1st November, 1936, on giving three months' notice. Option exercised to redeem loan on 15th September, 1937. New issue has Government option of redemption at par, in whole or in part, on or after 1st November, notice.
- 57. Current issue in Australia of Commonwealth Sterling Treasury Bills, repayable in London, (discount at 24 per cent.), for quarterly renewal of Bills issued for renewal of Bills maturing 2nd February, 1937 (see note 177, Public Accounts 1940-41, page 286).
- 58. Current issue in Australia of Commonwealth Sterling Treasury Bills repayable in London (discount at 2¼ per cent.) for quarterly renewal of Bills issued for renewal of Bills maturing 15th May, 1937 (see note 179, Public Accounts 1940-41, page 286).
- 59. Current issue in Australia of Commonwealth Sterling Treasury Bills repayable in London (discount at 24 per cent.) for quarterly renewal of Bills issued for renewal of Bills maturing 2nd March, 1937 (see note 178, Public Accounts 1940-41, page 286).
- 60. Current issue in Australia of Commonwealth Sterling Treasury Bills repayable in London (discount at 24 per cent.) for quarterly renewal of Bills issued for renewal of Bills maturing 30th December, 1936 (see note 176, Public Accounts 1940-41, page 286).
- 61. Australian Consolidated Inscribed Stock and Treasury Bonds issued in Australia under Acts Nos. 51, 1912, 30, 1914, and 53, 1936, maturing 15th August, 1954. Commonwealth Government option of redemption on or after 15th August, 1952, on giving three months' notice in the Commonwealth Gazette. £240,878 5s. 6d. issued under Acts Nos. 51, 1912, and 30, 1914, in respect of expenses of renewal loans—£1,156 15s. 9d. on account of £10,954,600 loan (see note 52); £155,154 13s. 11d. on account of £12,360,958 8s. 0d. loan (see note 56) and £81,413 5s. 4d. on account of £6,427,465 loan (see note 62)—and expenses, including discount of this issue.
- 62. Commonwealth Registered Stock Loan of £11,409,965; New South Wales proportion, £6,427,465, issued in London under Acts Nos. 51, 1912, and 30, 1914, for renewal of £4,409,088 6s. 9d., 3½ per cent. Commonwealth Registered Stock and £2,018,376 13s. 3d., 3½ per cent. Commonwealth Debentures issued under Acts Nos. 51, 1912, and 30, 1914, maturing 1st February, 1938. Commonwealth Government option of redemption in whole or in part, on or after 1st February, 1951, on giving three months' notice.
- Australian Consolidated Inscribed Stock and Treasury Bonds issued for renewal of £77,850-2.90625 per cent., Australian Consolidated Inscribed Stock under Acts Nos. 27 and 60, 1931, maturing 1st February, 1938.
- 64. Commonwealth Government option of redemption on or after 15th August, 1952; on giving three months' notice in Commonwealth Gazette.
- 65. Commonwealth Government option of redemption on or after 15th December, 1952, on giving three months' notice in the Commonwealth Gazette.
- 66. Commonwealth Government option of redemption on or after 15th December, 1953, on giving three months' notice in the Commonwealth Gazette.
- 67. Australian Consolidated Inscribed Stock and Treasury Bonds issued in Australia under Acts Nos. 51, 1912, and 30. 1914, maturing 15th December, 1954 (see also note 65), for renewal of 4.65 per cent. Australian Consolidated Inscribed Stock, £140,000, issued under Acts Nos. 27 and 60, 1931, maturing 15th November, 1938.
- 68. Australian Consolidated Inscribed Stock and Treasury Bonds issued in Australia under Acts Nos. 51, 1912, and 30, 1914, maturing 15th December, 1954 (see also note 65), for renewal of 4 per cent. Australian Consolidated Inscribed Stock and Treasury Bonds issued as follows :-£8,273,693 10s. 8d. (£732,090 repurchased by National Debt Commission) under Acts Nos. 27 and 60, 1931, £170,000 under Act No. 52, 1929, £12,800 under Act No. 23, 1931, £1,107,790 under Act No. 51, 1912, and 30, 1914, £753,127 9s. 2d. under Act No. 1, 1935, and £81,800 (repurchased by National Debt Commission) being securities issued for re-conversion of securities issued for conversion of Closer Settlement Debentures and renewal of £703,960 (£12,520 repurchased by National Debt Commission), 3 per cent. Australian Consolidated Inscribed Stock and Treasury Bonds, and £9 0s. 2d. on account of part expenses of this issue.
- 69. Australian Consolidated Inscribed Stock and Treasury Bonds issued in Australia under Acts Nos. 51, 1912, and 30, 1914—£64,177 8s. 3d. on account of balance of expenses of £10,276,770 loan (see note 68), £200 on account of redemption of debentures in London and £1,218 18s. 4d. on account of expenses, including discount of this issue.
- 70. Australian Consolidated Inscribed Stock and Treasury Bonds issued in Australia under Acts Nos. 51, 1912, and 30, 1914, maturing 15th December, 1955 (see also note 66), for renewal of 4.06875 per cent., Australian Consolidated Inscribed Stock, £461,180 issued under Acts Nos. 27 and 60, 1931, maturing 15th July, 1939, and for renewal of 3 per cent. Australian Consolidated Inscribed [Stock £4,347,300 issued under Acts Nos. 51, 1912, and 30, 1914, maturing 10th August, 1939.

- 71. Commonwealth Government option of redemption on or after 15th August, 1950, on giving three months' notice in the Commonwealth Gazette.
- 72. Australian Consolidated Inscribed Stock and Treasury Bonds issued in Australia under Acts Nos. 51, 1912, and 30, 1914, £660 discount on conversion of £66,000 (part of £461,180), maturing 15th July, 1939 (see note 70), £43,473 discount on conversion of £4,347,300, maturing on 10th August, 1939 (see note 70), £6,100 on account of redemption of debentures in London, and £397 8s. 8d. on account of expenses of this issue.
- 73. Australian Consolidated Inscribed Stock and Treasury Bonds issued in Australia under Acts Nos. 51, 1912, and 30, 1914, maturing 15th August, 1956 (see also note 71) for renewal of 3^{*}/₈ per cent. Australian Consolidated Inscribed Stock and Treasury Bonds £20,000 issued under Acts Nos. 51, 1912, and 30, 1914, maturing on 1st October, 1940, for renewal of 3^{*}/₄ per cent. Australian Consolidated Inscribed Stock and Treasury Bonds £250,000 issued under Acts Nos. 51, 1912, and 30, 1914, maturing 15th April, 1941, and £100 5s. 9d. on account of redemption of £100 debenture in London.
- 74. Australian Consolidated Inscribed Stock and Treasury Bonds issued for renewal of £1,005,753, 4-2625 per cent. Australian Consolidated Inscribed Stock and Treasury Bonds, maturing 10th August, 1931; £100,000, 4-2625 per cent. Australian Consolidated Inscribed Stock and Treasury Bonds maturing 1st March, 1932; £200, 4-2625 per cent. Australian Consolidated Inscribed Stock and Treasury Bonds maturing 26th May, 1932, issued under Acts Nos. 27 and 60, 1931, and £77 for expenses of renewals.
- 75. Commonwealth Registered Stock and Debentures £7,517,641 17s. 7d., maturing 1st October, 1944, Common-wealth Government Sterling Debentures viz—£574,500, maturing 1st April, 1942, £574,500 maturing 1st October, 1942, £574,500 maturing 1st April, 1943, and £574,500 maturing 1st October 1943, issued at £99 10s. 0d. in London under Acts Nos. 51, 1912 and 30, 1914, for renewal of £12,420,113 8s. 3d. 3 per cent. Commonwealth Registered Stock and Debentures (£2,604,471 10s. 8d. redeemed by National Debt Commission) issued under Acts Nos. 51, 1912 and 30, 1941.
- 76. Commonwealth Government option of redemption in whole or in part, on or after 1st October, 1943, on giving three months' notice by public advertisement.
- 77. Commonwealth Inscribed Stock and Treasury Bonds issued in Australia under Acts Nos. 51, 1912, and 30, 1914, maturing 15th November, 1946, for part renewal of 4 per cent. Australian Consolidated Inscribed Stock and Treasury Bonds (£19,418,950), issued under Acts Nos. 51, 1912, and 30, 1914; 27 and 60, 1931, and 1, 1935, maturing 15th November, 1941 (see also note 78).
- 78. Commonwealth Inscribed Stock and Treasury Bonds issued in Australia under Acts Nos. 51, 1912, and 30, 1914, maturing 15th November, 1957, for part renewal of 4 per cent. Australian Consolidated Inscribed Stock and Treasury Bonds £19,418,950, (£268,740 repurchased by National Debt Commission), issued under Acts Nos. 51, 1912, and 30, 1914; 27 and 60, 1931, and 1, 1935, maturing 15th November, 1941. (See also note 77).
- 79. Commonwealth Inscribed Stock and Treasury Bonds issued in Australia under Acts Nos. 51, 1912, and 30, 1914 maturing 15th August, 1956, for renewal of 4.06875 per cent. Australian Consolidated Inscribed Stock and Treasury Bonds (£6,177,000) issued under Acts Nos. 27 and 60, 1931, maturing 10th August, 1941.
- 80. Commonwealth Inscribed Stock and Treasury Bonds, issued in Australia under Acts Nos. 51, 1912, and 30, 1914, for renewal of 4.06875 per cent., Australian Consolidated Inscribed Stock and Treasury Bonds, (£3,756,260), issued under Acts Nos. 27 and 60, 1931, maturing 10th May, 1942, and for renewal of 4.2625 per cent. Australian Consolidated Inscribed Stock and Treasury Bonds (£700,000), issued under Acts Nos. 27 and 60, 1931, maturing 26th May, 1942.
- Commonwealth Government option of redemption on or after 15th November, 1945, on giving three months' notice in the Commonwealth Gazette.
- Commonwealth Government option of redemption on or after 15th November, 1950, on giving three months' notice in the Commonwealth Gazette.



LOAN LIABILITY TO THE COMMONWEALTH.

STATEMENT OF THE LOAN LIABILITY TO THE COMMON-WEALTH ON 30TH JUNE, 1942, SHOWING AMOUNT MATURING IN LONDON, NEW YORK AND AUSTRALIA IN EACH FINANCIAL YEAR, AND CLASSIFICATION UNDER VARIOUS FORMS OF SECURITIES.

Loan Liability to

the Commonwealth.

STATEMENT SHOWING THE CLASSIFICATION OF THE LOAN LIABILITY TO SECURITIES, AND AMOUNT MATURING IN LONDON.

DESCRIPTION OF SECURITY MATURING IN LONDON AND NEW YORK. TOTAL, LONDON AND NEW YORK. YEAR WHEN AUTHORISING ACT. DUE. New South Wales. Debentures. New South Wales. Commonwealth Commonwealth Inscribed Stock. Registered Stock. Debentures. £ s. d. 17 Vic., No. 34 ... 19 Vic., Nos. 38 and 40 250 0 0 1882 250 0 0 ************** 1890 200 0 0 200 0 0 23 Vic., No. 5 ************* 400 0 0 1896-97.. 29 Vic., No. 23 ... 400 0 0 ************** 41 Vic., No. 7 ... 1910-11 300 0 0 300 0 0 ************* 43 Vic., No. 11 ... No. 60, 1900 ... 50 0 0 50 0 0 ************ 1914-15 No. 62, 1901 ... 150 0 0 150 0 0 ************* 400 0 0 1922-23...| No. 31, 1914 400 0 0 ************ ... ************* ************ 1927–28... No. 5, 1914 1930-31... No. 27, 1919 500 0 0 500 0 0 *** ... ************* ************* ************** ************** ********** 2,250 0 0 Total, Overdue ... £ 2,250 0 0 Govt. ************ ************ Option Nos. 27 and 60, 1931 ************* ************** ************ Total Government Option ************* ********** 1,149,000 0 0 1,149,000 0 0 ************* Nos. 51, 1912, and 710,954,600 0 0 30, 1914. 75,200,712 8 8 75,753,887 11 4 No. 52, 1928 ************** ************** No. 12, 1932 No. 23, 1931 ********** ************** *********** No. 12, 1932 *********** ************* No. 40, 1932 ************* No. 53, 1936 ************** 1942-43. ************** ******* ************* Nos. 27 and 60, ************* ****** 1931. Nos. 51, 1912; 30, 9,965,275 13 9 ¶¶²9,965,275 13 9 1914; and 1, 1931 ... ************** *********** Revenue Services ********* Reconversion of Securities issued for *********** ********** Conversion of-************* ******* ************* Closer Settlement Debentures. 12,103,600 0 0) 6,902,887 11 4 5,200,712 8 83 9,965,275 13 95 Total, Year 1942-43 ¶¶9,965,275 13 9 Nos. 52, 1929, and 23, 1931 ... *********** ********** ************ No. 53, 1936 ... ****** ************* ************** Nos. 27 and 60, 1931 -..... 1943-44 *********** Nos. 51, 1912, and 30, 574,500 0 0 1914 Revenue Deficit 574,500 0 0 ****** (Funding)... ********** ************* 574,500 0 0 574,500 0 0 Total, Year 1943-44 7,477,387 11 4 ¶¶9,965,275 13 9 22,645,625 13 9 5,200,712 8 8 2,250 0 0 Carried forward ... £ *************

NEW YORK AND AUSTRALIA IN EACH FINANCIAL YEAR.

DATED INSCRIBED	STRALIAN CONSOLI- STOCK AND BONDS		TOTAL, LONDON,		ANNUA	L INTEREST.	
MATURING IN Tax Free.	Taxable.	TOTAL, AUSTRALIA.	NEW YORK AND AUSTRALIA.	Rate per cent.	Payable in London and New York.	Payable in Australia.	Total, London, New York and Australia.
£ s. d.	······································	£ s. d.	$ \begin{array}{cccccccccccccccccccccccccccccccccccc$	5 % cent. 5 % 4 %	£ s. d.	£ s. d.	£ s. d
5,139,421 15 6 645,652 14 2 285,848 18 8 6,070,923 8 4		5,139,421 15 6 645,652 14 2 285,848 18 8		2.325	·····	154,182 13 1 15,011 8 6 7,753 13 1 176,947 14 8	154,182 13 15,011 8 7,753 13 176,947 14 8
**************************************	3,106,139 0 0 303,381 0 0 3,709,490 0 0 60,750 0 0 30,000 0 0 1,252,420 0 0 1,213,000 0 0 	$\begin{array}{cccccccccccccccccccccccccccccccccccc$	$\begin{array}{cccccccccccccccccccccccccccccccccccc$	$\begin{array}{cccccccccccccccccccccccccccccccccccc$	34,470 0 0 301,251 10 0 187,831 15 5 	$\begin{array}{cccccccccccccccccccccccccccccccccccc$	$\begin{array}{rrrrrrrrrrrrrrrrrrrrrrrrrrrrrrrrrrrr$
518,750 0 0 ³ 3,300 0 0 250,000 0 0 250,000 0 0 		4,280,260 0 0	$\begin{array}{rrrrrrrrrrrrrrrrrrrrrrrrrrrrrrrrrrrr$	31 % cent. 31 % cent. 3.4875 ,, 4.2625 ,, 4.06875 ,,	523,553 5 5 17,235 0 0	$\begin{array}{cccccccccccccccccccccccccccccccccccc$	1,628,229 6 149,809 2 42,455 0 115 1 10,656 5 10,171 17 17,235 0
 503,300 0 0		1,330,000 0 0 7,326,560 0 0	1,330,000 0 0 7,901,060 0 0		17,235 0 0	46,550 0 0 259,757 6 3	46,550 0 276,992 6
\$85 0 0 7,092,973 8 4	¶31,930,000 0 0 22,098,740 0 0	S 61 121 708 8 A	83,767,424 2 1		540,788 5 5	1,541,381 2 2	2,082,169 7

11 Commonwealth Sterling Treasury Bills.

THE COMMONWEALTH ON 30TH JUNE, 1942, UNDER VARIOUS FORMS OF

LOAN LIABILITY TO

THE COMMONWEALTH.

IN EACH FINANCIAL YEAR—continued.

STATEMENT SHOWING THE CLASSIFICATION OF THE LOAN LIABILITY TO THE COMMONWEALTH LONDON, NEW YORK AND AUSTRALIA

184

				LONDON,	NEW YORK A	ND AUSTRALIA		IN EACH F	INANCIAL YE	AR—continued.	
	in annually	DESCRIP	TION OF SECURITY MATU	RING IN LONDON AND NE	W YORK.	Montes		DATED INSORIBEI	AUSTRALIAN CONSOLI- STOCK AND BONDS IN AUSTRALIA.		To
YEAR WHEN DUE.	AUTHORISING ACT.	New South Wales Debentures.	New South Wales Inscribed Stock.	Commonwealth Registered Stock.	Commonwealth Debentures,	TOTAL, LONDON AND NEW YORK,		Tax Free,	Taxable,	TOTAL, AUSTRALIA.	NE
Brou	nght forward £	£ s. d. 2,250 0 0	£ s. d.	£ s. d. 5,200,712 8 8	$\begin{array}{cccccccc} \mathbf{\hat{f}} & \mathbf{s.} & \mathbf{d} \\ \{ 7,477,387 & 11 & 4 \\ \{ \P \P 9,965,275 & 13 & 9 \end{array} \end{array}$	£ s. d. } 22,645,625 13 9		£ s. d. §85 0 0 7,092,973 8 4	£ s. d. ¶31,930,000 0 0 22,098,740 0 0}	£ s. d 61,121,798 8 4	. 83,7
ſ	No. 53, 1936 Nos. 27 and 60, 1931					······		42,900 0 0 2,600 0 0	1,214,000 0 0 5,360,576 0 0	$\begin{array}{cccccccccccccccccccccccccccccccccccc$	6
1944–45)	No. 51, 1912, and No. 30, 1914 No. 1, 1935		······	6,596,041 17 7	921,600 0 0	7,517,641 17 7		······	485,270 0 0 10 0 0 753,126 0 0	$ \begin{array}{c ccccccccccccccccccccccccccccccccccc$	48 7,51 75
Total,	Year 1944-45 £			6,596,041 17 7	921,600 0 0	7,517,641 17 7		5,500 0 0	7,812,982 0 0	7,818,482 0 0	15,3:
1945-46	Nos. 27 and 60, 1931 { No. 40, 1937 Revenue Deficit							$\begin{cases} {}^{10}300 & 0 & 0 \\ 800 & 0 & 0 \\ \\ \\ \\ \\ \\ \\ \\ \\ \\ \\ \\ \\ \\ \\$		300 0 0 800 0 0 1,879,000 0 0	1,87
Total,	(Funding) J Year 1945-46 £							1,100 0 0	787,000 0 0 2,666,000 0 0	787,000 0 0 2,667,100 0 0	2,60
1946-47	Nos. 51, 1912, 30, 1914, and 40, 1937 Revenue Deficit (Funding)								³⁴ 2,535,224 0 0	2,535,224 0 0	342,5
Total,	, Year 1946–47 £	e							2,535,224 0 0	2,535,224 0 0	2,53
1947-48	Nos. 27 and 60, 1931 {							⁹ 8,100 0 0	3,946,321 0 0 66,700 0 0	$\begin{array}{c ccccccccccccccccccccccccccccccccccc$	3,94
(No. 1. 1935	e						8,100 0 0	753,126 0 0	$\begin{array}{c ccccccccccccccccccccccccccccccccccc$	78
10000										-	
[]	Nos. 51, 1912, and 30, 1914 No. 40, 1932 No. 22, 1933			$\begin{array}{c} {}^{119,527,089} 10 11 \\ {}^{122,741,400} 0 0 \\ \hline \end{array}$		¹¹ 9,527,089 10 11 ¹² 2,741,400 0 0 			 6,936,880 0 0 58,426 0 0	 6,936,880 0 0 58,426 0 0	^{119,5} ¹² 2,7 6,9
1948-49	No. 22, 1933 {	······			······	······		{	$\begin{array}{cccccccccccccccccccccccccccccccccccc$	$\begin{array}{cccccccccccccccccccccccccccccccccccc$	
	Nos. 56, 1935, 51, 191: and 30, 1914 Nos. 27 and 60, 1931 Reconversion of Secur ities issued for Conver					······		³ 3,300 0 0	2,814,180 0 0	2,814,180 0 0 $^{3}3,300$ 0 0	
Total	sion of Closer Settle ment Debentures	£		12,268,489 10 11		 12,268,489 10 11		3,300 0 0	92,150 0 0 13,581,380 0 0	-	
									-		
	No. 53, 1934 Revenue Deficit (Funding) Nos. 27 and 60, 1931 No. 56, 1935	······						¹³ 2,700 0 0 2,600 0 0		2,700 0 0 2,600 0 0	
1949-50	No. 56, 1935 No. 56, 1935 Revenue Deficit (Funding) Reconversion of Secur ities issued for Conver sion of Closer Setle	······································						••••••	3,729,480 0 0	3,729,480 0 0	3,7
Tetal	ment Debenturest	e						5,300 0 0	$ \begin{array}{c ccccccccccccccccccccccccccccccccccc$	-	
	, Year 1949-50 4 ed forward 4	£ 2,250 0 0	<u> </u>	24,065,243 17 2	$ \begin{cases} 8,398,987 \ 11 \ 4 \\ \P 9,965,275 \ 13 \ 9 \end{cases} $			\$85 0 0 7,116,273 8 4		103,616,331 8 4	_
Callin				r reference to notes see n)'	-		ills. § New South W		

II Commonwealth Sterling Treasury Bills. For reference to notes see page 190.

¶ Treasury Bills. § New South Wales Debentures.

ON 30TH JUNE, 1942, UNDER VARIOUS FORMS OF SECURITIES AND AMOUNT MATURING IN

FINANCIAL YEAR—continued.									
AUSTRALIAN CONSOLI- D STOCK AND BONDS IN AUSTRALIA.		TOTAL, LONDON,		ANNU	AL INTEREST.				
Taxable.	TOTAL, AUSTRALIA.	NEW YORK AND AUSTRALIA.	Rate per cent.	Payable in London and New York.	Payable in Australia.	Total, London, New York and Australia.			
£ s. d. 1 31,930,000 0 0 22,098,740 0 0 }	£ s. d. 61,121,798 8 4	£ s. d. 83,767,424 2 1		£ s. d. 540,788 5 5	£ s. d. 1,541,381 2 2	£ s, d, 2,082,169 7 7			
$\begin{array}{cccccccccccccccccccccccccccccccccccc$	$\begin{array}{cccccccccccccccccccccccccccccccccccc$	$\begin{array}{rrrrrrrrrrrrrrrrrrrrrrrrrrrrrrrrrrrr$	31 P cent. 3.4875 ,, 3.1 ,, 4 ,, 3 ,, 3 ,, 4 ,, 4 ,, 4 ,, 4 ,, 4 ,,	 225,529 5 2	$\begin{array}{rrrrrrrrrrrrrrrrrrrrrrrrrrrrrrrrrrrr$	$\begin{array}{rrrrrrrrrrrrrrrrrrrrrrrrrrrrrrrrrrrr$			
7,812,982 0 0	7,818,482 0 0 300 0 0 800 0 0	15,336,123 17 7	3·4875 "	225,529 5 2	$\begin{array}{rrrrrrrrrrrrrrrrrrrrrrrrrrrrrrrrrrrr$	527,307 11 7 10 9 3			
1,879,000 0 0 787,000 0 0 2,666,000 0 0	$ \begin{array}{r} 800 & 0 & 0 \\ 1,879,000 & 0 & 0 \\ \hline 787,000 & 0 & 0 \\ \hline 2,667,100 & 0 & 0 \end{array} $	$\begin{array}{cccccccccccccccccccccccccccccccccccc$	3^{3}_{8} ,, 2^{3}_{4} ,,	·····	$\begin{array}{r} 24 & 10 & 0 \\ 63,416 & 5 & 0 \\ \hline 21,642 & 10 & 0 \\ \hline 85,094 & 0 & 3 \end{array}$	$\begin{array}{rrrrrrrrrrrrrrrrrrrrrrrrrrrrrrrrrrrr$			
³⁴ 2,535,224 0 0	2,535,224 0 0	³⁴ 2,535,224 0 0	2 <u>1</u> ,,		63,380 12 0	63,380 12 0			
2,535,224 0 0	2,535,224 0 0	2,535,224 0 0			63,380 12 0	63,380 12 0			
$\begin{array}{cccccccccccccccccccccccccccccccccccc$	$\begin{array}{cccccccccccccccccccccccccccccccccccc$	$\begin{array}{rrrrrrrrrrrrrrrrrrrrrrrrrrrrrrrrrrrr$	$ \begin{array}{cccccccccccccccccccccccccccccccccccc$		$\begin{array}{cccccccccccccccccccccccccccccccccccc$	$\begin{array}{cccccccccccccccccccccccccccccccccccc$			
4,766,147 0 0	4,774,247 0 0	4,774,247 0 0			190,844 19 11	190,844 19 11			
$\begin{array}{c} \dots \\ 6,936,880 & 0 \\ 58,426 & 0 \\ 3,389,744 & 0 \\ 2,000 & 0 \\ 70,000 & 0 \end{array}$	$\begin{array}{c} \dots \\ 6,936,880 & 0 & 0 \\ 58,426 & 0 & 0 \\ 3,389,744 & 0 & 0 \\ 2,000 & 0 & 0 \\ 70,000 & 0 & 0 \end{array}$		$\begin{array}{cccccccccccccccccccccccccccccccccccc$	381,083 11 8 102,802 10 0 	$\begin{array}{c} \dots \\ 208,106 & 8 & 0 \\ 632 & 19 & 0 \\ 110,166 & 13 & 7 \\ 62 & 10 & 0 \\ 100 & 0 & 0 \end{array}$	381,083 11 8 102,802 10 0 208,106 8 0 632 19 0 110,166 13 7 62 10 0			
$\begin{array}{c ccccccccccccccccccccccccccccccccccc$	218,000 0 0	$\begin{array}{cccccccccccccccccccccccccccccccccccc$	3, ., $3\frac{7}{8}$, ., $3\frac{7}{8}$, ., $3\cdot4875$,	••••••	$\begin{array}{cccccccccccccccccccccccccccccccccccc$	$\begin{array}{cccccccccccccccccccccccccccccccccccc$			
$\begin{array}{c ccccccccccccccccccccccccccccccccccc$		92,150 0 0 25,853,169 10 11	3 "	483,886 1 8	2,764 10 0 441,445 1 10	2,764 10 0 925,331 3 6			
$\begin{array}{cccccccccccccccccccccccccccccccccccc$	$\begin{array}{cccccccccccccccccccccccccccccccccccc$	$\begin{array}{rrrrrrrrrrrrrrrrrrrrrrrrrrrrrrrrrrrr$	$3\frac{3}{8}$,, $3\cdot4875$,, $3\cdot1$,, $3\frac{3}{4}$,, $3\frac{3}{4}$,,	······	245,121 17 3 94 3 3 80 12 0 937 10 0 139,855 10 0	245,121 17 3 94 3 3 80 12 0 937 10 0 139,855 10 0			
92,150 0 0 0 11,109,500 0 0			33 ,,		$\begin{array}{rrrrrrrrrrrrrrrrrrrrrrrrrrrrrrrrrrrr$	3,455 12 6 389,545 5 0			
0 4 ¶31,930,000 0 0 64,569,973 0 0	103,616,331 8 4	146,048,088 10 7	·····	1,250,203 12 3	3,013,469 7 7	4,263,672 19 10			

10 THE COMMONWEALTH.

LOAN LIABILITY

MTH JUNE, 1942, UNDER VARIOUS FORMS OF SECURITIES, AND AMOUNT MATURING IN LONDON N EACH FINANCIAL YEAR-continued.

186

STATEMENT SHOWING	THE CLASSIF	FICATION OF	THE LOAN	LIABILITY TO TH	IE COMMONU	WEALTH ON N
				NEW	YORK AND	AUSTRALIA

					NEW YORK A	AUSTRALIA
YEAR WHEN	AUTHORISING ACT.	DESCRI	PTION OF SECURITY MATU	JRING IN LONDON AND N	EW YORK.	TOTAL, LONDON
DUE.		New South Wales Debentures.	New South Wales Inscribed Stock.	Commonwealth Registered Stock.	Common wealth Debentures.	AND NEW YORK.
		£ s. d.	£ s. d.	£ s. d.	£ s. d.	£ s. d.
Brou	ght forward £	2,250 0 0		24,065,243 17 2	$\frac{\begin{cases} 8,398,987 \ 11 & 4 \\ \P 9,965,275 \ 13 & 9 \end{cases}}{}$	$\Big\} 42,431,757 \ 2 \ 3$
ſ	No. 108, 1902 No. 19, 1907		¹⁴ 1,462,277 11 9 ¹⁴ 3,000,000 0 0			1,462,277 11 9 3,000,000 0 0
	No. 108, 1902		141,495,000 0 0			
	No. 22, 1908 J		143,000,000 0 0		*********	1,495,000 0 0
1950-51	No. 16, 1909		142,750,000 0 0		•••••	$\begin{array}{rrrrrrrrrrrrrrrrrrrrrrrrrrrrrrrrrrrr$
	Nos. 27 and 60, 1931			•••••	•••••	
	N. 1 1005		*************	•••••	••••••	
Tota	No. 1, 1935 l, Year 1950-51 £		11,707,277 11 9			11,707,277 11 9
	N. 00 1000					
	No. 22, 1933 No. 53, 1934		•••••		*********	•••••••
	No. 56, 1935 No. 53, 1936					••••••
1951-52	Nos. 51, 1912, and 30, > 1914					•••••
	Revenue Deficit (Funding) J Reconversion of Secur-					
	ities issued for Conver- sion of Closer Settle-			÷		
Tota	ment Debentures l, Year 1951–52 £					
1004						
1952-53	Nos. 51, 1912, and 30, 1914		••••••	¹⁵ 11,789,758 8 0		11,789,758 8 0
Tota	Nos. 27 and 60, 1931 A, Year 1952–53 £			11,789,758 8 0	······	<u></u> 11,789,758 8 0
ſ	Nos. 27 and 60, 1931 {					••••••
1953-54	Nos. 51, 1912, and 30, 1914	•••••		¹⁸ 4,866,232 10 1		4,866,232 10 1
	No. 1, 1935			¹⁹ 6,151,815 0 0		6,151,815 0 0
Tota	l, Year 1953-54 ±			11,018,047 10 1		11,018,047 10 1
ſ	Nos. 27 and 60, 1931					
1954-55	Nos. 51, 1912, 30, 1914 and 53, 1936					
	No. 22, 1933 Nos. 51, 1912 and 30, 1914			••••••		•••••
	l, Year 1954-55 £		•••••			•••••
r	No. 1, 1928				²³ †3,892,633 6 1	†3,892,633 6 1
	Nos. 27 and 60, 1931					
	No. 1, 1935 No. 53, 1936 Nos. 51, 1912, and 30					
1955-56	1914, and 22, 1933 Nos. 51, 1912, and 30		•••••	•••••		
	1914, and 53, 1936 Revenue Deficit				•••••	
	(Funding) J					
Tota	l, Year 1955–56 £	·			+3,892,633 6 1	†3,892,633 6 1
٢	No. 25 1926	†4,066,474 17 7 ²⁴				†4,066,474 17 7
	Nos. 51, 1912 and 30, 1914, and 40, 1937 Revenue Deficit			•••••	•••••	
1956-57	(Funding) Nos. 51, 1912 and 30, 1914, 53, 1934, 53, 1936 and 40, 1937 Revenue Deficit (Funding)					
Tota	l, Year 1956-57 £	†4,066,474 17 7				†4,066,474 17 7
Carri	ed forward $\dots \begin{cases} f \\ f \end{cases}$	2,250 0 0 $\dagger 4,066,474 17 7$	<pre>}11,707,277 11 9</pre>	46,873,049 15 3	$\begin{cases} 8,398,987 \ 11 \ 4 \\ \P 9,965,275 \ 13 \ 9 \\ 4 2,909,692 \ 6 \ 1 \end{cases}$	$\left.\begin{array}{c} 76,946,840 \ 12 \ 1\\ +7,959,108 \ 3 \ 8\end{array}\right.$
	(2)				1 +3,892,633 6 1	

† Gold Bonds maturing in New York.

¶¶ Commonwealth Sterling Treasury Bills.

For reference to

hotes, see page 190. § New South Wales Debentures.

	CACH FINANCIAL YEAR—continued.											
DATED INSCRIBEL	USTRALIAN CONSOLI- STOCK AND BONDS	TOTAL ATOTALIA	TOTAL, LONDON, NEW YORK AND	12.00		L INTEREST.	Total, London,					
MATURING I Tax Free.	Taxable.	TOTAL, AUSTRALIA.	AUSTRALIA.	Rate per cent.	Payable in London and New York.	Payable in Australia.	New York and Australia.					
£ 5. d. §85 0 0 7,116,273 8 4	£ s. d. ¶31,930,000 0 0 64,569,973 0 0	$ \begin{array}{c} \mathbf{\pounds} & \text{s. d.} \\ \\ \end{array} \\ \begin{array}{c} \\ \\ \end{array} \\ 102,616,331 8 4 \end{array} $	£ s. d. 146,048,088 10 7		£ s. d. 1,250,203 12 3	£ s. d. 8,013,469 7 7 4	£ s. d. .,263,672 19 10					
······	······	······ }	1411,707,277 11 9	3½ ₽ cent.	409,754 14 4		409,754 14 4					
¹⁴ 500 0 0 145,572 8 3 800 0 0 6,872 8 3	$\begin{array}{cccccccccccccccccccccccccccccccccccc$	$\begin{array}{c ccccccccccccccccccccccccccccccccccc$	$\begin{array}{rrrrrrrrrrrrrrrrrrrrrrrrrrrrrrrrrrrr$	$\begin{array}{cccccccccccccccccccccccccccccccccccc$	409,754 14 4	$\begin{array}{cccccccccccccccccccccccccccccccccccc$	$\begin{array}{cccccccccccccccccccccccccccccccccccc$					
{	$\begin{array}{cccccccccccccccccccccccccccccccccccc$	$\begin{array}{cccccccccccccccccccccccccccccccccccc$	$\begin{array}{cccccccccccccccccccccccccccccccccccc$	$ \begin{array}{ccccccccccccccccccccccccccccccccc$	······	$\begin{array}{cccccccccccccccccccccccccccccccccccc$	$\begin{array}{cccccccccccccccccccccccccccccccccccc$					
	$\begin{array}{rrrrrrrrrrrrrrrrrrrrrrrrrrrrrrrrrrrr$	$\begin{array}{rrrrrrrrrrrrrrrrrrrrrrrrrrrrrrrrrrrr$	$\begin{array}{rrrrrrrrrrrrrrrrrrrrrrrrrrrrrrrrrrrr$	3 ³ 4 "	·····	$\begin{array}{rrrrrrrrrrrrrrrrrrrrrrrrrrrrrrrrrrrr$	$\begin{array}{rrrrrrrrrrrrrrrrrrrrrrrrrrrrrrrrrrrr$					
¹⁶ 7,000 0 0 7,000 0 0		7,000 0 0 7,000 0 0	$ \begin{array}{cccccccccccccccccccccccccccccccccccc$	3 ¹ / ₂ " 3 [.] 4875 ",	412,641 10 11	$\begin{array}{c ccccccccccccccccccccccccccccccccccc$	$\begin{array}{rrrrrrrrrrrrrrrrrrrrrrrrrrrrrrrrrrrr$					
³ 3,300 0 0 3,300 0 0	$\begin{array}{cccccccccccccccccccccccccccccccccccc$	$\begin{array}{rrrrrrrrrrrrrrrrrrrrrrrrrrrrrrrrrrrr$	$\begin{array}{rrrrrrrrrrrrrrrrrrrrrrrrrrrrrrrrrrrr$	$ \begin{array}{cccccccccccccccccccccccccccccccccccc$	$ \begin{array}{c} $	$ \begin{array}{rrrrrrrrrrrrrrrrrrrrrrrrrrrrrrrrrrrr$	$\begin{array}{cccccccccccccccccccccccccccccccccccc$					
¹³ 2,700 0 (202,425,760 0 0 $^{21}122,580$ 0 0 $^{21}10,416,770$ 0 0	$\begin{array}{rrrrrrrrrrrrrrrrrrrrrrrrrrrrrrrrrrrr$	$\begin{array}{rrrrrrrrrrrrrrrrrrrrrrrrrrrrrrrrrrrr$	3.4875 ,, $3\frac{3}{4}$,, $3\frac{7}{5}$,, $3\frac{7}{5}$,,	······	$\begin{array}{rrrrrrrrrrrrrrrrrrrrrrrrrrrrrrrrrrrr$	$\begin{array}{cccccccccccccccccccccccccccccccccccc$					
2,700 0 0	$5 12,965,110 0 0$ $173,719,855 0 0$ $17753,126 0 0$ $2^{2}2,812,440 0 0$ $2^{2}4,838,480 0 0$	$\begin{array}{c} 3,719,855 & 0 & 0 \\ 753,126 & 0 & 0 \\ 2,812,440 & 0 & 0 \\ 0 & 4,838,480 & 0 \end{array}$	$\begin{array}{rrrrrrrrrrrrrrrrrrrrrrrrrrrrrrrrrrrr$	37 ,,	*175,168 10 0	$\begin{array}{cccccccccccccccccccccccccccccccccccc$	$\begin{array}{cccccccccccccccccccccccccccccccccccc$					
	²² 1,805,000 0 0	_		- 37 ,,		69,943 15 0	69,943 15 0					
	13,928,901 0 0	$-\frac{13,928,901 0 0}{}$	$\frac{17,821,534 \ 6 \ 1}{}$	-	*175,168 10 0	545,336 2 10	- 720,504 12 10					
••••••			244,066,474 17 7	, , , , , , , , , , , , , , , , , , ,	*203,323 14 10		203,323 14 10 69,998 15 0					
	⁵ 1,931,000 0 0	$\begin{array}{c ccccccccccccccccccccccccccccccccccc$	-,,-	$\begin{array}{c ccccccccccccccccccccccccccccccccccc$		69,998 15 0 334,873 16 6						
	12,234,810 0	0 12,234,810 0	0 16,301,284 17	7	*203,323 14 10	404,872 11 6	608,196 6 4					
§85 0 7,136,145 16	0 ¶31,930,000 0	$\begin{array}{c} 0 \\ 0 \\ \end{array} \right\} 161,864,882 \ 16 \\ \end{array}$	7 246,770,831 12	4	$\left\{\begin{array}{cccccccccccccccccccccccccccccccccccc$	5 }5,202,868 16 1	1 8,051,758 3 4					
	and the second	1	Tressury Bi		nnual interest payable	in New York	- Annon and the second					

¶ Treasury Bills.

• Annual interest payable in New York.

LOAN LIABILITY TO

STATEMENT SHOWING THE CLASSIFICATION OF THE LOAN LIABILITY TO THE COMMON MATURING IN LONDON, NEW YORK AND

188

					MATURING IN	LONDON, NEV	V YORK ANI
			DESCRI	PTION OF SECURITY MAT	URING IN LONDON AND N	EW YORK.	
YEAR WHEN DUE.	AUTHORISING ACT.	N	ew South Wales Debentures.	New South Wales Inscribed Stock.	Commonwealth Registered Stock.	Commonwealth Debentures.	TOTAL, LONDON AND NEW YORK.
			£ s. d.	£ s. d.	£ s. d.	£ s. d.	£ 8. 0
B	rought forward	$\begin{cases} \mathbf{\hat{E}} \\ \mathbf{\hat{E}} \\ \dagger 4, \end{cases}$	$\left. \begin{array}{ccc} 2,250 & 0 & 0\\ 0,066,474 & 17 & 7 \end{array} \right\}$	11,707,277 11 9	46,873,049 15 3	$\begin{cases} 8,398,987 \ 11 & 4 \\ \P \P 9,965,275 \ 13 & 9 \\ \dagger 3,892,633 & 6 & 1 \end{cases}$	$ \left. \begin{array}{c} 76,946,840 \ 12 \\ +7,959,108 \ 3 \end{array} \right\} $
ſ	Nos. 51, 1912, and 30, 1914.	{ 252	,192,000 0 0	²⁵ 8,678,500 0 0	²⁷ 20,300,900 0 0		10,870,500 0 20,300,900 0
1957-58	No 25, 1926 No. 22, 1924	†4, }	,110,757 4 626	²⁵ 7,000,000 0 0			†4,110,757 4 7,000,000 0
l	No. 48, 1927 Nos. 27 and 60, 1931 No. 1, 1935						••••••••••••
T	otal, Year 1957-58		,192,000 0 0 0 ,110,757 4 6	15,678,500 0 0	20,300,900 0 0		$\begin{array}{rrrrrrrrrrrrrrrrrrrrrrrrrrrrrrrrrrrr$
1958–59, N	Tos. 51, 1912, & 30, '14	{	•••••	••••••	²⁸ 3,829,050 0 0	••••••	²⁸ 3,829,050 0
	otal, Year 1958-59	£			3,829,050 0 0		3,829,050 0
L	Nos. 27 and 60, 1931 No. 1, 1935						••••••••••••••••
	tal, Year 1959-60	£					
1961-62	Nos. 27 and 60, 1931 No. 1, 1935						••••••
	otal, Year 1961-62	£					
	No. 13, 1912 No. 44, 1912 No. 57, 1912	}		²⁹ 1,303,396 0 8			²⁹ 1,303,396 0
1962-63	No. 57, 1912 No. 20, 1913 No. 5 1014			²⁹ 2,980,000 0 0 ²⁹ 3,000,000 0 0			²⁹ 2,980,000 0 ²⁹ 3,000,000 0
	Nos. 27 and 60, 1931			²⁹ 3,000,000 0 0			²⁹ 3,000,000 0
	otal, Year 1962-63	£		²⁹ 10,283,396 0 8			²⁹ 10,283,396 0
1965-66	No. 18, 1922 No. 22, 1923 No. 22, 1925	}		³⁰ 6,055,000 0 0 ³⁰ 8,000,000 0 0			³⁰ 6,055,000 0 ³⁰ 8,000,000 0
To	tal, Year 1965–66	£		³⁰ 14,055,000 0 0		••••••	8014,055,000 0
1970-71,	Nos. 51, 1912, and 30, 1	914		••••••	³¹ 9,273,445 1 5 8		³¹⁹ ,273,445 15
	otal, Year 1970–71	£			9,273,445 15 8		9,273,445 15
	No. 1, 1928 Advances under Graft Kyogle-South Brisb Railway Ratificai	ane		••••••	³² 872,502 7 11		³² 872,502 7
	Act, 1924 No. 52, 1928				$\begin{array}{cccccccccccccccccccccccccccccccccccc$	} {	³² 1,416,762 0 ³² 150,320 0 ³² 162,518 0 ³² 112,553 0
L	No. 52, 1929	··· ž	·····		243,161 0 0		243,161 0
	tal, Year 1975-76 Nos. 27 and 60, 19	£			³² 2,957,816 7 11		322,957,816 7
able.							
		. £	1.000 0.0				1,000 0
	18 Vic. No. 40 Nos. 27 and 60, 1931		1,000 0 0				
То	tal, Permanent	£	1,000 0 0				1,000 0
Gr	and Totals	<	$(195,250 \ 0 \ 0)$ $(177,232 \ 2 \ 1)$	51,724,173 12 5	83,234,261 18 10	$\begin{cases} 8,398,987 \ 11 & 4 \\ \P 9,965,275 \ 13 & 9 \\ \dagger 3,892,633 & 6 & 1 \end{cases}$	$ \begin{array}{c} 155,517,948 & 16 \\ +12,069,865 & 8 \end{array} $

THE COMMONWEALTH.

WEALTH ON 30TH JUNE, 1942, UNDER VARIOUS FORMS OF SECURITIES, AND AMOUNT AUSTRALIA IN EACH FINANCIAL YEAR-continued.

AUSTRALIA	IN EACH F	INANCIAL Y	EAR—continued	l.			
SOLIDATED INSC	AUSTRALIAN CON- RIBED STOCK AND		Manuel Townow		ANNUA	L INTEREST.	
BONDS MATURI Tax Free.	ng in Australia. Taxable.	TOTAL, AUSTRALIA.	TOTAL, LONDON, NEW YORK AND AUSTRALIA.	Rate per cent.	Payable in London and New York.	Payable in Australia.	Total, London, New York and Australia.
£ s. d.	£ s d.	£ s. d.	£ s. d.		£ s. d.	£ s. d.	£ s. d.
§ 85 0 0 7,136,145 16 7	¶31,930,000 0 0 122,798,652 0 0	161 864,882 16 7	246,770,831 12 4		$\left\{\begin{array}{cccc} 2,470,397 & 2 & 5\\ \bullet 378,492 & 4 & 10 \end{array}\right\}$	5,202,868 16 1	8,051,758 3 4
	³³ 17,603,946 0 0		$\begin{array}{cccccccccccccccccccccccccccccccccccc$		$\begin{array}{cccccccccccccccccccccccccccccccccccc$	572,128 4 11	$\begin{array}{cccccccccccccccccccccccccccccccccccc$
	¹⁷³ ,680,838 0 0	3,680,838 0 0	257,000,000 0 0 173,680,838 0 0 17753,126 0 0	4 ,,	367,500 0 0 	$\begin{array}{cccccccccccccccccccccccccccccccccccc$	$\begin{array}{rrrrrrrrrrrrrrrrrrrrrrrrrrrrrrrrrrrr$
	$\begin{array}{rrrrrrrrrrrrrrrrrrrrrrrrrrrrrrrrrrrr$	$\begin{array}{c ccccccccccccccccccccccccccccccccccc$	$\begin{array}{c ccccccccccccccccccccccccccccccccccc$	in h	$\begin{array}{c ccccccccccccccccccccccccccccccccccc$	2	2,502,252 18 4
	³³ 4,456,260 0 0	4,456,260 0 0	²⁸ 3,829,050 0 0 ³³ 4,456,260 0 0	2 13	134,016 15 0	<u>)</u> 144,828 9 0	134,016 15 0 144,828 9 0
	4,456,260 0 0	4,456,260 0 0	8,285,310 0 0		134,016 15 0	144,828 9 0	278,845 4 0
	$\begin{array}{cccccccccccccccccccccccccccccccccccc$	3,662,208 0 0 75 3,126 0 0	$ \begin{array}{rrrrrrrrrrrrrrrrrrrrrrrrrrrrrrrrrrr$	1		146,488 6 5 30,125 0 10	146,488 6 5 30,125 0 10
	4,415,334 0 0	4,415,334 0 0	4,415,334 0 0			176,613 7 3	176,613 7 3
	$ \begin{array}{rrrrrrrrrrrrrrrrrrrrrrrrrrrrrrrrr$	3,508,976 0 0. 753,126 0 0	$1^{7}3,508,976$ 0 0 $1^{7}753,126$ 0 0			$\begin{array}{rrrrrrrrrrrrrrrrrrrrrrrrrrrrrrrrrrrr$	$\begin{array}{rrrrrrrrrrrrrrrrrrrrrrrrrrrrrrrrrrrr$
	4,262,102 0 0	4,262,102 0 0	4,262,102 0 0			170,484 1 8	170,484 1 8
			²⁹ 10,283,396 0 8	4 ,,	411,335 16 10		411,335 16 10
******		100,000,10	Contraction of the state	0.2		3,310 18 5	3,310 18 5
²⁹ 106,803 19 4 ²⁹ 106,803 19 4		$\begin{array}{c ccccccccccccccccccccccccccccccccccc$	²⁹ 10,390,200 0 0		411,335 16 10	3,310 18 5	414,646 15 3
			CITATION CONTRACTOR	-	302,750 0 0		302,750 0 0
				ə ,, 5 ,,	400,000 0 0	•••••••	400,000 0 0
		••••••	3014,055,000 0 0		702,750 0 0		702,750 0 0
		Transfer and the second	³¹ 9,273,445 15 8	4 19	370,937 16 8	······································	370,937 16 8
			³¹ 9,273,445 15 8		370,937 16 8		370,937 16 8
			, ³² 2,957,816 7 11	5 "	147,890 16 5		147,890 16 5
			322,957,816 7 11		147,890 16 5	••••••	147,890 16 5
362,806 10 7		362,806 10 7	362,806 10 7	3.1 "		11,247 0 1	11,247 0 1
362,806 10 7		362,806 10 7	362,806 10 7	7		11,247 0 1	11,247 0 1
900 0 0		900 0 0		5 3.875 "	50 0 0	34 17 6	50 0 0 34 17 6
900 0 0	The second secon	900 0 0	1,900 0 0	2	50 0 0	34 17 6	84 17 6
§85 0 0 7,606,656 6 6		197,506,999 6 6	365,094,813 11	0	5,784,606 12 4 •584,030 2 0	6,458,874 6 2	12,827,511 0 6

* Annual Interest payable in New York.

M. K. WEIR,

Under Secretary and Comptroller of Accounts.

Sydney, 11th August, 1942.

189

ξ.

§ New South Wales Debentures.

¶ Treasury Bills.

H. T. THOMPSON, Accountant.

NOTES .- STATEMENT OF THE LOAN LIABILITY TO THE COMMONWEALTH.

(Showing classification of securities and amount maturing in London, New York and Australia.)

							ix months' notice	by Minister for	Lands.
	£700	Do	do	do	30th April,	1932,	do	do	
	£900 £800	Do Do	do do	do do	24th Februa		do	do	
					1st March,		do	do	
4.	£500 redeemal	Do Do			0011		ix months' notice l		Lands.
	£1,700	Do	do do	do do	29th " 11th March,	1932, 1932,	do	do	
							do	do	
							er, 1939, on giving		onwealth Gazette.
							ry, 1941, on givin		
	£1,450 redeem	able at Go	overnment of	otion in who	le or in part or	or after 1s	t September 1932	on giving thr	ee months' notice
	£9,200 redeen	able at Go	overnment of	otion on or a	after 10th Janua	ry, 1933, on	six months' notice	by Minister for	Lands.
э.	£1,000	Do Do	do	on on or alt do		1932, on six 1 1932,	months' notice by do		1(18.
	£1,000	Do	ao	ao	17th "		do	do do	
	£600	Do	do	do	14th June,	A CONTRACTOR OF THE OWNER OWNER OF THE OWNER	do	do	
	£1,200	Do	do	do	27th March,		do	do	
	£1,900	Do	do	do	2nd April,	1932,	do	do	
	£1,800	Do	do	do	28th June,	1932,	do	do	
0.	Redeemable at	Governm	ent option in	whole or in	part on or after	1st July, 19	35, on giving three	months' notice	•
							er, 1943, on giving		
2.	Redeemable at	Governm	ent option in	whole or in	n part on or after	r 15th March	, 1946, on giving t	hree months' no	otice.
3.	£500 redeemat	le at Gove	rnment optic	on on or afte	er 14th' February	, 1932, on si	x months' notice l	by Minister for 1	Lands.
	£700	Do	do	do	29th "	1932,	do	do	
	£1,500	Do	do	do	11th March,		do	do	
4.	Redeemable at	Governm	ent option in	whole or in	part on or after	1st July, 19	30, on giving six m	onths' notice, r	e London maturity.
	Do		do	do		1st " 19	32, do	do	Australian do
5.	Redeemable at	Governm	ent option in	whole or in	part on or after	15th Septer	nber, 1950, on giv	ing three month	e' notice
							nonths' notice by M		
	£1,000	Do							
	£1,000	Do	do do	do do	17th ", 30th April,	1932, 1932.	do do	do do	
	£600	Do	do	do	14th June,	and the second sec	do	do	
	£1,200	Do	do	do	27th March,	and the second	do	do	
	£1,900	Do	do	do	2nd April,	1932,	do	do	
	£800	Do	do	do	28th June,	1932,	do	do	
	Redeemable at	Governme	ent option in	whole or in	part at any time	after 31st I	December, 1950.		
3.	Redeemable at	Governme	ent option in	whole or in	part on or after	15th Decem	ber, 1948, on givi		
							y, 1951, on giving		
							aree months' notic		
	Redeemable at Gazette.	Governm	ient option o	n or after	15th December,	1952, on	giving three mor	nths' notice in	the Commonweal
		Governn	nent option o	on or after	15th December,	1953, on	giving three mo	nths' notice in	n the Commonwea
	Gazette.								
							giving 60 days' no		00 1
	and interest,	a whole of	ny on 1st Fel	oruary, 1942	, or any interest	date thereat	tter, except for Sin	king Fund, on	30 days' notice at
1	Redeemable at	Governme	ent option in	whole or in	part at par, on	or after 1st :	July, 1947, on givi	ng three calenda	ar months' notice.
	Redeemable as								days' notice at par a
	interest.								
							1955, on giving three 54, on giving three		
							1942, on giving three 1942, on giving six		
• • •							r, 1945, on giving six		
	Redeemable at						July, 1955, on givi		
• • • • • • • • • • • • • • • • • • • •							945, on giving thre		
• • • • • • • • • • • • • • • • • • • •	Redeemable at	Governme	ent option on	or after 15t	h November, 19	50, on giving	g three months' no	tice in the Com	monwealth Gazette.
	Redeemable at Redeemable at Redeemable at	Governme							in the Commonwea
	Redeemable at Redeemable at Redeemable at £1,546,224 rede	Governme	Government	NUMBER OF STREET, STRE					
	Redeemable at Redeemable at Redeemable at £1,546,224 rede Gazette.	Governme	Government						
· · · · · · · · · · · · · · · · · · ·	Redeemable at Redeemable at Redeemable at £1,546,224 rede Gazette. <i>e.</i> —	Governme emable at							
	Redeemable at Redeemable at Redeemable at £1,546,224 rede Gazette. <i>e.</i> — xtract from reso	Governme emable at olution add	opted by the	Loan Counc	il, 12th August,				
	Redeemable at Redeemable at Redeemable at £1,546,224 rede Gazette. e.— xtract from reso "The optional date option of red	Governme emable at plution add Treasurer s of reder emption s	opted by the of the Comp option, are c	Loan Counc monwealth onverted in	and the Treasur	ers of the St Section 14	of the Commonwe	alth Debt Conve	ersion Act. 1931, the
· · · · · · · · · · · · · · · · · · ·	Redeemable at Redeemable at Redeemable at £1,546,224 rede Gazette. e.— xtract from reso "The optional dat	Governme emable at plution add Treasurer s of reder emption s	opted by the of the Comp option, are c	Loan Counc monwealth onverted in	and the Treasur	ers of the St Section 14	of the Commonwe	alth Debt Conve	ree securities, having ersion Act, 1931, the don of the securities

Speci

LOAN LIABILITY TO THE COMMONWEALTH.

DUE DATES IN CHRONOLOGICAL ORDER OF LOANS maturing in London, New York and Australia as at 30th June, 1942.

	as at 30th June, 1942.										
Amount Ou	itstanding at 30th Ju	ne, 1942.	Rate of Interest	Due Date on wh Redeen	ich Principal is nable.		Remarks.				
Repayable in New York.	Repayable in London.	Repayable in Australia.	Per cent.	Earliest Date of Maturity.	Latest Date of Maturity.	Authorising Act.	Remarks.				
£ s. d.	£ s. d.	5,335,000 0 0	4·2625	1 ,, 1942	1 ,, 1942		Treasury Bills discounted at 1½ per cent. per annum (Revenue Services).				
······	4,502,524 0 0	$5,650,000 ext{ 0 } 0 ext{ $		15 ,, 1942 1 Aug., 1942 2 ,, 1942	15 ,, 1942 1 Aug., 1942 2 ,, 1942		,, ,, ,, ,, ,, ,,				
	1,617,197 1 0 	5,090,000 0 0	$2\frac{1}{4}$	15 ,, 1942	$ \begin{array}{cccccccccccccccccccccccccccccccccccc$		Treasury Bills discounted at 14 per cent. per annum (Revenue Scrvices).				
		5,220,000 0 (0) 1,450 0 0			1 Sept., 1942 1 ,, 1942	27 and 60, 1931	Government option on and after 1st September, 1932, on giving three months' notice.				
	1,928,054 12 9	********	24	2 ,, 1942	2 ,, 1942	2 51, 1912; 30, 1914; and 1, 1931.					
		600 0 (0 3.4875	13 Mar., 1932		27 and 60, 1931	Redeemable at Government option on or after 13th March, 1932, on six months' notice by Minister for Lands.				
)	15 Sept., 1942			Treasury Bills discounted at 1 ¹ / ₂ per cent. per annum (Revenue Services).				
						2 27 and 60, 1931	Redeemable at Government option on or after 17th March, 1932, on six months notice by Minister for Lands.				
	1,917,500 0 0		24			2 51, 1912; 30, 1914; and 1, 1931.					
	574,500 0 0		3			2 51, 1912, and 30, 1914	Debentures.				
		-		30 April, 1932 14 June, 1932		2 27 and 60, 1931	after 30th April, 1932, on six months' notice by Minister for Lands. Redeemable at Government option on or				
				15 22 10 10	1- 104	~ 1000, 29, 1021,	after 14th June, 1932, on six months' notice by Minister for Lands.				
		12,072,339 0	$0 3\frac{3}{4}$	15 Dec., 1942		$\begin{array}{cccccccccccccccccccccccccccccccccccc$					
		303,381 0	0 (a)	15 ,, 1942	15 ,, 194	$\begin{array}{cccccccccccccccccccccccccccccccccccc$	Advances under Migration Agreement. See note (a), page 196.				
		105,400 0	$0 3\frac{3}{4}$	15 ,, 1942	15 " 194	2	Reconversion of Securities issued for conversions of Closer Settlement Debentures.				
		and a set of the	$0 3\frac{1}{2}$			2 12, 1932. 2 53, 1936					
		101,700 0	$\begin{array}{c c}0 & 3\frac{1}{2}\\0 & 4.06875\\0 & 9.3\end{array}$	5 20 1942	20 194	2 27 and 60, 1931.	Redcemable at Commonwealth Govern				
	10,954,600 0 0		21	1 0 411., 1011	1.00000, 202		ment option in whole or in part, on or after 1st January, 1941, on giving three months' notice. Interest pay-				
		9,200 0	0 3.875	10 ,, 1933	10 ,, 194	3 27 and 60, 1931.	able 15th March and 15th September. Redeemable at Government option on or after 10th January, 1933, on six months' notice by Minister for Lands.				
••••••		71,800 0		15 ,, 1943			Reconversion of Securities issued for conversions of Closer Settlement Debentures.				
		500.000 0	$0 4 \cdot 262$	5 1 Mar., 1943	1 Mar., 194	3 27 and 60, 1931.	n 1 10 10 10				
		1,200 0	0 3.487	5 27 ,, 1932	27 " 194	.3 ,,	after 27th March, 1932, on six months'				
	574,500 0 0)	3	1 April, 1943	1 April, 194	3 51, 1912, and 30, 191	1 notice by Minister for Lands. 4 Commonwealth Government Sterling Debentures.				
•••••	·	1,900 0	0 3.487	5 2 ,, 1932	2 ,, 194	3 27 and 60, 1931					
		203,800 0	0 33	15 May, 1943	15 May, 194	3 51, 1912; and 30 1914.	3				
•••••		1,800 0	0 3.487			3 27 and 60, 1931	notice by Minister for Lands.				
••••••		1.330,000 0	$\begin{array}{c} 0 & 3\frac{1}{2} \\ 0 & 3\frac{1}{2} \\ 0 & 3 \cdot 487 \end{array}$	15 ,, 1943	15 ,, 194	3 52,1929 and 23, 193 3	Revenue Deficit (Funded.)				
	574,500 0	0 250,000 0	$\begin{array}{c c}0&4\cdot 262\\&3\end{array}$	6 1 Sept., 1943 1 Oct., 1943	8 1 Sept., 194 1 Oct., 194	43 43 51, 1912, and 30, 191	4 Commonwealth Government Sterling				
••••••						13 27 and 60, 1931	Debentures.				
		1,213,000 0 250,000 0				13 53, 1936					
*******	22,643,375 13	9 55,049,090 0	0								
I THE REAL PROPERTY AND INCOME.	Share and the state of the stat	BERTHE TRACES AND ESSENT MARKED	END-CHINESECTS	LIZER BASTOM CONTRACTOR OF A DESCRIPTION OF	A STATE OF COMPANY OF COMPANY OF COMPANY	STATISTICS OF ALL STATES AND ALL STATISTICS AND ALL ALL ALL ALL ALL ALL ALL ALL ALL AL	ne de los militares necesarias de la resta de la re La resta de la r				

LOAN LIABILITY TO THE COMMONWEALTH.

DIE DATES IN CHRONOLOGICAL ORDER OF LOANS maturing in London, New York and Australia as at 30th June, 1942-continued.

1		and the second se	-	The second s	Nongely-1	Hardwords	
Amoun	t Outstanding at 30th	June, 1942.	Rate of		hich Principal is mable,		
Repayable in New York.	Repayable in London.	Repayable in Australia.	Per cent.	Earliest Date of Maturity.	Latest Date of Maturity.	Authorising Act.	Remarks.
£ 8, 1	d. £ s. d	f. £ s. d.					
	A second s						
	22,643,375 13	9 55,049,090 0 0					
	••••••	900 0 0	3.4875	5 24 Feb., 1932	24 Feb., 1944	27 and 60, 1931	Redecmable at Government option on o after 24th February, 1932, on si- months' action by M.
*******		800 0 0	3.4875	1 Mar., 1932	1 Mar., 1944	» ·····	Redeemable at Government option on o after 1st March, 1932, on six month
·····		500 0 0	3.4875	14 Feb., 1932	14 Aug., 1944	»» ·····	notice by Minister for Lands. Redeemable at Government option on o after 14th February, 1932, on sin
		700 0 0	3 ∙ 4 875	29 ,, 1932	29 ,, 1944	»» ·····	months' notice by Minister for Lands. Redeemable at Government option on o after 29th February, 1932, on size
	7,517,641 17 7	······	3	1 Oct., 1943	1 Oct., 1944	51, 1912, and 30, 1914	months' notice by Minister for Lands. Redeemable at Commonwealth Govern- ment option in whole or in part, on or after 1st October, 1943, on giving three months' notice by public advertise-
		6,113,712 0 0	4	15 ,, 1944	15 ,, 1944	51,1912,and 30,1914; 27 and 60, 1931;	ment.
		485,270 0 0	3	15 ., 1944	15 1944	and 1, 1935. 27 and 60, 1931.	
••••••		1,214,000 0 0		15 Dec., 1944	15 Dec., 1944	53, 1936	Commonwealth Bank Loan.
				11 Mar., 1945	1 Jan., 1945 11 Mar., 1945	27 and 60, 1931.	Redeemable at Government option on or
		300 0 0	3.4875	1 July, 1935	1 July, 1945		after 11th March, 1932, on six months notice by Minister for Lands. Government option on and after 1st July.
		800 0 0	3.1	1 ,, 1945	1 ,, 1945		1935, on giving three months' notice.
••••••		1,135,232 0 11	33	15 Aug., 1945	15 Aug., 1945	40, 1937.	
••••••		$\begin{array}{cccccccccccccccccccccccccccccccccccc$	338 234	$ \begin{array}{cccccccccccccccccccccccccccccccccccc$	15 1015	40 1027	Revenue Deficit (Funded).
		419,007 8 8	$2\frac{1}{2}$	15 ,, 1946	15 ,, 1946	40, 1937.	
		$\begin{array}{rrrrrrrrrrrrrrrrrrrrrrrrrrrrrrrrrrrr$	212	15 ,, 1946	15 1946		Revenue Deficit (Funded).
		1,540,224 0 0	÷2	15 107., 1945	15 Nov., 1946	51, 1912, and 30, 1914	Redeemable at Commonwealth Govern- ment option on or after 15th Nov- ember, 1945, on giving three months'
••••••		600 0 0	3.4875	13 Mar., 1932	13 Sept., 1947	27 and 60, 1931	notice in the Commonwealth Gazette. Redeemable at Government option on or after 13th March, 1932, on six months'
*******		4,699,447 0 0	4	15 Sept., 1947	15 ,, 1947	27 and 60, 1931;	notice by Minister for Lands.
*********		66,700 0 0	3.875	15 ,, 1947	15 ,, 1947	and 1, 1935. 27 and 60, 1931.	£
*******	********	1,000 0 0	3.4875	17 Mar., 1932	17 " 1947	and the second	Redeemable at Government option on or
	*****	1,000 0 0	3.4875	30 April,1932 :	31 Oct., 1947	»» ••••••	after 17th March, 1932, on six months' notice by Minister for Lands. Redeemable at Government option on or
*******	********	600 0 0	3-4875	14 June, 1932	14 Dec., 1947	»» •••••• I	after 30th April, 1932, on six months' notice by Minister for Lands. Redeemable at Government option on or
		1,200 0 0	3-4875	27 Mar., 1932	27 Mar., 1948	,, 1	after 14th June, 1932, on six months' notice by Minister for Lands. Redeemable at Government option on or
		1,900 0 0;	3.4875	2 April, 1932	2 April, 1948	» ····· I	after 27th March, 1932, on six months' notice by Minister for Lands. Redeemable at Government option on or
warmin		1,800 0 0 1	3-4875	28 June, 1932 2			after 2nd April, 1932, on six months' notice by Minister for Lands. Redeemable at Government option on or
				20 Feb., 1932 2			after 28th June, 1932, on six months' notice by Minister for Lands.
	9,527,089 10 11					S. Carter	Redeemable at Government option on or after 20th February, 1932, on six months' notice by Minister for Lands.
	0,027,000 10 11			10 000, 1943 1	19 000., 1948	51, 1912, and 30, 1 1914.	Redeemable at Commonwealth Govern- ment.option in whole or in part, on or after 15th October, 1943, on giving
*******		3,389,744 0 0 58,426 0 0		15 ,, 1948 1 15 ,, 1948 1	5 ,, 1948 5 ,, 1948	22, 1933.	three months' notice.
•••••	•••••	3,032,180 0 0	3 7 1	and the second		22, 1933; 56, 1935; 51, 1912, and 30,	See note (<i>a</i>), page 196.
		2,000 0 0	31 1	15 ,, 1948 1	5 1040	1914. 22, 1933.	
		7,006,880 0 0	3 1	15 ,, 1948 1. 15 ,, 1948 1. 15 ,, 1948 1.	5 " 1948 4	40, 1932, and 22, 1933	econversion of Securities issued for conversions of Closer Settlement
				And And			Debentures.
••••••	39,688,107 2 3	86,428,123 0 0				-/- B Kazara	Contraction of the sale.
			-Hinnie -	and the second	and the second		and the second

LOAN LIABILITY TO THE COMMONWEALTH.

ITE PATES IN CHRONOLOGICAL ORDER OF LOANS maturing in London, New York and Australia as at 30th June, 1942—continued.

Contraction Contraction Contraction of Contraction					August		and the second
Amoun	t Outstanding at 30th	June, 1942.	Rate of	f Rede	which Principal is cemable.		
Repayable in New York.	Repayable in London.	Repayable in Australia.	Interest Per cent.	Earliest Date of Maturity.	Latest Date of Maturity.	Authorising Act.	Remarks.
£ 8. d	l. £ s. d	l. £ s. d.					
		3 86,428,123 0 0					
*******	******	700 0 0	3.4875	30 April, 1932	30 Oct., 1948	27 and 60, 1931	Redeemable at Government option on or after 30th April, 1932, on six months'
		900 0- 0	3.4875	24 Feb., 1932	24 Feb., 1949		notice by Minister for Lands.
						<u>,</u> ,,,,,,,,,,,,,,,,,,,,,,,,,,,,,,,,,,,	after 24th February, 1932, on six
********	*******	800 0 0	3.4875	1 Mar., 1932	1 Mar., 1949	jg	months' notice by Minister for Lands. Redeemable at Government option on or after 1st March, 1932, on six months'
	2,741,400 0 0)	37	15 " 1946	15 " 1949	51, 1912 and 30	notice by Minister for Lands. Redeemable at Commonwealth Govern-
						1914.	ment option in whole or in part, on
	www.www.br	500 0 0	1075	1			or after 15th March, 1946, on giving three months' notice.
	•••••	500 0 0	4875	14 Feb., 1932	14 Aug., 1949	27 and 60, 1931	Redeemable at Government option on or after 14th February, 1932, on six
		700 0 0 3	.4875	29 ,, 1932	29 ,, 1949	<u>,</u> ,	months' notice by Minister for Lands.
						,, ,,,,,,,,,,,,,,,,,,,,,,,,,,,,,,,,,,,,	after 29th February, 1932, on six
		6,827,673 19 9	33	15 Oct., 1949	15 Oct., 1949	53, 1934.	months' notice by Minister for Lands
*******		$\begin{array}{rrrrrrrrrrrrrrrrrrrrrrrrrrrrrrrrrrrr$	38834	15 ,, 1949 15 Nov., 1949	15 ,, 1949 15 Nov., 1949	56, 1935.	Revenue Deficit (Funded).
		$\begin{array}{cccccccccccccccccccccccccccccccccccc$	34	15 ,, 1949 15 ,, 1949	15 ,, 1949	•••••	Revenue Deficit (Funded).
		02,100 0 0	04	10 ,, 1040	10 ,, 1049	*******	Reconversion of Securities issued for conversions of Closer Settlement
		2,600 0 0 3	1.	1 Jan., 1950	1 Jan., 1950	27 and 60, 1931.	Debentures.
*******	********	1,500 0 0 3	•4875	11 Mar., 1932	11 Mar., 1950	** *****	Redeemable at Government option on or
	11,707,277 11 9		33	1 July, 1930	1 1 1 1070	100 1000 100 1000	after 11th March, 1932, on six months' notice by Minister for Lands.
	11,101,217 11 0	••••••	02	1 July, 1950	1 July, 1950	36, 1905; 22, 1908;	Government option on and after 1st July 1930, on giving six months' notice.
		500 0 0	3	1 " 1932	1 " 1950	and 16, 1909. 27 and 60, 1931	Government option on and after 1st July,
		5,572 8 3 2	7125	1 " 1932	1 ,, 1950	,,	1932, on giving six months' notice.
******		800 0 0 3 4,665,973 0 0		1 ,, 1950 5 Aug., 1950	1 ,, 1950	27 and 60, 1931; and	" "
		a server of the server		5 Nov., 1951	and the second	1, 1935.	
and the second sec		0,010,700 10 0	04 1	0 1101., 1001	10 100., 1991	22, 1933; 53, 1934; 56, 1935; 53, 1936;	
and the second		202 (25 2	60 -			51, 1912; and 30, 1914.	
*******				5 ,, 1951 5 ,, 1951	$ \begin{array}{cccccccccccccccccccccccccccccccccccc$	•••••	Revenue Deficit (Funded). Reconversion of Securities issued for
and the second		Contraction of the second	1.77				conversions of Closer Settlement Debentures.
••••••		500 0 0 3	4875 1	3 Mar., 1932	13 Sept., 1952 2	27 and 60, 1931	Redeemable at Government option on or
	11,789,758 8 0		01 1	- 0 - 10-0			after 13th March, 1932, on six months notice by Minister for Lands.
	11,709,756 8 9	••••••	$3\frac{1}{2}$ 1	o Sept.,1950	15 ,, 1952 8	51,1912,and 30, 1914	Redeemable at Commonwealth Govern- ment option, in whole or in part, on
							or after 15th September, 1950, on
*******		1,000 0 0 3	4875 1	7 Mar., 1932 1	7 " 1952 2	27 and 60, 1931 1	giving three months' notice. Ledeemable at Government option on or
- and	ALCONTANT.						after 17th March, 1932, on six months notice by Minister for Lands.
		1,000 0 0 3.4	±875 3	6 April, 1932 3	or Oct., 1952	,, I	dedeemable at Government option on or after 30th April, 1932, on six months
		600 0 0 3.4	1875 1	4 June, 1932 1	4 Dec., 1952		notice by Minister for Lands. Redeemable at Government option on or
	and the second second				,	yy ••••••	after 14th June, 1932, on six months"
*******		1,200 0 0 3.4	875 2	7 Mar., 1932 2	7 Mar., 1953	,, I	notice by Minister for Lands. Redeemable at Government option on or
		1 000					after 27th March, 1932, on six months' notice by Minister for Lands.
*******		1,900 0 0 3.4	1875 2	April, 1932	2 April, 1953	,, I	Redeemable at Government option on or after 2nd April, 1932, on six months'
		800 0 0 3.4	875 25	3 June, 1932 2	8 June 1052		notice by Minister for Lands.
						,, ¹	Redeemable at Government option on or after 28th June, 1932, on six months'
********		4,508,385 0 0 4		l Jan., 1951 1	5 July, 1953 5	1, 1912; 30, 1914; 1	notice by Minister for Lands. Redeemable at Commonwealth Govern-
		and the second second			1.2.2.2.2.2	27 and 60, 1931,	ment option in whole or in part at any time after 31st December, 1950.
******	•••••	900 0 0 3.4	875 20) Feb., 1932 2	0 Aug., 1953 2		edeemable at Government option on or
********		700 0 0 3.4	875 30) April, 1932 3	0 Oct 1052		after 20th February, 1932, on six months' notice by Minister for Lands.
					0000, 1000	ee	edeemable at Government option on or after 30th April, 1932, on six months'
							notice by Minister for Lands.
*******	35,926,543 2 0 11	16,660,653 8 3					al you the state of the
And the state of t							

LOAN LIABILITY TO THE COMMONWEALTH.

DUE DATES IN CHRONOLOGICAL ORDER OF LOANS maturing in London, New York and Australia as at 30th June, 1942—continued.

Amount O	utstanding at 30th Ju	ane, 1942.	Rate of	Due Date on w Redee	hich Principal is mable.		
Repayable in New York,	Repayable in London.	Repayable in Australia.	Per cent.	Earliest Date of Maturity,	Latest Date of Maturity.	Authorising Act.	Remarks,
£ s. d.	£ s. d. 65,926,543 2 0	£ s. d. 116,660,653 8 3					
	4,866,232 10 1		33	15 Dec., 1948	15 Dec., 1953	õl, 1912; and 30, 1914.	Redcemable at Commonwealth Govern- ment option in whole or in part, on or after 15th December, 1948, on
	6,151,815 0 0		31	1 Feb., 1951	1 Feb., 1954	3,	giving three months' notice. Redeemable at Commonwealth Govern- ment option in whole or in part on a
		900 0 0	3-4875	24 ,, 1932	24 ,, 1954	27 and 60, 1931	after 1st February, 1951, on giving three months' notice. Redeemable at Government option on or after 24th February, 1932, on six
		800 0 0	3.4875	1 Mar., 1932	1 Mar., 1954	"	months' notice by Minister for Lands. Redeemable at Government option on or after 1st March, 1932, on six months'
		500 O C	3-1875	14 Feb., 1932	14 Aug., 1954	,,	notice by Minister for Lands. Redeemable at Government option on or after 14th February, 1932, on six
		2,425,760 0 0) 33	15 Aug., 1952	15 ,, 1954	51, 1912; 30, 1914, and 53, 1936.	months' notice by Minister for Lands. Redeemable at Commonwealth Govern- ment option on or after 15th August, 1952, on giving three months' notice
		700 0 (3.4875	29 Feb., 1932	29 ,, 1954	27 and 60, 1931	in the Commonwealth Gazette. Redeemable at Government option on of after 29th February, 1932, on six
		10,539,350 0 0) 378	15 Dec., 1952	15 Dec., 1954	51, 1912; 30, 1914; and 22, 1933.	months' notice by Minister for Lands, Redeemable at Commonwealth Govern- ment option on or after 15th Decem- ber, 1952 on giving three months' notice
		1,500 0 (3-4875	11 Mar., 1932	11 Mar., 1955	27 and 60, 1931.	in the Commonwealth Gazette. Redeemable at Government option on or after 11th March, 1932, on six months'
		4,472,981 0 (0 4	1 Jan., 1951	15 Dec., 1955	27 and 60, 1931; and 1, 1935.	notice by Minister for Lands. Redeemable at Commonwealth Govern- ment option in whole or in part at any time after 31st December, 1950.
		9,132,093 14	¥ 3 ⁷ 8	15 Dec., 1953	15 ,, 1955	51, 1912; 30, 1914; 22, 1933; and 53, 1936.	Redeemable at Commonwealth Govern-
		323,826 5	8 37	15 " 1953	15 " 1955		Revenue Deficit (Funded).
3,892,633 6 1 (\$18,943,500)			41	1 Nov., 1928	1 May, 1956	1, 1928	Commonwealth Government option on any interest date on giving 60 days' notice.
		1,166,648 15 16	0 35	15 Aug., 1950	15 Aug., 1956	51, 1912; 30, 1914; and 40, 1937.	
		764,351 4	2 35	15 " 1950	15 " 1956	·	in the Commonwealth Gazelle.
		9,375,338 15	9 31	15 ,, 1950	15 ,, 1956	51, 1912; 30, 1914; 53, 1934; 53, 1936; and 40,	ment option on or after 15th August, 1950, on giving three months' notice
		928,471 4	3 31	15 ,, 1950	15 " 1956	1937.	in the Commonwealth Gazette.
4,066,474 17 7 (\$19,789,500)			5	1 Feb., 1942	1 Feb., 1957	25, 1926	1942, or any interest date thereafter,
	17,870,500 0 0		5}			22, 1924; and 48, 1927.	
		17,603,946 0	0 31	15 Nov., 1950	15 Nov., 1957		Redeemable at Commonwealth Govern- ment option on or after 15th Nov- ember, 1950, on giving three months'
		4,433,964 0	0 4	1 Jan., 1951	15 " 1957	27 and 60, 1931; and 1, 1935.	notice in Commonwealth Gazette. Redeemable at Commonwealth Govern- ment option in whole or in part at any time after 31st December, 1950.
4,110,757 4 6 (\$20,005,000)			5	1 April, 1942	1 April, 1958	25, 1926	Government option on 1st April, 1942, or any interest date thereafter, on giving 30 days' notice.
	20,300,900 0 0		3	15 " 1955	15 ,, 195 8	51, 1912; and 30, 1914.	Redeemable at Commonwealth Govern- ment option, in whole or in part, on or after 15th April, 1955, on giving three months' notice.
		4,456,260 0	0 31	15 Nov., 1950	15 Nov., 1958	,,	Redeemable at Commonwealth Govern- ment option on or after 15th Nov- ember 1950, on giving three months
	3,829,050 0 0		31	1 Jun e, 19 54	1 June, 1959	"	notice in the Commonwealth Gazene.
12,069,865 8 2	118,945,040 12 1	182,288,044 8	3			1	

LOAN LIABILITY TO THE COMMONWEALTH.

DUE DATES IN CHRONOLOGICAL ORDER OF LOANS maturing in London, New York and Australia as at 30th June, 1942—continued.

Amount	Outstanding at 30th J	June, 1942.	Rate of	Due Date on v Rede	vhich Principal is emable.		
lepayable in New York.	Repayable in London.	Repayable in Australia.	Interest Per cent.	Earliest Date of Maturity.	Latest Date of Maturity.	Authorising Act.	Remarks.
f s. d	. £ s. d.	£ s. d.					
169,865 8 2	2 118,945,040 12 1	182,288,044 8 3					
.		4,415,334 0 0	4	1 Jan., 1951	15 Oct., 1959	27 and 60, 1931; and 1, 1935.	Redeemable at Commonwealth Govern ment option in whole or in part at any time after 31st December, 1950.
		4,262,102 0 0	4	1 " 1951	15 Sept., 1961	sy •·····	11 11
	10,283,396 0 8		4	1 July, 1942	1 July, 1962	13, 1912; 44, 1912; 57, 1912; 20, 1913; and 5, 1914.	Government option on and after 1st July, 1942, on giving six months notice.
		106,803 19 4	3.1	1 " 1942	1 " 1962	27 and 60, 1931	11 JJ
	14,055,000 0 0		5	1 Dec., 1945	1 Dec., 1965	18, 1922; 22, 1923; and 22, 1925.	Government option on and after 1st December, 1945, on glving three months' notice.
	9,273,445 15 8		4	l July, 1955	l July, 197 0	51, 1912; and 30, 1914.	Redeemable at Commonwealth Govern ment option in whole or in part or or after 1st July, 1955, on giving three months' notice.
	872,502 7 11		5	1 " 1945	1 ,, 1975	1, 1928	Commonwealth Government option or and after 1st July, 1945, on giving three months' notice.
	668, 552 0 0		(a)	1 " 1945	1 " 1975	52,1928; and 52, 1929	Advances under Migration Agreement. See note (a), page 196.
	1,416,762 0 0		5	1 ,, 1945	1 ,, 1975		Advances in terms of Grafton-Kyogle to South Brisbane Railway Agreement Ratification Act, 1924.
		5,019,421 15 6	3			27 and 60, 1931	Government option on giving twelve months' notice.
		645,602 14 2	2.325			,,	months notice.
		285,848 18 8 2	2.7125			,,	n n
		120,000 0 0	3			,,	Government option on giving twelve months' notice, Advances to Settlers Stock.
		50 0 0	2.325			,,	" "
		362,806 10 7	3.1			,,	Interminable.
	1,000 0 0		5			18 V. No. 40	Permanent.
		900 0 00	3.875			27 and 60, 1931	
	2,250 0 0	85 0 0		•••••		Various	Overdue.
4,865 8 2	155,517,948 16 4	97,506,999 6 6					

LOAN LIABILITY TO THE COMMONWEALTH.

DUE DATES IN CHRONOLOGICAL ORDER OF LOANS maturing in London, New York and Australia, as at 30th June, 1942-continued.

(a) ADVANCES FROM COMMONWEALTH GOVERNMENT under the Migration Agreement.

	Advance.			Interest.	Due Date Principal is	on which Redeemable.	Contra Original Chi, di Universitati
Amount.	Date.	Loan Liability to Commonwealth.	Rate.	Period.	Earliest Date of Maturity.	Latest Date of Maturity.	Remarks,
£ s. d. 144,800 0		£ 29 150,320	$\begin{cases} 1 \text{ per cent.} \\ 1\frac{2}{3} ,, \\ - \end{cases}$	To 5 May, 1934 From 6 May, 1934, to 5 May, 1939.	} 1 July, 1945	1 July, 1975	Funded under Ac No. 52, 1928.
156,550 0	0 21 Oct., 19	29 162,518	$ \begin{bmatrix} 5 & ,, \\ 1 & ,, \\ 1\frac{2}{3} & ,, \\ 5 & ,, \end{bmatrix} $	From 6 May, 1939, to maturity. To 5 Oct., 1934 From 6 Oct., 1934, to 5 Oct., 1939. From 6 Oct., 1939, to	<pre>} 1 ,, 1945</pre>	1 " 1975	200. 02, 1928,
103,420 0) 10 Feb., 19	30 112,553	$\begin{cases} 1 & ,, \\ 1\frac{2}{3} & ,, \\ 5 & ,, \end{cases}$	maturity. To 19 Jan., 1935 From 20 Jan., 1935, to 19 Jan., 1940. From 20 Jan., 1940, to maturity.	1 " 1945	1 " 1975	Funded under Ac No. 52, 1929.
$\begin{array}{cccccccccccccccccccccccccccccccccccc$		$30 \\ 30 \\ 30 \\ 243,161$	$\begin{cases} 1 & " \\ 1\frac{2}{3} & " \\ 5 & " \end{cases}$	To 24 July, 1935 From 25 July, 1935, to 24 July, 1940. From 25 July, 1940, to maturity.	2 1 " 1945	1 " 1975	19
359 ,24 9 0 ($\begin{cases} \text{Expenditu}\\ 1 \text{ Jan., 1932}\\ 31 \text{ Jan., 19} \end{cases}$,to 2 362,330	$\begin{cases} 1 & ,, \\ 1\frac{1}{4} & ,, \\ 3\frac{3}{4} & ,, \end{cases}$	To 26 June, 1937 From 27 June, 1937, to 26 June, 1942. From 27 June, 1942, to maturity.	>15 Dec., 1942	15 Dec., 1942	Funded under Ac No. 52, 1928.
300,800 0	(30 June, 19	to { 303,381	$\begin{cases} 1 & ,, \\ 1_{\frac{1}{4}} & ,, \\ 1 & ,, \end{cases}$	To 14 December, 1937 From 15 December, 1937, to maturity. To 20 June, 1939	} 15 ,, 1942	15 " 1942	Funded under Ac No. 12, 1932.
57,102 11 ($ \begin{cases} Expenditur \\ 1 \text{ July, 193} \\ \text{to 30 Jur} \\ 1935. \end{cases} $	34, 6 50 196	$ \begin{bmatrix} 1_{\frac{1}{12}}, \\ 3_{\frac{1}{4}}, \\ $	From 21 June, 1939, to 20 June, 1944. From 21 June, 1944, to maturity.	>15 Oct., 1948	15 Oct., 1948	Funded under Ad No. 22, 1933.
,361,153 11 (1,392,689					

Special Note .--

Extract from resolution adopted by the Loan Council, 12th August, 1931 :--

"The Treasurer of the Commonwealth and the Treasurers of the States undertake that, where tax-free securities, having optional dates of redemption, are converted in accordance with Section 14 of the Commonwealth Debt Conversion Act, 1931, the option of redemption shall not be exercised until the latest date in respect of which the option of redemption of the securities may be exercised."

M. K. WEIR,

Under Secretary and Comptroller of Accounts.

H. T. THOMPSON, Accountant.

The Treasury, New South Wales, Sydney, 11th August, 1942.

Average Rate of Interest on Loan Moneys.

Finan	cial Year			Rate per annum.	Financ	ial Year	•		Rate per annum.
1900-01	•••		•••	3.66 per cent.	1921-22			•••	5.0635 per cent.
1901-02				3.567 "	1922-23	•••			5.1606 "
1902-03		•••		3.552 ,,	1923-24		•••		5.1606 "
1903-04				3.565 "	1924-25	•••		•••	5.01327 "
1904-05				3.582 ,,	1925-26	•••			5.144 "
1905-06				3.51 "	1926-27		••••	••••	5.1312 "
1906-07			•••	3.591 "	1927-28				5.12027 "
1907-08		•••		3.652 "	1928-29				5.14062 ,,
1908-09				3.653 "	1929-30			•••	5.17204 "
19 09–1 0		•••		3.535 ,,	1930-31				5.14421 "
1910–11				3.593 "	1931-32	***	•••		4.85673 ,,
1911-12				3.597 "	1932-33	•••	•••		4·37804 "
1912-13			•••	3.489 "	1933-34	•••		•••	4.12554 ,,
1913-14				3.6685 ,,	1934-35	•••			3.92041 "
191 4–1 5				3.6694 "	1935-36				3.81666 "
1915 -1 6	•••			3.7774 "	1936-37	••••	•••		3.70787 "
1916-17	•••			4.0933 ,,	1937-38		•••		3.66774 "
1917–18			•••	4·1738 "	1938-39			•••	3.67296 "
1918 –1 9	•••	•••	•••	4.35 "	1939-40		•••		3.67829 ,,
1919-20		•••		4·6863 "	1940-41		••••		3.66042 "
1920-21		•••	•••	4.7608 "	1941-42				3.62519 "

STATEMENT OF AVERAGE RATE OF INTEREST on Loan Moneys for each Financial Year from 1st July, 1900, to 30th June, 1942.

M. K. WEIR,

Under Secretary and Comptroller of Accounts.

The Treasury, New South Wales, Sydney, 11th August, 1942. H. T. T'HOMPSON, Accountant.

LOAN LIABILITY TO THE COMMONWEALTH.

							STATI	EMENT shov	ving Distribu	tion and D	ates of Pay	ment of In	terest on Los	an Liability	to the Con	nmonwealtl	n on 30th	June, 1942	2.									
	1			1	-									3-4875 per cent.			1.000	3.1 per cent.	3 per cent.	2] per cent.	2.7125 per cent.	21 per cent,	2:325 per cent.	21 per cent.	14 per cent.	1} per cent.	1 ris per cent.	Total Interest.
Description of Security	Amount.	rity, Total.	Due date of Payment of Interest.	51 per cent.	5 per cent.	41 per cent.	4-2625 per cent.	4-06875 per cent.	4 per cent.	3% per cent.	3] per cent.	3§ per cent.	Si per cent.	S'45/5 per cent.	of ber come					£ s. d.	£ s. d.	£ s. d.	£ 8. d.	£ s. d.	£ s. d.	£ s. d.	£ s. d.	£ s. d.
	£ s. d. 2,250 0 0		Matured.	£ s. d.	£ 8. d.		£ s. d.	£ s. d.	£ s. d.	£ s. d.	£ s. d.	£ s. d. 	£ s. d.	£ s. d.		£ s. d. 	£ s. d.	£ s. d.	£ s. d.	L 8. 0.						********		} 115,130 0 0
Debentures (in London)	1,000 0 0 2,192,000 0 0	2,195,250 0 0	1 Jan, and 1 July 1 Jan, and 1 July 15 Mar, and 15 Sept.	115,080 0 0																158,231 18 2			••••••					} 185,879 18 2
Commonwealth Debentures (in London).	921,600 0 0	6,675,487 11 4	1 April and 1 Oct.		203,323 14 10																							408,861 12 0
Gold Bonds (in New York)	$ \left\{ \begin{array}{cccc} 4,066,474 & 17 & 7 \\ (\$19,789,500) \\ 4,110,757 & 4 & 6 \\ (\$20,005,000) \end{array} \right. $		1 April and 1 Oct.		205,537 17 2																							175,168 10 0
Commonwealth Gold Bonds	0.000.000 0 1	8,177,232 2 1	1 May and 1 Nov.			175,168 10 0																				***********		110,108 10 0
(in New York).	2,957,816 7 11 9,273,445 15 8	3,892,633 6 1	1 Jan. and 1 July. 1 Jan. and 1 July.		147,890 16 5				370,937 16 8		······	 	215,313 10 6			 									*******			
a lui Davistarad	$\begin{array}{cccccccccccccccccccccccccccccccccccc$		1 Feb. and 1 Aug. 15 Mar. and 15 Sept. 15 Mar. and 15 Sept. 15 Mar. and 15 Sept.								102,802 10 0	······	412,641 10 11							143,019 11 10		······			•••••			2,897,098 2 7
Commonwealth Registered Stock (in London).	$\left\{\begin{array}{ccccccc} 5,200,712 & 8 & 8 \\ 6,596,041 & 17 & 7 \\ 20,300,900 & 0 & 0 \end{array}\right.$		15 Mar. and 15 Sept 1 April and 1 Oct. 15 April and 15 Oct.						381,083 11 8		······	······							609,027 0 0									
	$\begin{array}{c ccccccccccccccccccccccccccccccccccc$		15 April and 15 Oct. 1 June and 1 Dec. 15 June and 15 Dec.								182,483 14 5	······	134,016 15 0													*****		
17. 27 302 3	15,678,500 0 0 10,283,396 0 8	83,234,261 18 10	1 Jan. and 1 July. 1 Jan. and 1 July.						411,335 16 10				409,754 14 4		·······													2,346,961 16 2
Inseribed Stock (in London)	[14,055,000 0 0	51,724,173 12 5	1 Jan. and 1 July. 1 June and 1 Dec.		702,750 0 0																			101,306 15 10 36,386 18 8				224,218 14 1
Commonwealth Sterling, Treasury Bills (in London).	$\left\{\begin{array}{ccccc} 4,502,524 & 0 & 0 \\ \dagger 1,617,197 & 1 & 0 \\ 1,928,054 & 12 & 9 \\ 1,917,500 & 0 & 0 \end{array}\right.$		 Aug., 1941. 15 Aug., 1941. 2 Sept., 1941. 30 Sept., 1941. 							······														43,381 4 7 43,143 15 0	·······			
Commonwealth Sterling	(9,965,275 13 9 1,723,500 0 0	1 April and 1 Oct.																51,705 0 0		 151 3 0							51,705 0 0
Debentures (in London).	$\left[\begin{array}{cccccccccccccccccccccccccccccccccccc$		1 Jan. and 1 July. 1 Jan. and 1 July. 1 Jan. and 1 July.					·······						10 9 3	······			3,521 14 5	15 0 0 	·······		······						
	$\begin{array}{cccccccccccccccccccccccccccccccccccc$		1 Jan. and 1 July. 1 Jan. and 1 July. 1 Jan. and 1 July.					 10,171 17 6		34 17 6									······	 								
	$\begin{array}{cccccccccccccccccccccccccccccccccccc$		I Jan. and 1 July. 10 Jan. and 10 July 15 Jan. and 15 July				28,731 16 2		 180,335 8 0	356 10 0		······	2,513 0 0	,			······	······	·······	 		······						
	$\begin{array}{cccccccccccccccccccccccccccccccccccc$		15 Jan. and 15 July 10 Feb. and 10 Aug 10 Feb. and 10 Aug				······											······	 154,182 13 1	 	7,753 13 1	 	15,011 8 6	••••••				6428.8
	5,139,421 15 6 1,500 0 0 4,665,973 0 0		10 Feb. and 10 Aug 14 Feb. and 14 Aug 15 Feb. and 15 Aug				······		186,638 18 5					52 6 3						••••••• ••••••								
	$\begin{array}{c ccccccccccccccccccccccccccccccccccc$		15 Feb. and 15 Aug 15 Feb. and 15 Aug 15 Feb. and 15 Aug								90,966 0 0	69,998 15 0	196,359 2 (63,416 5 0	·····		······		······								
	$\begin{array}{c ccccccccccccccccccccccccccccccccccc$		15 Feb. and 15 Aug 15 Feb. and 15 Aug 15 Feb. and 15 Aug									*******				334,873 16 6		······	········	21,642 10 0		24,725 0 0						
	989,000 0 0 2,700 0 0 2,700 0 0		15 Feb. and 15 Aug 20 Feb. and 20 Aug 24 Feb. and 24 Aug											$\begin{array}{rrrrrrrrrrrrrrrrrrrrrrrrrrrrrrrrrrrr$				······		••••••• ••••••		······						
	$\begin{array}{c ccccccccccccccccccccccccccccccccccc$		28 Feb. and 29 Aug 28 Feb. and 31 Aug 1 Mar. and 1 Sept.					20,343 15 0						83 14 0						······				••••••				
Australian Consolidated In-	$\begin{array}{c ccccccccccccccccccccccccccccccccccc$		1 Mar. and 1 Sept. 1 Mar. and 1 Sept. 11 Mar. and 11 Sept				31,968 15 0	······		56 3 9				163 18 3 59 5 9						······		······						> 5,943,537 7 6
scribed Stock and Treas- ury Bonds (in Australia).	$ \begin{array}{c ccccccccccccccccccccccccccccccccccc$		13 Mar. and 13 Sept. 15 Mar. and 15 Sept. 15 Mar. and 15 Sept.					······	358,461 19 4	2,584 12 6									······	······								4.3
1.1	$\begin{array}{c ccccccccccccccccccccccccccccccccccc$		17 Mar. and 17 Sept 27 Mar. and 27 Sept 2 April and 2 Oct.											125 11 0 198 15 9					······					••••••			632 19 0	
	$\begin{array}{cccccccccccccccccccccccccccccccccccc$		15 April and 15 Oct 15 April and 15 Oct 15 April and 15 Oct														62 10 0		227,529 0 0	······								
	$\begin{array}{c ccccccccccccccccccccccccccccccccccc$		15 April and 15 Oct 15 April and 15 Oct 15 April and 15 Oct	b t					421,161 16 11						245,121 17 3			* 	······	······					••••••			
	$\begin{array}{c ccccccccccccccccccccccccccccccccccc$		15 April and 15 Oct 30 April and 30 Oct 30 April and 31 Oct	t t						117,496 19 6				$\begin{array}{rrrrrrrrrrrrrrrrrrrrrrrrrrrrrrrrrrrr$										······	······		······	
pro-	$\begin{array}{c ccccccccccccccccccccccccccccccccccc$		15 May and 15 Nov 15 May and 15 Nov 15 May and 15 Nov	v. v.					177,358 11 3		524,097 7	······				716,956 13 1			······			38,655 12 0)	······	*******	••••••		
+ ·	$\begin{array}{c ccccccccccccccccccccccccccccccccccc$		15 May and 15 Nov 14 June and 14 Dec 15 June and 15 Dec.	· · · · · · · · · · · · · · · · · · ·					178,919 4 10				199.450 0	62 15 6											*******			
	3,670,000 0 0 0 303,381 0 0		15 June and 15 Dec. 15 June and 15 Dec 15 June and 15 Dec 15 June and 15 Dec							774,816 14 3			128,450 0						······							3,792 5 3		
	$\begin{array}{c ccccccccccccccccccccccccccccccccccc$		15 June and 15 Dec. 20 June and 20 Dec. 28 June and 28 Dec.	·				4,137 18 5			456,665 4			153 9 (*							••••••	•••••	••••••		
	362,806 10 7		Quarterly— 1 January, 1 April 1 July and 1 Oct.	a, }														11,247 0 1										
Commonwealth Treasury		$- \begin{array}{cccc} 165,576,914 & 6 \\ 31,930,000 & 0 \end{array}$	6					********																	478,950 0 0			478,950 0 0
Bills (in Australia).			0 Matured																1.027.007.19	9 999 904 0		63.380.12.1	0 15011 8 6	991 918 14 1	478.950 0 0	3.792 5 3	632 19 0	12 897 511 0 6
Debentures in Sydney Totai	£	365,094,813 11	0	938,201 5 0	1,259,552 8	5 175,168 10 0	60,700 11 2	34,653 10 11	2,666,233 3 11	895,345 17	3 1,357,014 16	2 69,998 15	0 1,499,048 12	9 1,454 5	308,538 2			14,768 14 6			7,904 16 1		t Discount payable		110,000 0 0	0,182 0 3	052 19 0	12,827,511 0 6

Treasury Bills issued in Australia by Commonwealth Government, discounted at 11 per cent. per annum—currency £5,335,000 to 1 July, 1942; £5,650,000 to 15 July, 1942; £5,280,000 to 1 August, 1942; £5,280,000 to 1 September, 1942; £5,220,000 to 1 September, 1942; £5,355,000 to 1 September, 1942; £5,280,000 to 1 September, 1942; £5

		Interest payable in-	-				Inte	erest payable in-	-:	
- Due date of payment of Interest.	London.				Due date of payment of Interest.	Londo	n,	1.72173		
	Westminster Co Bank Ltd.	New York. Bank.	Australia.	Total.		Westminster Bank Ltd.	Commonwealth Bank.	New York.	Australia.	Tot
1 Jan. and 1 July	2	£ s. d. £ s. d. 518,828 13 1 216,713 10 6 203,323 14 10 816,665 10 11 277,234 5 2 205,537 17 2 900,110 11 8	$\begin{array}{cccccccccccccccccccccccccccccccccccc$	$\begin{array}{cccccccccccccccccccccccccccccccccccc$	Brought forward \$ 30 April and 30 Oct.	£ 8. d. 1,759,341 16 2 	£ s. d. 2,818,182 11 4 	£ s. d. 408,861 12 0 175,108 10 0 	$\begin{array}{rrrrrrrrrrrrrrrrrrrrrrrrrrrrrrrrrrrr$	£ 7,925,67 7 10 175,16 836,66 836,66 1,725,12 4,13 15 12,124,34 4,78,6 224,21

M. K. WEIR, Under-Secretary and Comptroller of Accounts. The Treasury, New South Wales, Sydney, 11th August, 1942. *10543—X

8.

8,950 0 218 14

Rate of Interest,	Securities Ou	tstanding as at 30th J	une, 1942.	Total.
per sent.	London.	New York.	Australia.	Total.
£ s. d.	£ s. d.	£ s. d.	E s. d.	£. s. d
5 5 0 6 0 0 4 10 0 4 4 5 3 4 1 4 4 0 0 3 17 6 3 15 0 3 12 6 3 10 0 3 0 9 3 7 6 3 2 6 3 2 6 3 2 6 3 2 6 3 2 6 3 2 0 2 15 0 2 15 0 2 16 0 2 14 3 2 10 0 2 6 6 3 2 0 1 5 0 2 1 0 1 5 0 1 1 8 Matured	17,870,500 0 0 17,013,816 7 11 29,085,931 7 3 7,007,632 10 1 33,477,900 19 9 27,818,541 17 7 10,954,600 0 0 0,965,275 13 9 2,250 0 0	8,177,282 2 1 3,892,653 6 1	$\begin{array}{c} & & \\ & & & & \\ & & & \\ & & & & \\ & & & & \\ & & & & \\ & & & & \\ & & & & \\ & & & & \\ & &$	$\begin{array}{cccccccccccccccccccccccccccccccccccc$

† Discount payable in Australia.

SINKING

THE NATIONAL DEBT COMMISSION (COMMONWEALTH OF AUSTRALIA)

IN TERMS OF THE

Dr.

Account current of Contributions to the National Debt Sinking Fund and Repurchases

			PARTICULARS	•		Амот	UNT.	TOTAL				
28.6	d. per £100 per a	nnum of Net De r annum of Net	bt (†£233,153,779 7	ed 30th June, 1942 : s. 8d.) at 30 June, 1,493 14s. 4d.) raise	1927, for one year	£ 291,442	s. d. 4 6	£	8. d			By Repu
		Loans.		Period for	1							
	Amount.	Perio	d when Raised.	which Contribution is Payable.	Amount Payable.							
	£ s. 144,091,493 14		1927, to 30 June,	One year	£ s. d. 360,228 14 8							
	95,000 0	0 1 July to	31 Dec., 1941 30 June, 1942	Half-year	118 15 0							
						360,347	9 8	651,789	14 9			
5s. 0	d. per £100 per a	nnum of Net De annum of Ne	ales for year ended bt (†£233,153,779 7 w Loans (*£144,19)	1 30 June, 1942 :— s. 8d.) at 30 June, 1 9 1,493 14s. 4d.) raise	927, for one year ed 1 July, 1927, to	582,884	8 11					
		Loans.		Period for	Amount							
	Amount.		when Raised.	which Contribution is Payable.	Payable.							
	$\begin{array}{c c} & \pounds & \text{s.} \\ 144,091,493 & 14 \\ 95,000 & 0 \\ *5,000 & 0 \end{array}$	4 1 July, 19 0 1 July to	27, to 30 June, 1941 31 Dec., 1941 30 June, 1942	Half-year	£ s. d. 360,228 14 8 118 15 0							
						360,347	98					
"4 per ce	entum per annum	of Loans (£7,6	11,912 13s. 5d.) rais	ed to meet Revenu	e Deficiencies:							
	Year ended.	Amount.	oans.	Period for which Contribution	Amount Payable,						•	
	30 June, 1928	£ s.		is Payable.	£ s. d. 67,101 12 0							
	30 June, 1936	1,273,963 8 1	30 June, 1930		50,958 10 9			12/2/2				
	30 June, 1939	1,653,826 5	30 June, 1936		66,153 1 0							
	30 June, 1940	2,149,601 19	June, 1939. 8 1 Jan., 1940, to	Do	85,984 1 7							
	30 June, 1941	856,980 19	2 30 June, 1941. 2 1 Jan. to 30 June, 1941.		34,279 4 9	304,476	10 1					
" Addition	nal Contributions	in respect of L		10d.) raised for was	ting assets ·	504,470	10 1					
	1	Loans.		Period for				Call and				
	Amount.	Period	when Raised.	which Contribution is Payable.	Amount Payable.							
	$\begin{array}{ccc} \pounds & \mathrm{s.} \\ 300,000 & 0 \\ 194,952 & 5 \\ 88,212 & 12 \end{array}$	4 1 July, 19	36, to 30 June, 1937 37, to 30 June, 1938 38, to 30 June, 1939	Do	$\begin{array}{ccccccccc} \pounds & {\rm s.} & {\rm d.} \\ 22,585 & 4 & 10 \\ 1,649 & 11 & 4 \\ 746 & 8 & 0 \end{array}$							
				ļ		24,981	4 2					
" 41 per ce	entum per annun	n of the Face Va	lue of Cancelled Se	curities (£24,479,77	6 15s. 1d.)	**989,653	1 9	§2,262,342	4 7			
South	h Wales Loan Er	cpenditure (£91-	(,500) for period 1	Aid Roads Act in July, 1927, to 30 Ju	ine, 1931—			22,862				
				Repurchased Securit				22,002	.0 0			
Purch	hase to Date of C	Cancellation of t	he Securities		·····	· ·····		4,240 1	3 0			1. The second
" Proporti	on of interest on	Temporary Inv	estments of New Se	outh Wales Funds in	n London			158 1	6 3	2"e		
,, Proporti Balar	on of Interest d ace held on behal	ue in respect of f of the States.	the Temporary Inv	vestment in Austral	ia of the General	•••••••		13,868 1	5 5			
			T	OTAL			£	2,955,263	3 5			
" Balance	on 30th June, 19	41						2,522,345				", Bala
				OTAL				5,477,608	9 6			-
					*			Barris and a state of the	and the second s			1 1

FUND.

IN ACCOUNT WITH THE STATE OF NEW SOUTH WALES.

FINANCIAL AGREEMENT.

and Redemptions made therefrom during the year ended 30th June, 1942.

		PARTICULARS.			FACE VA	LUE		NET Co	ST.	
ses and Red	emptions duri	ng the year ended 30th J	une, 1942 :		£	s.	d.	£	e.	d
Where Raised.		Security.	Rate of Interest.	Date of Maturity.						
ondon	Commonwea	lth Registered Stock	3 per cent.	1st October, 1941	1,884,278	11	3	2,362,414	4	1
,,	Commonwea	th Debentures	3 ,,	1st October, 1941	769,271	4	0	964,473	15	
" …	Commonwea Debentur	lth Government Sterling os	3 ,,	1st April, 1942	574,500	0	0	720,279	7	
			Total—Lond	on£	3,228,049	15	3	^{††} 4,047,167	7	
Where Raised.		Security.	Rate of Interest.	Date of Maturity.						
New Verk	Gold Bonds	·····	5 per cent.	1 February, 1957	116,716	6	7	131,194	11	
,,				1 April, 1958				148,316		
		То	tal—New Yo	rk £	246,378	6	0	†† 279,511 	10	
Where Raised.		Security.	Rate of Interest.	Date of Maturity.						
Australia .	Australian Stock a	Consolidated Inscribed and Bonds	4.65 per cer	nt. I November, 1940	1,130	0	0	1,130	0	
	,,			15 November, 1941		0	0	239,000	0	
			37 ,,	1 June, 1942		0	0	4,900	0	
	,,			15 December, 194:	2 151,100	0	0	152,476	19	
				15 August, 1943	. 46,090	0	0	46,739	12	
	,,		34 "	15 October, 1948	. 4,690	0	0	4,824	8	
	,,		38 "	15 October, 1949	. 560	0	0	569	10	
	, "		34 .,	15 August, 1956	. 65,590) ()	0	65,649	18	and a second
			Total—Austr	ralia	£ 513,060) 0	0	515,290) [)
		Total Repurcha	ses and Rede	mptions	£ 3,987,488	8 1	. 3	4,841,969) 7	7
						-				
a 30th June	e, 1942									_
			TOTAL					£ 5,477,608	8 9	9

202

.....

Cr.

For reference to Notes see page 204.

THE NATIONAL DEBT COMMISSION (COMMONWEALTH OF AUSTRALIA)

Account current of Contributions to the National Debt Sinking Fund and Repurchases

UNDER ARRANGEMENTS EXTERNAL

FUND-continued. SINKING

IN ACCOUNT WITH THE STATE OF NEW SOUTH WALES.

TO THE FINANCIAL AGREEMENT.

PARTICULARS.	AMOUN	T.		TOTA	L.	
Contributions by State of New South Wales for year ended 30th June, 1942, to reimburse National Debt Sinking Fund for moneys provided to meet discount on conversion loans:	£	8.	d.	£	8. d	
respect of £12,360,958 Ss. Od. 3½ per centum loan issued 10th June, 1937, at a discount of £3 10s. Od. per centum for conversion of loan maturing 15th September, 1937, in London £192,823 19s. Od. sterling (£A241,753 0s. 6d.) provided on 1st February, 1938, in respect of £11,409,965 (New South Wales' proportion, £6,427,465) 3½ per centum loan	29,781	16	9			
issued 18th November, 1937, at a discount of £3 per centum for conversion of loan maturing 1st February, 1938, in London	12,143	0	4	41,924	17	1
, Balance on 30th June, 1941			£	41,924 400	17 14	
TOTAL			£	42,325	11	1

Excess of re-issues over retirements of Treasury Bills taken into account.
 † Excludes £934,722 OS, Od. written off as at 30th June, 1927, in terms of the Financial Agreement (Returned Soldiers Settlement) Ratification Act, No. 1, 1935.
 For Statement of Distribution of Sinking Fund Contributions see page 205.
 Includes adjustment of previous year's contributions.
 † Expressed in £'s Australian.

M. K. WEIR,

Dr.

Under Secretary and Comptroller of Accounts.

The Treasury, New South Wales,

Sydney, 11th August, 1942.

and Redemptions made therefrom during the year ended 30th June, 1942.

and the second second second second second second	and the second se
FACE VALUE.	NET COST.
£ s. d.	£s.d.
29,780 0 0	29,782 14 3
11,940 0 0	12,054 5 4
41,720 0 0	41,836 19 7
£	488 11 6
£	42,325 11 1
	£ s. d. 29,780 0 0 11,940 0 0 41,720 0 0

By Repurchases durin

4% Australian

34% Australia

, Balance on 30th

PARTICULARS.

State's Contribution— In terms of the Financial Agreement Under arrangements external to the Financial

Gross Sinking Fund paid during the year

Deduct-

Proportion borne by Statutory Bodies and Sources-

Commissioner for Railways-

Railways Commissioner for Road Transport and Tr Metropolitan Tramways

Metropolitan Motor Omnibus Services Newcastle and District Tramways..... Newcastle and District Motor Omnibus

Maritime Services Board of New South V Sydney Harbour Services Commissioner for Main Roads—

Main Roads Department Burrinjuck Hydro-Electric Scheme

Closer Settlement Fund

State Coal Mine, Lithgow

Metropolitan Water, Sewerage, and Drain Hunter District Water Board....... Metropolitan Meat Industry Commissione South-West Tablelands Water Supply Junee Water Supply

Net Sinking Fund charged to the Consolidated

* Includes adjustment of previous years' contributions.


205

STATEMENT OF DISTRIBUTION OF CONTRIBUTIONS during the Year ended 30th June, 1942.

A REAL PROPERTY AND A REAL PROPERTY A REAL PROPERTY AND A REAL PROPERTY AND A REAL PRO		-			
			1999		
		Ona			
	Current	Yea	г.	Previous Years.	Total.
	£	S.		£ s. d.	£ s. d. 2,262,342 14 7
l Agreement	*2,262,342 41,924		7		$\begin{array}{c} 2,202,322 & 14 & 7 \\ 41,924 & 17 & 1 \end{array}$
ar ended 30th June, 1942£	2,304,267	11	8		2,304,267 11 8
d Recoupments from Other					
	936,719	0	0		936,719 0 0
ramways—	40,800	0	0	99 11 3	40,899 11 3
	1,155	2	1	00 11 0	1,155 2 1
	4,800	$\tilde{0}$	$\begin{bmatrix} 1\\0 \end{bmatrix}$	17 8 6	4,817 8 6
	4,800	0	0	6 13 8	306 13 8
s Services	300	U	0	0 10 0	000 10 0
Wales—	72,000	0	0	$142 \hspace{0.1cm} 14 \hspace{0.1cm} 0$	72,142 14 0
	49,290	0	0	5,349 4 3	54,639 4 3
	6,583		8	0,010 1 0	6,583 13 8
	68,600	0	ŏ	181 13 5	68,781 13 5
	1,700	Ő	ŏ	15 0 7	1,715 0 7
inage Board	73,000	0	ŏ	6,154 10 7	79,154 10 7
mage board	12,265		0		12,265 1 0
Эег	2,592		Ő		2,592 13 0
	3,065		5		3,065 19 5
	1,251		11	1,180 5 4	2,432 3 3
£	1,274,123	7	1	13,147 1 7	1,287,270 8 8
Revenue Fund, 1941-42	1,030,144	4	7†	Cr. 13,147 1 7	1,016,997 3 0
	and the second se			And the second sec	Statement of the second s

† See pages 3, 29 and 76.

H. T. THOMPSON, Accountant.



SINKING FUND.

STATEMENT

OF

CONTRIBUTIONS TO THE NATIONAL DEBT SINKING FUND AND REPURCHASES AND REDEMPTIONS

ТО 30тн JUNE, 1942.

FUND.

*10543-Z

REPURCHASES AND REDEMPTIONS MADE THEREFROM TO 30TH JUNE, 1942.

		IN TERMS OF THE	FINANCIAL AGREEMENT.
PARTICULARS.	Amount.	TOTAL.	PARTICU
Contributions by Commonwealth of Australia : 2s. 6d. per £100 per annum of Net Debt (†£233,153,779 7s. 8d.) at 30 June, 1927 5s. 0d. per £100 per annum of New Loans (£144,191,493 14s. 4d.) raised 1 July, 1927 to 30 June, 1942 : Amount of Loans. Period when Raised. \pounds s. d. 144,091,493 14 4 1 July, 1927, to 30 June, 1941 95,000 0 0 1 July, 1941, to 31 December, 1941	£ s. d.	£ s. d.	Repurchases and Redemptions of Securities raised Security. Commonwealth Treasury Bills N.S.W. Inscribed Stock and Debentures Ommonwealth Treasury Bills N.S.W. Inscribed Stock and Debentures N.S.W. Inscribed Stock N.S.W. Inscribed Stock and Debentures
5,000 0 0 1 Jamary, 1942, to 30 June, 1942	3,326,970 0 5 1,796 18 5 8,174,403 1 4 3,323,268 3 8 1,550,611 0 7 133,670 8 9 6,110,845 11 8 240,066 19 3 102,881 5 0	7,706,782 3 11 \$19,294,595 4 5 342,948 4 3 35,762 15 4 107,018 5 3 74,991 11 10 74 3 7	N.S.W. Inscribed Stock and Debentures Commonwealth Debentures New South Wales Inscribed Stock Commonwealth Registered Stock New South Wales Inscribed Stock Commonwealth Registered Stock New South Wales Inscribed Stock Commonwealth Registered Stock New South Wales Inscribed Stock New South Wales Debentures New South Wales Debentures New South Wales Debentures New South Wales Debentures New South Wales Gold Bonds """"""""""""""""""""""""""""""""""""
			Security. New South Wales Debentures. New South Wales Inscribed Stock " "
Carried forward£		27,562,172 8 7	+ Daylanda accurate
			[†] Excludes £934.722 0s. 0d. written off as at 30th June, 1927, in For Statement of Distribution of Sinking Fund Contributions

STATEMENT OF CONTRIBUTIONS TO THE NATIONAL DEBT SINKING FUND AND

SINKING

209

			-	
LARS.			FACE VALUE.	NET COST.
l in Londo	on :—		£ s. d.	£ s. d.
	Rate of Interest.	Date of Maturity.		
	. 53, ,,	1 November, 1922-32	2 940,969 18 11	$\begin{array}{cccccccccccccccccccccccccccccccccccc$
· · · · · · · · · · · · · · · · · · ·		30 June, 1933 1 July, 1933	3 - 000 0 0	$\begin{array}{cccccccccccccccccccccccccccccccccccc$
	3 "	30 December, 1933		147,500 0 0
· · · · · · · · · · · · · · · · · · ·	51,,,	31 March, 1934 1 June, 1924–34	. 48,404 0 0	$\begin{array}{rrrrrrrrrrrrrrrrrrrrrrrrrrrrrrrrrrrr$
•••••	$5\frac{3}{4}$ " $2\frac{1}{2}$ "	1 January, 1925–35 30 September, 1935	$\begin{array}{cccccccccccccccccccccccccccccccccccc$	$\begin{array}{cccccccccccccccccccccccccccccccccccc$
	3 ,,	1 October, 1935	5,000 0 0	3,644 2 1
bentures	$\begin{array}{cccccccccccccccccccccccccccccccccccc$	1 November, 1936–37 1 February, 1937–38	$\begin{array}{cccccccccccccccccccccccccccccccccccc$	432,633 10 11 192,823 19 0
	61 ,,	1 August, 1930-40	133,774 12 11	115,968 15 11
		1 November, 1930–40 1 October, 1939–41		$\begin{array}{cccccccccccccccccccccccccccccccccccc$
	3 ,,	1 October, 1939-41	769,271 4 0	964,473 15 4
entures	3 ,, · 5 ,,	1 April, 1942 1 September, 1932–42		$\begin{array}{cccccccccccccccccccccccccccccccccccc$
	5 ,,	1 October, 1935-55	1,317,565 0 0	1,279,288 10 10
	$ \begin{array}{cccccccccccccccccccccccccccccccccccc$	1 July, 1935–45 15 March, 1946–49	$154,646 \ 0 \ 0 \\ 239,000 \ 0 \ 0$	$\begin{array}{cccccccccccccccccccccccccccccccccccc$
	$3\frac{1}{2}$,,	1 July, 1930–50	360,150 0 0	344,264 5 3
••••••	$3\frac{1}{2}$,, $3\frac{3}{4}$,,	$ \begin{array}{cccccccccccccccccccccccccccccccccccc$	571,200 0 0 0 35,000 0 0	547,806 6 3 34,615 7 7
bentures	$3\frac{1}{2}$,,	1 February, 1951-54	275,650 0 0	265,646 2 4
	3 ,,	1 July, 1947–57 15 April, 1955–58	$\begin{array}{rrrrrrrrrrrrrrrrrrrrrrrrrrrrrrrrrrrr$	$\begin{array}{rrrrrrrrrrrrrrrrrrrrrrrrrrrrrrrrrrrr$
•••••	$\frac{3\frac{1}{2}}{4}$,,	1 June, 1954–59 1 July, 1942–62	150,000 0 0	148,803 10 5
•••••	± " 5 ",	1 Dec., 1945–65	$\begin{array}{rrrrrrrrrrrrrrrrrrrrrrrrrrrrrrrrrrrr$	$\begin{array}{rrrrrrrrrrrrrrrrrrrrrrrrrrrrrrrrrrrr$
••••••	4 ,,	1 July, 1955–70	348,400 0 0	345,523 10 3
·····	5 ,, 5 ,,	1 July, 1945–75 Interminable	$\begin{array}{cccccccccccccccccccccccccccccccccccc$	508,893 7 8 207 4 1
in New Y	ork :—			
	Rate of Interest.	Date of Maturity.		
	$ \frac{4\frac{1}{2}}{5} \text{ per cent.} \\ 5 ,, \\ 5 ,, \\ 5 ,, \\ $	1 May, 1956 1 February, 1957 1 April, 1958	$\begin{array}{rrrrrrrrrrrrrrrrrrrrrrrrrrrrrrrrrrrr$	$\begin{array}{rrrrrrrrrrrrrrrrrrrrrrrrrrrrrrrrrrrr$
Tota	 New York	£	2 160 072 10 6	
2.000	LUL LULA		2,160,073 19 6	¶2,078,491 5 6
in Austra]	lia :—			
	Rate of Interest.	Date of Maturity.		
	41 per cent.	1 February, 1929	4,000 0 0	4,000 0 0
	6 ,,	6 February, 1929	37,200 0 0	37,200 0 0
	51 ,,	10 May, 1929 29 June, 1929	$\begin{array}{rrrrrrrrrrrrrrrrrrrrrrrrrrrrrrrrrrrr$	$\begin{array}{cccccccccccccccccccccccccccccccccccc$
	5 "	10 August, 1929 5 September, 1929	73,450 0 0	73,450 0 0
	6 ,,	15 March, 1930	165,030 0 0	$\begin{array}{ccccccccc} 7,300 & 0 & 0 \\ 165,451 & 17 & 1 \end{array}$
	6 ,, 6	10 May, 1930 1 June, 1930	$ \begin{array}{cccccccccccccccccccccccccccccccccccc$	80,846 4 6
	6 ,,	1 June, 1930	147,370 0 0	$\begin{array}{cccccccccccccccccccccccccccccccccccc$
ntures	6 ,, 51 ,,	30 June, 1930 1 December, 1930	$2,400 0 0 \\ 115,647 3 1$	2,400 0 0
	£6–7–0 "	15 December, 1930	250,000 0 0	$\begin{array}{cccccccccccccccccccccccccccccccccccc$
	$5\frac{1}{4}$,, $5\frac{1}{4}$,,	30 December, 1930 1 February, 1931	$\begin{array}{cccccccccccccccccccccccccccccccccccc$	128,500 0 0
	$5\frac{1}{4}$ "	6 April, 1931	$\begin{array}{cccccccccccccccccccccccccccccccccccc$	$\begin{array}{cccccccccccccccccccccccccccccccccccc$
]		orward£	1,438,754 16 11	
	Carried fo	rward£	14,434,645 17 5	14,713,272 10 8
n terms of	the Financial Ac	greement (Returned Soldier	s Settlement) Batificati	an Ast No. 1 1005

† Excludes £934,722 08. 0d. written off as at 30th June, 1927, in terms of the Financial Agreement (Returned Soldiers Settlement) Ratification Act, No. 1, 1935. For Statement of Distribution of Sinking Fund Contributions, see page 213. Net cost of repurchases and redemptions in London and New York until 30th June, 1939, shown in sterling. Subsequent repurchases shown in Australian

SINKING

FUND.

	AMOUNT.	TOTAL.		I	PARTIC	ULARS.			FACE VALUE.	NET CO
£	£ s. d.	£ s. d. 27,562,172 8 7					Brough	t forwardf	$ \begin{array}{c c} & \pm & \text{s. d.} \\ \hline 14,434,645 & 17 & 5 \end{array} $	£ 14,713,272
	*		Repurchases and Rede	mption of Secu	rities in	Australia—con	ntinged	t forwardf		
							Rate of	Date of Maturity.		
/				Security.			Interest.	1		
			Australian Cons	olidated Inscribe "	ed Stock		4.00010 ,,	 10 August, 1933 15 December, 1933 10 August, 1934 	. 2,100 0 0	2,100
			"	"			4.2625 ,, 3.1 ,,	1 January, 1935	. 2,600 0 0	2,600
/			"	,,			4.45625 ,,	1 January, 1935 11 March, 1935	2,000 0 0	2,000
			"	**			4.65 ,,	10 May, 1935	. 5,000 0 0	5,000 5,000 800
			"	**			0.995	1 July, 1935 1 October, 1935	14.320 15 3	3 14,320
))))	"			0	1 October, 1935		6 40,253
			New South Wal	on Incoribed Sto	nek.		51 ,,	6 April, 1936	. 20,000 0 0	0 20,000
								15 March, 1937	1,000 0 0	0 1,000
			Commonwealth					13 September, 1937	600 0 0	0 600
			Australian Cons	solidated Inscrib	ed Stoci	£	5.4010 ,,	17 September, 1937	1,000 0 (0 1,000
			"	,,,	. ,,		3.4875 ,,	31 October, 1937 14 December, 1937	700 0 0	0 700
			"	>> >>	,, ,,		3.4875 ,,	27 March, 1938	$1,200 \ 0 \ 0$	$\begin{array}{c c}0 & 1,200\\0 & 1,900\end{array}$
í				,,	,,,		O LOFE	2 April, 1938 28 June, 1938	1,900 0 0	0 1,900
			**	**	"		9 4075	20 August, 1938	. 900 0 0	0 900
			¢9 33	99 99	,,,			30 October, 1938 15 December, 1938		0 12,541
			**	"	,,,	and Bonds	4	15 December, 1938		0 792,673
			"	"	,, ,,		3.4875 ,,	24 February, 1939		
			,,,,,,,,,,,,,,,,,,,,,,,,,,,,,,,,,,,,,,,	"	.,,	·····	3.4875 ,, 3.4875	1 March, 1939 14 August, 1939	500 0	0 500
			"	"	>> >>		0 40 7 7	29 August, 1939	700 0	0 700
			**	,, ,,	>>		3.1 ,,	1 January, 1940 11 March, 1940		0 2,600 0 1,700
				"	"		0.1	1 July, 1940	800 0	0 800
1-12-10-12			**	,, ,,	,, ,,		5.0375 "	1 August, 1940	3,035 0	
		2004 000 000 000	33	99	,,		0.4077	1 November, 1940 22 March 1941	1 000 0	
			>>	33	33 33		9.075	7 May, 1941	1,100 0	
		The subscription of	""	"	,,	and Bonds	4 ,,	15 November, 1941 1 June, 1942	1,369,606 0 4,900 0	
			Б,	"	""	,, ,,	03	15 December, 1942.	395,620 0	0 399,843
			53 22	**	,, ,,	,,	$3\frac{1}{2}$,,	15 August, 1943	75,790 0	
			37	**	,,	,,	1	15 October, 1944 . 15 October, 1944 .	$\begin{array}{cccccccccccccccccccccccccccccccccccc$	0 191,572
			**	,, ,,	>> >>	,,	. 4 ,,	15 September, 1947	198,709 0	0 205,018
			>> >>	,,,	,,	,,	$3\frac{1}{4}$,,	15 October, 1948 . 15 October, 1948 .	$\begin{array}{cccccccccccccccccccccccccccccccccccc$	$\begin{array}{c cccc} 0 & 2,661,629 \\ 0 & 41,230 \end{array}$
				33	"	,, ,,	93	15 October, 1949 .	123,440 0	0 121,265
Sec. Sec.			57 57	>> >>	,, ,,	,,	4	15 August, 1950		
			""	"	,,	,,	4	15 July, 1953 15 December, 1955.		
			»• »	"	"	»» ••• »» ••	91	15 August, 1956	65,590 0	0 65,649
			>> >>	"	,,	,,	4	15 November, 1957 15 October, 1959	150,202 0	0 150,637
			>>	>> >>	,, ,,	,,	. 4 ,,	15 September, 1961	173,164 0	0 175,635
			»» »	** **	,,	,,	2.7125 "	Government option	93 0	0 98
inel 1		State Barrier State	N.S.W. Minist	erial Certificate	(Closer	Settlement)	4 "	1 July, 1930	800 0	0 800
				Settlement Deb			$ \frac{41}{2}$,,	16 August, 1930	8,800 0 10,400 0	
			,,	,,	,,	••••••	1 4 1	30 August, 1930 21 September, 1930		
			**	>> >>	>> >>		1 4 1	22 October, 1930	11,000 0	0 11,000
			93 1 99	""	"			4 January, 1931 1 February, 1931		and the second sec
			**	"	"	· · · · · · · · · · · · · · · · · · ·	4.1	1 March, 1931	3,400 0	0 3,40
			, , , , , , , , , , , , , , , , , , ,	**	,,			16 March, 1931 22 March, 1931	8,200 0 4,000 0	$\begin{array}{c c} 0 & 8,20 \\ 0 & 4,00 \end{array}$
			"	"	"		1 4 1	22 March, 1931 22 April, 1931	5,200 0	0 5,20
			25 33	,, ,,	, ,,		5 ,,	20 May, 1931	4,000 0	$\begin{array}{c c} 0 & 4,00 \\ 0 & 13,70 \end{array}$
	In a success out	I to de la serie d	"	"	,,,			21 May, 1931		
							Total-A	ıstralia	£ 10,045,130 17	
	· · · · · · · · · · · · · · · · · · ·					Total Re	purchases and	Redemptions	£ 24,479,776 15	1 24,793,08
	and the local		Exchange on Remi	ttances in conne	ection wi	th Repurchas	es Overseas to	30th June, 1939		2,133,45
			Exchange of Remi	the out of the office						
							Total .			£ 26,926,5
			D 1 0011 T	1010						£ 635.6
			Balance on Suth .	ine. 1942				***************************************		

210

Brought forward £

PARTICULARS.

STATEMENT OF CONTRIBUTIONS TO THE NATIONAL DEBT SINKING FUND AND

SINKING

STATEMENT OF CONTRIBUTIONS TO THE NATIONAL DEBT SINKING FUND AND

UNDER ARRANGEMENTS EXTERNAL

PARTICULARS.	AMOUNT.	TOTAL.
	£ s. d.	£ s. d.
 tributions by State of New South Wales to reimburse National Debt Sinking Fund for moneys provided to meet discount on conversion loans :— On account of— £432,633 10s. 11d. sterling (£A542,414 6s. 2d.) provided on 15th September, 1937, in respect of £12,360,958 8s. 0d. 3½ per centum loan issued 10th June, 1937, at a discount of £3 10s. 0d. per centum for conversion of loan maturing 15th September, 1937, in London £192,823 19s. 0d. sterling (£A241,753 0s. 6d.) provided on 1st February, 1938, in respect of £11,409,965 (New South Wales proportion, £6,427,465) 3½ per centum loan issued 18th November, 1937, at a discount of £3 per centum for conversion of loan maturing 1st February, 1938, in London 	111,651 0 10	157,174 14 3
Total	£	157,174 14 3

M. K. WEIR, Under Secretary and Comptroller of Accounts. The Treasury, New South Wales,

Sydney, 11th August, 1942.

FUND.

TO THE FINANCIAL AGREEMENT.

		P.	ARTICUI	LARS.			FACE VA	LUE.	NET CO	OST.	
Repurc	hases and Redemp	otions of Securi	ties raised	l in Austra	lia :—		£	s. d.	£	8. 0	1.
		Security.			Rate of Interest.	Date of Maturity.					
	Australian Conso " " " "	lidated Inscrib "' "' "' "'	ed Stock : "" "" ""	99 ···· 99 ··· 93 ···	1 4	15 December, 1938 15 November, 1941 15 December, 1942 15 November, 1951 15 December, 1955 15 August, 1956	$\begin{array}{c} 25,970\\ 68,760\\ 11,940\\ 28,120\\ 10,370\\ 11,600 \end{array}$	$\begin{array}{cccc} 0 & 0 \\ 0 & 0 \\ 0 & 0 \\ 0 & 0 \\ 0 & 0 \\ 0 & 0 \\ 0 & 0 \end{array}$	$\begin{array}{c} 26,089\\ 69,015\\ 12,054\\ 27,276\\ 10,642\\ 11,608 \end{array}$	$ \begin{array}{r} 7 \\ 5 \\ 5 \\ 11 \end{array} $	$ \begin{array}{c} 10 \\ 0 \\ 4 \\ 7 \\ 4 \\ 8 \end{array} $
Balance	e on 30th June, 194	42				£	156,760	0 0	156,686 488		9 6
					TOTAL			£	157,174	14	3

PAR

Contributions by State of New South Wales :---In Terms of the Financial Agreement Under arrangements external to the Financial A

Gross Sinking Fund paid to 30th June,

Deduct :---

Proportion borne by Statutory Bodies and Reco Burrinjuck Hydro-electric Scheme Closer Settlement Fund Commissioner for Railways Country Towns Sewerage and Water Suppl Government Tourist Bureau Hunter District Water Board Hunter District Water Board Hunter District Water Supply and Sewera Junee Water Supply Scheme Main Roads Department Maritime Services Board—Sydney Harboun Metropolitan Meat Industry Commissioner New South Wales Government Tramways. Metropolitan Transport Trust— Tramways Omnibus Services Metropolitan Water, Sewerage and Drainag Newcastle Transport Trust— Tramways Omnibus Services State Coal Mine, Lithgow State Metal Quarries Sydney Harbour Bridge Water and Drainage Trusts Unemployment Relief Fund-On account Metropolitan Water, Sewerage, and D Hunter District Water Board Unemployment Relief Fund-On account South-West Tablelands Water Supply Sch Consolidated Revenue Fund— Minister for Social Services—On account of Debt Charges-Metropolitan Water, Sewerage and Di Hunter District Water Board

Net Sinking Fund Charges to 30th June,


213

REPURCHASES AND REDEMPTIONS MADE THEREFROM TO 30TH JUNE, 1942-continued.

STATEMENT OF DISTRIBUTION OF CONTRIBUTIONS to 30th June, 1942.

$\begin{array}{c ccccccccccccccccccccccccccccccccccc$			-	-		and the second second	-	_
Agreement 19,294,595 4 5 157,174 14 3 1942 \pounds \pounds oupments from other Sources \pounds \pounds $50,812$ 13 6 711,181 10 11 $2,763,569$ 0 0 $2,763,569$ 0 0 $19,451,769$ 18 8 $2,763,569$ 0 0 $139,988$ 10 4 $2,763,569$ 0 0 $139,988$ 10 4 $2,763,569$ 0 0 $139,988$ 10 4 $2,763,569$ 0 0 $139,988$ 10 4 $2,763,569$ 0 0 $139,988$ 10 4 $2,732$ 3 3 $2,432$ 3 3 $36,418$ 15 0 $77,823$ 3 $11,101,197$ 5 6 $69,265$ 0 0 $378,447$ 18 10 $5,602$ 12 8 986 4 4 $13,203$ 5 5 $2,233$ 1 2 $338,438$ 12 3 $306,418$ 15 0 $10,062$ 0 5 $72,81,438$ 12 3 $10,062$ 0 5 $72,233$ 1 2 $338,438$ 12 3 306 A 48 12 3 $10,062$ 0 5 $72,223,31$ 2 $338,438$ 12 3 97 and $203,584 0$ 0 $6,212$ 3 6 $7,242,126$ 0 4 $7,242,126$ 0 4 of Remission of Capital \pounds $a. d.$ $7,321,450$ 16 3 $7,321,450$ 16 3	TICULARS.						ION	8
Agreement 157,174 14 3 1942 5 oupments from other Sources £ s $50,812$ 13 6 $711,181$ 10 11 $2,763,569 = 0$ 0 $1y$ Works 139,988 10 $306,0418$ 15 10 $2,763,569 = 0$ 0 $1y$ Works 139,988 10 $306,0418$ 15 2 $68,064 = 0$ 2 $68,064 = 0$ 2 $68,064 = 0$ 2 $32,422$ 3 $306,418$ 15 0 $69,265 = 0$ 0 $378,447$ 18 10 10 ge Board 1,101,197 5 $43,888$ 18 5 $956 + 4$ 13,203 5 $10,002 = 0$ 5 $956 + 4$ 13,203 5 $956 + 4$ 13,203 5 $956 + 4$ 13,203 5 $970 + 11,1712 = 0$ 1 $10,002 = 0$ 5 0 f Remission of Capital Debt Charges 11,1712 0 0 f Remission of Capital $£ s. d.$ rainage Board<					-	£	8.	d.
$\begin{array}{c} 1942 \dots & & & & & & \\ 1942 \dots & & & & & & \\ 0 \text{ upments from other Sources} & & & & & & & \\ & & & & & & \\ & & & & & \\ & & & & & & \\ & & & & & \\ & & & & & \\ & & & & & & \\ $	Agreement							1000
oupments from other Sources— \pounds s d. 50,812 13 6 711,181 10 11 2,763,560 0 0 139,988 10 4 797 8 2 68,064 0 2 432 3 3 306,418 15 0 r Services age Board 164,152 4 3 2,432 3 3 306,418 15 0 r Services 69,265 0 0 378,447 18 10 69,265 0 0 5,602 12 8 96 4 4 13,203 5 5 2,233 1 2 338,438 18 5 956 4 4 13,203 5 5 2,233 1 2 338,438 12 3 10,062 0 5 of Remission of Capital Debt Charges— Drainage Board 111,712 0 1 15,977 9 4 of Loans raised for relief of unemployment 6,212 3 6 7,242,126 0 4 of Remission of Capital 2,200 0 0 7,321,450 16 3				-		AL SHOT	-	-
$\begin{array}{c} 50,812 \ 13 \ 6 \\ & & & & & & & & & & & & & & & & & &$	1942			. £	19,45	1,769	18	8
$\begin{array}{c} 50,812 \ 13 \ 6 \\ & & & & & & & & & & & & & & & & & &$								
$\begin{array}{c} & & & & & & & & & & & & & & & & & & &$	coupments from other Sources-							
$\begin{array}{c} 2,763,569 & 0 & 0 \\ 139,988 & 10 & 4 \\ 797 & 8 & 2 \\ 68,064 & 0 & 2 \\ 164,152 & 4 & 3 \\ 2,432 & 3 & 3 \\ 306,418 & 15 & 0 \\ 139,265 & 0 & 0 \\ 32432 & 3 & 3 \\ 306,418 & 15 & 0 \\ 148,113 & 17 & 3 \\ 69,265 & 0 & 0 \\ 378,447 & 18 & 10 \\ 5,602 & 12 & 8 \\ 68,064 & 4 \\ 13,203 & 5 & 5 \\ 2,233 & 1 & 2 \\ 338,438 & 12 & 3 \\ 10,062 & 0 & 5 \\ 0 & & & & & & & \\ 13,203 & 5 & 5 \\ 2,233 & 1 & 2 \\ 338,438 & 12 & 3 \\ 10,062 & 0 & 5 \\ 0 & & & & & & & \\ 10,062 & 0 & 5 \\ 0 & & & & & & & \\ 10,062 & 0 & 5 \\ 0 & & & & & & & \\ 0 & f \ Remission \ of \ Capital \ Debt \ Charges - \\ Drainage \ Board \qquad 111,712 & 0 & 1 \\ 15,977 & 9 & 4 \\ 0,062 & 0 & 5 \\ 0 & & & & & & \\ 10,062 & 0 & 5 \\ 0 & & & & & & \\ 7,242,126 & 0 & 4 \\ 0 & & & & & \\ 0 & & & & & & \\ 11,712 & 15 & 11 \\ 2,200 & 0 & 0 \\ & & & & & & & \\ 7,321,450 \ 16 3 \\ \end{array}$				100.00				
$\begin{array}{c ccccccccccccccccccccccccccccccccccc$			1000	1000				
$\begin{array}{cccccccccccccccccccccccccccccccccccc$								
$\begin{array}{c} 68,064 & 0 & 2 \\ 164,152 & 4 & 3 \\ 2,432 & 3 & 3 \\ 306,418 & 15 & 0 \\ 17 & Services & 687,815 & 5 & 7 \\ 46,113 & 17 & 3 \\ 69,265 & 0 & 0 \\ 378,447 & 18 & 10 \\ 5,602 & 12 & 8 \\ ge Board & 1,101,197 & 5 & 6 \\ 43,888 & 18 & 5 \\ 956 & 4 & 4 \\ 13,203 & 5 & 5 \\ 2,233 & 1 & 2 \\ 338,438 & 12 & 3 \\ 10,062 & 0 & 5 \\ 0 & 111,712 & 0 & 1 \\ 15,977 & 9 & 4 \\ 0 & 10,062 & 0 & 5 \\ 0 & 111,712 & 0 & 1 \\ 15,977 & 9 & 4 \\ 0 & 10,062 & 0 & 5 \\ 7,242,126 & 0 & 4 \\ 0 & 6,212 & 3 & 6 \\ \hline 7,242,126 & 0 & 4 \\ 0 & 6 & 8 & 4 \\ 13,203 & 0 & 0 \\ \hline 7,242,126 & 0 & 4 \\ 0 & 79,324 & 15 & 11 \\ 2,200 & 0 & 0 \\ \hline 7,321,450 & 16 & 3 \\ \hline \end{array}$			10 10 10 10					
age Board 164,152 4 3 2,432 3 3 306,418 15 0 ir Services 687,815 5 7 46,113 17 3 69,265 0				2				
$\begin{array}{c} 2,432 & 3 & 3\\ 306,418 & 15 & 0\\ 687,815 & 5 & 7\\ 46,113 & 17 & 3\\ 69,265 & 0 & 0\\ \hline & & & & & & & & & & & & & & & & & & $		A REAL PROPERTY AND ADDRESS OF ADDRE		3				
$\begin{array}{cccccccccccccccccccccccccccccccccccc$	age Doura minimum							
$\begin{array}{cccccccccccccccccccccccccccccccccccc$		306,418	15					
$\begin{array}{cccccccccccccccccccccccccccccccccccc$	ar Services							
$\begin{array}{c} 378,447 \ 18 \ 10 \\ 5,602 \ 12 \ 8 \\ 1,101,197 \ 5 \ 6 \\ \hline \\ 43,888 \ 18 \ 5 \\ 956 \ 4 \ 4 \\ 13,203 \ 5 \ 5 \\ 2,233 \ 1 \ 2 \\ 338,438 \ 12 \ 3 \\ 10,062 \ 0 \ 5 \\ \hline \\ 0f Remission of Capital Debt Charges-Drainage Board 111,712 \ 0 \ 1 \\ 15,977 \ 9 \ 4 \\ 0f Loans raised for relief of unemployment 203,584 \ 0 \ 0 \\ 6,212 \ 3 \ 6 \\ \hline \\ 7,242,126 \ 0 \ 4 \\ \hline \\ 7,242,126 \ 0 \ 4 \\ \hline \\ 0f Remission of Capital \\ f \ s. \ d. \\ 77,124 \ 15 \ 11 \\ 2,200 \ 0 \ 0 \\ \hline \\ \hline \\ 7,321,450 \ 16 \ 3 \\ \hline \end{array}$				223				6133
$\begin{array}{c} 5,602 \ 12 \ 8 \\ 1,101,197 \ 5 \ 6 \\ \\ \hline \\ 43,888 \ 18 \ 5 \\ 956 \ 4 \ 4 \\ 13,203 \ 5 \ 5 \\ 2,233 \ 1 \ 2 \\ 338,438 \ 12 \ 3 \\ 10,062 \ 0 \ 5 \\ \hline \\ 0f \ Remission of Capital Debt Charges-Drainage Board$		69,265	0	0				
$\begin{array}{c} 5,602 \ 12 \ 8 \\ 1,101,197 \ 5 \ 6 \\ \\ \hline \\ 43,888 \ 18 \ 5 \\ 956 \ 4 \ 4 \\ 13,203 \ 5 \ 5 \\ 2,233 \ 1 \ 2 \\ 338,438 \ 12 \ 3 \\ 10,062 \ 0 \ 5 \\ \hline \\ 0f \ Remission of Capital Debt Charges-Drainage Board$	*	970 447	10	10				
ge Board 1,101,197 5 6 43,888 18 5 956 4 4 13,203 5 5 2,233 1 2 338,438 12 3 338,438 12 3 of Remission of Capital Debt Charges— 111,712 0 Drainage Board 115,977 9 of Loans raised for relief of unemployment 203,584 0 6,212 3 6 7,242,126 0 4 of Remission of Capital £ s. d. rainage Board 77,124 15 11 2,200 0 0 79,324 15 11 7,321,450 16 3		and the second s						
$\begin{array}{c} & & & & & & & & & & & & & & & & & & &$				100				
$\begin{array}{c} 956 & 4 & 4 \\ 13,203 & 5 & 5 \\ 2,233 & 1 & 2 \\ 338,438 & 12 & 3 \\ 10,062 & 0 & 5 \\ \end{array}$ of Remission of Capital Debt Charges— $\begin{array}{c} 111,712 & 0 & 1 \\ 15,977 & 9 & 4 \\ 0 & 1 & 15,977 & 9 & 4 \\ 0 & 6,212 & 3 & 6 \\ \hline 7,242,126 & 0 & 4 \\ \end{array}$ of Remission of Capital $\begin{array}{c} f & s. & d. \\ 7,242,126 & 0 & 4 \\ \hline $	ige board	1,101,107	0	0				
$\begin{array}{c} 956 & 4 & 4 \\ 13,203 & 5 & 5 \\ 2,233 & 1 & 2 \\ 338,438 & 12 & 3 \\ 10,062 & 0 & 5 \\ \end{array}$ of Remission of Capital Debt Charges— $\begin{array}{c} 111,712 & 0 & 1 \\ 15,977 & 9 & 4 \\ 0 & 1 & 15,977 & 9 & 4 \\ 0 & 6,212 & 3 & 6 \\ \hline 7,242,126 & 0 & 4 \\ \end{array}$ of Remission of Capital $\begin{array}{c} f & s. & d. \\ 7,242,126 & 0 & 4 \\ \hline $		43,888	18	5				
$\begin{array}{cccccccccccccccccccccccccccccccccccc$				4				
$\begin{array}{cccccccccccccccccccccccccccccccccccc$		13,203	5					
$\begin{array}{cccccccccccccccccccccccccccccccccccc$								
of Remission of Capital Debt Charges— 111,712 0 1 Drainage Board 15,977 9 4 of Loans raised for relief of unemployment 203,584 0 0 neme 6,212 3 6 7,242,126 0 4 of Remission of Capital £ z. d. rainage Board 77,124 15 11 2,200 0 0 79,324 15 11 7,321,450 16 3								
Drainage Board 111,712 0 1 15,977 9 4 203,584 0 0 6,212 3 6 7,242,126 0 4 of Remission of Capital \pounds \pounds $d.$ rainage Board 77,124 15 11 2,200 0 0 79,324 15 11 7,321,450 16 3		10,062	0	5				
$\begin{array}{c} 15,977 & 9 & 4 \\ 203,584 & 0 & 0 \\ 6,212 & 3 & 6 \\ \hline 7,242,126 & 0 & 4 \\ \hline \\ of Remission of Capital \\ rainage Board \\ \hline \\ & & & & & & & \\ \hline & & & & & \\ \hline & & & &$		111 719	0					
of Loans raised for relief of unemployment 203,584 0 0 neme $6,212 \ 3 \ 6$ $7,242,126 \ 0 \ 4$ of Remission of Capital rainage Board $77,124 \ 15 \ 11$ $2,200 \ 0 \ 0$ $79,324 \ 15 \ 11$ $7,321,450 \ 16 \ 3$	Dramage Board							
$\begin{array}{cccccccccccccccccccccccccccccccccccc$	of Loans raised for relief of unemployment							
$\begin{array}{c} \hline & & & & & \\ \hline 7,242,126 & 0 & 4 \\ \hline \text{of Remission of Capital} & & & \\ \hline \text{rainage Board} & & & & \\ \hline & & & & & \\ \hline & & & & & \\ \hline & & & &$								
of Remission of Capital f z. d. 77,124 15 11 2,200 0 0 79,324 15 11 7,321,450 16 3								
£ \$\vee\$. d. rainage Board 77,124 15 11 2,200 0 0 79,324 15 11 79,324 15 11 7,321,450 16 3		7,242,126	0	4				
£ \$\vee\$. d. rainage Board 77,124 15 11 2,200 0 0 79,324 15 11 79,324 15 11 7,321,450 16 3								
rainage Board	of Remission of Capital							
<u>2,200 0 0</u> 79,324 15 11 7,321,450 16 3					(Sec. 1			
79,324 15 11 7,321,450 16 3								
		70 294	15	11				
		19,524	10	11	7 99	21 450	16	2
1942£ 12,130,319 2 5					1,0.4	1,200	10	0
	1942			£	12,13	0.319	2	5
					-		-	-

H. T. THOMPSON, Accountant.



BALANCE STATEMENT SHOWING THE LEDGER BALANCES

AND THE

DISTRIBUTION INTO CASH AND SECURITIES

ON 30TH JUNE, 1942.

BALANCE

Showing the LEDGER BALANCES on the various Accounts of the Government of New South

STATEMENT.

*10543-2A

Reference.	HEAD OF ACCOUNT.	Dr.	BALANCES	ON 30TH JUNE,	Wales on the 30th June, 1942, an
No. Page.		or Cr.		1942.	DISTRIBUTION.
			£ s. d.	£ s. d.	Special Deposits Account— With Bank of New South Wales14 With Commercial Banking Company of Sydney, Limited
					Treasury Chest— Treasury Fire Risks Account— Australian Consolidated Inscribed (Face value of Stock, £146,55) Government Insurance Office of New Sou Australian Consolidated Inscribed (Face value of Stock, £765,44) State Debt Commissioners—
**					Australian Consolidated Inscribed St On Account of Permanent True New SouthWales, Ltd On Account of Perpetual Truste """ "Bankruptcy Uno
	zioni list statis		770172		Fund The Union Trustee Company of Australia Australian Consolidated Inscribed The Trustees, Executors and Agency Con Australian Consolidated Inscribed Elder's Trustee and Executor Co., Ltd.—
					Australian Consolidated Inscribe Executor, Trustee and Agency Co. of Ltd.— Australian Consolidated Inscribe Burns Philp Trust Company Ltd.—
				•	Australian Consolidated Inscrib South-West Tablelands Water Supply- Account Port Kembla Haulage and Shipment- Account Port Kembla Electricity Supply-
			Y		Account— Australian Consolidated Inscrib (Face value of Stock, £274, Burrinjuck Electricity Supply—Ren- count— Australian Consolidated Inscrib
					(Face value of Stock, £269 Dacey Garden Suburb—Revenue Accor Australian Consolidated Inscrit Deposits on Tenders—Various Departm Workers' Compensation Act No. 1 Deposits Account
					Miscellaneous
2 102	Special Deposits Account	Cr.	••••••	17,740,029 12 4	Total, Special Deposits Accor Securities
104	Special Accounts— Colonial Treasurer's Master in Equity Account Colonial Treasurer's Master in Lunacy Account Colonial Treasurer's Public Trustee Account Colonial Treasurer's Prothonotary Account Colonial Treasurer's Registrar of Probates Account	33 33 33 33 33 33	$\begin{array}{cccccccccccccccccccccccccccccccccccc$		Special Accounts— With Bank of New South Wales— Colonial Treasurer's Master in T Colonial Treasurer's Master in T Colonial Treasurer's Public Tru Colonial Treasurer's Prothonot Colonial Treasurer's Registr Account
	Total, Special Accounts £	"		473,396 3 7	Total, Special Accoun
	Credit Balances—carried forward £	Cr.		18,213,425 15 11	Credit Balances—Cash and Securities

d th	e distribution	of the	same	into	Cash and	Securities.
------	----------------	--------	------	------	----------	-------------

DISTRIBUTION.	Cash.	SECURITIES.	TOTAL.
	£ s. d.	£ s. d.	£ s. d.
eposits Account— £ s. d. Bank of New South Wales14,086,193 7 1 Commercial Banking Company	z s. u.	2 8. u.	2 D. V.
Sydney, Limited 1,277,852 3 4	15,364,045 10 5		
Chest— iry Fire Risks Account— ustralian Consolidated Inscribed Stock (Face value of Stock, £146,590.)		145,000 0 0	Landrid and the
ent Insurance Office of New South Wales— ustralian Consolidated Inscribed Stock (Face value of Stock, £765,440.) ot Commissioners—		751,896 7 3	and the second
alian Consolidated Inscribed Stock— In Account of Permanent Trustee Company of		has 's may min we	
New SouthWales, Ltd		20,000 0 0 20,000 0 0	
, ", ", Bankruptcy Unclaimed Dividend Fund		11,000 0 0	
n Trustee Company of Australia, Ltd.— ustralian Consolidated Inscribed Stock		20,000 0 0	and the second
tees, Executors and Agency Company, Ltd.— .ustralian Consolidated Inscribed Stock rustee and Executor Co., Ltd.—		20,110 0 0	P manager 10.3
ustralian Consolidated Inscribed Stock , Trustee and Agency Co. of South Australia,	•••••	20,710 0 0	
ustralian Consolidated Inscribed Stock		20,050 0 0	
nilp Trust Company Ltd.— Australian Consolidated Inscribed Stock est Tablelands Water Supply—Renewal Reserve		25,000 0 0	
nbla Haulage and Shipment-Renewal Reserve		30,000 0 0	
embla Electricity Supply-Renewal Reserve		25,000 0 0	
unt— Instralian Consolidated Inscribed Stock (Face value of Stock, £274,000.) ck Electricity Supply—Renewal Reserve Ac-		273,005 0 0	
		268,532 10 0	
arden Suburb—Revenue Account— Australian Consolidated Inscribed Stock on Tenders—Various Departments Compensation Act No. 15, 1926—Security		$\begin{array}{rrrrrrrrrrrrrrrrrrrrrrrrrrrrrrrrrrrr$	
osits Account		544,758 16 0	
eous		52,942 10 0	
Cotal, Special Deposits Account—Cash and Securities £	15,364,045 10 5	2,375,984 1 11	17,740,029 12 4
	in faither	to pill a subject they	inter and
Bank of New South Wales— Colonial Treasurer's Master in Equity Account Colonial Treasurer's Master in Lunacy Account Colonial Treasurer's Public Trustee Account Colonial Treasurer's Prothonotary Account	$\begin{array}{rrrrrrrrrrrrrrrrrrrrrrrrrrrrrrrrrrrr$		
Colonial Treasurer's Registrar of Probates Account			
Total, Special Accounts £	473,396 3 7		473,396 3 7
Balances—Cash and Securities—carried forward £	15,837,441 14 0	2,375,984 1 11	18,213,425 15 11
	A DESCRIPTION OF THE OWNER OF THE OWNER OF THE OWNER OF	Statement and the second s	the second s

BALANCE

Wales on the 30th June, 1942, and distribution of the same into Cash and Securities-contd.

Ref	erence.			Dr.			DISTRIBUTION.
No.	Page.	HEAD OF ACCOUNT.		or Cr.		и 30тн Јинв , 42.	
		Credit Balances—brought forward	4	Cr.	£ s. d.	£ s. d. 18,213,425 15 11	Credit Balances-Cash and Securities-bro General Loan Account- With Bank of New South Wales
							With Commercial Banking Com- pany of Sydney, Limited
5	133	General Loan Account	••• •••	33	208,034 18 1		Government Railways Fund
7	150	Government Railways Fund		,	1,449,062 10 4		State Transport (Co-ordination) Fund-
7	150	State Transport (Co-ordination) Fund			36,436 10 6		With Bank of New South Wales Metropolitan Transport Trust General Fur
7	150	Metropolitan Transport Trust General Fund		3.7	491,736 1 8		With Bank of New South Wales
		A REAL PROPERTY AND A REAL					Boa d Transport and Traffic Fund- With Bank of New South Wales
7	150	Road Transport and Traffic Fund		>>	3,193 2 0		Newcastle and District Transport Trust Gen
7	150	Newcastle and District Transport Trust General Fund	d	, ,,	53,470 7 10		With Bank of New South Wales
7	150	Sydney Harbour Trust Fund			1 261 945 19 0		Sydney Harbour Trust Fund With Bank of New South Wales
8	150	Commonwealth Tressure Pills (Serderer) Assessed			1,361,845 13 8		Commonwealth Treasury Bills (Sydney) A. With Bank of New South Wales
	101	Commonwearen Treasury Dins (Sydney) Account		37	31,930,000 0 0		Revenue Deficit Loans (Funding) Account With Bank of New South Wales Cr. 6
8	151	Revenue Deficit Loans (Funding) Account		**	5,895,000 0 0		With Commercial Banking Com- pany of Sydney, Limited Dr.
8	151	Miners' Accident Relief (Repeal) Act, No. 46, 1916 .			77,000 0 0		Miners' Accident Relief (Repeal) Act, No.
·		The second se				41,505,779 4 1	Tetal Credit Balances
1		Total Credit Balances	£	Cr.		59,719,205 0 0	
ì							Less Debit Balances—
		Less Debit Balances—					Consolidated Revenue Account
1	2	Consolidated Revenue Account		Dr.	37,051,716 11 10		With Bank of New South Wales Dr. 38 With Commercial Banking Com- pany of Sydney, Limited Cr. 1
4	106	Closer Settlement Account		"	543,121 18 4		Closer Settlement Account— With Commercial Banking Compa- Limited
8	151	Cornsacks Purchase Suspense Account		33	83 8 2		Cornsacks Purchase Suspense Account— With Bank of New South Wales
8	151	Advances for Departmental Working Accounts an Purposes, and Advances to be recovered	nd other		9,765,219 16 8		Advances for Departmental Working other Purposes, and Advances to
		a prob, and manufactor of so recorded .		"	0,100,210 10 0		With Bank of New South Wales

Debit Balances carried forward

Credit Balances carried forward

47,360,141 15 0

.....

59,719,205 0 0

£ Dr.

£ Cr.

Showing the LEDGER BALANCES on the various Accounts of the Government of New South

With Bank of New South Wales With Commercial Banking Com-pany of Sydney, Limited ...

Debit Balances carried forward ...

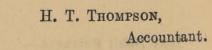
Credit Balances carried forward ...

und montoautor			
	Слен.	Securities.	Total.
	£ s. d.	£ s. d.	£ s. d.
brought forward £	15,837,441 14 0	2,375,984 1 11	18,213,425 15 11
£ s. d. 40,704 5 6			Martin Car San
167,330 12 7	208,034 18 1		208,034 18 1
	1,449,062 10 4		1,449,062 10 4
	36,436 10 6		36,436 10 6
'und— 	491,736 1 8		491,736 1 8
	3,193 2 0		3,193 2 0
General Fund—	53,470 7 10		53,470 7 10
	1,361,845 13 8		1,361,845 13 8
Account-	31,930,000 0 0	<i></i>	31,930,000 0 0
int— £ s. d. 6,290,000 0 0			
395,000 0 0	5,895,000 0 0		5,895,000 0 0
o. 46, 1916	•••••	77,000 0 0	77,000 0 0
rs £	57,266,220 18 1	2,452,984 1 11	59,719,205 0 0
		ni ti pa godino k	
£ s. d. 38,831,598 2 7		in the	
1,779,881 10 9	37,051,716 11 10		37,051,716 11 10
pany of Sydney,	543,121 18 4		543,121 18 4
	83 8 2		83 8 2
ag Accounts and to be recovered—			
£ s. d. 8,967,180 13 5			
798,039 3 3	9,765,219 16 8		9,765,219 16 8
£	47,360,141 15 0		47,360,141 15 0
£	57,266,220 18 1	2,452,984 1 11	59,719,205 0 0
and the second se	Contraction in contract, on the Owner, or other Designation of the Owner, or Owner, or other Designation of the Owner, or	Statement and a statement of the stateme	the second statement of the se

BALANCE

Refe	erence.		Dr.			
No. Page.		HEAD OF ACCOUNT.	or Cr.	BALANCES OF 194	n 30th June, 42.	DISTRIBUTION.
				£ s. d.	£ s. d.	
	12 24	Credit Balances brought forward f	Cr.	L 8. U.	59,719,205 0 0	Credit Balances brought forward
		Debit Balances brought forward £	Dr.	47,360,141 15 0	and manufactures of the	Debit Balances brought forward
8	151	Grain Elevators Freight Suspense Account	,,	2,397 13 8		Grain Elevators Freight Suspense Account With Bank of New South Wales
8	151	Metropolitan Water, Sewerage and Drainage Board Advance Account, Act No. 50, 1924	>>	4,936,972 10 11		Metropolitan Water, Sewerage, and Advance Account, Act No. 50, 19 With Bank of New South Wales
			•		an in an a she	London Remittance Account— With Bank of New South Wales With Commercial Banking Com- pany of Sydney, Limited
			"	52,299,511 19 7	and a second second	pany or sydney, minied
		Add Amounts not transferred to the Treasurer's Public Accounts (Details see page 222)	5,	300,377 18 8		Total Debit Balance 3
0				-	52,599,889 18 3	Net Credit Balances
	12.00					Deduct— Amounts not transferred to the
1 1 1 1 1 1 1 1 1 1 1 1 1 1 1 1 1 1 1			•			Amounts hot transferred to the Treasurer's Public Accounts. (Details see page 222.) With Bank of New South Wales With Commercial Banking Com- pany of Sydney, Limited
						Total, Sydney, Net Credit and Securities
	1. in					London Bank Account adjusted in Treasury Books to 30th April,
-	0 000				Regenting contract	1942. Cr. Add Remittances in transit
	à ch	Grand Total £	Cr.		7,119,315 1 9	Grand Totals

M. K. WEIR, Under Secretary and Comptroller of Accounts.



The Treasury, New South Wales, Sydney, 11th August, 1942. Wales on the 30th June, 1942, and distribution of the same into Cash and Securities -contd.

I HEREBY CERTIFY that the ledger balances above shown were, on 30th June, 1942, represented by the cash and securities detailed in the foregoing Statement, allowance being made for unpresented cheques at that date. Given under my hand this 22nd day of September, 1942.

nd distribution	of the same into O	ash and becuirter	
	Сазн.	SECURITIES.	Total.
£	£ s. d. 57,266,220 18 1	£ s. d. 2,452,984 1 11	£ s. d. 59,719,205 0 0
£	47,360,141 15 0		47,360,141 15 0
Int	2,397 13 8		2,397 13 8
1924— 	4,936,972 10 11		4,936,972 10 11
£ s. d. 1,348,188 15 4			
399,299 6 1	1,747,488 1 5		1,747,488 1 5
£	54,047,000 1 0		54,047,000 1 0
£	3,219,220 17 1	2,452,984 1 11	5,672,204 19 0
£ s. d. 298,780 6 9			
1,597 11 11	Dr. 300,377 18 8		Dr. 300,377 18 8
it Balances—Cash	Cr. 2,918,842 18 5	Cr 2,452,984 1 11	Cr. 5,371,827 0 4
£ s. d. 22,488 1 5	1 - SER OF		
1,725,000 0 0	-Cr. 1,747,488 1 5		Cr. 1,747,488 1 5
:	E Cr. 4,666,330 19 10	Cr. 2,452,984 1 11	Cr. 7,119,315 1 9
and the second se		our distance in the second	and the second

W. J. McKELL, Treasurer.

E. H. SWIFT, Auditor-General.

SERVICE,	Amount.	Total.
Colonial Treasurer's Unpaid Cheque Account	$\begin{array}{c} \pounds & \text{s. d.} \\ 1,400 & 0 & 0 \\ 329 & 13 & 1 \\ 21,842 & 6 & 0 \\ 10,812 & 6 & 3 \\ 67,450 & 17 & 3 \\ 138,606 & 10 & 3 \\ 1,072 & 0 & 0 \\ 3,277 & 9 & 10 \\ 388 & 19 & 5 \\ 387 & 2 & 7 \\ 43,192 & 15 & 3 \\ 9,963 & 19 & 6 \\ 56 & 7 & 4 \end{array}$	£ s. d. 298,780 6 9

MEMORANDUM of PAYMENTS made to 30th June, 1942, by the Commercial Banking Company of Sydney, Limited, on account of the Government of New South Wales, not yet transferred to the Treasurer's Public Accounts, viz. :---

SERVICE.		Amount.	Total.
Colonial Treasurer's Unpaid Cheque Account Master in Lunacy—Drawing Account	••••	£ s. d. 1,589 11 10 8 0 1	£ s. d.
Total (See page 221)	 ••• •••	£	1,597 11 11

SL	JM	11	A	RY	

Bank of New South Wales Commercial Banking Company of Sydney, Limited		 •••	£ s 298,780 1,597 1		£	я.	d.
Grand Total (See pages 220 at	ad 221)	 	•••••	£	300,377	18	8

M. K. WEIR, Under Secretary and Comptroller of Accounts.

H. T. THOMPSON, Accountant.

W. J. McKELL, Treasurer.

The Treasury, New South Wales Sydney, 11th August, 1942.

STATEMENT OF

LOANS RAISED BY INSTITUTIONS,

GUARANTEED BY THE GOVERNMENT OF THE STATE OF NEW SOUTH WALES,

AND OUTSTANDING AS AT 30TH JUNE, 1942.

			Par	ticulars of Loai	15.	-			
Borrower.	Place of Issue.	Dates of Issue.	Amount of Issue.	Price of Issue, per cent.	Rate of Interest.	Dates of Maturity.	Amount Outstanding as at 30th June, 1942.	Authority for Guarantee.	Remarks.
	1		£ s. d.	£ s. d.	per cent		£ s. d.		
Bega Valley County Coun-	Sydney	14 October, 1940	50,000 0 0	100 0 0	37	14 October, 1951	50,000 0 0	Local Government (Amendment) Act, No. 33, 1939.	Loan repayable by 16 half-yearly instalments of £1,652 3s. 7d.,commencing 14 April, 1944, and also a final instalment of £37,322 19s. 6d. on the due date of the 16th equal half-yearly instalment, covering interest and
Board of Fire Commis-	,,	1 December, 1928	5,0,000 0 0	100 0 0	53	1 December, 1929/48	17,500 0 0	Executive Council Minute.	principal. Rate of interest reduced to 5 per cent. in accordance with Interest Reduction Act No. 44, 1931, and further reduced to 44 per cent. in 1933. Debenture of £2,500 matures 1st December in each year.
sioners of New South Wales.	,,	1 September, 1937	50,000 0 0	100 0 0	412.	1 September, 1938/57	40,000 0 0	23	Debenture of £2,500 matures 1st September in each year.
" " …						£	57,500 0 0		
Broken Hill Water Board	,,	19 Dec., 1939, to 19 June 1940.	. 200,000 0 0	100 0 0	41	19 June, 1940/19 Dec., 1979	193,615 4 6	Broken Hill Water and Sewerage Act, No. 20, 1938.	principal.
", ", ",	yy ******	20 November, 1940	25,000 0 0	100 0 0	41	20 May, 1941/20 Nov., 1950	24,700 18 11	76	Loan repayable by 19 equal half-yearly instalments of £613 58. 8d., commencing 20 May, 1941, and a final instalment of £23,225 138. 3d. on 20 November, 1950, covering interest and principal.
	"	16 September, 1941	. 32,000 0 0	100 0 0	3-3	16 Mar.,1942/16 Sept., 1951	31,865 18 5		Loan repayable by 19 equal half-yearly instalments of £754 1s. 7d., commencing 16 March, 1942, and a final instalment of £29,516 9s. 10d. on 16 September, 1951, covering interest and principal.
Clarence River County	,,	26 Aug., 1936, to 26 Apr. 1937.	, 90,000 0 0	100 0 0	41 -	26 Oct., 1937/26 Apr., 1962		Local Government (Amendment) Act,	and a second to the the second second second
Council.	,,	30 April to 30 Aug., 1937	, 50,000 0 0	100 0 0	43	28 Feb., 1938/30 Aug., 1962	44,488 3 11	No. 10, 1937.	25 23
						£	123,174 7 5		
Hospitals — Albury District	,,	24 June, 1937, to 23 May	, 11,500 0 0	100 0 0	41	24 Nov., 1938/24 May, 1958	9,902 13 0	Public Hospitals Act, 1929-40.	nrincipal
	,,	1938. 25 Nov., 1938, to 1 Jan	, 11,500 0 0	100 0 0	41	1 Dec., 1938/1 June, 1958	9,902 13 2	***	40 Debentures of equal value covering interest and principal due half- yearly.
Armidale and New	,,	1939. 9 May to 1 Sept., 1958	. 20,000 0 0	100 0 θ	41	1 May, 1939/1 Nov., 1958	17,595 6 6	,, ,,,	
England. Auburn District	,,	26 May, 1936	. 3,088 0 0	100 0 0	4	26 Nov., 1936/26 May, 1950	2,402 6 4		Loan repayable by 40 equal half-yearly instalments of interest and principal.
Ballina District Balmain District		1 Oct., 1936, to 1 June	8,000 0 0 4,400 0 0	$\begin{array}{cccccccccccccccccccccccccccccccccccc$	41 41	1 May, 1939/1 Nov., 1958 1 Dec., 1937/1 June, 1957	7,060 10 8 3,619 6 0	37 ···	2 22 23 23 20 23 23 27 27 23 27 27
		1937. 22 Nov., 1937, to 23 May	7, 5,000 0 0	100 0 0	41	22 Nov., 1938/23 May, 1958	4,305 10 0	a)	
"Balranald District		1938. 5 Oct., 1938, to 6 Mar		100 0 0	41	5 Sept., 1939/5 Mar., 1955	1,620 17 4	" "	. ,, ,, ,, ,, ,, ,, ,, ,, ,, ,, ,, ,, ,,
Bathurst District		1939. 9 March 1027		100 0 0	41	29 March, 1938	. 610 0 0	, se	. Interest chargeable at bank overdraft rate; Loan reducible by £50 per annum.
Datimiter District		1 16-2 to 1 Tune 1049	10,000 0 0	100 0 0	33	1 Sept., 1942/1 Mar., 195	2 10,000 0 0	· · · · · · · · · · · · · · · · · · ·	Loan repayable by 19 equal half-yearly instalments of interest and prin- cipal on 20 years' repayment basis and one final instalment of balance.
Carried forward		1991-					67,019 3 0		
Carried forward			•••••]			480,856 9 3		

223

STATEMENT OF LOANS RAISED BY INSTITUTIONS,

Guaranteed by the Government of the State of New South Wales, and Outstanding as at 30th June, 1942-continued.

			Parti	culars of Loans	۱.					
Borrower.	Place of Issue,	Dates of Issue.	Amount of Issue.	Price of Issue, per cent.	Rate of Interest.	Dates of Maturity.	Amount Outstanding as at 30th June, 1942.	Anthority for Guarantee.	Remarks.	
Brought forward			£ s. d.	£ s. d.	per cent.		£ 5. d.			
Hospitals-continued.		*******					480,856 9 3			
Brought forward							67,019 3 0			
Bega District	Sydney	13 August, 1938	500 0 0	100 0 0	41	13 Feb., 1939/13 Aug., 1958		Public Hospitals Act,	Toon rememble by 40 court half months total and a finter of	
Bellinger River District Benevolent Society of	33 ·····	26 ,, 1938 18 June, 1941, to 11 Feb.,	500 0 0 0 40,000 0 0	$\begin{array}{cccccccccccccccccccccccccccccccccccc$	41 43	26 Feb., 1939/26 Aug., 1958 1 July, 1942/1 Jan., 1962	441 5 8	1929 -40. ""	Loan repayable by 40 equal half-yearly instalments of interest and principal.	
New South Wales.	33	1942. 28 Nov., 1941, to 28 Mar.,	30,000 0 0	100 0 0	*3 37	28 Nov., 1942/28 Nov., 1951	39,864 5 2	,,	40 Debentures of equal value covering interest and principal due half- yearly.	
Berrima District		1942.					30,000 0 0	y	Loan repayable by 19 equal half-yearly instalments of interest and principal on a 20 years repayment basis and one final instalment of balance.	
	,,	27 December, 1935	875 0 0	100 0 0	31	27 June, 1936/27 Dec., 1955	677 15 8		Loan repayable by 40 equal half-yearly instalments of interest and principal.	
17	»» ••••••	24 November, 1937 29 October, 1938	$\begin{array}{cccc} 440 & 0 & 0 \\ 875 & 0 & 0 \end{array}$	$\begin{array}{cccccccccccccccccccccccccccccccccccc$	41-1-1-1-1-1-1-1-1-1-1-1-1-1-1-1-1-1-1-	24 May, 1938/24 Nov., 1957 29 Apr., 1939/29 Oct., 1958	$\begin{array}{cccccccccccccccccccccccccccccccccccc$	» ···	57 5.7 93	
Blayney District Bourke District	** ****	22 ,, 1936 4 September, 1939	+ 820 0 0 5,300 0 0	$\begin{array}{cccccccccccccccccccccccccccccccccccc$	41 41	22 Apr., 1937/22 Oct., 1956 4 Mar., 1940/4 Sept., 1959	$ \begin{array}{rrrrrrrrrrrrrrrrrrrrrrrrrrrrrrrrrrrr$	\$3 ····		
Braidwood District		29 January, 1941	16,000 0 0	100 0 0	43	1 May, 1942/1 Nov., 1961	15,745 14 1	.,	40 Debentures of equal value covering interest and principal due half-	
Burrowa District	33	1 November, 1937	2,050 0 0	100 0 0	41	1 May, 1938/1 Nov., 1957	1,726 3 5		yearly. Loan repayable by 40 equal half-yearly instalments of interest and	
27	,,	10 May, 1939	1,800 0 0	100 0 0	41	10 Nov., 1939/10 May, 1959	1,620 17 4		principal.	
Camden District	,,	6 Feb., 1939, to 1 Feb.,	8,250 0 0	100 0 0	41	1 Jan., 1940/1 July, 1959	7,556 10 7		40 Debentures of equal value covering interest and principal due half-	
Canterbury District	Campsie	1940. 10 March, 1938	1,600 0 0	100 0 0		21 Apr., 1938/21 Oct., 1952	487 13 6	" …	yearly. Interest at current bank overdraft rate. Loan reducible by not less	
Memorial.	Sydney	31 December, 1941	35,000 0 0	100 0 0	37	30 June, 1943/31 Dec., 1951	24,500 0 0		than £100 per annum. Loan repayable by 19 equal half-yearly instalments of interest and princi- pal on a 20 years repayment basis and one final instalment of balance.	
Cessnock District	"	22 June, 1937, to 6 May, 1939.	6,950 0 0	100 0 0	41	6 Nov., 1939/6 May, 1959	6,241 8 3	"· ·	£24,500 only advanced to 30 June, 1942.	
Cobar District Coffs Harbour District	9 7 ••••••	28 November, 1938 7 January, 1938	500 0 0 3,000 0 0	$\begin{array}{cccc} 100 & 0 & 0 \\ 100 & 0 & 0 \end{array}$	41	28 May, 1939/28 Nov., 1958	$\begin{array}{rrrrr} 439 & 17 & 9 \\ 2,459 & 16 & 1 \end{array}$,,	principal. Interest at current bank overdraft rate loan reducible by not less than	
Collarenebri District	33	8 March to 7 Nov., 1938	4,500 0 0	100 0 0	41	8 May, 1939/8 Nov., 1958	3,958 18 11	,, ,,	£200 per annum.	
Coolah District		26 April, 1938	685 0 0	100 0 0	41	26 Oct., 1938/26 Apr., 1958	592 0 3	,,	principal.	
Cooma District	» ·····	13 January, 1939	1,000 0 0	100 0 0	4월	13 July, 1939/13 Jan., 1959	900 9 8	,, ,,	33 29 29	
Coonamble District	,,	29 May, 1936	1,627 0 0	100 0 0	37	29 Nov., 1936/29 May, 1956	1,258 8 8		» » » »	
33	,,	1 September, 1938	390 0 0	100 0 0	5	15 Mar.,1939/15 Sept., 1948	281 4 11	····	"" "" "" "" "" "" "" "" "" "" "" "" ""	
Cootamundra District	<u></u>	17 " 1936	774 0 0	100 0 0	31	17 Mar.,1937/17 Sept., 1956	614 16 3		principal. Loan repayable by 40 equal half-yearly instalments of interest and	
77 77	,,	1 April to 31 Dec., 1937. 4 June, 1938	$2,900 0 0 \\ 1,600 0 0$	100 0 0 100 0 0	41 41	1 July, 1938/1 Jan., 1958 4 Dec., 1938/4 June, 1958	2,441 18 1 1,382 15 11		principal.	
Corowa	31	16 April to 16 July, 1937	3,964 0 0	100 0 0	41	16 Jan., 1938/16 July, 1957	3,337 16 9	73 ***	93 97 12	
33 *******		16 April, 1937, to 15 Jan.,	10,036 0 0	100 0 0	41	16 July, 1938/16 Jan., 1958	8,642 0 0	***	23 37 <u>3</u> 7	
Carried forward		1938.			17 1 20 1		228,789 5 1	33	23 79 3 9	
Carried forward		••••••					480,856 9 3			
	1	J				******	100,000 0 0			

Guaranteed by the Government of the State of New South Wales, and Outstanding as at 30th June, 1942-continued.

	Carriel forward	Guaranto	seu by the dover	the provide static	100 8 11	11	H. Fab. Agent Anto	15 0 10 12 10				
10543	And the second second	(j) and		Particu	alars of Loans.	47	Ti bob. This, 17 the loca		Authority for		Remarks.	
9R	Borrower.	Place of Issue.	Dates of Issue.	Amount of Issue.	Price of Issue, per cent.	Rate of Interest.	Dates of Maturity.	Amount Outstanding as at 30th June, 1942.	Guarantee.	din Te de seguere ed Indi-seguere Jonan Tepagatro Juliacipan	And solve receipt to a survey of the second	ud neorigal dan 962. 983 of literati and
-	Brought forward	22 - 22 - 22 - 24 - 24 - 24 - 24 - 24 -	Ve wallout 1812	£ s. d.	£ s. d.	per cent.	5	£ s. d. 480,856 9 3	19 844 18 844 10 844			
	Hospitals—continued.	47 . 1 + + 1 5	4 unie 1030 ······	7,125 0 0	100 0 0	1	4 Jun, 1700/4 July, 1950		1			
	Brought forward		14 July to 1 October, 190	11,000 0 0				$\begin{array}{rrrrrrrrrrrrrrrrrrrrrrrrrrrrrrrrrrrr$	Public Hospitals Act,	Loan repayable	by 40 equal half-yearly instalment	nts of interest and
	Corowa	Sydney	16 November, 1937	1,600 0 0	100 0 0	41	16 May, 1938/16 Nov., 1957	3,802 10 5	1929-40.	principal.	23	**
	21 COL SALES CONCEPT	Samberra	31 August, 1939, to 29 June, 1940.	4,000 0 0	100 0 0	41	20 Jan., 1939/20 July, 1958 30 Sept.,1938/31 Mar., 1958	376 6 0	,,		yy yy	53
	Deniliquin	,,	31 March, 1938	437 0 0	100 0 0 100 0 0	41 41	7 Dec., 1937/7 June, 1957	1,263 1 3	,,, ,,,	Section of Sectors	»	in the part of the land
	Dorrigo	»» ······	7 June, 1937	$1,500 \ 0 \ 0$ $150 \ 0 \ 0$	100 0 0	41 41	6 Apr., 1939/6 Oct., 1958	132 7 9	,,		1 1	"
	,,	,,	6 October, 1938	11,000 0 0	100 0 0	41	1 Mar., 1938/1 Sept., 1957	9,262 8 1			13	13
	Dubbo District		2 Nov., 1936, to 31 Aug., 1937. 13 January, 1939	8,000 0 0	100 0 0	41	1 June, 1939/1 Dec., 1958	7,038 2 9	n	40 Debentures of yearly.	f equal value covering interest and	n principal due nan-
	»		4 June, 1938	362 0 0	100 0 0	41	4 Dec., 1938/4 June, 1958	312 17 1		Loan repayable principal.	by 40 equal half-yearly instalme	interest and
	Dungog Cottage		3 March, 1937	958 10 0	100 0 0	41	3 Sept., 1937/3 Mar., 1957	788 8 7	,,		", " ent bank overdraft rate.	1911
	Forbes District	" Forbes	1 October, 1938	740 0 0	100 0 0		31 Oct., 1938/30 Apr., 1958	350 0 0	33	Interest at curre	by 40 equal half-yearly instalme	ents of interest and
	Glen Innes District	Sydney	1 Dec., 1935, to 1 Mar.	4,062 6 6	100 0 0	34	1 Sept., 1936/1 Mar., 1956	3,142 1 8	,,	principal.	n alexa pris de la fusciona	min of Joherest and
	Goulburn District	· · · · · · · · · · · · · · · · · · ·	1936. 23 May to 23 Sept., 1938	4,250 0 0	100 0 0	· 41	23 Mar., 1939/23 Sept., 1958	3,750 18 1	,,		of equal value covering interest an	d principal due half-
	,,	,,	5 Jan. to 1 July, 1939	11,500 0 0	100 0 0	41	1 Feb., 1940/1 Aug., 1959	$\begin{array}{cccccccccccccccccccccccccccccccccccc$	yy ••••	yearly. Loan repayable	by 30 equal half-yearly instalment	nts of principal and
	Grafton District	·····	23 August, 1940, to 11 Feb., 1942	10,500 0 0	100 0 0	41	23 Feb., 1941/23 Aug., 1955 19 Dec., 1941/19 June, 1956		,,	interest.	"	33
	,,	₂ ,	19 June, 1941	30,000 0 0	100 0 0	4 % 3%	19 Dec., 1941/19 Julie, 1950 18 Nov., 1936/18 May, 1956	1,902 14 8	,,,,,,,,,,,,,,,,,,,,,,,,,,,,,,,,,,,,,,,	Loan repayable	by 40 equal half-yearly instalm	ients of interest and
	Griffith District	,,	18 May, 1936	2,460 0 0	100 0 0 100 0 0	412	1 Dec., 1938/1 June, 1958	432 2 6			" "	23
	n	·····	1 June, 1938	500 0 0 6,000 0 0	100 0 0	41	1 Dec., 1940/1 June, 1960	5,610 16 11		40 Debentures o yearly.	f equal value covering interest an	d principal due hait-
	Grenfell District	1 Shellich	5 January, 1940	3,000 0 0	100 0 0	41	1 June, 1939/1 Dec., 1958		Parotte Berlandi	A Law of Supervision of the	» »	in of interest and
	Gulgong District	A TANAL PROPERTY.	15 March, 1939 15 October, 1936	228 0 0	100 0 0	41	15 Apr., 1937/15 Oct., 1956	183 0 4		Loan repayable principal.	by 40 equal half-yearly instalm	nd principal due half-
	Gundagai District		15 Tune 1022		100 0 0	41	1 Nov., 1938/1 May, 1958	1,722 3 10	,,	40 Debentures	of equal value covering interest an e by 40 equal half-yearly instaln	nents of interest and
	Hay	and the second second	26 October 1936	1,113 0 0	100 0 0	$3\frac{3}{4}$	26 Apr., 1937/26 Oct., 1956			Loan repayable principal.	of equal value covering interest a	nd principal due half-
	Hillston		5 Aug 1038 to 1 June	14,000 0 0	100 0 0	41	1 Sept., 1939/1 Mar., 1959			40 Depentures yearly.	e by 40 equal half-yearly instaln	nents of interest and
	Illawarra, Coledale	"anear	1959. 6 September 1937	500 0 0	100 0 0	41	6 Mar., 1938/6 Sept., 1957			principal. 40 Debentures	of equal value covering interest a	nd principal due half-
	Junee District	and an and the	10 Tala 1099		100 0 0	41	1 Dec., 1938/1 June, 1958	$\begin{array}{c ccccccccccccccccccccccccccccccccccc$		yearly. Interest at cur	rent bank overdraft rate. Loan	reducible by not less
	Kurri Kurri District	1	i 11 November, 1938		100 0 0		07 Mar. 1038/27 Sent. 195			Loan repayabl	er annum. e by 40 equal half-yearly instaln	ments of interest and
	Kyogle Memorial	Sydney	. 27 September, 1937	450 0 0	100 0 0	41	27 Mar., 1938/27 Sept.,195	340,136 11 1	-	principal.		
	Carried forward	(antimation)	neod-hy-the-mov			1.1.1.1	······	480,856 9 3	-			
1	Carried forward					0	CTUD LEADER	And the second			a with the manual with the	

Guaranteed by the Government of the State of New South Wales, and Outstanding as at 30th June, 1942-continued.

			Partic	ulars of Loans.					
Borrower.	Place of Issue.	Dates of Issue.	Amount of Issue.	Price of Issue, per cent.	Rate of Interest.	Dates of Maturity.	Amount Outstanding as at 30th June, 1942.	Authority for Guarantee.	Remarks.
Brought forward			£ s. d.	£ s. d.	per cent	•	♥£ s. d. 480,856 9 3		
Hospitals—continued. Brought forward							340,136 11 1		The second second second second second second second second
Kyogle Memorial	Sydney	1 July, 1938, to 1 April,	13,600 0 0	100 0 0	41	1 Oct., 1939/1 Apr., 1959	12,213 8 1	Public Hospitals	40 Debentures of equal value covering interest and principal due half-
Leeton District	в	1939. 28 April to 27 June, 1938	4,200 0 0	100 0 0	4월	28 Dec., 1938/28 June, 1958	3,629 16 9	Act, 1929-40.	yearly. Loan repayable by 40 equal half-yearly instalments of interest and
»		18 Dec., 1940, to 1 April,	50,000 0 0	100 0 0	43	1 Oct., 1942/1 April, 1962	50,000 0 0		principal. 40 Debentures of equal value covering interest and principal due half-
Lismore Base	,,	1 Nov., 1935, to 1 Jan.,	3,448 10 0	100 0 0	34	1 July, 1936/1 Jan., 1956	2,667 6 3		yearly. Loan repayable by 40 equal half-yearly instalments of interest and
Lithgow District	» ·····	1936. 16 September, 1938	1,200 0 0	100 0 0	41	16 Mar., 1939/16 Sept., 1958	1,059 1 8	,,	principal.
13 ······	,,	30 June, 1941 26 June, 1942	37,000 0 0	100 0 0	43	1 Mar., 1943/1 Sept., 1962	29,500 0 0	,,	40 Debentures of equal value covering interest and principal due half- yearly. £29,500 only advanced to 30 June, 1942.
17	13	20 June, 1942	8,000 0 0	100 0 0	37	26 Dec., 1942/26 June, 1952	2,000 0 0		Loan repayable by 19 equal half-yearly instalments of interest and princi- pal on a 20 years repayment basis and one final instalment of balance.
Macleay District, Kemp-		13 March, 1937	911 10 0	100 0 0	42	13 Sept., 1937/13 Mar.,1957	749 15 5	,,, ,,,	\pounds 2,000 only advanced to 30 June, 1942. Loan repayable by 40 equal half-yearly instalments of interest and
Maitland	,,	2 December, 1935 10 Nov., 1936, to 18 June,	$\begin{array}{rrrrrrrrrrrrrrrrrrrrrrrrrrrrrrrrrrrr$	$\begin{array}{cccccccccccccccccccccccccccccccccccc$	31	2 June, 1936/2 Dec., 1955	686 7 11		principal,
	»» ·····	10 Nov., 1930, to 18 Julie, 1937. 1 Mar., 1938, to 28 Mar.,	20,000 0 0	100 0 0	4 41/2	15 June, 1938/15 June, 1954	6,000 0 0		Loan repayable by three annual instalments of £1,666 13s. 4d. each and thereafter by annual instalments of £500 each.
n	Newcastle	1939. 4 May to 2nd Dec., 1939	15,000 0 0	100 0 0		15 June, 1939/15 Dec., 1958	16,500 0 0		Loan repayable by 40 half-yearly instalments of £500 each.
" · · · · · · · · · · · · · · · · · · ·	Sydney	31 July to 31 October, 1939	8,000 0 0		41 31 31	1 Jan., 1941/1 July, 1960 31 Jan., 1940/31 July,1954	$\begin{array}{rrrrrrrrrrrrrrrrrrrrrrrrrrrrrrrrrrrr$		Loan repayable by 20 equal annual instalments of £750 plus interest. Loan repayable by 30 equal half-yearly instalments of interest and principal. Interest subject to variation within limit of rate of 5½ per cent. per annum, in accordance with increase or decrease of rate paid by
33 ****************	Newcastle	21 May, 1941, to 1 Nov.,	9,000 0 0	100 0 0	418	1 May, 1942/1 Nov., 1961	8,550 0 0	,,,,,,,,,,,,,,,,,,,,,,,,,,,,,,,,,,,,,,,	Commonwealth Savings Bank of Australia to depositors. Loan repayable by 20 equal annual instalments of £450 plus interest.
,,	Sydney	1941. 25 Feb. to 25 May, 1942	\$5,000 0 0	100 0 0	37	25 Feb., 1943/25 Feb., 1952	5,000 0 0		Loan repayable by 19 equal half-yearly instalments of interest and princi-
Manning River District	» ·····	13 February, 1936	1,604 0 0	100 0 0	31	13 Aug., 1936/13 Feb., 1956	1,240 12 10	,,	pal on a 20 years repayment basis and one final instalment of balance. Loan repayable by 40 equal half-yearly instalments of interest and
Marrickville District	"	1 June, 1936 23 June, 1938	268 0 0	100 0 0	4	1 Dec., 1936/1 June, 1956	208 9 9	,,	principal,
Mater Misericordiæ, North Sydney,	Canberra	16 Aug. to 5 Dec., 1939	$1,675 \ 0 \ 0 \ 40,000 \ 0 \ 0$	100 0 0 100 0 0	4½ 4½	23 Dec., 1938/23 June, 1958 1 Oct., 1940/1 Apr., 1960	$\begin{array}{rrrrrrrrrrrrrrrrrrrrrrrrrrrrrrrrrrrr$	» ··· » ···	
Merriwa District	Sydney	22 Aug., 1938, to 21 Mar., 1939.	1,350 0 0	100 0 0	41	22 Sept., 1939/22 Mar.,1959	1,215 13 1	,,	33 33 93
Molong District		14 July to 1 October, 1938	11,000 0 0	100 0 0	41	1 Feb., 1939/1 Aug., 1958	9,677 8 8	,,	40 Debentures of equal value covering interest and principal due half-
Moree District	33	4 July, 1939	1,125 0 0	100 0 0	41	4 Jan., 1940/4 July, 1959	1,032 15 1	,,	yearly. Loan repayable by 40 equal half-yearly instalments of interest and
Mudgee District	39 ······	5 March, 1936 16 August, 1937	$\begin{array}{cccccccccccccccccccccccccccccccccccc$	$\begin{array}{cccc} 100 & 0 & 0 \\ 100 & 0 & 0 \end{array}$	33 41	5 Sept., 1936/5 Mar., 1956 16 Feb., 1938/16 Aug.,	$\begin{array}{cccccccccccccccccccccccccccccccccccc$	53 *** 53 ***	principal,
Narrabri District		1 August, 1941	60,000 0 0	100 0 0	43	1957. 1 Mar., 1943/1 Sept., 1962	36,900 0 0		40 Debentures of equal value covering interest and principal, due
Narrandera District	33	23 Mar., 1937, to 23 Mar.,	13,800 0 0	100 0 0	41	23 Sept., 1938/23 Mar.,	11,883 3 8		half-yearly. £36,900 only advanced to 30 June, 1942. Loan repayable by 40 equal half-yearly instalments of interest and
		1938. 23 Nov., 1938, to 22 April,	5,700 0 0	100 0 0	41	23 Oct., 1939/23 April,	5,118 17 2	,,,,,,,,,,,,,,,,,,,,,,,,,,,,,,,,,,,,,,,	principal.
Newcastle	······	1939. 12 August, 1940 12 Mar. to 6 Aug., 1937	$5,500 \ 0 \ 0$ $15,000 \ 0 \ 0$	$\begin{array}{cccccccccccccccccccccccccccccccccccc$	41 41	1959. 13 Feb., 1946/13 Aug., 1965 6 Feb., 1938/6 Aug.,	$5,500 \ 0 \ 0$ 12,630 11 0	,,	» » »
Carried forward						1957.	625,098 16 6	***	** ** **
Carried forward							480,856 9 3		

Guaranteed by the Government of the State of New South Wales, and outstanding as at 30th June, 1942-continued.

			Part	culars of Loans	s.	Mark Street Bark			
Borrower.	Place of Issue.	Dates of Issue.	Amount of Issue.	Price of Issue, per cent.	Rate of Interest.	Dates of Maturity.	Amount Outstanding as at 30th June, 1942.	Authority for Guarantee.	Remarks.
Brought forward			£ s. d.	£ s. d.	per cent.		£ s. d. 480,856 9 3		
Hospitals—continued. Brought forward						*****	625,098 16 6		
Newcastle	Sydney	8 April, 1938, to 15 April,	30,000 0 0	100 0 0	41	1 April, 1939/1 Oct.,	26,393 0 2	Public Hospitals	40 Debentures of equal value covering interest and principal due half-
33 33 ·····		1939. 11 May, 1942	20,000 0 0	100 0 0	37	1958. 11 Nov., 1942/11 May, 1952	15,000 0 0	Act, 1929-40.	yearly. Loan repayable by 19 equal half-yearly instalments of interest and princi- pal on a 20 years repayment basis and one final instalment of balance
Parkes District	,,	14 Jan. to 6 June, 1942	2,000 0 0	100 0 0	4	14 July, 1942/14 Jan., 1952	2,000 0 0	33 ***	£15,000 only advanced to 30 June, 1942. Loan repayable by 20 equal half-yearly instalments of interest and princi-
Parramatta District	,,		84,000 0 0	100 0 0	41		77,000 0 0	,,,	pal. Loan repayable by 40 equal half-yearly instalments of interest and princi-
Peak Hill and District	,,	22 July, 1938	3,500 0 0	100 0 0	41	1 Jan., 1939/1 July,	3,079 3 5	» ···	pal. £77,000 only advanced to 30 June, 1942. 40 Debentures of equal value covering interest and principal due half-
Prince Albert Memorial, Tenterfield.		24 Nov., 1936, to 21 Oct.,	5,803 0 0	100 0 0	41	1958. 21 April, 1938/21 Oct.,	4,886 6 10	,,	yearly. Loan repayable by 40 equal half-yearly instalments of interest and
Quirindi District	******	1937. 1 May to 1 Oct., 1936	2,747 0 0	100 0 0	4	1957. 1 April, 1937/1 Oct.,	2,193 11 9	,,	principal.
Rachael Forster, for Women.		25 July, 1940	140,000 0 0	100 0 0	$4\frac{1}{2}$	1956. 25 July, 1942/25 Jan., 1962	123,282 12 1	,,	Loan repayable by 40 equal half-yearly instalments of interest and
Royal Alexandra, for Children.	,,	1 Dec., 1935, to 1 Mar.,	10,750 0 0	100 0 0	31	1 Sept., 1936/1 Mar.,	8,314 15 9		principal. ±123,282–128. 1d. advanced to 30th June, 1942. Loan repayable by 40 equal half-yearly instalments of interest and
,,	33	1936. 13 May to 30 Nov., 1938	75,000 0 0	100 0 0	41	1956. 1 June, 1939/1 Dec.,	65,982 10 4		principal. 40 Debentures of equal value covering interest and principal due half-
33	» ·····	1 Nov., 1939 to 11 June, 1940.	96,000 0 0	100 0 0	31	1958. 1 May, 1940/1 Nov., 1959	71,400 18 3		yearly. Loan to be repaid by 40 equal half-yearly instalments of interest and principal. Interest subject to variation within limit of rate of $5\frac{1}{2}$ per cent. per annum in accordance with increase or decrease of rate paid by
Royal North Shore, of Sydney.	,,	3 December, 1936	60,000 0 0	100 0 0	41	3 June, 1937/3 Dec., 1956.	49,354 1 9	33 ••••	Commonwealth Savings Bank of Australia to depositors. Loan repayable by 40 equal half-yearly instalments of interest and
33	33	3 March, 1942	15,000 0 0	100 0 0	37	3 Sept., 1942/3 Mar., 1952	15,000 0 0	yy	principal. Loan repayable by 19 half-yearly instalments on a 20 years repayment
Royal Prince Alfred	,,	1 April, 1935, to 27 Aug., 1936.	135,000 0 0	100 0 0	37	1 April, 1937/1 Oct.,	115,015 10 5		Loan repayable by 50 equal half-yearly instalments of interest and
,,	,,	20 May, 1936	25,000 0 0	100 0 0	37	1961. 20 Nov., 1936/20 May,	19,392 18 10	,,	principal. Loan repayable by 40 equal half-yearly instalments of interest and
,,	,,	15 September, 1936	13,000 0 0	100 0 0	4	1956. 15 Mar., 1937/15 Sept.,	10,380 19 10	··· ·	principal.
"	33	20 Mar. to 30 June, 1941	318,000 0 0	100 0 0	31	1956. 30 April, 1940/30 April, 1961.	310,041 7 1	,,	£100,000 to be repaid by 39 equal half-yearly instalments of £3,422 0s. 1d., commencing 30th April, 1940, and a final instalment of £55,529 15s. 9d. on 31st October, 1959, covering interest and principal. £100,000 to be repaid by 39 equal half-yearly instalments of £3,422 0s. 1d. commencing 31st October, 1940, and a final instalment of £55,529 15s. 9d. on 30th April, 1960, covering interest and principal. £118,000 to be repaid by 39 equal half-yearly instalments of £4,037 19s. 3d., commencing 31st October, 1941, and a final instalment of £65,528 0s. 7d. on 30th April, 1961, covering interest and principal. £314,430 only advanced to 30th June, 1942. Interest rate
		13 June to 27 Oct., 1939	7.000 0 0	100 0 0	41	12 Dec 1020/12 L	0.070.11.11		subject to variation within limit of $5\frac{1}{2}$ per cent. per annum, in accordance with increase or decrease of rate paid by Commonwealth Savings Bank of Australia to denositors.
"	y y				41	13 Dec., 1939/13 June, 1944.	2,256 11 11		Loan repayable by 10 equal half-yearly instalments of interest and principal.
yy ······	55	1 May, 1942	6,000 0 0	100 0 0	37	1 Nov., 1942/1 May, 1952	2,500 0 0	3) ***	Loan repayable by 19 equal half-yearly instalments of interest and princi- pal on a 20 years repayment basis and one final instalment of balance. £2,500 only advanced to 30 June, 1942.
,,	,,	29 June, 1942	35,000 0 0	100 0 0	37	29 Dec., 1942/29 June, 1952	35,000 0 0	,,	Loan repayable by 19 equal half-yearly instalments of interest and princi-
Carried forward	••••••	••••••			•••••	••••••	1,583,573 4 11		pal on a 20 years repayment basis and one final instalment of balance.
Carried forward							480,856 9 3		

Guaranteed by the Government of the State of New South Wales, and outstanding as at 30th June, 1942-continued.

		and the second	Partice	ilars of Loans.				4	
Borrower.	Place of Issue.	Dates of Issue.	Amount of Issue.	Price of Issue, per cent.	Rate of Interest.	Dates of Maturity.	Amount Outstanding as at 30th June, 1942.	Authority for Guarantee.	Remarks.
Brought forward			£ s. d.	£ s. d.	per cent.		£ s. d. 480,856 9 3		where the second start speed that a second start the second start speed to a s
Hospitals-continued.					2035-2		1,583,573 4 11		
Brought forward		*************************				- 0-1 1000/1 Amil		Public Hospitals Act.	Loan repayable by 40 equal half-yearly instalments of interest and
Royal South Sydney	Jydney	1 January to 1 April, 1936	4,449 0 0	100 0 0	31	1 Oct., 1936/1 April, 1956.		1929–40.	principal.
n		5 January, 1937	6,000 0 0	100 0 0	41	5 July, 1937/5 Jan., 1957.			Japan and a second s
» + ····	,, ,,,,,,	5 February, 1938	2,300 0 0	100 0 0	41	5 Aug., 1938/5 Feb., 1958.		,,	to be the second
Ryde District Soldiers' Memorial.	33	13 August, 1936	9,000 0 0	100 0 0	4 15	13 Feb., 1937/13 Aug., 1956.		" …	been must a down the space of the hyperbolic the following, or further that
,, ····	,,	5 October, 1937	14,000 0 0	100 0 0	4월	5 April, 1938/5 Oct., 1957.		11 II	Loan repayable by 10 equal half-yearly instalments of £190 17s. 9d.,
Royal 20 alla Succession	• · ·····	31 December, 1937	5,000 0 0 2,000 0 0	100 0 0 1 100 0 0	412 TT	30 June, 1938/30 Dec., 1947.	4,321 4 8	»	commencing 30th June, 1938, and a final instalment of £3,238 58. on 30th December, 1947, covering interest and principal.
St. George District		17 Oct., 1935/15 June,	15,000 0 0	100 0 0	33	31 Dec., 1936/30 June 1956.			Loan repayable by 40 equal nalf-yearly instalments of interest and principal.
"	,,	1936. 22 May, 1936	2,500 0 0	100 0 0	4 11	22 Nov., 1936/22 May, 1956.	1,944 17 8	»» · · · ·	In bare drawn is a quer come service interest and in decinal date had
Allowed "In Same (a	,,	11 March, 1937	12,628 0 0	100 0 0	41	11 Sept., 1937/11 Mar. 1957.	10,387 7 10	····	- brown were also as a party holds, real methods and a futures were
St. Joseph's (Auburn)		29 June, 1937	8,000 0 0	100 0 0	4	29 Dec., 1937/29 June	6,549 15 .2		a how report on a speak rod by the survey and
St. Vincent's (Darling-		29 July, 1937, to 1 Mar.,	100,000 0 0	100 0 0	4	1957. 1 Sept., 1938/1 Mar.	85,790 5 2	33	1) 15 ¹⁰
hursi).	,,	1938. 21 April, 1939, to 21 June,	150,000 0 0	100 0 0	4월	1958. 30 Dec., 1940/30 June	142,785 5 0		40 Debentures of equal value covering interest and principal due half- yearly.
Scott Memorial, Scone	,,	1940. 12 April, 1937		100 0 0	41	1960. 12 Oct., 1937/12 April	750 11 11	13 PT TT	Loan repayable by 40 equal half-yearly instalments of interest and principal.
Parta matin Denriel		1 November, 1938	5,800 0 0	100 0 0	41	1957. 1 May, 1939/1 Nov.	, 5,102 12 11	,,	principal.
Tamwetth: Base		20 April, 1938	435 0 0	100 0 0	41	1958. 20 Oct., 1938/20 April	. 383 18 4		and the rest of the second of the second sec
Tunine cui Inicia		30 December, 1939		100 0 0	41	1958. 30 June, 1940/30 Dec.	, 17,992 12 6	,,	Loan repayable by 30 equal half-yearly instalments of principal and interest. £20,000 only advanced to 30th June, 1942.
" Temora and District	1111	29 Oct., 1938, to 1 July	Submitte in The	100 0 0	41	1954. 1 Dec., 1939/1 June	, 37,717 17 10	N &	40 Debentures of equal value covering interest and principal due nan-
Tumbarumba District	» ·····	1939. 19 May, 1942		100 0 0	37	1959. 19 May, 1943/19 May 1952.	, 1,600 0 0		yearly. Loan repayable by 19 equal half-yearly instalments of interest and principal on a 20 years' repayment basis and a final instalment of balance. £1,600 only advanced to 30th June, 1942.
Tumut and District	,,	15 July, 1938	. 2,700 0 0	100 0 0	41/2	15 Jan., 1939/15 July	, 2,382 18 7	33 ***	Loan repayable by 40 equal half-yearly instalments of interest and principal.
Tweed District, Mur-	,,	7 Nov., 1938, to 7 June	and the second se	100 0 0	41	1958. 7 Dec., 1939/7 June	e, 18,318 17 4	,, ,, ,,,	
willumbah.		1939. 28 Nov., 1939, to 1 Feb.		100 0 0	41	1959. 1 Aug., 1940/1 Feb	., 4,675 14 3		33 33 33
United Dental, of Sydney		1940. 11 May to 8 Dec., 1938		100 0 0	41	1960. 1 Sept., 1939/1 Mar	., 66,006 6 8		40 Debentures of equal value covering interest and principal due half-
Wagga Wagga Base	A DOLEN, 191	23 October, 1936	A number 1 hour	100 0 0	41	1959. 23 April, 1937/23 Oc	t. 2,055 13 7		Loan repayable by 40 equal half-yearly instalments of interest and
and the second		14 September, 1938		100 0 0	41	1956. 1 Jan., 1939/1 Jul	7, 2,551 6 7		40 Debentures of equal value covering interest and principal due half-
Walgett District		19 November, 1935		100 0 0	34	1958. 19 May, 1936/19 Nov	. 2,632 14 10)	yearly. Loan repayable by 40 equal half-yearly instalments of interest and principal.
Carried forward						1955.	2,038,819 9 1	Secondaria and and	bundhar.
Carried forward	1 . 1 Haven	for the loss of the co	dy comment	11. III. 8		A	480,856 9 5	3	

Guaranteed by the Government of the State of New South Wales, and outstanding as at 30th June, 1942-continued.

		A MARINE MARINE	Part	ticulars of Loan	18.				
Borrower,	Place of Issue.	Dates of Issue.	Amount of Issue.	Price of Issue, per cent.	Rate of Interest.	Dates of Maturity.	Amount Outstanding as at 30th June, 1942.	Authority for Guarantee.	Remarks.
Brought forward			£ s. d.	£ s. d.	per cent.		£ s. d. 480,856 9 3		
Hospitals-continued.									
Brought forward		•••••					2,038,819 9 1		
Walgett District	Sydney	28 May, 1936	1,000 0 0	100 0 0	4	28 Nov., 1936/28 May,		Public Hospitals Act,	Loan renerable by (0 equal helf merely last loss to f the
Wallsend District	,,	24 Aug., 1938, to 1 Jan.,		100 0 0	41	1956.		1929-40.	principal.
Warren District	Warren	1939. 11 April to 15 July, 1938	1,850 0 0	100 0 0		1 July, 1939/1 Jan., 1959. 11 Oct., 1938	1,482 0 0	33 ***	40 Debentures of equal value covering interest and principal due h yearly.
Wee Waa District		22 July to 1 Nov., 1938		100 0 0	41	1 Feb., 1939/1 Aug.,	2,287 7 11	33	than £185 per annum.
Wellington District	,,	1 March to 1 June, 1939	700 0 0	100 0 0	41	1958. 1 Dec., 1939/1 June,	630 6 9	,,	40 Debentures of equal value covering interest and principal due his yearly.
Western Suburbs		14 Sept., 1936, to 14 Aug.,	17,000 0 0	100 0 0	4	1959. 14 Feb., 1938/14 Aug.,	14,254 11 8	,, ,, ,, ,, ,, ,, ,, ,, ,, ,, ,, ,, ,,	Loan repayable by 40 equal half-yearly instalments of interest a principal.
j) ·····	,,	1937. 1 December, 1938	5,000 0 0	100 0 0	41	1957. 1 May, 1939/1 Nov.,	4,398 16 7	"" "	33 33 10 To 1
Wilcannia and District	,,	15 August, 1939	1,500 0 0	100 0 0	41	1958. 15 Feb., 1940/15 Aug.,	and the second second second	,,	40 Debentures of equal value covering interest and principal due h yearly.
Wollongong District	,,	16 June to 1 July, 1938		100 0 0	41	19 1959. 1 Dec., 1938/1 June,			Loan repayable by 40 equal half-yearly instalments of interest a principal.
,,		11 June, 1941		100 0 0	43	1 Dec., 1938/1 Jule, 1958. 1 Nov., 1942/1 May,	9,472 1 11	", …	40 Debentures of equal value covering interest and principal due 1 yearly.
Yass District	,,	31 August, 1938		100 0 0	41	1962.	38,000 0 0	,,	vearly.
Young District	,,	1 Mar. to 2 Aug., 1938		100 0 0	41	28 Feb., 1939/31 Aug., 1958.	2,199 8 5		Loan repayable by 40 equal half-yearly instalments of interest a principal.
20119 200000 10000	"	1 mar. to 2 mag., 1000	17,500 0 0	100 0 0	42	1 Feb., 1939/1 Aug., 1958.	15,395 18 5	ıı ···	"
	122					£	2,139,422 10 5		
Hunter District Water Board.	,,	15 Feb. to 15 May, 1939	800,000 0 0	98 0 0	41	14 February, 1951	800,000 0 0	Hunter District Water, Sewerage and Drainage Act, No.	
	» ·····	30 Nov., 1939, to 16 Jan., 1940.	150,000 0 0	100 0 0	41	1 February, 1950	150,000 0 0	11, 1938. " …	
» ····	» ·····	6 March to 1 April, 1940	300,000 0 0	99 0 0	4 <u>3</u>	1 March, 1950	300,000 0 0	,,	
	,,	15 May to 16 May, 1940	200,000 0 0	100 0 0	43	15 April, 1950	200,000 0 0		
»» (****	,,	2 October, 1940, to 15 November, 1940.	500,000 0 0	99 0 0	4	15 October, 1950	500,000 0 0		
,, ,, ,, ,, ,, ,, ,, ,, ,, ,, ,, ,, ,,	»» ••••••	19 February, 1941	500,000 0 0	100 0 0	£3/18/9	15 March, 1951	500,000 0 0	,, ···	
,,	,, ·····	16 Feb. to 16 June, 1942	500,000 0 0	100 0 0	35	15 February. 1957	500,000 0 0		
						£	2,950,000 0 0		
Metropolitan Water Sewerage and Drainage Board.	,,	July, 1928	1,000,000 0 0	100 0 0	53	1 Mar., 1947/1 Sept., 1949.		Metropolitan Water, Sewerage and Drainage Act, No.	Interest rate subject to a reduction of 221 per cent. under Inte Reduction Act, No. 44, 1931.
» ····	,,	July, 1929	1,500,000 0 0	99 10 0	51	15 October, 1944	1,478,900 0 0	50, 1924.	
19	Melbourne	January, 1930	850,000 0 0	99 10 0	61	15 April, 1950	850,000 0 0		11 11
Carried forward							3,328,900 0 0		"
Carried forward							5,570,278 19 8		

Guaranteed by the Government of the State of New South Wales, and Outstanding as at 30th June, 1942-continued.

		-	Parti	culars of Loans	3.		Turitor new M		
Borrower.	Place of Issue.	Dates of Issue.	Amount of Issue.	Price of Issue, per cent.	Rate of Interest.	Dates of Maturity.	Amount Outstanding as at 30th June, 1942.	Authority for Guarantee.	Remarks.
Brought forward			£ s. d.	£ s. d.	per cent.		£ s. d. 5,570,278 19 8		
Brought forward							3,328,900 0 0		
Metropolitan Water, Sewerage and Drainage Board—continued. """"""""""""""""""""""""""""""""""""	New York Sydney """"""""""""""""""""""""""""""""	April, 1930 March, 1931 August, 1932 December, 1932 May, 1933 May, 1933 May, 1933 May, 1933 November, 1933 April, 1934 July, 1935 March, 1936 March, 1936 July, 1936 August, 1936 July, 1936 July, 1938 June, 1938 June, 1938 January, 1939 August, 1939 August, 1939 October, 1940 October, 1940 December	$\begin{array}{c}(\$7,500,000)\\ \hline 50,000 & 0 & 0\\ 100,000 & 0 & 0\\ 1,200,000 & 0 & 0\\ 500,000 & 0 & 0\\ 500,000 & 0 & 0\\ 2,500,000 & 0 & 0\\ 1,000,000 & 0 & 0\\ 1,000,000 & 0 & 0\\ 0 & 0\\ 1,000,000 & 0 & 0\\ 1,000,000 & 0 & 0\\ 1,375,000 & 0 & 0\\ 2,000,000 & 0 & 0\\ 1,375,000 & 0 & 0\\ 1,375,000 & 0 & 0\\ 1,375,000 & 0 & 0\\ 1,375,000 & 0 & 0\\ 1,375,000 & 0 & 0\\ 1,000,000 & 0 & 0\\ 1,000,000 & 0 & 0\\ 1,000,000 & 0 & 0\\ 1,500,000 & 0 & 0\\ 1,500,000 & 0 & 0\\ 0,000,000 & 0\\ 0,000,000,000 & 0\\ 0,000,000,000 & 0\\ 0,000,000,000,000 & 0\\ 0,000,000,000,000 & $	$\begin{array}{cccccccccccccccccccccccccccccccccccc$	5 5 5 5 4 4 4 4 4 4 4 4 4 4 4 4 4	1 April, 1950 4 March, 1951 21 September, 1947 1 January, 1948 1 January, 1953 1 November, 1956 9 April, 1946 2 July, 1943 1 March, 1951 3 July, 1951 3 July, 1951 1 March, 1951 3 July, 1953 1 March, 1949 1 November, 1957 1 February, 1953 1 July, 1953 1 February, 1953 1 February, 1952 1 February, 1952 1 February, 1954 1 November, 1954 1 November, 1954	(\$6,643,000) 50,000 0 0 100,000 0 0	Metropolitan Water, Sewerage and Drain- age Act No. 50, 1924. """"""""""""""""""""""""""""""""""""	Interest rate subject to a reduction of 22½ per cent. under Interest Reduction Act, No. 44, 1931.
Rural Bank of New	33 ······ 33 ······	December, 1941 December, 1941 April, 1942	$\begin{array}{cccccccccccccccccccccccccccccccccccc$	$\begin{array}{cccccccccccccccccccccccccccccccccccc$	318 318 35	1 January, 1956 1 June, 1955 1 June, 1955 £	$\begin{array}{cccccccccccccccccccccccccccccccccccc$,, ,, ,, Government Savings	Issue by Advances to Settlers Board transferred from Treasury 1st
South Wales. ,, Rural Bank Department	y	15 Desember 1001		100 0 0	3	30 Nov., 1936/31 May, 1956	6,124,171 2 5	Bank Act No. 48, 1906.	January, 1907. Interest subject to variation in accordance with variation of rate paid by Commonwealth Savings Bank of Australia to depositors. Loan repayable by 40 equal half-yearly payments.
" Carried forward Carried forward	" ······ "	15 December, 1931 31 October, 1933		100 0 0 100 0 0	3 4 	30 Nov., 1936/31 May, 1956 31 October, 1943	$\begin{array}{rrrrrrrrrrrrrrrrrrrrrrrrrrrrrrrrrrrr$	Government Savings Bank Act No. 48, 1906.	» » » » »
	- 1					.1			

Guaranteed by the Government of the State of New South Wales, and Outstanding as at 30th June, 1942-continued.

			Part	iculars of Loa	ns.	-			
Borrower.	Place of Issue.	Dates of Issue.	Amount of Issue.	Price of Issue, per cent.	Rate of Interest.	Dates of Maturity.	Amount Outstanding as at 30th June, 1942.	Authority for Guarantee.	Remarks.
Brought forward			£ s. d.	£ s. d.	per cent.		£ s. d. 32,629,535 14 8		
Rural Bank of New South Wales—contd.									
Brought forward							10,053,328 12 1		
Rural Bank Department —contd.	Sydney	30 Nov., 1936 and 31 May, 1937.	600,000 0 0	100 0 0	33	31 May, 1937/30 Nov., 1956	435,000 0 0	Government Savings Bank Act No. 48, 1906.	Interest subject to variation, within limit of rate of 5 per cent. per annum, in accordance with variation of rate paid by Commonwealth Savings Bank of Australia to depositors. Loan repayable by 40 equal half- yearly payments.
,,	,,	30 Nov., 1937, and 31 May,	600,000 0 0	100 0 0	31	31 May, 1938/30 Nov., 1957	465,000 0 0	39 ***	33 33 33
,,	,,	1938. 30 Nov., 1938, and 31 May, 1939.	600,000 0 0	100 0 0	3 1	31 May, 1939/30 Nov., 1958	495,000 0 0	33 · · · ·	Interest subject to variation, within limit of rate of 5½ per cent. per annum, in accordance with variation of rate paid by Commonwealth Savings Bank of Australia to depositors. Loan repayable by 40 equal half-yearly payments.
23 *** 29 ***	,,,	30 Nov, 1939 and 31 May, 1940. 6 Dec., 1939, to 15 April, 1940.	638,000 0 0 250,000 0 0	$\begin{array}{cccccccccccccccccccccccccccccccccccc$	3 1 41	31 May, 1940/30 Nov., 1959 15 May, 1940/6 Dec., 1954	558,250 0 0 50,000 0 0	23 ···· 23 ····	Repayable, on giving three month's notice, by amounts equal to one-fifth of total loan, in any one year. Free of State Income Tax.
,,	, , ,	30 Nov., 1940 to 31 May, 1941.	638,000 0 0	100 0 0	3	31 May, 1941/30 Nov., 1960	590,150 0 0	.,	Interest subject to variation within limit of rate of 5½ per cent. per annum, in accordance with variation of rate paid by Commonwealth Savings Bank of Australia to depositors. Loan repayable by 40 equal half- yearly payments.
**********	yy	30 Nov., 1941, to 31 May, 1942.	600,000 0 0	100 0 0	3	31 May, 1942/30 Nov., 1961		Government Savings Bank Act No. 48, 1906, and No. 13, 1913.	33 33 33
Advances for Homes Department.	»» ·····	26 March, 1929	925,000 0 0	100 0 0	33	30 April, 1954	528,784 7 3	Government Savings Bank Act No. 48, 1906.	Interest rate subject to variation.
,,,,,,,,,,,,,,,,,,,,,,,,,,,,,,,,,,,,,,,	33 ·····	15 December, 1931	10,262,723 16 11	100 0 0	3	30 Nov., 1936/31 May, 1956	6,063,873 3 4		Interest subject to variation in accordance with variation of rate paid by Commonwealth Savings Bank of Australia to depositors. Loan repayable by 40 equal half-yearly payments.
	»» ••••••	31 October, 1933	100,000 0 0	100 0 0	37	31 October, 1943	100,000 0 0		
99 *** 99 ***	,,, ,,	30 April, 1984 30 June and 31 Dec., 1935	1,511,780 0 0 500,000 0 0	$\begin{array}{cccc} 100 & 0 & 0 \\ 100 & 0 & 0 \end{array}$	38 38 38	30 April, 1949 30 June, 1945	$\begin{array}{cccccccccccccccccccccccccccccccccccc$	33 ···· 33 ····	Interest subject to variation in accordance with variation of rate paid by Commonwealth Savings Bank of Australia to depositors.
» ····	, ,	30 June, 1936	500,000 0 0	100 0 0	3	31 Dec., 1936/30 June, 1956	350,000 0 0	39 ***	Interest subject to variation in accordance with variation of rate paid by Commonwealth Savings Bank of Australia to depositors. Loan repayable by 40 equal half-yearly payments.
»» ····	» ·····	30 Nov., 1936 and 31 May, 1937.	400,000 0 0	100 0 0	33	31 May, 1937/30 Nov., 1956	290,000 0 0	23 ***	Interest subject to variation within limit of rate of 5 per cent. per annum in accordance with variation of rate paid by Commonwealth Savings Bank of Australia to depositors. Loan repayable by 40 equal half- yearly payments.
33 ***	,,	30 Nov., 1937 and 31 May, 1938.	400,000 0 0	100 0 0	31	31 May, 1938/30 Nov., 1957	310,000 0 0	***	37 39 39
,,	» ·····	1938. 30 Nov., 1938 and 31 May, 1939.	400,000 0 0	100 0 0	31	31 May, 1939/30 Nov., 1958	330,000 0 0		Interest subject to variation within limit of rate of 51 per cent per annum in accordance with variation of rate paid by Commonwealth Savings Bank of Australia to depositors. Loan repayable by 40 equal half- yearly payments.
	,,	30 Nov., 1939 and 31 May, 1940.	432,000 0 0	100 0 0	31	31 May, 1940/30 Nov., 1959	378,000 0 0	,,,,,,,,,,,,,,,,,,,,,,,,,,,,,,,,,,,,,,,	327 23 23
Carried forward							23,594,166 2 8		
Carried forward					1		32,629,535 14 8		

Guaranteed by the Government of the State of New South Wales, and Outstanding as at 30th June, 1942-continued.

			Part	ticulars of Loa	ns.				A literative second second and when the second second
Borrower.	Place of Issue.	Dates of Issue	Amount of Issue.	Price of Issue, per cent.	Rate of Interest.	Dates of Maturity.	Amount Outstanding as at 30th June, 1942.	Authority for Guarantee.	Remarks.
Brought forward Rural Bank of New South Wales—cont'd.			£ s. d.	£ s. d.	per cent.		f s . d. 32,629,535 14 8		
Brought forward Advances for Homes Department.	Sydney	30 Nov., 1940 and 31 May, 1941.	432,000 0 0	100 0 0	3	31 May, 1941/30 Nov., 1960	23,594,166 2 8 399,600 0 0	Government Savings Bank Act, No. 48, 1906.	Interest subject to variation within limit of rate of 5½ per cent per annum in accordance with variation of rate paid by Commonwealth Savings Bank of Australia to depositors. Loan repayable by 40 equal half- yearly payments.
33 33 33	33 •••• 33 •••• 33 ••••••	30 September, 1940 30 June, 1941 30 Nov., 1941, to 31 May, 1942.	200,000 0 0	$\begin{array}{ccccccc} 100 & 0 & 0 \\ 100 & 0 & 0 \\ 100 & 0 & 0 \end{array}$	4 33 3 3	30 September, 1945 30 June, 1951 31 May, 1942/30 Nov., 1961	80,000 0 0 200,000 0 0 390,000 0 0	"" Government Savings Bank Act No. 48, 1906, and No. 13, 1913.	Free of State Income Tax. Interest subject to variation within limit of 51 per cent. per annum in accordance with variation of rate paid by Commonwealth Savings Bank of Australia to depositors. Loan repayable by 40 equal half- yearly payments.
1. The second succession of the						£	24,663,766 2 8		
Northern Riverina County Council.		13 June, 1940	90,000 0 0	100 0 0	41	13 June, 1941/13 June, 1985.	89,495 8 10	Local Government (Amendment) Act, No. 33, 1939.	£90,000 and capitalised interest to 13 Jan., 1941, repayable by 89 equal half-yearly instalments of interest and principal.
» ···	33	9 January, 1941	87,000 0 0	100 0 0	41	15 Jan., 1942/15 Jan., 1951	87,719 19 10	MU. 55, 1959.	£87,000 and capitalised interest to 15 July, 1941, repayable by 19 equal half-yearly instalments of £2,169 0s. 1d. and a final instalment of £79,973 10s. 10d.
37 ***	ss	8 April, 1942	3,500 0 0	100 0 0	37	8 Oct., 1942/8 April, 1952	3,500 0 0	,,	Loan repayable by 20 equal half-yearly instalments covering interest and principal.
>> ***	,,	8 April, 1942	1,000 0 0	100 0 0	37	8 Oct., 1942/8 April, 1947	- 1,000 0 0		Loan repayable by 10 equal half-yearly instalments covering interest and principal.
33	" …	4 May, 1942	8,500 0 0	100 0 0	37	4 Nov., 1942/4 May, 1952 £	$\begin{array}{c ccccccccccccccccccccccccccccccccccc$,,	Loan repayable by 20 equal half-yearly instalments of £200 6s. 0d; first instalment due 4th November, 1942, and a final instalment on 4th May, 1952, of £7,640 0s. 6d.
Nyngan Municipal Council.	»	30 July, 1940	37,000 0 0	100 0 0	41	30 Jan., 1941/30 July, 1960	36,601 8 3	Local Government (Amendment) Acts Nos. 33, 1939 and 14, 1940.	Loan repayable by 40 equal half-yearly instalments of £962 8s. 4d. covering interest and principal and a final instalment of the balance of principal then outstanding.
Southern Riverina County Council.	" …	7 November, 1940, to 7 March, 1941.	92,000 0 0	100 0 0	41	7 Nov., 1941/7 Nov., 1950	92,456 3 3	Local Government (Amendment) Act No. 33, 1939.	£92,000 and capitalised interest repayable by 19 equal half-yearly instalments of interest and principal and a final instalment of the balance of principal then outstanding.
" …	,,	25 Nov., 1941, to 25 April, 1942.	60,000 0 0	100 0 0	37	25 Nov., 1942/25 May, 1952 £	$\begin{array}{rrrrrrrrrrrrrrrrrrrrrrrrrrrrrrrrrrrr$		£60,000 and capitalised interest repayable by 19 equal half-yearly instalments of interest and principal and a final instalment of the balance of principal then outstanding.
Shire of Sutherland	London	29 October, 1925	225,000 0 0	98 10 0	51	6 November, 1947	225,000 0 0	George's River Bridge (Guarantee) Act	Half-yearly Sinking Fund of £2,984 0s. 9d. established, increased to £4,610 to cover also £80,000 loan. Face value of investments, includ-
19	» ···	20 June, 1928	80,000 0 0	98 10 0	51	6 November, 1947	80,000 0 0	No. 7, 1925. George's River Bridge (Further Guarantee)	ing sinking fund on £80.000 loan, as at 30th June, 1942, £172,572 16s. 6d. Half-yearly sinking fund of £1,060 19s. 10d. established—see above.
						£	305,000 0 0	Act No. 11, 1928.	
Wilcannia Municipal Council.	Sydney	6 February, 1942	1,250 0 0	100 0 0	37	6 August 1942/6 Feb., 1957	1,250 0 0	Local Government Act, 1919.	Loan repayable by 30 equal half-yearly instalments, covering interest and principal.
		TOTAL CONTIN	GENT LIABILT	TY OF GOVI	ERNMENT	as at 30th June 1942£	57,979,503 0 0		

M. K. WEIR,

Under Secretary and Comptroller of Accounts.

The Treasury, New South Wales, Sydney, 11th August, 1942.

CONSOLIDATED REVENUE FUND-FUNCTIONAL CLASSIFICATION.

SUMMARY of Expenditure for the Years 1936-37, 1937-38, 1938-39, 1939-40, 1940-41 and 1941-42 classified according to Principal Functions.

Section.	Expenditure, 1936–37.	Expenditure, 1937–38.	Expenditure 1938-39.	Expenditure, 1939–40.	Expenditure, 1940–41.	Expenditure, 1941–42.
	£	£	£	£	£	£
A. LEGISLATURE AND GENERAL ADMINISTRA- TION	8,421,713	8,261,102	9,290,035	, 7,552,987	7,460,379	9,316,964
B. MAINTENANCE OF LAW, ORDER AND Public Safety	2,552,723	2,747,601	2,788,494	2,908,139	2,894,095	3,943,092
C. REGULATION OF TRADE AND INDUSTRY	90,636	107,144	114,245	116,277	112,440	117,563
D. Education	4,392,728	5,051,547	5,364,801	5,372,953	5,537,410	5,808,400
E. Encouragement of Science, Art and Research	86,764	71,287	73,624	70,995	72,423	74,828
F. Promotion of Public Health and Recreation	2,031,813	2,276,957	2,330,917	2,591,666	2,636,720	2,967,279
G. Social Amelioration	5,306,685	6,228,861	5,629,765	401,907	403,233	2,542,723
H. WAR OBLIGATIONS	75,682	90,772	73,945	72,482	258,564	408,692
I. DEVELOPMENT AND MAINTENANCE OF STATE RESOURCES	*2,747,892	*2,938,939	*3,288,413	*3,335,496	*3,538,151	4,755,268
J. LOCAL GOVERNMENT	*230,274	*277,038	*363,032	*307,790	*253,246	700,157
Totals £	25,936,910	28,051,248	29,317,321	22,730,692	23,166,661	30,634,966

(Full details provided on pages 234 to 236)

* Administration of Public Works and Local Government Departments amalgamated from 1st July, 1936, and separated as from 1st July, 1941.

M. K. WEIR,

Under Secretary and Comptroller of Accounts.

The Treasury, New South Wales, Sydney, 11th August, 1942. H. T. THOMPSON, Accountant.

CONSOLIDATED REVENUE FUND.

 $\mathbf{234}$

CLASSIFICATION of Expenditure for the Years 1936-37, 1937-38, 1938-39, 1939-40, 1940-41 and 1941-42 according to Principal Functions.

Functional Heading.	Expenditure. 1936-1937.	Expenditure 1937-1938.	Expenditure, 1938-39.	Expenditure, 1939-40.	Expenditure, 1940-41.	Expenditure 1941-42.
A. LEGISLATURE AND GENERAL ADMINIS-						
TRATION :	£	£	£	£	£	£
(1) Legislature— (a) Governor (b) Legislative Council	$15,163 \\ 14,147$	28,195 14,133	14,856 15,905	$12,749 \\ 15,569$	13,404	10,966
(c) Legislative Assembly	98,530 32,258	$ 103,544 \\ 44,799 $	13,503 124,610 42,454	15,509 129,619 40,254	$\begin{array}{r} 15,000 \\ 124,370 \\ 39,183 \end{array}$	$\begin{array}{r}15,351\\123,756\\41,042\end{array}$
Total Legislature£	160,098	190,671	197,825	198,191	191,957	191,115
(2) Financial Administration—(a) Departmental	303,418	328,707	351,013	279,022	274,362	407,603
(b) Interest	5,084,521 1,199,725	5,113,293 746,012 688,921	5,606,085 1,403,294 654,887	$\begin{array}{r} 4,172,308\\ 1,042,785\\ 812,954\end{array}$	$\begin{array}{r} 211,502\\ 4,292,967\\ 740,560\\ 833,249\end{array}$	5,681,481 1,030,144 868,362
Total Financial Administration£		6,876,933	8,015,279	6,307,069	6,141,138	7,987,590
(3) Electoral	8,626	43,395	4,978	10,725	48,517	6,548
included)	972,811	1,150,103	1,072,003	1,037,002	1,078,767	1,131,711
Total—Section "A"£	8,421,713	8,261,102	9,290,085	7,552,987	7,460,379	9,316,964
B. MAINTENANCE OF LAW, ORDER AND PUBLIC SAFETY :						
 Salaries, etc. of Judiciary (2) Administration of the Department of the 	75,133	74,593	78,953	75,219	73,313	70,610
Attorney-General and of Justice	479,313 1,569,202	532,048 1,669,555	551,724 1,652,061	552,461 1,699,169	543,615 1,698,228	524,776 1,671,694
 (4) Prisons (5) Custody and Care of Delinquent Children (6) Prevention of Fire and Flood, Provision of 	$236,438 \\ 91,296$	253,579 105,514	264,322 111,059	$265,303 \\ 111,500$	276,684 119,822	280,753 121,747
(7) Scaffolding and Lifts Inspection	$96,354 \\ 4,987$	$105,663 \\ 6,649$	$123,295 \\7,080$	129,887 7,267	$\substack{132,639\\6,382}$	$168,028 \\ 6,208$
 (8) National Emergency Services (9) Administrative Costs of State War Effort Co-ordination Committee and Allied 				67,333	43,412	1,023,271
Works Council						10,276
War Damage to Property, &c (11) Civilian War Aid Emergency Services						$60,070 \\ 5,521$
Total—Section "B"£	2,552,723	2,747,601	2,788,494	2,908,139	2,894,095	3,942,954
C. REGULATION OF TRADE AND INDUSTRY :						
forcement of Early Closing Laws	14,962	19,946	21,239	21,801	19,150	18,629
mission and Industrial Registrar	$13,979 \\ *$	14,934 *	†30,882 *	†35,387 *	$^{+30,815}_{*}$	28,931 *
 (4) Weights and Measures Inspection	$10,652 \\ 15,131$	$11,416 \\ 16,634$	$11,613 \\ 16,504$	11,272 17,459	$\frac{11,779}{18,488}$	9,949 19,346
(7) Industrial Registrar	* 6,810	* 11,355	*	*	*	*
 (8) Labour Exchanges (9) Administration Expenses of the Department 	1,909	2,265	2,831	2,120	23	907
of Labour and Industry	27,193	30,594	31,176	28,238	32,185	39,801
Total—Section "C"£	90,636	107,144	114,245	116,277	112,440	
D. EDUCATION : — (1) Primary and Secondary Education, Training of Teachers and Administrative Expenses						
of the Department of Public Instruction (2) Bursaries and Scholarships and Allowances	3,998,594	4,523,074	4,732,073	4,722,573	4,879,190	5,055,355
 (2) Difficultures and Scholarships and Anowances to Students in Training Colleges	54,028 34,566	73,129 36,693	$107,468 \\ 35,835$	$\frac{116,009}{34,847}$	88,648 39,310	$116,261 \\ 37,530$
Total—Primary and Secondary Education£	4,087,188	4,632,896	4,875,376	4,873,429	5,007,148	5,209,146
(4) Technical Education	218,017	295,098	357,760	366,243	393,465	440,111
 (5) Conservatorium of Music (6) Aid to Sydney University	$\begin{array}{c} 13,843 \\ 65,938 \\ 7,742 \end{array}$	$\begin{array}{r}13,\!864\\101,\!521\\8,\!168\end{array}$	$\begin{array}{r}14,472\\108,408\\8,785\end{array}$	$ \begin{array}{r} 11,999 \\ 112.559 \\ 8,723 \end{array} $	$ \begin{array}{r} 11,154\\113,353\\12,290\end{array} $	$12,171 \\ 131,693 \\ 15,279$
Total—Section " D "£	4,392,728	5,051,547	5,364,801	5,372,953	5,537,410	5,808,400
Carried forward£	15,457,800	16.167,394	17,557,625	15,950,356	16,004,324	19,185,881

* Administration of Gas Examination and Electrical Contractors and Electricians Licensing Board amalgamated with Department of Public Works.

† Administration of Industrial Commission and Industrial Registrar amalgamated as from 1st July, 1938.

235

CONSOLIDATED REVENUE FUND.

CLASSIFICATION of Expenditure for the Years 1936-37, 1937-38, 1938-39, 1939-40, 1940-41 and 1941-42 according to Principal Functions—continued.

	according	to Principa	I Functions	contraca.			
	Functional Heading.	Expenditure, 1936-37.	Expenditure, 1937-38.	Expenditure, 1938-39.	Expenditure, 1939-40.	Expenditure 1940-41.	Expenditure, 1941-42.
	Brought forward£	£ 15,457,800	£ 16,167,394	£ 17,557,625	£ 15,950,356	£ 16,004,324	£ 19,185,881
E.E	NCOURAGEMENT OF SCIENCE, ART AND						
	RESEARCH :	17,931	21,284	21,008	20,153	22,044	20,530
	1) Australian Museum 2) Technological Museum	7,255	7,690	8,169	7,549	6,990	8,980
(3	3) Public Library	27,972	29,149	32,354	32,775	33,158	$35,183 \\ 7,902$
	4) Art Gallery	$6,455 \\ 2,151$	$10,283 \\ 2,881$	$9,584 \\ 2,509$	7,802 2,242	7,786 2,311	2,233
	5) Observatory 6) Subsidies to Associations and Institutions	25,000			474	134	
	Total—Section " E "£	00 504	71,287	73,624	70,995	72,423	74,828
E D	ROMOTION OF PUBLIC HEALTH AND						
	RECREATION :						
(1	1) Care of Sick and Mentally Afflicted-						
	(a) Government Hospitals under the con- trol of the Director-General of Public						
	Health	88,530	79,068	93,690	83,276	96,036	\$
	(b) Subsidies to Hospitals and other In- stitutions for the promotion of Health	938,872	1,074,850	1,066,950	1,343,371	1,340,856	1,717,221
	(c) Mental Hospitals and Institutions						
	under the Inspector-General	687,925	756,480	798,819	805,347	836,305	835,379
	(d) Institutions for backward and mentally deficient Children	9,010	11,731	10,886	10,144	12,111	11,565
1	Total—Care of Sick and Mentally				0.010.000	0.007.000	0 501 105
	Afflicted£	1,724,337	1,922,129	1,970,345	2,242,138	2,285,308	2,564,165
0	2) Health of Mothers and Children—					00.000	A-4
	(a) Baby Health Centres	46,688	53,458	57,596	60,515	62,938	65,083
	(b) Maternity Homes (Child Welfare Department)		1,978	1,957	1,453	1,665	2,950
	(c) Subsidies to Institutions	8,100	8,894	10,923	6,650	5,125	5,120
1.44	(d) King George V and Queen Mary Mat- ernal and Infant Welfare Fund—Gov-						
1000	ernment Contribution		10,000				
	Total — Health of Mothers and		74,330	70,476	68,618	69,728	73,153
	Children£ 3) Preservation of Health—	59,694	74,000	10,476			10,100
((a) Inspection of Food, Meat, Dairies,			The second second	103		
	Sanitation, and expenses in connection				1.49		
1.1	with administration of Meat, Noxious Trades, and Pure Foods Acts		16,955	18,007	18,048	18,528	20,072
	(b) Medical Examination of School Chil-	01.010		07 540	40.010	90 677	90 709
	dren (c) Silicosis Commission and Relief of	. 24,619	28,447	37,540	40,019	38,677	36,762
	Silicosis	4,708	1,092	523	65	79	102
	Total—Preservation of Health£		46.494	56,070	58,132	57,284	56,936
(4) Administration, Medical Services, etc., Office of the Director-General of Public Health,						
	Department of Mental Hospitals, and Child						
	Welfare Department		163,344	171,395	169,288	175,255	223,108
(5) Maintenance of Botanic Gardens and Public					Sector Sector	
1	Parks and Recreation— (a) Botanic Gardens and Public Parks	60,288	65,599	62,631	53,220	49,145	46,617
	(b) Aid for the provision of Recreation			02,001		10,110	
	Facilities		5,061		270		3,300
	Total—Maintenance of Botanic Gar- dens and Public Parks and					A TANK	
	Recreationf	63,399	70,660	62,631	53,490	49,145	49,917
	Total—Section "F"	2,031,813	2,276,957	2,330,917	2,591,666	2,636,720	2,967,279
	SOCIAL AMELIORATION :						
	(1) Relief of Destitute, Blind, Aged, and other wise incapacitated		390,344	430,369	†274,057	†281,925	457,300
1	(2) Provision for Maintenance of Deserted	1					
	Wives, Widows and Children		305,608	334,278	†2,535	†2,602	270,554
	sions Act	. 539,623	601,511	630,321	*	*	568,247
	(4) Legal Aid(5) Care of Aboriginals	. 3,075 . 50,787	3,584 53,773	3,446 76,454	3,708 69,000	5,359 62,773	$3,440 \\ 63,534$
	(6) Workmen's Compensation (Broken Hill)	. 50,168	50,336	51,939	50,928	47,342	47,349
	(7) Unemployment, (including Training of Ap		1 994 060	1 021 571	*	*	72 000
100	(8) Food Relief		1,824,969 1,263,901	1,031,571 1,419,836	*	*	73,600 584,868
	(9) Family Endowment	. 1,595,183	1,469,932	1,363,833	*	*	§268,361
(10) Administration 11) Housing of the Unemployed	. 213,105	239,884 25,000	264,550	* \$	†3,232 *	155,470 50,000
	12) Removal of Camp, Provision of New Ac	-					00,000
	commodation, Port Kembla		19		ter i ser se		
	Total—Section "G"		6,228,861	a la company of the second sec		403,233	2,542,723
	Carried forward	£ 22,883,062	24,744,499	25,591,931	19,014,924	19,116,700	24,770,711

* Expenditure met from Upemployment Relief Fund or Social Services Fund, see page 236. † Expenditure partay met from Upenployment Relief Fund, or Social Services Fund, see page 236. ‡ Expenditure of Director-General of Public Health amalgamated with other Health Department Services as from 1st July, 1941. § Includes Federal Pay-roll Tax paid to Commonwealth Government to meet cost of Family Endowment as from 1st July, 1941.

236

CONSOLIDATED REVENUE FUND

CLASSIFICATION of Expenditure for the Years 1936-37, 1937-38, 1938-39, 1939-40, 1940-41, and 1941-42 according to Principal Functions-continued.

 H. WAR OBLIGATIONS :— Assistance, Concessions, etc. to Organisations and to Members and ex-Members of the Fighting Forces Advances to Evacuees and Refugees—partly recoverable. Cotal—Section "H" for a section with the general Reduction in the section in the section in the section for a section for a section for a section for a section with the general Reduction in the section for a section	£ 2,883,062 75,682 75,682 346,280 1,147 78,187 684,238 67,759	£ 24,744,499 90,772 90,772 368,387	£ 25,591,931 73,945 73,945	£ 19,014,924 72,482 72,482	£ 19,116,700 226,144 32,420 258,564	£ 24,770,711 399,156 9,536
 Assistance, Concessions, etc. to Organisations and to Members and ex-Members of the Fighting Forces Advances to Evacuees and Refugees—partly recoverable. Total—Section "H"	75,682 346,280 1,147 78,187 684,238	90,772 368,387			32,420	
tions and to Members and ex-Members of the Fighting Forces	75,682 346,280 1,147 78,187 684,238	90,772 368,387			32,420	
recoverable	75,682 346,280 1,147 78,187 684,238	90,772				9,536
 DEVELOPMENT AND MAINTENANCE OF STATE RESOURCES : Land Settlement Immigration Mining Agricultural and Pastoral. Forestry Forestry Fisheries Navigation Water Conservation and Irrigation Water Conservation and Irrigation Public Works Expenditure Roads, Bridges, Harbours, Water Supply, Electricity Generation and Transmission, etc Resumed Properties Country Developmental Railways Reimbursement of Loss of Revenue in connection with the general Reduction in 	346,280 1,147 78,187 684,238	368,387	73,945	72,482	258,564	
STATE RESOURCES :— (1) Land Settlement (2) Immigration (3) Mining (4) Agricultural and Pastoral. (5) Forestry (6) Fisheries (7) Navigation (8) Water Conservation and Irrigation (9) Public Works Expenditure — Roads, Bridges, Harbours, Water Supply, Electricity Generation and Transmission, etc (10) Resumed Properties (11) Country Developmental Railways (12) Reimbursement of Loss of Revenue in connection with the general Reduction in	$1,147 \\78,187 \\684,238$					408,692
 Land Settlement	$1,147 \\78,187 \\684,238$		the second se	A		
 (2) Immigration (3) Mining (4) Agricultural and Pastoral. (5) Forestry (6) Fisheries (7) Navigation (8) Water Conservation and Irrigation (9) Public Works Expenditure — Roads, Bridges, Harbours, Water Supply, Electricity Generation and Transmission, etc (10) Resumed Properties (11) Country Developmental Railways (12) Reimbursement of Loss of Revenue in connection with the general Reduction in 	$1,147 \\78,187 \\684,238$		378,640	905 096	255 091	222 016
 (3) Mining (4) Agricultural and Pastoral. (5) Forestry (6) Fisheries (7) Navigation (8) Water Conservation and Irrigation (9) Public Works Expenditure — Roads, Bridges, Harbours, Water Supply, Electricity Generation and Transmission, etc (10) Resumed Properties (11) Country Developmental Railways (12) Reimbursement of Loss of Revenue in connection with the general Reduction in 	78,187 684,238	3.179	6,693	$385,826 \\ 4,707$	$355,021 \\ 2,701$	322,016 1,917
 (4) Agricultural and Pastoral	684,238	86,983	88,453	91,467	79,671	169,915
 (5) Forestry (6) Fisheries (7) Navigation		701,331	909.211	809,497	1,026,980	871,055
 (6) Fisheries		76,845	84,831	90,247	95,990	349,520
 (7) Navigation (8) Water Conservation and Irrigation (9) Public Works Expenditure — Roads, Bridges, Harbours, Water Supply, Electricity Generation and Transmission, etc (10) Resumed Properties (11) Country Developmental Railways (12) Reimbursement of Loss of Revenue in connection with the general Reduction in 	15,669	20,093	20,817	19,367	20,704	22,438
 (8) Water Conservation and Irrigation (9) Public Works Expenditure — Roads, Bridges, Harbours, Water Supply, Elec- tricity Generation and Transmission, etc (10) Resumed Properties	103,886	114,184	120,644	114,751	121,664	128,073
 (9) Public Works Expenditure — Roads, Bridges, Harbours, Water Supply, Elec- tricity Generation and Transmission, etc (10) Resumed Properties	96,965	111,182	124,537	142,110	103,586	125,559
 tricity Generation and Transmission, etc (10) Resumed Properties	13.54			18.1.12	The second	
 (10) Resumed Properties	*368,211	*459,653	*510,055	*457,871	*481,628	1,344,442
 (11) Country Developmental Railways (12) Reimbursement of Loss of Revenue in connection with the general Reduction in 	30,674	33,304	34,198	33,595	31,700	30,959
Railway Freights, Craneage Charges, etc.,	800,000	800,000	800,000	800,000	800,000	800,000
consequent upon the Coal Settlement Agreement	61,277	46,511	64,756	48,337	45,717	12,720
(13) Government Tourist Bureau and Tourist Resorts	a) 93,599	117,287	145,578	132,484	122,789	122,646
	•••••			17,345		
· · · · · · · · · · · · · · · ·				187,892		
					250,000	
(18) Defence Works—Adjustment of Advances						167,048
made to State Government from Common- wealth						85,000 202,098
Total—Section "I"£	2,747,892	2,938,939	3,288,413	3,335,496	3,538,151	4,755,406
L LOCAL COVEDNMENT -						
J. LOCAL GOVERNMENT :	44,367	48,912	52,827	52,752	50,853	49,598
	185,907	228,126	310,205	†255,038	†202,393	360,762
(3) Administration Expenses, Department of Local Government	*	*	*	*	*	30,428
(4) Housing of Munition Workers, &c.—partly recoverable						259,369
Total—Section "J"£	230,274	277,038	363,032	307,790	253,246	700,157
GRAND TOTAL£ 25.93	and the second se		and the second s		200,240	

(a) Expenditure previously met from Special Deposits Account. * Administration of Public Works and Local Government Departments amalgamated from 1st July, 1936, and separated as from 1st July, 1941. † Expenditure partly met from Unemployment Relief Fund, see below.

UNEMPLOYMENT RELIEF FUND AND SOCIAL SERVICES FUND.*

CLASSIFICATION of Expenditure for Years 1939-40 and 1940-41.

Section.	Expenditure, 1939-40.	Expenditure, 1940-41.
 Relief of Destitute, Blind and otherwise incapacitated	$\begin{array}{c} \pounds \\ 213,303 \\ 321,583 \\ 630,721 \\ 1,674,394 \\ 142,430 \\ 191,138 \\ 1,719,522 \\ 1,791,222 \\ 1,337,020 \\ 13,000 \\ 357,313 \end{array}$	$\begin{array}{c} \pounds \\ 174,382 \\ 295,049 \\ 609,037 \\ 2,200,585 \\ 141,632 \\ 78,568 \\ 1,643,290 \\ 1,370,700 \\ 1,337,489 \\ 100,000 \\ 334,584 \\ 100,000 \\ 334,584 \\ 100,000 \\ \end{array}$
(d) Interest, Sinking Fund and remission of Capital Debt charges on account of Loans raised 5. Food Relief		
 6. Family Endowment 7. Housing of Unemployed—Grant 8. Administration 		
9. Housing of Munition Workers, etc	8,391,646	<u>100,000</u> 8,885,316

M. K. WEIR,

-

Under Secretary and Comptroller of Accounts.

H. T. THOMPSON, Accountant.

The Treasury, New South Wales, Sydney, 11th August, 1942.