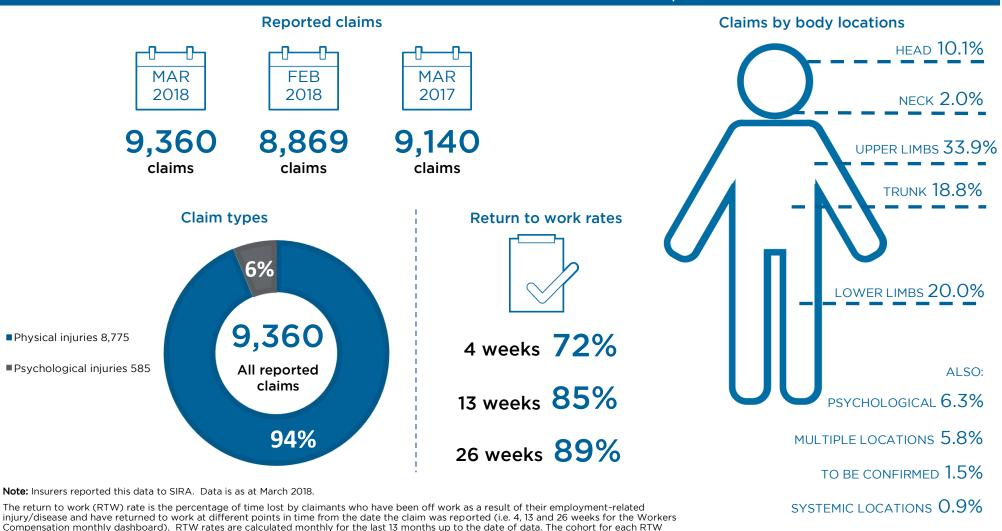
## Workers compensation system monthly dashboard

March 2018 report (published June 2018)





System effectiveness in protecting workers and getting workers back to work and well-being  $\dashv$ 



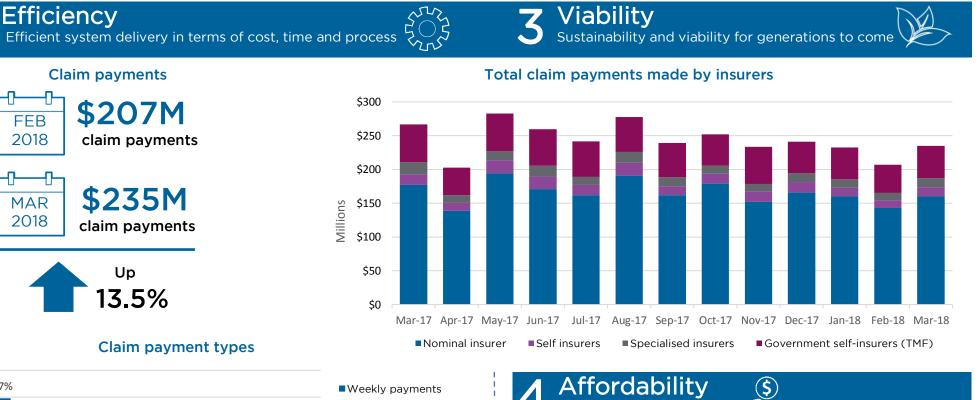
Compensation monthly dashboard). RTW rates are calculated monthly for the last 13 months up to the date of data. The cohort for each RTW measure is based on claims reported in a 12-month period, with a lag to allow for claim development (i.e., the lag for the 4-week measure is 28 days; the lag for the 13-week measure is 91 days; and the lag for the 26-week measure is 182 days).

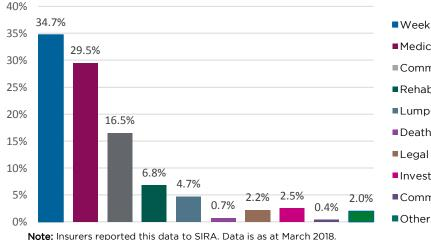
NOT STATED 0.7%

## Workers compensation system monthly dashboard

March 2018 report (published June 2018)







- Medical payments ■Common law (WID) Rehabilitation payments
- Lump-sum (S66 & S67)
- Death payments
- Legal payments
- Investigation payments
- Commutations





1.4%

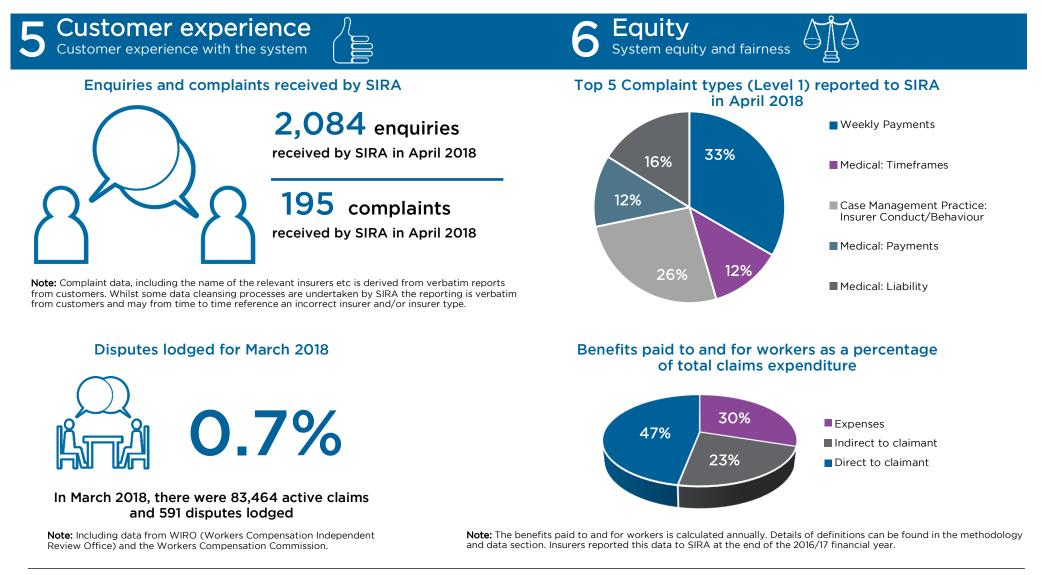
Affordability of insurance as a percentage of NSW wages for 2016/17

For further information, data tables and accessible version, see SIRA workers compensation monthly reports

## Workers compensation system monthly dashboard

March 2018 report (published June 2018)





Disclaimer: While reasonable care has been taken in preparing this document, the State Insurance Regulatory Authority (SIRA) makes no warranties of any kind about its accuracy, currency or suitability for any particular purpose. SIRA disclaims liability for any kind of loss or damages arising from, or in connection with, the use of any information in this document.

Website www.sira.nsw.gov.au | Catalogue no. SIRA08936| ISBN 978-0-7347-4584-2 | © State Insurance Regulatory Authority 0618

For further information, data tables and accessible version, see SIRA workers compensation monthly reports